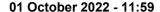


Race 1: GLENFIDDICH AT AQUIS QTIS 2YO Plate - 1000m





Track Rating: Good 4, Weather: , Rail Position: True Entire Course

Section Field		S				Overall 0:59.83 (0:13.36)	800m 0:46.47 (0:11.49)	600m 0:34.98 (0:11.86)	400m 0:23.12 (0:11.16)	200m 0:11.96 (0:11.96)		Last 600m 0:34.98	
Rank	TAE	3 Horse/Jockey	Barrier	Top Speed [km/h]	Fastest Section						Margin		Distance Travelled [m]
1	3	MISHANI RENEGADE James Orman	5	66.5 Overall	0:11.11 400m	0:59.83 (0:13.69)	0:46.14 [7] (0:11.60)	0:34.54 [6] (0:11.78)	0:22.76 [6] (0:11.11)	0:11.65 [5] (0:11.65)	0:59.83	0:34.54	
1	10	SHE'S A ROGUE Samantha Collett	4	67.3 800m	0:11.16 400m	0:59.87 (0:13.41)	0:46.46 [2] (0:11.44)	0:35.02 [1] (0:11.86)	0:23.16 [1] (0:11.16)	0:12.00 [1] (0:12.00)	0:59.87	0:35.02	-3
3	1	FELIX THE SCAT Ben Thompson	9	66.9 Overall	0:11.29 400m	1:00.33 (0:13.70)	0:46.63 [6] (0:11.46)	0:35.17 [5] (0:11.75)	0:23.42 [4] (0:11.29)	0:12.13 [4] (0:12.13)	0L	0:35.17	+0
3	8	MISHANI MYSTIQUE Adin Thompson	3	66.2 Overall	0:11.32 400m	1:00.40 (0:13.44)	0:46.96 [3] (0:11.61)	0:35.35 [3] (0:11.82)	0:23.53 [3] (0:11.32)	0:12.21 [3] (0:12.21)	0L	0:35.35	-3
3	7	MISHANI METALLIC Luke Tarrant	7	68.7 Overall	0:11.38 400m	1:00.41 (0:13.36)	0:47.05 [1] (0:11.55)	0:35.50 [2] (0:11.88)	0:23.62 [2] (0:11.38)	0:12.24 [2] (0:12.24)	0L	0:35.50	-1
6	2	HEROIC EAGLE Corey Bayliss	6	65.7 800m	0:11.30 400m	1:00.48 (0:13.59)	0:46.89 [4] (0:11.52)	0:35.37 [4] (0:11.87)	0:23.50 [5] (0:11.30)	0:12.20 [6] (0:12.20)	0L	0:35.37	-3
7	9	REVITUP CHARLIE Michael Cahill	1	66.0 400m	0:11.13 400m	1:00.73 (0:14.02)	0:46.71 [9] (0:11.61)	0:35.10 [9] (0:12.07)	0:23.03 [9] (0:11.13)	0:11.90 [7] (0:11.90)	0L	0:35.10	-3
8	4	MISHANI VALOUR Brodie Loy	8	66.4 Overall	0:11.51 800m	1:01.11 (0:13.96)	0:47.15 [8] (0:11.51)	0:35.64 [8] (0:11.78)	0:23.86 [8] (0:11.58)	0:12.28 [8] (0:12.28)	0L	0:35.64	+0
9	6	AVOIDS Tegan Harrison	2	65.0 Overall	0:11.62 400m	1:01.68 (0:13.65)	0:48.03 [5] (0:11.67)	0:36.36 [7] (0:11.88)	0:24.48 [7] (0:11.62)	0:12.86 [9] (0:12.86)	0L	0:36.36	-4

Scratched: Sunday Mail (#5)

Report Created: Sat 1 October 2022 17:08 GMT+10 (Note: Timing is based on position data)

[] Ranking at each section and finish .:-..- No data available at this section

NA No data available





Race 2: GLOBAL ENGINEERING & CONSTRUCTION BENCHMARK 78 Handicap **WEIGHTS RAISED 1.5KG** - 2400m

01 October 2022 - 12:33



Track Rating: Good 4, Weather: , Rail Position: True Entire Course

Section Field		s				Overall 2:31.83 (0:14.30)	2200m 2:17.53 (0:12.46)	2000m 2:05.07 (0:12.55)	1800m 1:52.52 (0:12.75)	1600m 1:39.77 (0:12.84)	1400m 1:26.93 (0:12.80)	1200m 1:14.13 (0:12.77)	Last 600m 0:36.42	
Rank	TAE	3 Horse/Jockey	Barrier	Top Speed [km/h]	Fastest Section									Distance Travelled [m]
1	2	OTYRAR	7	63.5	0:11.57	2:31.83	2:16.54 [7]	2:03.93 [7]	1:51.12 [7]	1:38.67 [7]	1:25.86 [7]	1:13.17 [7]	0:35.76	
		James Orman		400m	400m	(0:15.29)	(0:12.61)	(0:12.81)	(0:12.45)	(0:12.81)	(0:12.69)	(0:12.71)		
2	3	TAPPY'S LAD	5	62.3	0:11.85	2:31.94	2:17.21 [4]	2:04.76 [3]	1:52.06 [3]	1:39.37 [3]	1:26.67 [3]	1:13.85 [3]	0:36.28	+2
		Ben Thompson		600m	600m	(0:14.73)	(0:12.45)	(0:12.70)	(0:12.69)	(0:12.70)	(0:12.82)	(0:12.67)		
3	8	PORT MOURANT	3	62.3	0:11.76	2:32.02	2:16.93 [5]	2:04.35 [5]	1:51.68 [5]	1:39.12 [5]	1:26.34 [5]	1:13.61 [6]	0:36.20	-3
		Mark Du Plessis		400m	400m	(0:15.09)	(0:12.58)	(0:12.67)	(0:12.56)	(0:12.78)	(0:12.73)	(0:12.67)		
4	7	SAINT MARTIN	6	63.8	0:11.72	2:32.03	2:17.56 [2]	2:05.12 [2]	1:52.53 [2]	1:39.81 [2]	1:26.99 [2]	1:14.21 [2]	0:36.51	-3
		Stephanie Thornton		600m	600m	(0:14.47)	(0:12.44)	(0:12.59)	(0:12.72)	(0:12.82)	(0:12.78)	(0:12.71)		
5	6	POPULIST	2	63.8	0:11.68	2:32.40	2:17.69 [3]	2:05.19 [4]	1:52.52 [4]	1:39.84 [4]	1:27.18 [4]	1:14.38 [4]	0:36.62	-10
		Wendy Peel		600m	600m	(0:14.71)	(0:12.50)	(0:12.67)	(0:12.68)	(0:12.66)	(0:12.80)	(0:12.78)		
6	5	ZA CEIBAS	4	61.4	0:11.87	2:32.55	2:18.25 [1]	2:05.79 [1]	1:53.24 [1]	1:40.49 [1]	1:27.65 [1]	1:14.85 [1]	0:37.14	-10
		Samantha Collett		600m	600m	(0:14.30)	(0:12.46)	(0:12.55)	(0:12.75)	(0:12.84)	(0:12.80)	(0:12.77)		
7	1	TOP ORDER	8	62.9	0:12.01	2:33.18	2:17.58 [8]	2:04.95 [8]	1:52.04 [8]	1:39.73 [8]	1:27.02 [8]	1:14.34 [8]	0:37.26	+10
		Taylor Marshall		800m	400m	(0:15.60)	(0:12.63)	(0:12.91)	(0:12.31)	(0:12.71)	(0:12.68)	(0:12.61)		
8	4	FORTIFIED	1	61.5	0:11.91	2:33.22	2:18.08 [6]	2:05.48 [6]	1:52.71 [6]	1:40.12 [6]	1:27.33 [6]	1:14.73 [5]	0:37.30	-6
		Michael Cahill		600m	600m	(0:15.14)	(0:12.60)	(0:12.77)	(0:12.59)	(0:12.79)	(0:12.60)	(0:12.65)		

Report Created: Sat 1 October 2022 17:08 GMT+10 (Note: Timing is based on position data)

[] Ranking at each section and finish .:-..- No data available at this section

No data available

NA





Race 2: GLOBAL ENGINEERING & CONSTRUCTION BENCHMARK 78 Handicap **WEIGHTS RAISED 1.5KG** - 2400m

01 October 2022 - 12:33



Track Rating: Good 4, Weather: , Rail Position: True Entire Course

Section Field		5				1000m 1:01.36 (0:12.65)	800m 0:48.71 (0:12.29)	600m 0:36.42 (0:11.83)	400m 0:24.59 (0:12.05)	200m 0:12.54 (0:12.54)		Last 600m 0:36.42	
Rank	TAB	B Horse/Jockey	Barrier	Top Speed [km/h]	Fastest Section						Margin		Distance Travelled [m]
1	2	OTYRAR	7	63.5	0:11.57	1:00.46 [7]	0:47.95 [8]	0:35.77 [8]	0:23.83 [8]	0:12.26 [4]	2:31.83	0:35.76	
		James Orman		400m	400m	(0:12.51)	(0:12.18)	(0:11.94)	(0:11.57)	(0:12.25)			
2	3	TAPPY'S LAD	5	62.3	0:11.85	1:01.18 [3]	0:48.47 [3]	0:36.28 [3]	0:24.43 [3]	0:12.50 [2]	0.67L	0:36.28	+2
		Ben Thompson		600m	600m	(0:12.71)	(0:12.19)	(0:11.85)	(0:11.93)	(0:12.50)			
3	8	PORT MOURANT	3	62.3	0:11.76	1:00.94 [6]	0:48.40 [6]	0:36.20 [5]	0:24.30 [6]	0:12.54 [3]	0.45L	0:36.20	-3
		Mark Du Plessis		400m	400m	(0:12.54)	(0:12.20)	(0:11.90)	(0:11.76)	(0:12.54)			
4	7	SAINT MARTIN	6	63.8	0:11.72	1:01.50 [1]	0:48.76 [2]	0:36.51 [1]	0:24.79 [1]	0:12.74 [1]	0.12L	0:36.51	-3
		Stephanie Thornton		600m	600m	(0:12.74)	(0:12.25)	(0:11.72)	(0:12.05)	(0:12.74)			
5	6	POPULIST	2	63.8	0:11.68	1:01.60 [4]	0:49.09 [5]	0:36.62 [7]	0:24.94 [4]	0:12.94 [6]	2.13L	0:36.62	-10
		Wendy Peel		600m	600m	(0:12.51)	(0:12.47)	(0:11.68)	(0:12.00)	(0:12.94)			
6	5	ZA CEIBAS	4	61.4	0:11.87	1:02.08 [2]	0:49.43 [1]	0:37.14 [2]	0:25.27 [2]	0:13.04 [5]	0.9L	0:37.14	-10
		Samantha Collett		600m	600m	(0:12.65)	(0:12.29)	(0:11.87)	(0:12.23)	(0:13.04)			
7	1	TOP ORDER	8	62.9	0:12.01	1:01.73 [8]	0:49.43 [7]	0:37.26 [6]	0:25.22 [7]	0:13.21 [8]	3.68L	0:37.26	+10
		Taylor Marshall		800m	400m	(0:12.30)	(0:12.17)	(0:12.04)	(0:12.01)	(0:13.21)			
8	4	FORTIFIED	1	61.5	0:11.91	1:02.08 [5]	0:49.63 [4]	0:37.30 [4]	0:25.39 [5]	0:13.24 [7]	0.27L	0:37.30	-6
		Michael Cahill		600m	600m	(0:12.45)	(0:12.33)	(0:11.91)	(0:12.15)	(0:13.24)			

Report Created: Sat 1 October 2022 17:08 GMT+10 (Note: Timing is based on position data)

[] Ranking at each section and finish
---- No data available at this section

NA

No data available at this section
No data available





Race 3: WORKFORCE SUCCESS QTIS Three-Year-Old Handicap - 1400m



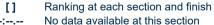
01 October 2022 - 13:08

Track Rating: , Weather: , Rail Position: TRUE ENTIRE COURSE

Section Field						Overall 1:24.26 (0:13.88)	1200m 1:10.38 (0:11.53)	1000m 0:58.85 (0:12.04)	800m 0:46.81 (0:12.13)	600m 0:34.68 (0:11.43)	400m 0:23.25 (0:11.18)	Last 600m 0:34.68	
Rank	TAB	Horse/Jockey	Barrier	Top Speed [km/h]	Fastest Section								Distance Travelled [m]
1	5	SOOTHSAYER Samantha Collett	4	69.5 1200m	0:11.16 400m	1:24.26 (0:13.88)	1:10.38 [1] (0:11.54)	0:58.84 [2] (0:12.03)	0:46.81 [1] (0:12.17)	0:34.64 [2] (0:11.55)	0:23.09 [2] (0:11.16)	0:34.63	
2	2	BOOM COURT James Orman	2	69.6 Overall	0:11.18 400m	1:24.27 (0:13.92)	1:10.35 [2] (0:11.49)	0:58.86 [1] (0:12.13)	0:46.73 [2] (0:12.04)	0:34.69 [1] (0:11.43)	0:23.26 [1] (0:11.18)	0:34.69	-7
3	4	HONKYTONK DIVA Ben Thompson	6	67.3 400m	0:10.88 400m	1:24.65 (0:14.26)	1:10.39 [3] (0:11.30)	0:59.09 [3] (0:12.08)	0:47.01 [3] (0:12.35)	0:34.66 [3] (0:11.74)	0:22.92 [6] (0:10.88)	0:34.66	+11
4	10	BINDING Tegan Harrison	9	66.3 400m	0:11.11 400m	1:24.65 (0:14.75)	1:09.90 [7] (0:11.54)	0:58.36 [7] (0:12.27)	0:46.09 [7] (0:11.90)	0:34.19 [7] (0:11.19)	0:23.00 [5] (0:11.11)	0:34.19	-1
5	1	PLUNDERING Brodie Loy	8	66.3 400m	0:11.11 400m	1:24.67 (0:14.45)	1:10.22 [5] (0:11.45)	0:58.77 [4] (0:12.11)	0:46.66 [5] (0:12.03)	0:34.63 [5] (0:11.39)	0:23.24 [4] (0:11.11)	0:34.63	-1
6	6	NOAH 'N' A DEEL Luke Tarrant	7	67.5 Overall	0:11.04 400m	1:24.73 (0:14.61)	1:10.12 [6] (0:11.58)	0:58.54 [6] (0:12.08)	0:46.46 [6] (0:12.01)	0:34.45 [6] (0:11.45)	0:23.00 [7] (0:11.04)	0:34.45	+1
7	8	CLASSIQUE GAL Adin Thompson	3	66.9 Overall	0:11.39 600m	1:25.25 (0:14.40)	1:10.85 [4] (0:11.55)	0:59.30 [5] (0:11.97)	0:47.33 [4] (0:12.05)	0:35.28 [4] (0:11.39)	0:23.89 [3] (0:11.44)	0:35.28	-7

Scratched: Narnia (#3), Paienbara (#7), Secret Quality (#9)





NA

No data available at this see





Race 3: WORKFORCE SUCCESS QTIS Three-Year-Old Handicap - 1400m



01 October 2022 - 13:08

Track Rating: , Weather: , Rail Position: TRUE ENTIRE COURSE

Section Field						200m 0:12.07 (0:12.07)			Last 600m 0:34.68	
Rank	TAB	Horse/Jockey	Barrier	Top Speed [km/h]	Fastest Section		Margin			Distance Travelled [m]
1	5	SOOTHSAYER Samantha Collett	4	69.5 1200m	0:11.16 400m	0:11.93 [2] (0:11.92)	1:24.26		0:34.63	
2	2	BOOM COURT James Orman	2	69.6 Overall	0:11.18 400m	0:12.08 [1] (0:12.08)	0.07L		0:34.69	-7
3	4	HONKYTONK DIVA Ben Thompson	6	67.3 400m	0:10.88 400m	0:12.04 [3] (0:12.04)	2.18L		0:34.66	+11
4	10	BINDING Tegan Harrison	9	66.3 400m	0:11.11 400m	0:11.89 [5] (0:11.89)	0.02L		0:34.19	-1
5	1	PLUNDERING Brodie Loy	8	66.3 400m	0:11.11 400m	0:12.13 [4] (0:12.13)	0.14L		0:34.63	-1
6	6	NOAH 'N' A DEEL Luke Tarrant	7	67.5 Overall	0:11.04 400m	0:11.96 [6] (0:11.96)	0.32L		0:34.45	+1
7	8	CLASSIQUE GAL Adin Thompson	3	66.9 Overall	0:11.39 600m	0:12.45 [7] (0:12.45)	3.08L		0:35.28	-7

Scratched: Narnia (#3), Paienbara (#7), Secret Quality (#9)

Report Created: Sat 1 October 2022 17:08 GMT+10 (Note: Timing is based on position data)

Ranking at each section and finishNo data available at this section

No data available

NA





Race 4: DD GROUP INTERNATIONAL BENCHMARK 75 Handicap - 1800m



01 October 2022 - 13:43

Track Rating: GOOD 4, Weather: , Rail Position: TRUE ENTIRE COURSE

Section Field						Overall 1:50.24 (0:14.52)	1600m 1:35.72 (0:11.61)	1400m 1:24.11 (0:11.60)	1200m 1:12.51 (0:11.94)	1000m 1:00.57 (0:12.42)	800m 0:48.15 (0:12.15)	600m 0:36.00 (0:11.75)	Last 600m 0:36.00	
Rank	TAB	Horse/Jockey	Barrier	Top Speed [km/h]	Fastest Section									Distance Travelled [m]
1	3	SO DAPPER	2	65.3	0:11.60	1:50.24	1:35.72 [1]	1:24.11 [1]	1:12.51 [1]	1:00.57 [1]	0:48.15 [1]	0:36.00 [1]	0:35.99	
		Larry Cassidy		1600m	1400m	(0:14.52)	(0:11.61)	(0:11.60)	(0:11.94)	(0:12.42)	(0:12.15)	(0:11.75)		
2	10	TOO MUCH CLASS	7	66.2	0:11.30	1:50.36	1:35.03 [9]	1:23.36 [8]	1:11.60 [8]	0:59.64 [8]	0:47.51 [6]	0:35.43 [6]	0:35.43	+4
		Ben Thompson		400m	400m	(0:15.33)	(0:11.67)	(0:11.76)	(0:11.96)	(0:12.13)	(0:12.08)	(0:11.66)		
3	9	LUVYOUANYTIME	1	63.0	0:11.61	1:50.47	1:35.51 [5]	1:23.69 [5]	1:11.94 [5]	1:00.00 [5]	0:47.77 [5]	0:35.79 [4]	0:35.79	+0
		Wendy Peel		400m	400m	(0:14.96)	(0:11.82)	(0:11.75)	(0:11.94)	(0:12.23)	(0:11.98)	(0:11.77)		
4	1	HIGHLIGHTS	12	64.8	0:11.29	1:50.52	1:34.83 [11]	1:23.22 [11]	1:11.57 [11]	0:59.62 [10]	0:47.37 [10]	0:35.19 [10]	0:35.19	+15
		Michael Cahill		400m	400m	(0:15.69)	(0:11.61)	(0:11.65)	(0:11.95)	(0:12.25)	(0:12.18)	(0:11.62)		
5	7	MOKTAFFY	6	64.9	0:11.43	1:50.62	1:35.53 [6]	1:23.80 [6]	1:11.93 [6]	0:59.87 [7]	0:47.53 [9]	0:35.55 [7]	0:35.55	+1
		James Orman		400m	600m	(0:15.09)	(0:11.73)	(0:11.87)	(0:12.06)	(0:12.34)	(0:11.98)	(0:11.43)		
6	5	ARCTIC WOLF	11	65.1	0:11.49	1:50.67	1:35.81 [4]	1:24.31 [3]	1:12.82 [2]	1:00.76 [2]	0:48.30 [2]	0:36.26 [2]	0:36.26	+8
		Brodie Loy		1600m	1400m	(0:14.86)	(0:11.50)	(0:11.49)	(0:12.06)	(0:12.46)	(0:12.04)	(0:11.83)		
7	11	SHOPPING ESPRIT	9	65.2	0:11.42	1:50.72	1:35.35 [10]	1:23.64 [9]	1:11.91 [9]	0:59.94 [9]	0:47.69 [8]	0:35.57 [9]	0:35.57	+9
		Mark Du Plessis		600m	400m	(0:15.37)	(0:11.71)	(0:11.73)	(0:11.97)	(0:12.25)	(0:12.12)	(0:11.61)		
8	4	APPLICATIONS	5	63.8	0:11.62	1:50.73	1:36.17 [2]	1:24.46 [2]	1:12.61 [3]	1:00.46 [3]	0:48.09 [3]	0:36.04 [3]	0:36.04	+7
		Boris Thornton		600m	400m	(0:14.56)	(0:11.71)	(0:11.85)	(0:12.15)	(0:12.37)	(0:12.05)	(0:11.73)		
9	8	CALL ME LEGEND	14	63.2	0:11.70	1:51.01	1:35.76 [8]	1:23.95 [10]	1:12.22 [10]	1:00.07 [11]	0:47.87 [11]	0:35.80 [11]	0:35.80	+4
		Jasmine Cornish		1600m	400m	(0:15.25)	(0:11.81)	(0:11.73)	(0:12.15)	(0:12.20)	(0:12.07)	(0:11.82)		
10	12	GO DARCY	3	62.8	0:11.67	1:51.15	1:36.44 [3]	1:24.77 [4]	1:12.99 [4]	1:00.92 [4]	0:48.58 [4]	0:36.53 [5]	0:36.53	+15
		Samantha Collett		1600m	1600m	(0:14.71)	(0:11.67)	(0:11.78)	(0:12.07)	(0:12.34)	(0:12.05)	(0:11.88)		

Scratched: Alderman (#2), Clear Blonde (#14)

Report Created: Sat 1 October 2022 17:08 GMT+10 (Note: Timing is based on position data)

[] Ranking at each section and finish .:-..- No data available at this section

NA No data available

SCN Saddle cloth number
DNF Did not finish

DNT Did not track



Page 6/25

Track Rating: GOOD 4, Weather: , Rail Position: TRUE ENTIRE COURSE

Section	Overall	1600m	1400m	1200m	1000m	800m	600m	Last 600m
Field Times	1:50.24	1:35.72	1:24.11	1:12.51	1:00.57	0:48.15	0:36.00	0:36.00
	(0:14.52)	(0:11.61)	(0:11.60)	(0.11.94)	(0.12.42)	(0.12.15)	(0:11.75)	

Report Created: Sat 1 October 2022 17:08 GMT+10 (Note: Timing is based on position data)

[] -:--.--NA Ranking at each section and finish No data available at this section

No data available

SCN

Saddle cloth number

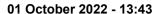
DNF DNT

Did not finish Did not track





Race 4: DD GROUP INTERNATIONAL BENCHMARK 75 Handicap - 1800m






Track Rating: GOOD 4, Weather: , Rail Position: TRUE ENTIRE COURSE

Section Field Times				Overall 1:50.24 (0:14.52)	1600m 1:35.72 (0:11.61)	1400m 1:24.11 (0:11.60)	1200m 1:12.51 (0:11.94)	1000m 1:00.57 (0:12.42)	800m 0:48.15 (0:12.15)	600m 0:36.00 (0:11.75)	Last 600m 0:36.00	
Rank TAB Horse/Jockey	Barrier Top [k	p Speed km/h]	Fastest Section									Distance Travelled [m]
11 13 JUST TOZZA	8	63.8	0:11.33	1:51.21	1:35.43 [12]	1:23.62 [12]	1:11.90 [12]	0:59.83 [12]	0:47.78 [12]	0:35.85 [12]	0:35.85	-6
Tegan Harrison	6	600m	600m	(0:15.78)	(0:11.81)	(0:11.72)	(0:12.07)	(0:12.05)	(0:11.93)	(0:11.33)		
12 6 CROCKETT	13	64.3	0:11.69	1:51.47	1:36.37 [7]	1:24.60 [7]	1:12.80 [7]	1:00.80 [6]	0:48.48 [7]	0:36.47 [8]	0:36.47	+12
Adin Thompson	4	400m	400m	(0:15.10)	(0:11.77)	(0:11.80)	(0:12.00)	(0:12.32)	(0:12.01)	(0:11.89)		

Scratched: Alderman (#2), Clear Blonde (#14)

Report Created: Sat 1 October 2022 17:08 GMT+10 (Note: Timing is based on position data)







Race 4: DD GROUP INTERNATIONAL BENCHMARK 75 Handicap - 1800m

01 October 2022 - 13:43



Track Rating: GOOD 4, Weather: , Rail Position: TRUE ENTIRE COURSE

Section Field		5				400m 0:24.25 (0:11.66)	200m 0:12.59 (0:12.59)			Last 600m 0:36.00	
Rank	TAE	B Horse/Jockey	Barrier	Top Speed [km/h]	Fastest Section			Margin			Distance Travelled [m]
1	3	SO DAPPER	2	65.3	0:11.60	0:24.25 [1]	0:12.59 [1]	1:50.24		0:35.99	
		Larry Cassidy		1600m	1400m	(0:11.66)	(0:12.58)				
2	10	TOO MUCH CLASS	7	66.2	0:11.30	0:23.77 [6]	0:12.47 [2]	0.71L		0:35.43	+4
		Ben Thompson		400m	400m	(0:11.30)	(0:12.47)				
3	9	LUVYOUANYTIME	1	63.0	0:11.61	0:24.02 [5]	0:12.41 [6]	0.66L		0:35.79	+0
		Wendy Peel		400m	400m	(0:11.61)	(0:12.41)				
4	1	HIGHLIGHTS	12	64.8	0:11.29	0:23.57 [11]	0:12.28 [8]	0.27L		0:35.19	+15
		Michael Cahill		400m	400m	(0:11.29)	(0:12.28)				
5	7	MOKTAFFY	6	64.9	0:11.43	0:24.12 [3]	0:12.53 [3]	0.69L		0:35.55	+1
		James Orman		400m	600m	(0:11.59)	(0:12.53)				
6	5	ARCTIC WOLF	11	65.1	0:11.49	0:24.43 [2]	0:12.60 [4]	0.21L		0:36.26	+8
		Brodie Loy		1600m	1400m	(0:11.83)	(0:12.60)				
7	11	SHOPPING ESPRIT	9	65.2	0:11.42	0:23.96 [8]	0:12.54 [7]	0.28L		0:35.57	+9
		Mark Du Plessis		600m	400m	(0:11.42)	(0:12.54)				
8	4	APPLICATIONS	5	63.8	0:11.62	0:24.31 [4]	0:12.69 [5]	0.05L		0:36.04	+7
		Boris Thornton		600m	400m	(0:11.62)	(0:12.69)				
9	8	CALL ME LEGEND	14	63.2	0:11.70	0:23.98 [12]	0:12.28 [12]	1.68L		0:35.80	+4
		Jasmine Cornish		1600m	400m	(0:11.70)	(0:12.28)				
10	12	GO DARCY	3	62.8	0:11.67	0:24.65 [7]	0:12.91 [9]	0.83L		0:36.53	+15
		Samantha Collett		1600m	1600m	(0:11.74)	(0:12.91)				

Scratched: Alderman (#2), Clear Blonde (#14)

Report Created: Sat 1 October 2022 17:08 GMT+10 (Note: Timing is based on position data)

[] Ranking at each section and finish .:-..- No data available at this section

NA No data available

SCN Saddle cloth number

DNF Did not finishDNT Did not track



Page 9/25

Track Rating: GOOD 4, Weather: , Rail Position: TRUE ENTIRE COURSE

Section 400m 200m Last 600m 0:36.00 **Field Times** 0:24.25 0:12.59 (0:11.66) (0:12.59)

Report Created: Sat 1 October 2022 17:08 GMT+10 (Note: Timing is based on position data)

[] Ranking at each section and finish No data available at this section No data available

NA





Race 4: DD GROUP INTERNATIONAL BENCHMARK 75 Handicap - 1800m

01 October 2022 - 13:43



Track Rating: GOOD 4, Weather: , Rail Position: TRUE ENTIRE COURSE

	ectio ield 1		es				400m 0:24.25 (0:11.66)	200m 0:12.59 (0:12.59)		Last 600m 0:36.00	
ı	Rank	TA	B Horse/Jockey	Barrier	Top Speed [km/h]	Fastest Section			Margin		Distance Travelled [m]
	11	13	JUST TOZZA	8	63.8	0:11.33	0:24.52 [9]	0:12.80 [10]	0.34L	0:35.85	-6
			Tegan Harrison		600m	600m	(0:11.72)	(0:12.80)			
	12	6	CROCKETT	13	64.3	0:11.69	0:24.58 [10]	0:12.89 [11]	1.51L	0:36.47	+12
			Adin Thompson		400m	400m	(0:11.69)	(0:12.89)			

Scratched: Alderman (#2), Clear Blonde (#14)

Report Created: Sat 1 October 2022 17:08 GMT+10 (Note: Timing is based on position data)

[] Ranking at each section and finish:---- No data available at this sectionNo data available





Race 5: BBHT OPEN Handicap - 1000m

01 October 2022 - 14:18

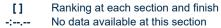


Track Rating: , Weather: , Rail Position: TRUE ENTIRE COURSE

Section Field		S				Overall 0:57.14 (0:12.85)	800m 0:44.29 (0:10.64)	600m 0:33.65 (0:10.74)	400m 0:22.91 (0:10.69)	200m 0:12.22 (0:12.22)		Last 600m 0:33.65	
Rank	TAB	Horse/Jockey	Barrier	Top Speed [km/h]	Fastest Section						Margin		Distance Travelled [m]
1	7	OSAMU Ben Thompson	5	69.9 Overall	0:10.68 800m	0:57.14 (0:12.85)	0:44.29 [1] (0:10.68)	0:33.61 [2] (0:10.70)	0:22.91 [1] (0:10.69)	0:12.22 [1] (0:12.22)	0:57.14	0:33.61	
2	5	ARCHER'S PARADOX Georgina Cartwright	2	70.5 400m	0:10.52 800m	0:57.24 (0:13.08)	0:44.16 [3] (0:10.52)	0:33.64 [3] (0:10.77)	0:22.87 [3] (0:10.77)	0:12.10 [2] (0:12.10)	0.6L	0:33.64	-4
3	1	WEONA SMARTONE	6	70.3	0:10.41	0:57.30	0:43.86 [6]	0:33.45 [4]	0:22.61 [5]	0:11.86 [4]	0.33L	0:33.45	-3
		James Orman		800m	800m	(0:13.44)	(0:10.41)	(0:10.84)	(0:10.75)	(0:11.86)			
4	2	KING KLAUS	9	70.3	0:10.56	0:57.73	0:44.80 [2]	0:34.24 [1]	0:23.42 [2]	0:12.42 [3]	2.53L	0:34.24	+0
		Jason Taylor		Overall	800m	(0:12.93)	(0:10.56)	(0:10.82)	(0:11.00)	(0:12.42)			
5	8	PIZONIE	3	70.5	0:10.64	0:57.77	0:44.51 [4]	0:33.85 [5]	0:23.21 [4]	0:12.32 [5]	0.24L	0:33.85	+2
		Stephanie Thornton		600m	600m	(0:13.26)	(0:10.66)	(0:10.64)	(0:10.89)	(0:12.32)			
6	3	RACECOURSE ROAD	7	69.8	0:10.64	0:58.11	0:44.69 [5]	0:33.99 [6]	0:23.35 [6]	0:12.36 [6]	2.02L	0:33.99	+2
		Adin Thompson		600m	600m	(0:13.42)	(0:10.70)	(0:10.64)	(0:10.99)	(0:12.36)			

Scratched: Exo Lady (#6), Winside (#4), Ice In Vancouver (#9)





No data available

NA

SCN Saddle cloth number

DNF Did not finishDNT Did not track



Page 12/25



Race 6: STAFFCO LABOUR HIRE QTIS Three-Year-Old Handicap - 1000m



01 October 2022 - 14:57

Track Rating: Good 4, Weather: , Rail Position: True Entire Course

Section Field						Overall 0:57.86 (0:13.39)	800m 0:44.47 (0:10.83)	600m 0:33.64 (0:11.09)	400m 0:22.55 (0:10.70)	200m 0:11.85 (0:11.85)		Last 600m 0:33.64	
Rank	TAB	Horse/Jockey	Barrier	Top Speed [km/h]	Fastest Section						Margin		Distance Travelled [m]
1	8	FLAMING CONQUEST Georgina Cartwright	2	68.5 400m	0:10.70 400m	0:57.86 (0:13.39)	0:44.47 [1] (0:10.83)	0:33.64 [1] (0:11.09)	0:22.55 [1] (0:10.70)	0:11.85 [1] (0:11.85)	0:57.86	0:33.64	
2	2	JEMELDI Luke Tarrant	3	68.2 400m	0:10.79 400m	0:58.19 (0:13.54)	0:44.65 [3] (0:10.87)	0:33.78 [2] (0:11.03)	0:22.75 [2] (0:10.79)	0:11.96 [2] (0:11.96)	1.91L	0:33.78	+6
3	11	LARRIKIN ROGUE Stephanie Thornton	5	68.8 400m	0:10.71 400m	0:58.28 (0:13.84)	0:44.44 [6] (0:11.07)	0:33.37 [6] (0:10.98)	0:22.39 [6] (0:10.71)	0:11.68 [6] (0:11.68)	0.54L	0:33.37	+6
4	9	EVEN NOW Mark Du Plessis	8	69.0 800m	0:10.70 600m	0:58.32 (0:13.92)	0:44.40 [7] (0:10.88)	0:33.52 [5] (0:10.70)	0:22.82 [4] (0:10.97)	0:11.85 [5] (0:11.85)	0.25L	0:33.52	+6
5	3	NORTHERN EXPRESS Jasmine Cornish	12	69.0 400m	0:10.68 400m	0:58.40 (0:13.78)	0:44.62 [4] (0:11.17)	0:33.45 [7] (0:11.12)	0:22.33 [7] (0:10.68)	0:11.65 [7] (0:11.65)	0.47L	0:33.45	+11
6	4	YISKA Tegan Harrison	4	68.7 400m	0:10.85 400m	0:58.56 (0:13.85)	0:44.71 [5] (0:10.93)	0:33.78 [4] (0:10.93)	0:22.85 [5] (0:10.85)	0:12.00 [3] (0:12.00)	0.92L	0:33.78	+5
7	6	ON HOLD Michael Cahill	6	68.4 800m	0:10.95 800m	0:58.63 (0:13.44)	0:45.19 [2] (0:10.95)	0:34.24 [3] (0:11.06)	0:23.18 [3] (0:10.99)	0:12.19 [4] (0:12.19)	0.42L	0:34.24	+9

Scratched: Exo Lady (#1), Glamborgini (#10), Ekaterina (#5), Russian Assassin (#7), Naughty Words (#12)

Report Created: Sat 1 October 2022 17:08 GMT+10 (Note: Timing is based on position data)

[] Ranking at each section and finish .:-..- No data available at this section

ion





Race 7: KEN FORD FINAL RACE BENCHMARK 75 Handicap - 1000m



01 October 2022 - 15:37

Track Rating: Good 4, Weather: , Rail Position: True Entire Course

Section Field						Overall 0:57.75 (0:13.37)	800m 0:44.38 (0:10.77)	600m 0:33.61 (0:10.80)	400m 0:22.81 (0:10.86)	200m 0:11.95 (0:11.95)		Last 600m 0:33.61	
Rank	TAB	Horse/Jockey	Barrier	Top Speed [km/h]	Fastest Section						Margin		Distance Travelled [m]
1	1	GEMELON BOLT Jasmine Cornish	13	68.6 800m	0:10.77 800m	0:57.75 (0:13.37)	0:44.38 [1] (0:10.77)	0:33.61 [1] (0:10.80)	0:22.81 [1] (0:10.86)	0:11.95 [1] (0:11.95)	0:57.75	0:33.61	
2	9	FETCH	11	69.6	0:10.69	0:57.80	0:43.85 [8]	0:33.09 [8]	0:22.35 [6]	0:11.66 [4]	0.29L	0:33.09	-2
		Ben Thompson		400m	400m	(0:13.95)	(0:10.76)	(0:10.74)	(0:10.69)	(0:11.66)			
3	8	VAST KAMA	2	69.0	0:10.83	0:58.03	0:44.53 [3]	0:33.70 [2]	0:22.84 [3]	0:11.94 [3]	1.32L	0:33.70	-3
		Larry Cassidy		Overall	800m	(0:13.50)	(0:10.83)	(0:10.86)	(0:10.90)	(0:11.94)			
4	4	MIX	14	69.4	0:10.69	0:58.26	0:43.91 [11]	0:33.06 [11]	0:22.35 [11]	0:11.66 [11]	1.37L	0:33.06	-1
		Samantha Collett		400m	400m	(0:14.35)	(0:10.85)	(0:10.71)	(0:10.69)	(0:11.66)			
5	10	DYNAMIC DUO	7	67.9	0:10.81	0:58.36	0:44.35 [9]	0:33.47 [9]	0:22.60 [10]	0:11.79 [8]	0.58L	0:33.47	-2
		Brodie Loy		600m	400m	(0:14.01)	(0:10.88)	(0:10.87)	(0:10.81)	(0:11.79)			
6	13	ADONISEA	1	68.2	0:10.82	0:58.38	0:44.67 [5]	0:33.85 [4]	0:23.03 [5]	0:12.01 [6]	0.12L	0:33.85	-2
		Taylor Marshall		600m	800m	(0:13.71)	(0:10.82)	(0:10.82)	(0:11.02)	(0:12.01)			
7	6	MISHANI FRAUDSTER	15	70.4	0:10.71	0:58.46	0:45.00 [2]	0:34.12 [3]	0:23.41 [2]	0:12.44 [2]	0.49L	0:34.12	+3
		Madeleine Wishart		Overall	600m	(0:13.46)	(0:10.88)	(0:10.71)	(0:10.97)	(0:12.44)			
8	3	SHAMATON	5	69.1	0:10.82	0:58.63	0:44.84 [7]	0:34.02 [6]	0:23.07 [7]	0:12.20 [5]	1.02L	0:34.02	+2
		Stephanie Thornton		800m	800m	(0:13.79)	(0:10.82)	(0:10.95)	(0:10.87)	(0:12.20)			
9	11	RUBY JULY	4	69.5	0:10.61	0:59.27	0:44.98 [10]	0:34.25 [10]	0:23.64 [9]	0:12.64 [10]	3.76L	0:34.25	+1
		Adin Thompson		600m	600m	(0:14.29)	(0:10.73)	(0:10.61)	(0:11.00)	(0:12.64)			
10	7	MISCHIEF MANAGED	9	69.1	0:10.87	0:59.51	0:45.77 [6]	0:34.90 [7]	0:23.92 [8]	0:12.86 [9]	1.4L	0:34.90	+4
		James Orman		800m	800m	(0:13.74)	(0:10.87)	(0:10.98)	(0:11.06)	(0:12.86)			

Scratched: Frederick The Dane (#5), Extremist (#12), Star Gamble (#14), Shinshinto (#15)

Report Created: Sat 1 October 2022 17:08 GMT+10 (Note: Timing is based on position data)

[] Ranking at each section and finish .:-..- No data available at this section

NA No data available

SCN Saddle cloth number
DNF Did not finish

DNT Did not track



Page 14/25

Track Rating: Good 4, Weather: , Rail Position: True Entire Course

Section	Overall	800m	600m	400m	200m	Last 600m
Field Times	0:57.75	0:44.38	0:33.61	0:22.81	0:11.95	0:33.61
	(0:13.37)	(0:10.77)	(0:10.80)	(0:10.86)	(0:11.95)	

Report Created: Sat 1 October 2022 17:08 GMT+10 (Note: Timing is based on position data)

[] NA Ranking at each section and finish No data available at this section No data available

SCN

Saddle cloth number

DNF DNT

Did not finish Did not track





Race 7: KEN FORD FINAL RACE BENCHMARK 75 Handicap - 1000m



01 October 2022 - 15:37

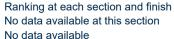
Track Rating: Good 4, Weather: , Rail Position: True Entire Course

Secti Field							Overall 0:57.75 (0:13.37)	800m 0:44.38 (0:10.77)	600m 0:33.61 (0:10.80)	400m 0:22.81 (0:10.86)	200m 0:11.95 (0:11.95)		Last 600m 0:33.61	
Rank	k T	ГАВ	Horse/Jockey	Barrier	Top Speed [km/h]	Fastest Section						Margin		Distance Travelled [m]
11			KAVAK Boris Thornton	3	68.4 600m	0:10.81 600m	0:59.53 (0:13.66)	0:45.87 [4] (0:10.95)	0:34.92 [5] (0:10.81)	0:24.11 [4] (0:11.09)	0:13.02 [7] (0:13.02)	0.1L	0:34.92	+0

Scratched: Frederick The Dane (#5), Extremist (#12), Star Gamble (#14), Shinshinto (#15)



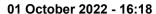








Race 8: NAT MCCALL RACING BENCHMARK 90 Handicap - 1600m





Track Rating: Good 4, Weather: , Rail Position: True Entire Course

Section Field						Overall 1:36.69 (0:13.49)	1400m 1:23.20 (0:11.37)	1200m 1:11.83 (0:12.21)	1000m 0:59.62 (0:12.31)	800m 0:47.31 (0:11.83)	600m 0:35.48 (0:11.99)	400m 0:23.49 (0:11.31)	Last 600m 0:35.48	
Rank	TAB	Horse/Jockey	Barrier	Top Speed [km/h]	Fastest Section									Distance Travelled [m]
1	10	JETTY Mark Du Plessis	12	65.1 1400m	0:11.31 400m	1:36.69 (0:13.49)	1:23.20 [1] (0:11.37)	1:11.83 [1] (0:12.21)	0:59.62 [2] (0:12.31)	0:47.31 [1] (0:11.83)	0:35.48 [1] (0:11.99)	0:23.49 [1] (0:11.31)	0:35.48	
2	11	GREEK HERO Ben Thompson	6	65.6 400m	0:11.08 400m	1:36.72 (0:14.16)	1:22.56 [8] (0:11.52)	1:11.04 [8] (0:12.25)	0:58.79 [9] (0:12.55)	0:46.24 [10] (0:11.85)	0:34.39 [8] (0:11.71)	0:22.68 [9] (0:11.08)	0:34.39	+9
3	1	LIGULATE Wendy Peel	1	67.1 400m	0:11.11 400m	1:36.86 (0:13.81)	1:23.05 [6] (0:11.54)	1:11.51 [5] (0:12.15)	0:59.36 [5] (0:12.44)	0:46.92 [5] (0:12.07)	0:34.85 [5] (0:11.69)	0:23.16 [5] (0:11.11)	0:34.85	+1
4	2	BOTTEGA James Orman	3	66.0 Overall	0:11.26 400m	1:36.87 (0:13.63)	1:23.24 [3] (0:11.42)	1:11.82 [3] (0:12.16)	0:59.66 [3] (0:12.45)	0:47.21 [3] (0:11.96)	0:35.25 [2] (0:11.83)	0:23.42 [2] (0:11.26)	0:35.25	+1
5	9	TRADUCE Samantha Collett	11	65.4 400m	0:11.11 400m	1:37.22 (0:14.61)	1:22.61 [12] (0:11.62)	1:10.99 [12] (0:12.02)	0:58.97 [12] (0:12.42)	0:46.55 [11] (0:11.95)	0:34.60 [12] (0:11.62)	0:22.98 [12] (0:11.11)	0:34.60	+2
6	8	MOB BUSTER Taylor Marshall	10	65.1 1400m	0:11.42 1400m	1:37.24 (0:13.59)	1:23.65 [2] (0:11.42)	1:12.23 [2] (0:12.18)	1:00.05 [1] (0:12.40)	0:47.65 [2] (0:12.05)	0:35.60 [3] (0:11.82)	0:23.78 [3] (0:11.46)	0:35.60	+6
7	4	PHAISTOS Luke Tarrant	5	65.5 1400m	0:11.50 400m	1:37.27 (0:13.66)	1:23.61 [4] (0:11.53)	1:12.08 [4] (0:12.23)	0:59.85 [4] (0:12.42)	0:47.43 [4] (0:12.08)	0:35.35 [4] (0:11.76)	0:23.59 [4] (0:11.50)	0:35.35	+9
8	6	SIR BARNABUS Michael Cahill	9	65.5 600m	0:11.22 400m	1:37.41 (0:14.44)	1:22.97 [10] (0:11.57)	1:11.40 [10] (0:12.17)	0:59.23 [11] (0:12.69)	0:46.54 [12] (0:11.83)	0:34.71 [11] (0:11.61)	0:23.10 [11] (0:11.22)	0:34.71	+9
9	12	VENDIDIT Stephanie Thornton	2	65.3 400m	0:11.31 400m	1:37.42 (0:13.76)	1:23.66 [5] (0:11.62)	1:12.04 [6] (0:12.24)	0:59.80 [6] (0:12.48)	0:47.32 [6] (0:12.00)	0:35.32 [6] (0:11.87)	0:23.45 [7] (0:11.31)	0:35.32	+7
10	5	CLOAK Boris Thornton	7	64.5 400m	0:11.38 400m	1:37.60 (0:14.44)	1:23.16 [11] (0:11.58)	1:11.58 [11] (0:12.01)	0:59.57 [10] (0:12.46)	0:47.11 [9] (0:11.97)	0:35.14 [9] (0:11.66)	0:23.48 [8] (0:11.38)	0:35.14	+2

Report Created: Sat 1 October 2022 17:08 GMT+10 (Note: Timing is based on position data)

[] Ranking at each section and finish .:-..- No data available at this section

NA No data available



Track Rating: Good 4, Weather: , Rail Position: True Entire Course

Section	Overall	1400m	1200m	1000m	800m	600m	400m	Last 600m
Field Times	1:36.69	1:23.20	1:11.83	0:59.62	0:47.31	0:35.48	0:23.49	0:35.48
	(n·13 49)	(0:11.37)	(0.12.21)	(0.12 31)	(0.11 83)	(0.11 99)	(0.11 31)	

Report Created: Sat 1 October 2022 17:08 GMT+10 (Note: Timing is based on position data)

[] -:--.--NA Ranking at each section and finish No data available at this section No data available SCN

Saddle cloth number

DNF Did not finishDNT Did not track





Race 8: NAT MCCALL RACING BENCHMARK 90 Handicap - 1600m



01 October 2022 - 16:18

Track Rating: Good 4, Weather: , Rail Position: True Entire Course

Section Field		s				Overall 1:36.69 (0:13.49)	1400m 1:23.20 (0:11.37)	1200m 1:11.83 (0:12.21)	1000m 0:59.62 (0:12.31)	800m 0:47.31 (0:11.83)	600m 0:35.48 (0:11.99)	400m 0:23.49 (0:11.31)	Last 600m 0:35.48	
Rank	TAE	B Horse/Jockey	Barrier	Top Speed [km/h]	Fastest Section									Distance Travelled [m]
11	3	ROMAKASH Larry Cassidy	4	63.8 600m	0:11.46 400m	1:37.72 (0:14.27)	1:23.45 [9] (0:11.51)	1:11.94 [9] (0:11.98)	0:59.96 [7] (0:12.47)	0:47.49 [7] (0:11.99)	0:35.50 [7] (0:11.81)	0:23.69 [6] (0:11.46)	0:35.50	+3
12	7	TREVELYAN Tegan Harrison	8	67.8 Overall	0:11.46 400m	1:37.79 (0:13.93)	1:23.86 [7] (0:11.78)	1:12.08 [7] (0:12.22)	0:59.86 [8] (0:12.50)	0:47.36 [8] (0:12.08)	0:35.28 [10] (0:11.78)	0:23.50 [10] (0:11.46)	0:35.28	+10

Report Created: Sat 1 October 2022 17:08 GMT+10 (Note: Timing is based on position data)



Ranking at each section and finish No data available at this section No data available





Race 8: NAT MCCALL RACING BENCHMARK 90 Handicap - 1600m



01 October 2022 - 16:18

Track Rating: Good 4, Weather: , Rail Position: True Entire Course

Section Field						200m 0:12.18 (0:12.18)		Last 600m 0:35.48	
Rank	TAB	Horse/Jockey	Barrier	Top Speed [km/h]	Fastest Section		Margin		Distance Travelled [m]
1	10	JETTY Mark Du Plessis	12	65.1 1400m	0:11.31 400m	0:12.18 [2] (0:12.18)	1:36.69	0:35.48	
2	11	GREEK HERO Ben Thompson	6	65.6 400m	0:11.08 400m	0:11.60 [6] (0:11.60)	0.18L	0:34.39	+9
3	1	LIGULATE Wendy Peel	1	67.1 400m	0:11.11 400m	0:12.05 [3] (0:12.05)	0.81L	0:34.85	+1
4	2	BOTTEGA James Orman	3	66.0 Overall	0:11.26 400m	0:12.16 [1] (0:12.16)	0.04L	0:35.25	+1
5	9	TRADUCE Samantha Collett	11	65.4 400m	0:11.11 400m	0:11.87 [8] (0:11.87)	2.11L	0:34.60	+2
6	8	MOB BUSTER Taylor Marshall	10	65.1 1400m	0:11.42 1400m	0:12.32 [4] (0:12.32)	0.06L	0:35.60	+6
7	4	PHAISTOS Luke Tarrant	5	65.5 1400m	0:11.50 400m	0:12.09 [5] (0:12.09)	0.18L	0:35.35	+9
8	6	SIR BARNABUS Michael Cahill	9	65.5 600m	0:11.22 400m	0:11.88 [10] (0:11.88)	0.85L	0:34.71	+9
9	12	VENDIDIT Stephanie Thornton	2	65.3 400m	0:11.31 400m	0:12.14 [7] (0:12.14)	0.03L	0:35.32	+7
10	5	CLOAK Boris Thornton	7	64.5 400m	0:11.38 400m	0:12.10 [10] (0:12.10)	1.08L	0:35.14	+2

Report Created: Sat 1 October 2022 17:08 GMT+10 (Note: Timing is based on position data)

[] Ranking at each section and finish .:-..- No data available at this section

NA No data available



Track Rating: Good 4, Weather: , Rail Position: True Entire Course

 Section
 200m
 Last 600m

 Field Times
 0:12.18
 0:35.48

 (0:12.18)
 0:35.48

Report Created: Sat 1 October 2022 17:08 GMT+10 (Note: Timing is based on position data)

[] -:--.--NA Ranking at each section and finish No data available at this section

No data available

SCN

Saddle cloth number

DNF Did not finishDNT Did not track





Race 8: NAT MCCALL RACING BENCHMARK 90 Handicap - 1600m



01 October 2022 - 16:18

Track Rating: Good 4, Weather: , Rail Position: True Entire Course

Secti Field		S				200m 0:12.18 (0:12.18)		Last 60 0:35.4	
Rank	TAE	3 Horse/Jockey	Barrier	Top Speed [km/h]	Fastest Section		Margin		Distance Travelled [m]
11	3	ROMAKASH Larry Cassidy	4	63.8 600m	0:11.46 400m	0:12.23 [9] (0:12.23)	0.69L	0:35.6	50 +3
12	7	TREVELYAN Tegan Harrison	8	67.8 Overall	0:11.46 400m	0:12.04 [12] (0:12.04)	0.42L	0:35.2	28 +10

Report Created: Sat 1 October 2022 17:08 GMT+10 (Note: Timing is based on position data)



Ranking at each section and finish No data available at this section No data available





Race 9: RACING QUEENSLAND SUPPORTS RACING INDUSTRY SAFETY BENCHMARK 85 Handicap - 1200m

01 October 2022 - 16:57



Track Rating: Good 4, Weather: , Rail Position: True Entire Course

Section Field						Overall 1:10.48 (0:13.32)	1000m 0:57.16 (0:10.87)	800m 0:46.29 (0:11.17)	600m 0:35.12 (0:11.26)	400m 0:23.86 (0:11.54)	200m 0:12.32 (0:12.32)		Last 600m 0:35.12	
Rank	TAB	Horse/Jockey	Barrier	Top Speed [km/h]	Fastest Section							Margin		Distance Travelled [m]
1	11	SWEET MARGOT MAY	3	67.3	0:10.85	1:10.48	0:56.82 [6]	0:45.97 [5]	0:34.81 [4]	0:23.68 [3]	0:12.32 [2]	1:10.48	0:34.81	
		Ben Thompson		1000m	1000m	(0:13.66)	(0:10.85)	(0:11.16)	(0:11.13)	(0:11.36)	(0:12.32)			
2	8	TARA JASMINE	12	66.9	0:11.06	1:10.70	0:56.54 [11]	0:45.48 [11]	0:34.39 [11]	0:23.22 [11]	0:12.07 [7]	1.27L	0:34.39	+9
		Tegan Harrison		800m	1000m	(0:14.16)	(0:11.06)	(0:11.09)	(0:11.17)	(0:11.15)	(0:12.07)			
3	13	BIRRIECART	1	68.3	0:10.86	1:10.90	0:57.51 [3]	0:46.65 [2]	0:35.49 [2]	0:24.28 [1]	0:12.73 [1]	1.16L	0:35.49	+1
		Samantha Collett		1000m	1000m	(0:13.39)	(0:10.86)	(0:11.16)	(0:11.21)	(0:11.55)	(0:12.73)			
4	12	LEAVE ME SOME	6	66.7	0:11.01	1:10.91	0:57.06 [9]	0:45.79 [10]	0:34.57 [10]	0:23.56 [10]	0:12.34 [5]	0.09L	0:34.57	+7
		Luke Rolls		1000m	600m	(0:13.85)	(0:11.27)	(0:11.22)	(0:11.01)	(0:11.22)	(0:12.34)			
5	6	HOT SPRING GOLD	11	67.2	0:10.93	1:11.03	0:57.04 [10]	0:46.11 [8]	0:34.97 [8]	0:24.01 [6]	0:12.60 [3]	0.68L	0:34.97	-3
		Brodie Loy		Overall	1000m	(0:13.99)	(0:10.93)	(0:11.14)	(0:10.96)	(0:11.41)	(0:12.60)			
6	1	IMPASSE	9	67.8	0:10.99	1:11.19	0:56.75 [12]	0:45.67 [12]	0:34.68 [12]	0:23.53 [12]	0:12.36 [11]	0.95L	0:34.68	+5
		Michael Cahill		800m	800m	(0:14.44)	(0:11.08)	(0:10.99)	(0:11.15)	(0:11.17)	(0:12.36)			
7	2	WINSIDE	13	67.7	0:11.01	1:11.23	0:57.62 [5]	0:46.61 [6]	0:35.47 [6]	0:24.09 [7]	0:12.70 [6]	0.26L	0:35.47	+8
		Larry Cassidy		1000m	1000m	(0:13.61)	(0:11.01)	(0:11.14)	(0:11.38)	(0:11.39)	(0:12.70)			
8	7	GENZAI THE WOLF	8	67.7	0:11.07	1:11.33	0:57.50 [8]	0:46.43 [9]	0:35.25 [9]	0:24.03 [8]	0:12.55 [8]	0.57L	0:35.25	+9
		Stephanie Thornton		1000m	1000m	(0:13.83)	(0:11.07)	(0:11.18)	(0:11.22)	(0:11.48)	(0:12.55)			
9	3	GREY DEFENCE	7	67.9	0:10.87	1:11.50	0:58.18 [1]	0:47.31 [1]	0:36.14 [1]	0:24.73 [2]	0:13.02 [4]	1L	0:36.14	+2
		Madeleine Wishart		1000m	1000m	(0:13.32)	(0:10.87)	(0:11.17)	(0:11.41)	(0:11.71)	(0:13.02)			
10	10	GENERAL DUBAI	4	66.9	0:11.14	1:11.57	0:57.87 [7]	0:46.73 [7]	0:35.56 [7]	0:24.26 [9]	0:12.68 [10]	0.43L	0:35.56	+4
		Taylor Marshall		Overall	1000m	(0:13.70)	(0:11.14)	(0:11.17)	(0:11.30)	(0:11.58)	(0:12.68)			

Scratched: Acrobatic (#9)

Report Created: Sat 1 October 2022 17:08 GMT+10 (Note: Timing is based on position data)

[] Ranking at each section and finish .:-..- No data available at this section

NA No data available

SCN Saddle cloth number

DNF Did not finish

DNF Did not finish
DNT Did not track



Page 23/25

Track Rating: Good 4, Weather: , Rail Position: True Entire Course

Section	Overall	1000m	800m	600m	400m	200m	Last 600m
Field Times	1:10.48	0:57.16	0:46.29	0:35.12	0:23.86	0:12.32	0:35.12
	(0:13.32)	(0.10.87)	(0:11.17)	(0:11.26)	(0.11.54)	(0.12.32)	

Report Created: Sat 1 October 2022 17:08 GMT+10 (Note: Timing is based on position data)

[] -:--.--NA Ranking at each section and finish No data available at this section

No data available

SCN Saddle cloth number

DNF Die

Did not finish Did not track



Page 24/25



Race 9: RACING QUEENSLAND SUPPORTS RACING INDUSTRY SAFETY BENCHMARK 85 Handicap - 1200m

01 October 2022 - 16:57



Track Rating: Good 4, Weather: , Rail Position: True Entire Course

Secti Field		s				Overall 1:10.48 (0:13.32)	1000m 0:57.16 (0:10.87)	800m 0:46.29 (0:11.17)	600m 0:35.12 (0:11.26)	400m 0:23.86 (0:11.54)	200m 0:12.32 (0:12.32)		Last 600m 0:35.12	
Rank	t TA	B Horse/Jockey	Barrier	Top Speed [km/h]	Fastest Section							Margin		Distance Travelled [m]
11	4	ICE IN VANCOUVER	5	66.6	0:11.03	1:12.30	0:58.84 [4]	0:47.81 [4]	0:36.62 [5]	0:25.36 [4]	0:13.46 [9]	4.26L	0:36.62	+3
		James Orman		1000m	1000m	(0:13.46)	(0:11.03)	(0:11.19)	(0:11.26)	(0:11.90)	(0:13.46)			
12	5	MISS DIVINE EM	10	66.7	0:11.05	1:13.16	0:59.79 [2]	0:48.74 [3]	0:37.58 [3]	0:26.14 [5]	0:14.13 [12]	5.09L	0:37.58	+7
		Wendy Peel		1000m	1000m	(0:13.37)	(0:11.05)	(0:11.16)	(0:11.44)	(0:12.01)	(0:14.13)			

Scratched: Acrobatic (#9)

Report Created: Sat 1 October 2022 17:08 GMT+10 (Note: Timing is based on position data)



Ranking at each section and finish No data available at this section No data available SCN DNF Saddle cloth number

DNF Did not finishDNT Did not track

