

#### Race 1: LED SUPER SCREENS BENCHMARK 85 Handicap - 1800m

04 June 2022 - 11:08



Track Rating: Good 4, Weather: Fine, Rail Position: 2 metres Entire Course

Distar Field					Finish 1:49.79 (0:14.83)	1600m 1:34.96 (0:11.33)	1400m 1:23.63 (0:11.10)	1200m 1:12.53 (0:11.56)	1000m 1:00.97 (0:12.11)	800m 0:48.86 (0:12.17)	600m 0:36.69 (0:11.83)	Last 600m 0:36.69	
Rank	TAE	3 Horse	Top Speed [km/h]	Fastest Section									Distance Travelled [m]
1	1	BARTHOLOMEU DIAS Jaden Lloyd	<b>64.7</b> 1600m	<b>0:11.35</b> 1400m	<b>1:49.79 [1]</b> (0:15.70)	<b>1:34.09 [10]</b> (0:11.51)	<b>1:22.58 [10]</b> (0:11.35)	<b>1:11.23 [10]</b> (0:11.54)	<b>0:59.69 [10]</b> (0:12.26)	<b>0:47.43 [10]</b> (0:11.87)	<b>0:35.56 [9]</b> (0:11.67)	0:35.56	
2	9	COGNAC Craig Williams	<b>67.3</b> 1400m	<b>0:11.03</b> 1400m	<b>1:49.99 [2]</b> (0:14.99)	<b>1:35.00 [3]</b> (0:11.24)	<b>1:23.76 [3]</b> (0:11.03)	<b>1:12.73 [1]</b> (0:11.56)	<b>1:01.17 [1]</b> (0:12.11)	<b>0:49.06 [1]</b> (0:12.17)	<b>0:36.89 [1]</b> (0:11.83)	0:36.89	+6
3	8	BADOOSH William Pike	<b>65.6</b> 1600m	<b>0:11.33</b> 1400m	<b>1:50.16 [3]</b> (0:15.21)	<b>1:34.95 [7]</b> (0:11.40)	<b>1:23.55 [6]</b> (0:11.33)	<b>1:12.22 [6]</b> (0:11.56)	<b>1:00.66 [6]</b> (0:12.06)	<b>0:48.60 [5]</b> (0:12.15)	<b>0:36.45 [5]</b> (0:11.88)	0:36.45	+8
4	10	OCEANIC FLASH Tommy Berry	<b>66.3</b> 1400m	<b>0:11.36</b> 1400m	<b>1:50.33 [4]</b> (0:15.52)	<b>1:34.81 [9]</b> (0:11.42)	<b>1:23.39 [9]</b> (0:11.36)	<b>1:12.03 [9]</b> (0:11.68)	<b>1:00.35 [9]</b> (0:12.21)	<b>0:48.14 [9]</b> (0:12.16)	<b>0:35.98 [10]</b> (0:11.69)	0:35.98	+3
5	5	CASINO MONDIAL Hugh Bowman	<b>66.1</b> 1400m	<b>0:11.30</b> 1400m	<b>1:50.33 [5]</b> (0:14.83)	<b>1:35.50 [1]</b> (0:11.33)	<b>1:24.17 [1]</b> (0:11.30)	<b>1:12.87 [3]</b> (0:11.72)	<b>1:01.15 [3]</b> (0:12.02)	<b>0:49.13 [3]</b> (0:12.15)	<b>0:36.98 [3]</b> (0:11.96)	0:36.98	-8
6	2	BARADE	65.3	0:11.28	1:50.23 [6]	1:34.90 [8]	1:23.40 [8]	1:12.12 [7]	1:00.56 [7]	0:48.39 [7]	0:36.30 [7]	0:36.30	-4
7	4	James Orman YOUNGBLOOD	1400m <b>65.8</b>	1400m <b>0:11.38</b>	(0:15.33) <b>1:50.78 [7]</b>	(0:11.50) 1:35.72 [5]	(0:11.28) 1:24.00 [7]	(0:11.56) 1:12.62 [8]	(0:12.17) 1:01.03 [8]	(0:12.09) <b>0:48.92 [8]</b>	(0:11.84) <b>0:36.85 [7]</b>	0:36.85	+7
8	3	Jim Byrne TAVION PRINCE	1600m <b>66.3</b>	1400m <b>0:11.35</b>	(0:15.06) <b>1:50.80 [8]</b>	(0:11.72) 1:35.85 [2]	(0:11.38) <b>1:24.50 [4]</b>	(0:11.59) 1:13.11 [4]	(0:12.11) 1:01.53 [4]	(0:12.07) <b>0:49.48 [4]</b>	(0:11.87) <b>0:37.25 [4]</b>	0:37.25	+11
	_	Stephanie Thornton	1600m	1600m	(0:14.95)	(0:11.35)	(0:11.39)	(0:11.58)	(0:12.05)	(0:12.23)	(0:11.99)		
9	7	OSTERMEIER Samantha Collett	<b>65.7</b> 1400m	<b>0:11.20</b> 1400m	<b>1:50.88 [9]</b> (0:15.09)	<b>1:35.79 [6]</b> (0:11.51)	<b>1:24.28 [5]</b> (0:11.20)	<b>1:13.08 [5]</b> (0:11.67)	<b>1:01.41 [5]</b> (0:12.11)	<b>0:49.30 [6]</b> (0:12.14)	<b>0:37.16 [6]</b> (0:11.80)	0:37.16	-2
10	6	SNOWFIRE Default Jockey 1	<b>67.8</b> 1400m	<b>0:11.18</b> 1600m	<b>1:51.06 [10]</b> (0:15.03)	<b>1:36.03 [4]</b> (0:11.18)	<b>1:24.85 [2]</b> (0:11.18)	<b>1:13.67 [2]</b> (0:11.52)	<b>1:02.15 [2]</b> (0:12.11)	<b>0:50.04 [2]</b> (0:12.27)	<b>0:37.77 [2]</b> (0:11.99)	0:37.77	+15

Scratched: Rebel Rama (11), Hostage Of War (12)

Report Created: Sat 4 June 2022 16:53 GMT+10 (Note: Timing is based on position data)

[] Ranking at each section and finish
-:---- No data available at this section

No data available

NA

SCN Saddle cloth number
DNF Did not finish

DNT Did not track



Page 1/25



#### Race 1: LED SUPER SCREENS BENCHMARK 85 Handicap - 1800m



04 June 2022 - 11:08

Track Rating: Good 4, Weather: Fine, Rail Position: 2 metres Entire Course

Distar Field					400m 0:24.86	200m 0:12.79		Last 600m 0:36.69	
Rank	TAE	3 Horse	Top Speed [km/h]	Fastest Section	(0:12.07)	(0:12.79)	Margin		Distance Travelled [m]
1	1	BARTHOLOMEU DIAS	64.7	0:11.35	0:23.89 [9]	0:12.44 [4]	1:49.79	0:35.56	
		Jaden Lloyd	1600m	1400m	(0:11.45)	(0:12.44)			
2	9	COGNAC	67.3	0:11.03	0:25.06 [1]	0:12.99 [1]	0.94L	0:36.89	+6
		Craig Williams	1400m	1400m	(0:12.07)	(0:12.99)			
3	8	BADOOSH	65.6	0:11.33	0:24.57 [6]	0:12.83 [3]	1.1L	0:36.45	+8
		William Pike	1600m	1400m	(0:11.74)	(0:12.83)			
4	10	OCEANIC FLASH	66.3	0:11.36	0:24.29 [10]	0:12.60 [9]	0.03L	0:35.98	+3
		Tommy Berry	1400m	1400m	(0:11.69)	(0:12.60)			
5	5	CASINO MONDIAL	66.1	0:11.30	0:25.02 [3]	0:13.07 [2]	0.78L	0:36.98	-8
		Hugh Bowman	1400m	1400m	(0:11.95)	(0:13.07)			
6	2	BARADE	65.3	0:11.28	0:24.46 [7]	0:12.81 [5]	0.06L	0:36.30	-4
		James Orman	1400m	1400m	(0:11.65)	(0:12.81)			
7	4	YOUNGBLOOD	65.8	0:11.38	0:24.98 [8]	0:13.05 [9]	2.48L	0:36.85	+7
		Jim Byrne	1600m	1400m	(0:11.93)	(0:13.05)			
8	3	TAVION PRINCE	66.3	0:11.35	0:25.26 [5]	0:13.14 [8]	0.12L	0:37.25	+11
		Stephanie Thornton	1600m	1600m	(0:12.12)	(0:13.14)			
9	7	OSTERMEIER	65.7	0:11.20	0:25.36 [4]	0:13.24 [7]	0.41L	0:37.16	-2
		Samantha Collett	1400m	1400m	(0:12.12)	(0:13.24)			
10	6	SNOWFIRE	67.8	0:11.18	0:25.78 [2]	0:13.48 [6]	0.96L	0:37.77	+15
		Default Jockey 1	1400m	1600m	(0:12.30)	(0:13.48)			

Scratched: Rebel Rama (11), Hostage Of War (12)

Report Created: Sat 4 June 2022 16:53 GMT+10 (Note: Timing is based on position data)

[] Ranking at each section and finish
-:---- No data available at this section

NA

No data available at this secti No data available SCN Saddle cloth number
DNF Did not finish
DNT Did not track





#### Race 2: TAB Class 6 Handicap - 1400m

04 June 2022 - 11:43



Track Rating: Good 4, Weather: Fine, Rail Position: 2 metres Entire Course

Distar Field					Finish 1:23.28 (0:13.59)	1200m 1:09.69 (0:10.60)	1000m 0:59.09 (0:11.24)	800m 0:47.85 (0:11.85)	600m 0:36.00 (0:12.04)	400m 0:23.96 (0:11.69)	Last 600m 0:36.00	
Rank	TAB	B Horse	Top Speed [km/h]	Fastest Section								Distance Travelled [m]
1	7	FRANCESCO GUARDI James McDonald	<b>69.1</b> 1200m	<b>0:10.96</b> 1200m	<b>1:23.28 [1]</b> (0:13.92)	<b>1:09.36 [6]</b> (0:10.96)	<b>0:58.40 [5]</b> (0:11.47)	<b>0:46.93 [5]</b> (0:11.65)	<b>0:35.28 [6]</b> (0:11.65)	<b>0:23.63 [6]</b> (0:11.56)	0:35.28	
2	6	PALLADAS Jim Byrne	<b>69.5</b> 1200m	<b>0:10.83</b> 1200m	<b>1:23.31 [2]</b> (0:13.61)	<b>1:09.70 [2]</b> (0:10.83)	<b>0:58.87 [3]</b> (0:11.24)	<b>0:47.63 [3]</b> (0:11.76)	<b>0:35.87 [3]</b> (0:11.99)	<b>0:23.88 [4]</b> (0:11.61)	0:35.87	-1
3	4	VENTURA OCEAN William Pike	<b>69.6</b> 1200m	<b>0:10.83</b> 1200m	<b>1:23.49 [3]</b> (0:13.59)	<b>1:09.90 [1]</b> (0:10.83)	<b>0:59.07 [2]</b> (0:11.16)	<b>0:47.91 [2]</b> (0:11.78)	<b>0:36.13 [2]</b> (0:11.96)	<b>0:24.17 [1]</b> (0:11.70)	0:36.13	+6
4	2	BARNEY'S LAW Hugh Bowman	<b>67.9</b> 1200m	<b>0:11.22</b> 1200m	<b>1:23.59 [4]</b> (0:13.86)	<b>1:09.73 [5]</b> (0:11.22)	<b>0:58.51 [6]</b> (0:11.38)	<b>0:47.13 [6]</b> (0:11.39)	<b>0:35.74 [5]</b> (0:11.66)	<b>0:24.08 [5]</b> (0:11.63)	0:35.74	+2
5	11	SEE MARIE	68.9	0:10.92	1:23.80 [5]	1:09.52 [9]	0:58.60 [7]	0:47.30 [7]	0:35.68 [8]	0:24.05 [7]	0:35.68	-1
		Tommy Berry	1200m	1200m	(0:14.28)	(0:10.92)	(0:11.30)	(0:11.62)	(0:11.63)	(0:11.51)		
6	12	STOLEN JADE  Kyle Wilson-Taylor	<b>68.2</b> Finish	<b>0:11.14</b> 1200m	<b>1:23.90 [6]</b> (0:13.67)	<b>1:10.23 [3]</b> (0:11.14)	<b>0:59.09 [4]</b> (0:11.24)	<b>0:47.85 [4]</b> (0:11.48)	<b>0:36.37 [4]</b> (0:11.82)	<b>0:24.55 [3]</b> (0:11.66)	0:36.37	+2
7	9	BOLD AND LUCY	67.7	0:11.29	1:23.96 [7]	1:09.68 [8]	0:58.39 [9]	0:47.03 [9]	0:35.57 [9]	0:23.97 [9]	0:35.57	+4
		Taylor Marshall	1200m	1200m	(0:14.28)	(0:11.29)	(0:11.36)	(0:11.46)	(0:11.60)	(0:11.66)		
8	13	SMART 'N' SEXY	68.1	0:11.19	1:24.40 [8]	1:10.23 [7]	0:59.04 [8]	0:47.68 [8]	0:36.31 [7]	0:24.62 [8]	0:36.31	+1
•	5	Ben Thompson	1200m	1200m <b>0:11.33</b>	(0:14.17) <b>1:24.64 [9]</b>	(0:11.19) 1:10.29 [10]	(0:11.36) <b>0:58.96 [10]</b>	(0:11.37) <b>0:47.60 [10]</b>	(0:11.69) 0:36.09 [10]	(0:11.77) <b>0:24.51 [10]</b>	0:36.09	-1
9	3	ENTERPRISE PRINCE Brad Stewart	1200m	1200m	(0:14.35)	(0:11.33)	(0:11.36)	(0:11.51)	(0:11.58)	(0:11.74)	0.30.03	-1
10	8	LUVOIR Kerrin McEvoy	<b>71.0</b> 1200m	<b>0:10.52</b> 1200m	<b>1:24.82 [10]</b> (0:13.67)	1:11.15 [4] (0:10.52)	1:00.63 [1] (0:11.24)	<b>0:49.39 [1]</b> (0:11.85)	<b>0:37.54 [1]</b> (0:12.06)	<b>0:25.48 [2]</b> (0:12.29)	0:37.54	+1

Scratched: Hilo (1), Eloquently (3), Centimental (10)

Report Created: Sat 4 June 2022 16:53 GMT+10 (Note: Timing is based on position data)

[] Ranking at each section and finish
-:---- No data available at this section

No data available

NA

SCN Saddle cloth number
DNF Did not finish

DNT Did not finish



Page 3/25



2 BARNEY'S LAW

**Hugh Bowman** 

Tommy Berry

11 SEE MARIE

#### **Eagle Farm QLD Professional**

#### Race 2: TAB Class 6 Handicap - 1400m

04 June 2022 - 11:43



0:35.74

0:35.68

+2

-1

Track Rating: Good 4, Weather: Fine, Rail Position: 2 metres Entire Course

Distar	ice T	o Go			200m		Last 600m	
Field <sup>-</sup>	Time	S			0:12.27 (0:12.27)		0:36.00	
Rank	TAE	3 Horse	Top Speed [km/h]	Fastest Section		Margin		Distance Travelled [m]
1	7	FRANCESCO GUARDI James McDonald	<b>69.1</b> 1200m	<b>0:10.96</b> 1200m	<b>0:12.07 [5]</b> (0:12.07)	1:23.28	0:35.28	
2	6	PALLADAS Jim Byrne	<b>69.5</b> 1200m	<b>0:10.83</b> 1200m	<b>0:12.27 [3]</b> (0:12.27)	0.44L	0:35.87	-1
3	4	VENTURA OCEAN	69.6	0:10.83	0:12.47 [2]	0.52L	0:36.13	+6
		William Pike	1200m	1200m	(0:12.47)			

1.09L

1.37L

68.2 0:11.14 0:12.89 [1] 0.47L 0:36.37 12 STOLEN JADE +2 6 Kyle Wilson-Taylor 1200m (0:12.89)Finish 9 BOLD AND LUCY 67.7 0:11.29 0:12.31 [9] 0.11L 0:35.57 +4 Taylor Marshall 1200m 1200m (0:12.31) 68.1 0:11.19 0:12.85 [7] 0:36.31 13 SMART 'N' SEXY 2.81L +1 Ben Thompson 1200m 1200m (0:12.85)

5 ENTERPRISE PRINCE 66.5 0:11.33 0:12.77 [10] 0.55L 0:36.09 -1 9 **Brad Stewart** 1200m 1200m (0:12.77) 71.0 0:10.52 0:13.19 [8] 2.11L 0:37.54 +1 10 8 LUVOIR

Scratched: Hilo (1), Eloquently (3), Centimental (10)

Report Created: Sat 4 June 2022 16:53 GMT+10 (Note: Timing is based on position data)

67.9

1200m

68.9

1200m

1200m

0:11.22

1200m **0:10.92** 

1200m

1200m

0:12.45 [4]

(0:12.45)

0:12.54 [6]

(0:12.54)

(0:13.19)

[] Ranking at each section and finish
-:---- No data available at this section

Kerrin McEvoy

NA

No data available at this section No data available SCN Saddle cloth number
DNF Did not finish
DNT Did not track



Page 4/25



#### Race 3: TREASURY BRISBANE THE PHOENIX - 1500m





Track Rating: Good 4, Weather: Fine, Rail Position: 2 metres Entire Course

Distar Field					Finish 1:30.13 (0:08.10)	1400m 1:22.03 (0:10.59)	1200m 1:11.44 (0:11.57)	1000m 0:59.87 (0:12.08)	800m 0:47.79 (0:12.16)	600m 0:35.63 (0:11.76)	400m 0:23.87 (0:11.57)	Last 600m 0:35.63	
Rank	TAE	B Horse	Top Speed [km/h]	Fastest Section									Distance Travelled [m]
1	10	POLITICAL DEBATE James McDonald	<b>69.1</b> 1400m	<b>0:10.99</b> 1400m	<b>1:30.18 [1]</b> (0:08.37)	<b>1:21.81 [8]</b> (0:10.99)	<b>1:10.82 [8]</b> (0:11.53)	<b>0:59.29 [8]</b> (0:11.87)	<b>0:47.42 [6]</b> (0:12.17)	<b>0:35.25 [6]</b> (0:11.64)	<b>0:23.61 [6]</b> (0:11.36)	0:35.25	
2	5	SHARP 'N' SMART Hugh Bowman	<b>68.4</b> 1400m	<b>0:10.99</b> 1400m	<b>1:30.13 [2]</b> (0:08.64)	<b>1:21.49 [12]</b> (0:10.99)	<b>1:10.50 [11]</b> (0:11.62)	<b>0:58.88 [11]</b> (0:11.95)	<b>0:46.93 [11]</b> (0:12.12)	<b>0:34.81 [12]</b> (0:11.62)	<b>0:23.19 [11]</b> (0:11.11)	0:34.81	-2
3	6	RINGMASTER Tommy Berry	<b>67.0</b> 1400m	<b>0:11.24</b> 1400m	<b>1:30.50 [3]</b> (0:08.62)	<b>1:21.88 [11]</b> (0:11.24)	<b>1:10.64 [12]</b> (0:11.43)	<b>0:59.21 [12]</b> (0:11.99)	<b>0:47.22 [12]</b> (0:12.04)	<b>0:35.18 [11]</b> (0:11.56)	<b>0:23.62 [10]</b> (0:11.28)	0:35.18	-3
4	13	CHAYSE 'N' ARTIE Brad Stewart	<b>69.9</b> 1400m	<b>0:11.00</b> 1400m	<b>1:30.39 [4]</b> (0:08.26)	<b>1:22.13 [6]</b> (0:11.00)	<b>1:11.13 [6]</b> (0:11.48)	<b>0:59.65 [6]</b> (0:12.10)	<b>0:47.55 [7]</b> (0:12.15)	<b>0:35.40 [7]</b> (0:11.64)	<b>0:23.76 [7]</b> (0:11.55)	0:35.40	-5
5	1	LIBERTY STEPS Craig Williams	<b>71.5</b> 1400m	<b>0:10.69</b> 1400m	<b>1:30.53 [5]</b> (0:08.10)	<b>1:22.43 [2]</b> (0:10.69)	<b>1:11.74 [2]</b> (0:11.48)	<b>1:00.26 [2]</b> (0:12.07)	<b>0:48.19 [2]</b> (0:12.21)	<b>0:35.98 [2]</b> (0:11.76)	<b>0:24.22 [2]</b> (0:11.52)	0:35.98	-6
6	2	MISHANI SPARTAN Jackson Morris	<b>71.6</b> 1400m	<b>0:10.79</b> 1400m	<b>1:30.51 [6]</b> (0:08.52)	<b>1:21.99 [9]</b> (0:10.79)	<b>1:11.20 [7]</b> (0:11.44)	<b>0:59.76 [7]</b> (0:12.09)	<b>0:47.67 [7]</b> (0:12.21)	<b>0:35.46 [8]</b> (0:11.70)	<b>0:23.76 [9]</b> (0:11.35)	0:35.46	-5
7	12	WEST OF AFRICA Kerrin McEvoy	<b>68.7</b> 1400m	<b>0:11.07</b> 1400m	<b>1:30.65 [7]</b> (0:08.35)	<b>1:22.30 [7]</b> (0:11.07)	<b>1:11.23 [9]</b> (0:11.63)	<b>0:59.60 [10]</b> (0:11.96)	<b>0:47.64 [9]</b> (0:12.08)	<b>0:35.56 [9]</b> (0:11.61)	<b>0:23.95 [8]</b> (0:11.44)	0:35.56	-2
8	4	SANDPAPER James Orman	<b>70.3</b> 1400m	<b>0:10.87</b> 1400m	<b>1:30.78 [8]</b> (0:08.17)	<b>1:22.61 [4]</b> (0:10.87)	<b>1:11.74 [5]</b> (0:11.41)	<b>1:00.33 [4]</b> (0:12.15)	<b>0:48.18 [5]</b> (0:12.17)	<b>0:36.01 [5]</b> (0:11.76)	<b>0:24.25 [5]</b> (0:11.58)	0:36.01	-6
9	11	MOUNT BRILLIANT Tim Clark	<b>72.2</b> 1400m	<b>0:10.77</b> 1400m	<b>1:30.96 [9]</b> (0:08.21)	<b>1:22.75 [5]</b> (0:10.77)	<b>1:11.98 [3]</b> (0:11.43)	<b>1:00.55 [3]</b> (0:12.07)	<b>0:48.48 [3]</b> (0:12.14)	<b>0:36.34 [4]</b> (0:11.80)	<b>0:24.54 [3]</b> (0:11.71)	0:36.34	-2
10	3	HEROIC SON Adin Thompson	<b>72.1</b> 1400m	<b>0:10.59</b> 1400m	<b>1:31.05 [10]</b> (0:08.10)	<b>1:22.95</b> [1] (0:10.59)	<b>1:12.36 [1]</b> (0:11.57)	<b>1:00.79 [1]</b> (0:12.08)	<b>0:48.71 [1]</b> (0:12.16)	<b>0:36.55 [1]</b> (0:11.76)	<b>0:24.79 [1]</b> (0:11.82)	0:36.55	-6

Scratched: Fearless Knight (8), Dark Harmony (9)

Report Created: Sat 4 June 2022 16:53 GMT+10 (Note: Timing is based on position data)

[] Ranking at each section and finish
-:---- No data available at this section

NA No data available

SCN Saddle cloth number

DNF Did not finishDNT Did not track



Page 5/25



#### Race 3: TREASURY BRISBANE THE PHOENIX - 1500m



04 June 2022 - 12:21

Track Rating: Good 4, Weather: Fine, Rail Position: 2 metres Entire Course

Distance To Go Field Times			Finish 1:30.13 (0:08.10)	1400m 1:22.03 (0:10.59)	1200m 1:11.44 (0:11.57)	1000m 0:59.87 (0:12.08)	800m 0:47.79 (0:12.16)	600m 0:35.63 (0:11.76)	400m 0:23.87 (0:11.57)	Last 600m 0:35.63	
Rank TAB Horse	Top Speed [km/h]	Fastest Section									Distance Travelled [m]
11 7 FOUR MILE LANE  Luke Tarrant	<b>69.7</b> 1400m	<b>0:10.97</b> 1400m	<b>1:31.48 [11]</b> (0:08.52)	<b>1:22.96 [10]</b> (0:10.97)	<b>1:11.99 [10]</b> (0:11.52)	<b>1:00.47 [9]</b> (0:12.03)	<b>0:48.44 [10]</b> (0:12.06)	<b>0:36.38 [10]</b> (0:11.85)	<b>0:24.53 [12]</b> (0:11.67)	0:36.38	-8
12 14 SIZZLING GAL Ben Thompson	<b>71.5</b> 1400m	<b>0:10.87</b> 1400m	<b>1:32.09 [12]</b> (0:08.13)	<b>1:23.96 [3]</b> (0:10.87)	<b>1:13.09 [4]</b> (0:11.47)	<b>1:01.62 [5]</b> (0:12.07)	<b>0:49.55 [4]</b> (0:12.06)	<b>0:37.49 [3]</b> (0:11.91)	<b>0:25.58 [4]</b> (0:12.04)	0:37.49	-10

Scratched: Fearless Knight (8), Dark Harmony (9)

Report Created: Sat 4 June 2022 16:53 GMT+10

[] Ranking at each section and finish .:-..- No data available at this section

NA

No data available at this se No data available SCN Saddle cloth number
DNF Did not finish
DNT Did not track





#### Race 3: TREASURY BRISBANE THE PHOENIX - 1500m



04 June 2022 - 12:21

Track Rating: Good 4, Weather: Fine, Rail Position: 2 metres Entire Course

Dista Field					200m 0:12.30 (0:12.30)		Last 600m 0:35.63	
Rank	TAE	3 Horse	Top Speed [km/h]	Fastest Section		Margin		Distance Travelled [m]
1	10	POLITICAL DEBATE  James McDonald	<b>69.1</b> 1400m	<b>0:10.99</b> 1400m	<b>0:12.25 [2]</b> (0:12.25)	1:30.18	0:35.25	
2	5	SHARP 'N' SMART Hugh Bowman	<b>68.4</b> 1400m	<b>0:10.99</b> 1400m	<b>0:12.08 [3]</b> (0:12.08)	0.01L	0:34.81	-2
3	6	RINGMASTER Tommy Berry	<b>67.0</b> 1400m	<b>0:11.24</b> 1400m	<b>0:12.34 [9]</b> (0:12.34)	2.16L	0:35.18	-3
4	13		<b>69.9</b> 1400m	<b>0:11.00</b> 1400m	<b>0:12.21 [10]</b> (0:12.21)	0.03L	0:35.40	-5
5	1	LIBERTY STEPS Craig Williams	<b>71.5</b> 1400m	<b>0:10.69</b> 1400m	<b>0:12.70 [1]</b> (0:12.70)	0.46L	0:35.98	-6
6	2	MISHANI SPARTAN Jackson Morris	<b>71.6</b> 1400m	<b>0:10.79</b> 1400m	<b>0:12.41 [5]</b> (0:12.41)	0.02L	0:35.46	-5
7	12	WEST OF AFRICA Kerrin McEvoy	<b>68.7</b> 1400m	<b>0:11.07</b> 1400m	<b>0:12.51 [8]</b> (0:12.51)	0.31L	0:35.56	-2
8	4	SANDPAPER James Orman	<b>70.3</b> 1400m	<b>0:10.87</b> 1400m	<b>0:12.67 [6]</b> (0:12.67)	0.82L	0:36.01	-6
9	11	MOUNT BRILLIANT Tim Clark	<b>72.2</b> 1400m	<b>0:10.77</b> 1400m	<b>0:12.83 [7]</b> (0:12.83)	0.7L	0:36.34	-2
10	3	HEROIC SON Adin Thompson	<b>72.1</b> 1400m	<b>0:10.59</b> 1400m	<b>0:12.97 [4]</b> (0:12.97)	0.67L	0:36.55	-6

Scratched: Fearless Knight (8), Dark Harmony (9)

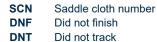
Report Created: Sat 4 June 2022 16:53 GMT+10 (Note: Timing is based on position data)

[] Ranking at each section and finish No data available at this section

No data available

NA

DNF DNT





Page 7/25



#### Race 3: TREASURY BRISBANE THE PHOENIX - 1500m



04 June 2022 - 12:21

Track Rating: Good 4, Weather: Fine, Rail Position: 2 metres Entire Course

	nce To Go Times			200m 0:12.30 (0:12.30)		Last 600n 0:35.63	1
Rank	TAB Horse	Top Speed [km/h]	Fastest Section		Margin		Distance Travelled [m]
11	7 FOUR MILE LANE Luke Tarrant	<b>69.7</b> 1400m	<b>0:10.97</b> 1400m	<b>0:12.86 [12]</b> (0:12.86)	2.72L	0:36.38	-8
12	14 SIZZLING GAL  Ben Thompson	<b>71.5</b>	<b>0:10.87</b> 1400m	<b>0:13.54 [11]</b> (0:13.54)	3.44L	0:37.49	-10

Scratched: Fearless Knight (8), Dark Harmony (9)

Report Created: Sat 4 June 2022 16:53 GMT+10

[]

NA

Ranking at each section and finish

No data available at this section No data available SCN Saddle cloth number
DNF Did not finish
DNT Did not track





#### Race 4: CITY PROPERTY SERVICES BILL CARTER STAKES - 1200m



04 June 2022 - 12:53

Track Rating: Good 4, Weather: Fine, Rail Position: 2 metres Entire Course

Distar Field					Finish 1:11.05 (0:13.17)	1000m 0:57.88 (0:10.70)	800m 0:47.18 (0:11.26)	600m 0:35.92 (0:11.59)	400m 0:24.33 (0:11.65)	200m 0:12.68 (0:12.68)		Last 600m 0:35.92	
Rank	TAE	B Horse	Top Speed [km/h]	Fastest Section							Margin		Distance Travelled [m]
1	11	STROLL William Pike	<b>70.9</b> 1000m	<b>0:10.69</b> 1000m	<b>1:11.05 [1]</b> (0:13.48)	<b>0:57.57 [5]</b> (0:10.69)	<b>0:46.88 [5]</b> (0:11.38)	<b>0:35.50 [5]</b> (0:11.59)	<b>0:23.91 [5]</b> (0:11.35)	<b>0:12.56 [3]</b> (0:12.56)	1:11.05	0:35.50	
2	12	BEZIQUE Ben Thompson	<b>73.3</b> 1000m	<b>0:10.65</b> 1000m	<b>1:11.26 [2]</b> (0:13.22)	<b>0:58.04 [2]</b> (0:10.65)	<b>0:47.39 [1]</b> (0:11.29)	<b>0:36.10 [2]</b> (0:11.70)	<b>0:24.40 [2]</b> (0:11.51)	<b>0:12.89 [1]</b> (0:12.89)	0.87L	0:36.10	+1
3	13	HONEY POT Ryan Maloney	<b>69.1</b> 1000m	<b>0:11.12</b> 400m	<b>1:11.22 [3]</b> (0:13.77)	<b>0:57.45 [8]</b> (0:11.20)	<b>0:46.25 [10]</b> (0:11.46)	<b>0:34.79 [11]</b> (0:11.30)	<b>0:23.49 [11]</b> (0:11.12)	<b>0:12.37 [8]</b> (0:12.37)	0.03L	0:34.79	-1
4	4	MINKS STAR Brad Stewart	<b>71.9</b> Finish	<b>0:10.81</b> 1000m	<b>1:11.26 [4]</b> (0:13.58)	<b>0:57.68 [7]</b> (0:10.81)	<b>0:46.87 [6]</b> (0:11.31)	<b>0:35.56 [6]</b> (0:11.50)	<b>0:24.06 [6]</b> (0:11.47)	<b>0:12.59 [6]</b> (0:12.59)	0.01L	0:35.56	-6
5	5	ZOUGOTCHA James McDonald	<b>68.9</b> 1000m	<b>0:11.07</b> 1000m	<b>1:11.39 [5]</b> (0:14.02)	<b>0:57.37 [11]</b> (0:11.07)	<b>0:46.30 [11]</b> (0:11.30)	<b>0:35.00 [10]</b> (0:11.18)	<b>0:23.82 [9]</b> (0:11.21)	<b>0:12.61 [7]</b> (0:12.61)	0.22L	0:35.00	-4
6	1	EXO LADY Jim Byrne	<b>72.9</b> 1000m	<b>0:10.85</b>	<b>1:11.30 [6]</b> (0:13.23)	<b>0:58.07 [3]</b> (0:10.85)	<b>0:47.22 [4]</b> (0:11.36)	<b>0:35.86 [4]</b> (0:11.54)	<b>0:24.32 [4]</b> (0:11.42)	<b>0:12.90 [2]</b> (0:12.90)	0.33L	0:35.86	+2
7	2	•	<b>70.0</b>	<b>0:10.93</b>	1:11.74 [7] (0:13.90)	<b>0:57.84 [9]</b> (0:10.93)	<b>0:46.91 [9]</b> (0:11.37)	<b>0:35.54 [9]</b> (0:11.42)	<b>0:24.12 [10]</b> (0:11.37)	<b>0:12.75 [9]</b> (0:12.75)	2.04L	0:35.54	+4
8	10	SAWEETIE Mark Zahra	<b>70.5</b>	<b>0:10.99</b> 1000m	1:11.88 [8] (0:13.56)	<b>0:58.32 [6]</b> (0:10.99)	<b>0:47.33 [7]</b> (0:11.32)	<b>0:36.01 [7]</b> (0:11.49)	<b>0:24.52 [7]</b> (0:11.67)	<b>0:12.85 [10]</b> (0:12.85)	1.19L	0:36.01	+4
9	8	TEQUILA DANCER Samantha Collett	<b>72.9</b> 1000m	<b>0:10.60</b> 1000m	<b>1:12.02 [9]</b> (0:13.33)	<b>0:58.69 [4]</b> (0:10.60)	<b>0:48.09 [3]</b> (0:11.28)	<b>0:36.81 [3]</b> (0:11.69)	<b>0:25.12 [3]</b> (0:11.73)	<b>0:13.39 [5]</b> (0:13.39)	1.06L	0:36.81	-3
10	14	MAID TO FIT James Orman	<b>71.4</b> 1000m	<b>0:10.78</b> 1000m	<b>1:12.25 [10]</b> (0:13.91)	<b>0:58.34 [10]</b> (0:10.78)	<b>0:47.56 [8]</b> (0:11.24)	<b>0:36.32 [8]</b> (0:11.48)	<b>0:24.84 [8]</b> (0:11.69)	<b>0:13.15 [11]</b> (0:13.15)	1.4L	0:36.32	-7

Scratched: Madame Pommery (3), Rose Of Shiraz (6), Midnight In Tokyo (7)

Report Created: Sat 4 June 2022 16:53 GMT+10 (Note: Timing is based on position data)

[] Ranking at each section and finish No data available at this section

No data available

NA

SCN Saddle cloth number DNF Did not finish

DNT

Did not track

Page 9/25



#### Race 4: CITY PROPERTY SERVICES BILL CARTER STAKES - 1200m



04 June 2022 - 12:53

Track Rating: Good 4, Weather: Fine, Rail Position: 2 metres Entire Course

Distance To Go Field Times			Finish 1:11.05 (0:13.17)	1000m 0:57.88 (0:10.70)	800m 0:47.18 (0:11.26)	600m 0:35.92 (0:11.59)	400m 0:24.33 (0:11.65)	200m 0:12.68 (0:12.68)		Last 600m 0:35.92	
Rank TAB Horse	Top Speed [km/h]	Fastest Section							Margin		Distance Travelled [m]
11 9 PENTHOUSE  Daniel Moor	<b>75.2</b> 1000m	<b>0:10.71</b> 1000m	<b>1:12.50 [11]</b> (0:13.17)	<b>0:59.33 [1]</b> (0:10.71)	<b>0:48.62 [2]</b> (0:11.25)	<b>0:37.37 [1]</b> (0:11.59)	<b>0:25.78 [1]</b> (0:11.86)	<b>0:13.92 [4]</b> (0:13.92)	0.77L	0:37.37	-2

Scratched: Madame Pommery (3), Rose Of Shiraz (6), Midnight In Tokyo (7)



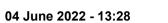
Page 10/25

NA

DNT Did not track



#### Race 5: MADAME SASS LIGHTNING HANDICAP - 1000m





Track Rating: Good 4, Weather: Fine, Rail Position: 2 metres Entire Course

Distar Field					Finish 0:57.59 (0:13.04)	800m 0:44.55 (0:10.83)	600m 0:33.72 (0:11.09)	400m 0:22.63 (0:10.94)	200m 0:11.69 (0:11.69)		Last 600m 0:33.72	
Rank	TAE	B Horse	Top Speed [km/h]	Fastest Section						Margin		Distance Travelled [m]
1	9	BOOMNOVA Samantha Collett	<b>72.4</b> 800m	<b>0:10.79</b> 400m	<b>0:57.59 [1]</b> (0:13.16)	<b>0:44.43 [3]</b> (0:10.85)	<b>0:33.58 [3]</b> (0:11.10)	<b>0:22.48 [3]</b> (0:10.79)	<b>0:11.69 [1]</b> (0:11.69)	0:57.59	0:33.58	
2	3	GARIBALDI Craig Williams	<b>70.7</b> Finish	<b>0:10.67</b> 400m	<b>0:57.67 [2]</b> (0:13.51)	<b>0:44.16 [7]</b> (0:10.87)	<b>0:33.29 [7]</b> (0:10.99)	<b>0:22.30 [7]</b> (0:10.67)	<b>0:11.63 [4]</b> (0:11.63)	0.9L	0:33.29	+0
3	1	USMANOV Ryan Maloney	<b>71.8</b> Finish	<b>0:10.76</b> 800m	<b>0:57.88 [3]</b> (0:13.11)	<b>0:44.77 [2]</b> (0:10.76)	<b>0:34.01 [1]</b> (0:11.22)	<b>0:22.79 [2]</b> (0:11.00)	<b>0:11.79 [5]</b> (0:11.79)	0L	0:34.01	-5
4	7	CONTEMPTUOUS Kerrin McEvoy	<b>72.4</b> Finish	<b>0:10.79</b> 400m	<b>0:58.00 [4]</b> (0:13.31)	<b>0:44.69 [5]</b> (0:10.95)	<b>0:33.74 [5]</b> (0:11.07)	<b>0:22.67 [5]</b> (0:10.79)	<b>0:11.88 [6]</b> (0:11.88)	0.14L	0:33.74	+3
5	6	ARCHER'S PARADOX Georgina Cartwright	73.2 Finish	<b>0:10.84</b> 800m	<b>0:58.16 [5]</b> (0:13.04)	<b>0:45.12 [1]</b> (0:10.84)	<b>0:34.28 [2]</b> (0:11.08)	<b>0:23.20 [1]</b> (0:11.03)	<b>0:12.17 [3]</b> (0:12.17)	0.78L	0:34.28	-4
6	11	STOICAL Tommy Berry	<b>70.1</b> Finish	<b>0:10.70</b> 400m	<b>0:58.28 [6]</b> (0:13.84)	<b>0:44.44 [8]</b> (0:10.93)	<b>0:33.51 [9]</b> (0:10.89)	<b>0:22.62 [9]</b> (0:10.70)	<b>0:11.92 [8]</b> (0:11.92)	0.7L	0:33.51	-2
7	4	DOCTOR ZOUS William Pike	<b>70.6</b> 800m	<b>0:10.69</b> 400m	<b>0:58.23 [7]</b> (0:13.95)	<b>0:44.28 [10]</b> (0:11.00)	<b>0:33.28 [10]</b> (0:10.95)	<b>0:22.33 [10]</b> (0:10.69)	<b>0:11.64 [10]</b> (0:11.64)	0.05L	0:33.28	+5
8	8	GOGOL Luke Tarrant	<b>72.3</b> 800m	<b>0:10.81</b> 800m	<b>0:58.31 [8]</b> (0:13.50)	<b>0:44.81 [6]</b> (0:10.81)	<b>0:34.00 [6]</b> (0:11.04)	<b>0:22.96 [6]</b> (0:10.93)	<b>0:12.03 [7]</b> (0:12.03)	0.45L	0:34.00	-2
9	5	NIEDORP Jim Byrne	<b>70.6</b> Finish	<b>0:10.78</b> 800m	<b>0:58.30 [9]</b> (0:13.31)	<b>0:44.99 [4]</b> (0:10.78)	<b>0:34.21 [4]</b> (0:11.05)	<b>0:23.16 [4]</b> (0:10.83)	<b>0:12.33 [2]</b> (0:12.33)	0.07L	0:34.21	-1
10	13	KOSCIUSKO Minonette Kennedy	<b>71.6</b> 800m	<b>0:10.74</b> 800m	<b>0:58.35 [10]</b> (0:13.94)	<b>0:44.41 [9]</b> (0:10.74)	<b>0:33.67 [8]</b> (0:10.96)	<b>0:22.71 [8]</b> (0:10.81)	<b>0:11.90 [9]</b> (0:11.90)	0.32L	0:33.67	-1

Scratched: Esta La Roca (2), Nimbostratus (10), Satin Ribbons (12)

Report Created: Sat 4 June 2022 16:53 GMT+10 (Note: Timing is based on position data)

[] Ranking at each section and finish .:--.- No data available at this section

NA No data available

SCN Saddle cloth number
DNF Did not finish

DNT Did not track



Page 11/25



#### Race 6: MAGIC MILLIONS NATIONAL CLASSIC - 1600m





Track Rating: Good 4, Weather: Fine, Rail Position: 2 metres Entire Course

Distar Field					Finish 1:36.52 (0:13.53)	1400m 1:22.99 (0:11.69)	1200m 1:11.30 (0:11.66)	1000m 0:59.64 (0:12.40)	800m 0:47.24 (0:12.84)	600m 0:34.40 (0:11.59)	400m 0:22.81 (0:11.10)	Last 600m 0:34.40	
Rank	TAI	B Horse	Top Speed [km/h]	Fastest Section									Distance Travelled [m]
1	2	<b>KIKU</b> James McDonald	<b>67.3</b> 400m	<b>0:10.86</b> 400m	<b>1:36.52 [1]</b> (0:13.87)	<b>1:22.65 [5]</b> (0:11.65)	<b>1:11.00 [5]</b> (0:11.81)	<b>0:59.19 [5]</b> (0:12.33)	<b>0:46.86 [4]</b> (0:12.91)	<b>0:33.95 [4]</b> (0:11.39)	<b>0:22.56 [4]</b> (0:10.86)	0:33.95	
2	1	NUDGE Nash Rawiller	<b>67.0</b> 400m	<b>0:10.94</b> 400m	<b>1:36.57 [2]</b> (0:13.87)	<b>1:22.70 [4]</b> (0:11.49)	<b>1:11.21 [3]</b> (0:11.52)	<b>0:59.69 [1]</b> (0:12.44)	<b>0:47.25 [2]</b> (0:13.03)	<b>0:34.22 [2]</b> (0:11.52)	<b>0:22.70 [3]</b> (0:10.94)	0:34.22	+4
3	3	ATISHU Tim Clark	<b>67.4</b> 400m	<b>0:10.89</b> 400m	<b>1:36.72 [3]</b> (0:13.96)	<b>1:22.76 [7]</b> (0:11.73)	<b>1:11.03 [6]</b> (0:11.78)	<b>0:59.25 [6]</b> (0:12.38)	<b>0:46.87 [6]</b> (0:12.90)	<b>0:33.97 [6]</b> (0:11.39)	<b>0:22.58 [6]</b> (0:10.89)	0:33.97	+6
4	7	OUR INTRIGUE William Pike	66.9 Finish	<b>0:11.20</b> 400m	<b>1:36.86 [4]</b> (0:13.63)	<b>1:23.23 [2]</b> (0:11.59)	<b>1:11.64 [1]</b> (0:11.69)	<b>0:59.95 [2]</b> (0:12.37)	<b>0:47.58 [1]</b> (0:12.84)	<b>0:34.74 [1]</b> (0:11.59)	<b>0:23.15 [1]</b> (0:11.20)	0:34.74	+0
5	8	NEVER TALK Hugh Bowman	<b>67.6</b> 400m	<b>0:11.01</b> 400m	<b>1:36.97 [5]</b> (0:14.32)	<b>1:22.65 [9]</b> (0:11.56)	<b>1:11.09 [8]</b> (0:11.82)	<b>0:59.27 [8]</b> (0:12.23)	<b>0:47.04 [7]</b> (0:12.86)	<b>0:34.18 [8]</b> (0:11.38)	<b>0:22.80 [7]</b> (0:11.01)	0:34.18	-1
6	9	MONEGAL Craig Williams	<b>67.2</b> Finish	<b>0:11.08</b> 400m	<b>1:37.02 [6]</b> (0:13.53)	<b>1:23.49 [1]</b> (0:11.79)	<b>1:11.70 [2]</b> (0:11.78)	<b>0:59.92 [3]</b> (0:12.52)	<b>0:47.40 [3]</b> (0:12.87)	<b>0:34.53 [3]</b> (0:11.31)	<b>0:23.22 [2]</b> (0:11.08)	0:34.53	+4
7	4	BELLE PLAISIR Kerrin McEvoy	66.7 Finish	<b>0:11.06</b> 400m	<b>1:37.17 [7]</b> (0:13.71)	<b>1:23.46 [3]</b> (0:11.77)	<b>1:11.69 [4]</b> (0:11.82)	<b>0:59.87 [4]</b> (0:12.51)	<b>0:47.36 [5]</b> (0:12.91)	<b>0:34.45 [5]</b> (0:11.45)	<b>0:23.00 [7]</b> (0:11.06)	0:34.45	+3
8	6	<b>DZSENIFER</b> Ben Thompson	<b>67.3</b> 400m	<b>0:11.06</b> 400m	<b>1:37.35 [8]</b> (0:13.92)	<b>1:23.43 [6]</b> (0:11.83)	<b>1:11.60 [7]</b> (0:11.84)	<b>0:59.76 [7]</b> (0:12.47)	<b>0:47.29 [8]</b> (0:12.92)	<b>0:34.37 [9]</b> (0:11.36)	<b>0:23.01 [9]</b> (0:11.06)	0:34.37	+3
9	5	YAMAZAKI Tommy Berry	<b>66.9</b> 1400m	<b>0:11.25</b> 400m	<b>1:37.39 [9]</b> (0:14.16)	<b>1:23.23 [8]</b> (0:11.78)	<b>1:11.45 [9]</b> (0:11.86)	<b>0:59.59 [9]</b> (0:12.28)	<b>0:47.31 [9]</b> (0:12.70)	<b>0:34.61 [7]</b> (0:11.35)	<b>0:23.26 [5]</b> (0:11.25)	0:34.61	+6

Report Created: Sat 4 June 2022 16:53 GMT+10

[] Ranking at each section and finish .:-..- No data available at this section

NA No data available

SCN Saddle cloth number
DNF Did not finish
DNT Did not track

(Note: Timing is based on position data)

data processed by TRIPLESDATA



#### Race 6: MAGIC MILLIONS NATIONAL CLASSIC - 1600m



04 June 2022 - 14:04

Track Rating: Good 4, Weather: Fine, Rail Position: 2 metres Entire Course

Distar Field		To Go es			200m 0:11.71 (0:11.71)			Last 600m 0:34.40	
Rank	TA	AB Horse	Top Speed [km/h]	Fastest Section		Margin			Distance Travelled [m]
1	2	2 KIKU  James McDonald	<b>67.3</b> 400m	<b>0:10.86</b> 400m	<b>0:11.70 [2]</b> (0:11.70)	1:36.52		0:33.95	
2	1	NUDGE  Nash Rawiller	<b>67.0</b> 400m	<b>0:10.94</b> 400m	<b>0:11.76 [1]</b> (0:11.76)	0.56L		0:34.22	+4
3	3	ATISHU Tim Clark	<b>67.4</b> 400m	<b>0:10.89</b> 400m	<b>0:11.69 [5]</b> (0:11.69)	0.05L		0:33.97	+6
4	7	OUR INTRIGUE William Pike	66.9 Finish	<b>0:11.20</b> 400m	<b>0:11.95 [4]</b> (0:11.95)	1.57L		0:34.74	+0
5	8	NEVER TALK Hugh Bowman	<b>67.6</b> 400m	<b>0:11.01</b> 400m	<b>0:11.79 [6]</b> (0:11.79)	0.88L		0:34.18	-1
6	9	MONEGAL Craig Williams	<b>67.2</b> Finish	<b>0:11.08</b> 400m	<b>0:12.14 [3]</b> (0:12.14)	0.23L		0:34.53	+4
7	4	BELLE PLAISIR  Kerrin McEvoy	66.7 Finish	<b>0:11.06</b> 400m	<b>0:11.94 [7]</b> (0:11.94)	0.87L		0:34.45	+3
8	6	DZSENIFER Ben Thompson	<b>67.3</b> 400m	<b>0:11.06</b> 400m	<b>0:11.95 [9]</b> (0:11.95)	1.12L		0:34.37	+3
9	5	YAMAZAKI Tommy Berry	<b>66.9</b> 1400m	<b>0:11.25</b> 400m	<b>0:12.01 [8]</b> (0:12.01)	0.4L		0:34.61	+6

Report Created: Sat 4 June 2022 16:53 GMT+10

Ranking at each section and finish No data available at this section

NA No data available

[]

SCN Saddle cloth number
DNF Did not finish
DNT Did not track





#### Race 7: NUTURF SPEAR CHIEF HANDICAP - 1500m





Track Rating: Good 4, Weather: Fine, Rail Position: 2 metres Entire Course

Distar Field					Finish 1:29.66 (0:08.28)	1400m 1:21.38 (0:10.48)	1200m 1:10.90 (0:11.24)	1000m 0:59.66 (0:11.99)	800m 0:47.67 (0:11.82)	600m 0:35.85 (0:11.63)	400m 0:24.22 (0:11.74)	Last 600m 0:35.85	
Rank	TAI	B Horse	Top Speed [km/h]	Fastest Section									Distance Travelled [m]
1	7	VINCO Ben Thompson	<b>69.5</b> 1400m	<b>0:10.98</b> 1400m	<b>1:29.66 [1]</b> (0:08.36)	<b>1:21.30 [3]</b> (0:10.98)	<b>1:10.32 [4]</b> (0:11.19)	<b>0:59.13 [5]</b> (0:11.95)	<b>0:47.18 [5]</b> (0:11.74)	<b>0:35.44 [4]</b> (0:11.50)	<b>0:23.94 [3]</b> (0:11.46)	0:35.44	
2	5	CHARMMEBABY Craig Williams	<b>70.3</b> 1400m	<b>0:10.79</b> 1400m	<b>1:29.93 [2]</b> (0:08.35)	<b>1:21.58 [2]</b> (0:10.79)	<b>1:10.79 [3]</b> (0:11.18)	<b>0:59.61 [3]</b> (0:12.04)	<b>0:47.57 [4]</b> (0:12.03)	<b>0:35.54 [5]</b> (0:11.36)	<b>0:24.18 [4]</b> (0:11.54)	0:35.54	+8
3	8	NEVER NO MORE Tim Clark	<b>69.7</b> 1400m	<b>0:11.07</b> 1400m	<b>1:30.35 [3]</b> (0:08.42)	<b>1:21.93 [5]</b> (0:11.07)	<b>1:10.86 [5]</b> (0:11.17)	<b>0:59.69 [6]</b> (0:12.13)	<b>0:47.56 [6]</b> (0:11.81)	<b>0:35.75 [6]</b> (0:11.51)	<b>0:24.24 [8]</b> (0:11.57)	0:35.75	+3
4	1	KUBRICK Tommy Berry	<b>67.6</b> 1200m	<b>0:11.08</b> 1200m	<b>1:30.43 [4]</b> (0:08.50)	<b>1:21.93 [7]</b> (0:11.34)	<b>1:10.59 [7]</b> (0:11.08)	<b>0:59.51 [7]</b> (0:12.11)	<b>0:47.40 [8]</b> (0:11.72)	<b>0:35.68 [8]</b> (0:11.48)	<b>0:24.20 [10]</b> (0:11.56)	0:35.68	+6
5	10	LE GAI SOLEIL	67.1	0:11.17	1:30.43 [5]	1:21.74 [10]	1:10.30 [10]	0:59.08 [10]	0:46.95 [10]	0:35.41 [10]	0:24.24 [9]	0:35.41	+8
6	2	Kerrin McEvoy  LIGHTNING JACK	600m	600m <b>0:11.05</b>	(0:08.69) <b>1:30.51 [6]</b>	(0:11.44) 1:21.83 [9]	(0:11.22) 1:10.41 [9]	(0:12.13) <b>0:59.36 [9]</b>	(0:11.54) 0:47.37 [9]	(0:11.17) 0:35.62 [9]	(0:11.49) <b>0:24.43</b> [7]	0:35.62	+7
0	-	James McDonald	1200m	1200m	(0:08.68)	(0:11.42)	(0:11.05)	(0:11.99)	(0:11.75)	(0:11.19)	(0:11.53)	0.00.02	.,
7	12	OUR BIRDSONG	71.2	0:10.65	1:30.61 [7]	1:22.33 [1]	1:11.68 [2]	1:00.40 [2]	0:48.47 [2]	0:36.59 [2]	0:24.89 [2]	0:36.59	+1
		Samantha Collett	1400m	1400m	(0:08.28)	(0:10.65)	(0:11.28)	(0:11.93)	(0:11.88)	(0:11.70)	(0:11.91)		
8	4	BONHAM Stephanie Thornton	<b>72.9</b> 1400m	<b>0:10.37</b> 1400m	<b>1:30.84 [8]</b> (0:08.39)	<b>1:22.45 [4]</b> (0:10.37)	<b>1:12.08 [1]</b> (0:11.24)	<b>1:00.84 [1]</b> (0:11.99)	<b>0:48.85 [1]</b> (0:11.82)	<b>0:37.03 [1]</b> (0:11.63)	<b>0:25.40 [1]</b> (0:11.95)	0:37.03	+1
9	6	TOBILICIOUS	66.7	0:11.14	1:30.98 [9]	1:21.96 [11]	1:10.57 [11]	0:59.43 [11]	0:47.39 [11]	0:35.71 [11]	0:24.39 [11]	0:35.71	+7
		Craig Grylls	1400m	1200m	(0:09.02)	(0:11.39)	(0:11.14)	(0:12.04)	(0:11.68)	(0:11.32)	(0:11.68)		
10	3	<b>PROFIT</b> Kyle Wilson-Taylor	<b>67.9</b> 1400m	<b>0:11.08</b> 1200m	<b>1:31.11 [10]</b> (0:08.67)	<b>1:22.44 [8]</b> (0:11.21)	<b>1:11.23 [8]</b> (0:11.08)	<b>1:00.15 [8]</b> (0:11.99)	<b>0:48.16 [7]</b> (0:11.72)	<b>0:36.44 [7]</b> (0:11.40)	<b>0:25.04 [6]</b> (0:11.71)	0:36.44	+1

Scratched: Bullfinch (11)

NA

Report Created: Sat 4 June 2022 16:53 GMT+10 (Note: Timing is based on position data)

[] Ranking at each section and finish
-:---- No data available at this section

No data available at this sectio No data available SCN Saddle cloth number
DNF Did not finish

DNT Did not track



Page 14/25



#### Race 7: NUTURF SPEAR CHIEF HANDICAP - 1500m



04 June 2022 - 14:38

Track Rating: Good 4, Weather: Fine, Rail Position: 2 metres Entire Course

Distance To Go Field Times			Finish 1:29.66 (0:08.28)	1400m 1:21.38 (0:10.48)	1200m 1:10.90 (0:11.24)	1000m 0:59.66 (0:11.99)	800m 0:47.67 (0:11.82)	600m 0:35.85 (0:11.63)	400m 0:24.22 (0:11.74)	Last 600m 0:35.85	
Rank TAB Horse	Top Speed [km/h]	Fastest Section									Distance Travelled [m]
11 9 IRISH SONGS	71.1	0:10.88	1:31.54 [11]	1:23.07 [6]	1:12.04 [6]	1:01.16 [4]	0:49.25 [3]	0:37.34 [3]	0:25.75 [5]	0:37.34	+11
Daniel Moor	1200m	1200m	(0:08.47)	(0:11.03)	(0:10.88)	(0:11.91)	(0:11.91)	(0:11.59)	(0:12.18)		

Scratched: Bullfinch (11)

Report Created: Sat 4 June 2022 16:53 GMT+10

[]

NA

Ranking at each section and finish

No data available at this section

No data available at this section No data available SCN Saddle cloth number
DNF Did not finish
DNT Did not track





#### Race 7: NUTURF SPEAR CHIEF HANDICAP - 1500m



04 June 2022 - 14:38

Track Rating: Good 4, Weather: Fine, Rail Position: 2 metres Entire Course

Distar Field					200m 0:12.48 (0:12.48)		Last 600m 0:35.85	
Rank	TAE	3 Horse	Top Speed [km/h]	Fastest Section		Margin		Distance Travelled [m]
1	7	VINCO Ben Thompson	<b>69.5</b> 1400m	<b>0:10.98</b> 1400m	<b>0:12.48 [1]</b> (0:12.48)	1:29.66	0:35.44	
2	5	CHARMMEBABY Craig Williams	<b>70.3</b> 1400m	<b>0:10.79</b> 1400m	<b>0:12.64 [2]</b> (0:12.64)	1.84L	0:35.54	+8
3	8	NETER NO MORE	69.7	0:11.07	0:12.67 [7]	1.77L	0:35.75	+3
4	1	Tim Clark  KUBRICK  Tommy Berry	1400m 67.6 1200m	1400m 0:11.08 1200m	(0:12.67) <b>0:12.64 [9]</b> (0:12.64)	1.36L	0:35.68	+6
5	10	LE GAI SOLEIL	67.1	0:11.17	0:12.75 [6]	0.06L	0:35.41	+8
6	2	Kerrin McEvoy  LIGHTNING JACK  James McDonald	600m 66.6 1200m	600m <b>0:11.05</b> 1200m	(0:12.75) <b>0:12.90 [4]</b> (0:12.90)	0.16L	0:35.62	+7
7	12	OUR BIRDSONG Samantha Collett	<b>71.2</b> 1400m	<b>0:10.65</b> 1400m	<b>0:12.98 [5]</b> (0:12.98)	0.76L	0:36.59	+1
8	4	BONHAM Stephanie Thornton	<b>72.9</b> 1400m	<b>0:10.37</b> 1400m	<b>0:13.45 [3]</b> (0:13.45)	1.14L	0:37.03	+1
9	6	·	66.7	0:11.14	0:12.71 [11]	0.42L	0:35.71	+7
		Craig Grylls	1400m	1200m	(0:12.71)			
10	3	<b>PROFIT</b> Kyle Wilson-Taylor	<b>67.9</b> 1400m	<b>0:11.08</b> 1200m	<b>0:13.33 [8]</b> (0:13.33)	1.18L	0:36.44	+1

Scratched: Bullfinch (11)

NA

Report Created: Sat 4 June 2022 16:53 GMT+10 (Note: Timing is based on position data)

[] Ranking at each section and finish
-:---- No data available at this section

No data available at this section No data available

SCN Saddle cloth number
DNF Did not finish
DNT Did not track



Page 16/25



#### Race 7: NUTURF SPEAR CHIEF HANDICAP - 1500m



04 June 2022 - 14:38

Track Rating: Good 4, Weather: Fine, Rail Position: 2 metres Entire Course

Distance To Go Field Times		200m 0:12.48 (0:12.48)		Last 600m 0:35.85
Rank TAB Horse	Top Speed Fastes [km/h] Section		Margin	Distance Travelled [m]
11 9 IRISH SONGS Daniel Moor	<b>71.1 0:10.8</b> 1200m 1200n		2.08L	0:37.34 +11

Scratched: Bullfinch (11)

[]

NA

Report Created: Sat 4 June 2022 16:53 GMT+10 (Note: Timing is based on position data)

Ranking at each section and finish

No data available at this section No data available SCN Saddle cloth number
DNF Did not finish
DNT Did not track



Page 17/25



#### Race 8: ASCOT GREEN MORETON CUP - 1200m





Track Rating: Good 4, Weather: Fine, Rail Position: 2 metres Entire Course

Distar Field					Finish 1:10.24 (0:13.24)	1000m 0:57.00 (0:10.78)	800m 0:46.22 (0:11.41)	600m 0:34.81 (0:11.54)	400m 0:23.27 (0:11.41)	200m 0:11.86 (0:11.86)		Last 600m 0:34.81	
Rank	TAE	3 Horse	Top Speed [km/h]	Fastest Section							Margin		Distance Travelled [m]
1	2	BALLER Hugh Bowman	<b>72.0</b> Finish	<b>0:10.99</b> 400m	<b>1:10.24 [1]</b> (0:13.49)	<b>0:56.75 [5]</b> (0:11.00)	<b>0:45.75 [6]</b> (0:11.41)	<b>0:34.34 [6]</b> (0:11.49)	<b>0:22.85 [6]</b> (0:10.99)	<b>0:11.86 [1]</b> (0:11.86)	1:10.24	0:34.34	
2	10	WANDABAA William Pike	<b>69.7</b> 1000m	<b>0:10.99</b> 1000m	<b>1:10.56 [2]</b> (0:13.86)	<b>0:56.70 [10]</b> (0:10.99)	<b>0:45.71 [10]</b> (0:11.55)	<b>0:34.16 [10]</b> (0:11.29)	<b>0:22.87 [11]</b> (0:11.03)	<b>0:11.84 [9]</b> (0:11.84)	1.03L	0:34.16	+6
3	1	KEMENTARI Nash Rawiller	<b>69.9</b> 1000m	<b>0:10.99</b> 1000m	<b>1:10.46 [3]</b> (0:13.66)	<b>0:56.80 [8]</b> (0:10.99)	<b>0:45.81 [9]</b> (0:11.51)	<b>0:34.30 [9]</b> (0:11.36)	<b>0:22.94 [9]</b> (0:11.13)	<b>0:11.81 [6]</b> (0:11.81)	0.15L	0:34.30	+4
4	5	SHOOTING FOR GOLD Kerrin McEvoy	<b>70.7</b> 1000m	<b>0:11.02</b> 1000m	<b>1:10.47 [4]</b> (0:14.13)	<b>0:56.34 [11]</b> (0:11.02)	<b>0:45.32 [11]</b> (0:11.29)	<b>0:34.03 [11]</b> (0:11.23)	<b>0:22.80 [10]</b> (0:11.19)	<b>0:11.61 [11]</b> (0:11.61)	0.22L	0:34.03	+1
5	11	LETZBEGLAM	71.9	0:11.06	1:10.86 [5]	0:57.27 [7]	0:46.21 [8]	0:34.72 [8]	0:23.36 [8]	0:12.17 [8]	1.96L	0:34.72	+6
		Craig Grylls	1000m	1000m	(0:13.59)	(0:11.06)	(0:11.49)	(0:11.36)	(0:11.19)	(0:12.17)			
6	3	NICCANOVA Anthony Allen	<b>71.5</b> 1000m	<b>0:10.94</b> 1000m	<b>1:10.89 [6]</b> (0:13.50)	<b>0:57.39 [6]</b> (0:10.94)	<b>0:46.45 [5]</b> (0:11.38)	<b>0:35.07 [5]</b> (0:11.43)	0:23.64 [5]	<b>0:12.24 [7]</b> (0:12.24)	0.24L	0:35.07	+6
7	12	CENTREFIRE	72.3	0:10.90	1:11.08 [7]	0:57.77 [4]	0:46.87 [3]	0:35.45 [3]	(0:11.40) <b>0:23.90 [3]</b>	0:12.48 [5]	1L	0:35.45	+4
•		Samantha Collett	Finish	1000m	(0:13.31)	(0:10.90)	(0:11.42)	(0:11.55)	(0:11.42)	(0:12.48)			
8	4	PRIME CANDIDATE Tim Clark	<b>72.8</b> 1000m	<b>0:10.82</b> 1000m	<b>1:11.23 [8]</b> (0:13.24)	<b>0:57.99 [1]</b> (0:10.82)	<b>0:47.17 [2]</b> (0:11.44)	<b>0:35.73 [2]</b> (0:11.48)	<b>0:24.25 [2]</b> (0:11.54)	<b>0:12.71 [3]</b> (0:12.71)	1.03L	0:35.73	+6
9	9	BABYLON BERLIN	72.8	0:11.06	1:11.39 [9]	0:58.13 [3]	0:47.07 [4]	0:35.68 [4]	0:24.18 [4]	0:12.80 [4]	0.98L	0:35.68	+2
		Ben Thompson	Finish	1000m	(0:13.26)	(0:11.06)	(0:11.39)	(0:11.50)	(0:11.38)	(0:12.80)			
10	7	HILO Luke Tarrant	<b>73.2</b> 1000m	<b>0:10.93</b> 1000m	<b>1:11.49 [10]</b> (0:13.68)	<b>0:57.81 [9]</b> (0:10.93)	<b>0:46.88 [7]</b> (0:11.43)	<b>0:35.45 [7]</b> (0:11.45)	<b>0:24.00 [7]</b> (0:11.25)	<b>0:12.75 [10]</b> (0:12.75)	1.12L	0:35.45	+0

Scratched: Tumbler Ridge (6)

Report Created: Sat 4 June 2022 16:53 GMT+10 (Note: Timing is based on position data)

[] Ranking at each section and finish
-:---- No data available at this section

NA No data available

SCN Saddle cloth number
DNF Did not finish
DNT Did not track



Page 18/25



Race 8: ASCOT GREEN MORETON CUP - 1200m





Track Rating: Good 4, Weather: Fine, Rail Position: 2 metres Entire Course

Distance To Go Field Times			Finish 1:10.24 (0:13.24)	1000m 0:57.00 (0:10.78)	800m 0:46.22 (0:11.41)	600m 0:34.81 (0:11.54)	400m 0:23.27 (0:11.41)	200m 0:11.86 (0:11.86)		Last 600m 0:34.81	
Rank TAB Horse	Top Speed [km/h]	Fastest Section							Margin		Distance Travelled [m]
11 8 SIR WARWICK Jim Byrne	<b>72.8</b> 1000m	<b>0:10.78</b> 1000m	<b>1:11.65 [11]</b> (0:13.24)	<b>0:58.41 [1]</b> (0:10.78)	<b>0:47.63 [1]</b> (0:11.41)	<b>0:36.22 [1]</b> (0:11.54)	<b>0:24.68 [1]</b> (0:11.51)	<b>0:13.17 [2]</b> (0:13.17)	0.65L	0:36.22	+2

Scratched: Tumbler Ridge (6)

Report Created: Sat 4 June 2022 16:53 GMT+10 (Note: Timing is based on position data)

Ranking at each section and finish

No data available at this section No data available

[]

NA

SCN Saddle cloth number DNF Did not finish DNT Did not track





#### Race 9: CHANNEL 7 QUEENSLAND OAKS - 2200m

04 June 2022 - 15:55



Track Rating: Good 4, Weather: Fine, Rail Position: 2 metres Entire Course

Distar Field					Finish 2:16.28 (0:14.32)	2000m 2:01.96 (0:11.69)	1800m 1:50.27 (0:11.54)	1600m 1:38.73 (0:11.94)	1400m 1:26.79 (0:12.20)	1200m 1:14.59 (0:12.41)	1000m 1:02.18 (0:12.55)	Last 600m 0:37.08	
Rank	TAE	B Horse	Top Speed [km/h]	Fastest Section									Distance Travelled [m]
1	2	GYPSY GODDESS William Pike	<b>64.7</b> 1600m	<b>0:11.50</b> 1600m	<b>2:16.28 [1]</b> (0:15.54)	<b>2:00.74 [16]</b> (0:12.61)	<b>1:48.13 [16]</b> (0:11.79)	<b>1:36.34 [16]</b> (0:11.50)	<b>1:24.84 [16]</b> (0:12.31)	<b>1:12.53 [16]</b> (0:12.32)	<b>1:00.21 [15]</b> (0:12.24)	0:36.08	
2	1	BARB RAIDER Craig Williams	66.5 Finish	<b>0:11.66</b> 1800m	<b>2:16.51 [2]</b> (0:14.45)	<b>2:02.06 [2]</b> (0:11.71)	<b>1:50.35 [2]</b> (0:11.66)	<b>1:38.69 [3]</b> (0:12.18)	<b>1:26.51 [4]</b> (0:12.23)	<b>1:14.28 [3]</b> (0:12.42)	<b>1:01.86 [4]</b> (0:12.35)	0:36.99	-3
3	16	<b>LE VILLI</b> Tim Clark	<b>65.2</b> Finish	<b>0:11.75</b> 1800m	<b>2:16.66 [3]</b> (0:14.75)	<b>2:01.91 [8]</b> (0:12.07)	<b>1:49.84 [8]</b> (0:11.75)	<b>1:38.09 [8]</b> (0:12.08)	<b>1:26.01 [8]</b> (0:12.47)	<b>1:13.54 [9]</b> (0:12.40)	<b>1:01.14 [9]</b> (0:12.30)	0:36.78	-7
4	14	SMIRK Tommy Berry	<b>62.9</b> 800m	<b>0:11.79</b> 1800m	<b>2:16.88 [4]</b> (0:15.07)	<b>2:01.81 [12]</b> (0:12.40)	<b>1:49.41 [13]</b> (0:11.79)	<b>1:37.62 [13]</b> (0:11.97)	<b>1:25.65 [13]</b> (0:12.49)	<b>1:13.16 [15]</b> (0:12.37)	<b>1:00.79 [16]</b> (0:12.33)	0:36.60	-2
5	11	BELLE SAVOIR Ryan Maloney	<b>65.4</b> 2000m	<b>0:11.65</b> 1600m	<b>2:16.85 [5]</b> (0:15.44)	<b>2:01.41 [15]</b> (0:12.37)	<b>1:49.04 [14]</b> (0:11.80)	<b>1:37.24 [14]</b> (0:11.65)	<b>1:25.59 [14]</b> (0:12.34)	<b>1:13.25 [13]</b> (0:12.33)	<b>1:00.92 [13]</b> (0:12.29)	0:36.60	-15
6	6	HONEYCREEPER Hugh Bowman	<b>64.6</b> 1600m	<b>0:11.41</b> 1600m	<b>2:17.12 [6]</b> (0:15.89)	<b>2:01.23 [17]</b> (0:12.51)	<b>1:48.72 [17]</b> (0:11.82)	<b>1:36.90 [17]</b> (0:11.41)	<b>1:25.49 [17]</b> (0:12.31)	<b>1:13.18 [17]</b> (0:12.51)	<b>1:00.67 [18]</b> (0:12.29)	0:36.67	-7
7	9	DYNASTIES  James McDonald	<b>63.0</b> 1600m	<b>0:11.73</b> 1600m	<b>2:17.24 [7]</b> (0:15.33)	<b>2:01.91 [14]</b> (0:12.51)	<b>1:49.40 [15]</b> (0:11.81)	<b>1:37.59 [15]</b> (0:11.73)	<b>1:25.86 [15]</b> (0:12.26)	<b>1:13.60 [14]</b> (0:12.39)	<b>1:01.21 [14]</b> (0:12.11)	0:37.18	-1
8	7	GIN MARTINI Robbie Dolan	<b>64.7</b> Finish	<b>0:11.75</b> 1800m	<b>2:17.25 [8]</b> (0:14.82)	<b>2:02.43 [9]</b> (0:12.11)	<b>1:50.32 [9]</b> (0:11.75)	<b>1:38.57 [9]</b> (0:12.09)	<b>1:26.48 [10]</b> (0:12.46)	<b>1:14.02 [11]</b> (0:12.41)	<b>1:01.61 [11]</b> (0:12.16)	0:37.45	-2
9	17	ROSIE IMPACT James Orman	<b>63.2</b> 2000m	<b>0:11.82</b> 1800m	<b>2:17.64 [9]</b> (0:15.04)	<b>2:02.60 [11]</b> (0:11.99)	<b>1:50.61 [10]</b> (0:11.82)	<b>1:38.79 [10]</b> (0:12.06)	<b>1:26.73 [11]</b> (0:12.41)	<b>1:14.32 [12]</b> (0:12.37)	<b>1:01.95 [12]</b> (0:12.28)	0:37.54	-4
10	12	ARAVENE Brett Prebble	<b>67.1</b> Finish	<b>0:11.73</b> 1800m	<b>2:18.14 [10]</b> (0:14.49)	<b>2:03.65 [3]</b> (0:11.79)	<b>1:51.86 [5]</b> (0:11.73)	<b>1:40.13 [4]</b> (0:11.91)	<b>1:28.22 [3]</b> (0:12.31)	<b>1:15.91 [4]</b> (0:12.39)	<b>1:03.52 [3]</b> (0:12.38)	0:38.67	-5

Scratched: Mokulua (5), Charity Spirit (13), Pioneer Lass (21), Chayse 'N' Tanya (22), Savagal (23)

Report Created: Sat 4 June 2022 16:53 GMT+10 (Note: Timing is based on position data)

[] Ranking at each section and finish No data available at this section

No data available

NA

SCN Saddle cloth number DNF Did not finish

DNT Did not track



Page 20/25



#### Race 9: CHANNEL 7 QUEENSLAND OAKS - 2200m





Track Rating: Good 4, Weather: Fine, Rail Position: 2 metres Entire Course

Distan Field					Finish 2:16.28 (0:14.32)	2000m 2:01.96 (0:11.69)	1800m 1:50.27 (0:11.54)	1600m 1:38.73 (0:11.94)	1400m 1:26.79 (0:12.20)	1200m 1:14.59 (0:12.41)	1000m 1:02.18 (0:12.55)	Last 600m 0:37.08	
Rank	TAE	3 Horse	Top Speed [km/h]	Fastest Section									Distance Travelled [m]
11	10	VERONA	64.6	0:11.45	2:19.89 [11]	2:03.93 [18]	1:51.31 [18]	1:39.45 [18]	1:28.00 [18]	1:15.76 [18]	1:03.51 [17]	0:39.13	-11
		Samantha Collett	1600m	1600m	(0:15.96)	(0:12.62)	(0:11.86)	(0:11.45)	(0:12.24)	(0:12.25)	(0:12.46)		
12	3	GLINT OF HOPE	63.6	0:11.71	2:19.67 [12]	2:04.52 [13]	1:52.26 [12]	1:40.45 [12]	1:28.74 [12]	1:16.46 [10]	1:04.10 [10]	0:39.69	-11
		Daniel Moor	2000m	1600m	(0:15.15)	(0:12.26)	(0:11.81)	(0:11.71)	(0:12.28)	(0:12.36)	(0:12.37)		
13	18	NOM DE PLUME	65.6	0:11.77	2:19.91 [13]	2:05.21 [6]	1:53.26 [7]	1:41.49 [7]	1:29.61 [6]	1:17.33 [6]	1:04.90 [6]	0:40.13	-6
		Craig Grylls	Finish	1800m	(0:14.70)	(0:11.95)	(0:11.77)	(0:11.88)	(0:12.28)	(0:12.43)	(0:12.37)		
14	4	BISCAYNE BAY	66.6	0:11.46	2:20.50 [14]	2:05.88 [5]	1:54.29 [4]	1:42.83 [2]	1:30.83 [2]	1:18.61 [2]	1:06.19 [2]	0:41.17	+4
		Mark Zahra	2000m	1800m	(0:14.62)	(0:11.59)	(0:11.46)	(0:12.00)	(0:12.22)	(0:12.42)	(0:12.48)		
15	20	NYOTA	67.3	0:11.54	2:22.17 [15]	2:07.85 [1]	1:56.16 [1]	1:44.62 [1]	1:32.68 [1]	1:20.48 [1]	1:08.07 [1]	0:42.97	-7
		Nash Rawiller	2000m	1800m	(0:14.32)	(0:11.69)	(0:11.54)	(0:11.94)	(0:12.20)	(0:12.41)	(0:12.55)		
16	19	CUPID'S KISS	66.0	0:11.77	2:22.20 [16]	2:07.62 [4]	1:55.77 [6]	1:44.00 [6]	1:31.78 [7]	1:19.43 [7]	1:07.11 [7]	0:42.49	+9
		Jim Byrne	2000m	1800m	(0:14.58)	(0:11.85)	(0:11.77)	(0:12.22)	(0:12.35)	(0:12.32)	(0:12.50)		
17	15	TERANGA	63.4	0:11.79	2:22.48 [17]	2:07.45 [10]	1:55.36 [11]	1:43.57 [11]	1:31.75 [9]	1:19.49 [8]	1:07.15 [8]	0:42.41	-9
		Kerrin McEvoy	2000m	1800m	(0:15.03)	(0:12.09)	(0:11.79)	(0:11.82)	(0:12.26)	(0:12.34)	(0:12.43)		
18	8	FESTIVAL DANCER	66.5	0:11.48	2:22.95 [18]	2:08.24 [7]	1:56.76 [3]	1:44.93 [5]	1:32.71 [5]	1:20.38 [5]	1:07.96 [5]	0:43.21	+4
		Ben Thompson	2000m	2000m	(0:14.71)	(0:11.48)	(0:11.83)	(0:12.22)	(0:12.33)	(0:12.42)	(0:12.39)		

Scratched: Mokulua (5), Charity Spirit (13), Pioneer Lass (21), Chayse 'N' Tanya (22), Savagal (23)

Report Created: Sat 4 June 2022 16:53 GMT+10

Ranking at each section and finish

No data available at this section

NA No data available

[]

SCN Saddle cloth number
DNF Did not finish

Did not track

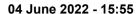
(Note: Timing is based on position data)

DNT





#### Race 9: CHANNEL 7 QUEENSLAND OAKS - 2200m





Track Rating: Good 4, Weather: Fine, Rail Position: 2 metres Entire Course

Distar Field					800m 0:49.63 (0:12.55)	600m 0:37.08 (0:12.71)	400m 0:24.37 (0:11.83)	200m 0:12.54 (0:12.54)		Last 600m 0:37.08	
Rank	TAE	3 Horse	Top Speed [km/h]	Fastest Section					Margin		Distance Travelled [m]
1	2	GYPSY GODDESS William Pike	<b>64.7</b> 1600m	<b>0:11.50</b> 1600m	<b>0:47.97 [15]</b> (0:11.89)	<b>0:36.08 [14]</b> (0:11.95)	<b>0:24.13 [7]</b> (0:11.59)	<b>0:12.54 [1]</b> (0:12.54)	2:16.28	0:36.08	
2	1	BARB RAIDER Craig Williams	66.5 Finish	<b>0:11.66</b> 1800m	<b>0:49.51 [4]</b> (0:12.52)	<b>0:36.99 [4]</b> (0:12.39)	<b>0:24.60 [1]</b> (0:11.93)	<b>0:12.67 [2]</b> (0:12.67)	1.13L	0:36.99	-3
3	16	<b>LE VILLI</b> Tim Clark	65.2 Finish	<b>0:11.75</b> 1800m	<b>0:48.84 [10]</b> (0:12.06)	<b>0:36.78 [9]</b> (0:12.11)	<b>0:24.67 [3]</b> (0:11.89)	<b>0:12.78 [3]</b> (0:12.78)	0.66L	0:36.78	-7
4	14	SMIRK Tommy Berry	<b>62.9</b> 800m	<b>0:11.79</b> 1800m	<b>0:48.46 [16]</b> (0:11.86)	<b>0:36.60 [16]</b> (0:12.30)	<b>0:24.30 [15]</b> (0:11.84)	<b>0:12.46 [8]</b> (0:12.46)	1.16L	0:36.60	-2
5	11	52222 07 t 0 ii t	65.4	0:11.65	0:48.63 [14]	0:36.60 [15]	0:24.54 [8]	0:12.63 [5]	0.2L	0:36.60	-15
6	6	Ryan Maloney  HONEYCREEPER	2000m <b>64.6</b>	1600m <b>0:11.41</b>	(0:12.03) 0:48.38 [17]	(0:12.06) 0:36.67 [17]	(0:11.91) 0:24.63 [14]	(0:12.63) <b>0:12.84 [6]</b>	1.13L	0:36.67	-7
7	9	Hugh Bowman  DYNASTIES	1600m <b>63.0</b>	1600m <b>0:11.73</b>	(0:11.71) 0:49.10 [13]	(0:12.04) <b>0:37.18 [11]</b>	(0:11.79) <b>0:24.89 [10]</b>	(0:12.84) <b>0:12.94 [7]</b>	0.94L	0:37.18	-1
8	7	James McDonald  GIN MARTINI	1600m <b>64.7</b>	1600m <b>0:11.75</b>	(0:11.92) <b>0:49.45 [9]</b>	(0:12.29) 0:37.45 [8]	(0:11.95) <b>0:25.14 [6]</b>	(0:12.94) <b>0:13.15 [4]</b>	0.17L	0:37.45	-2
9	17	Robbie Dolan  ROSIE IMPACT	Finish 63.2	1800m <b>0:11.82</b>	(0:12.00) <b>0:49.67 [12]</b>	(0:12.31) <b>0:37.54 [13]</b>	(0:11.99) <b>0:25.23 [13]</b>	(0:13.15) <b>0:12.89 [10]</b>	2.61L	0:37.54	-4
		James Orman	2000m	1800m	(0:12.13)	(0:12.31)	(0:12.34)	(0:12.89)			
10	12	ARAVENE Brett Prebble	<b>67.1</b> Finish	<b>0:11.73</b> 1800m	<b>0:51.14 [3]</b> (0:12.47)	<b>0:38.67 [3]</b> (0:12.63)	<b>0:26.04 [5]</b> (0:12.34)	<b>0:13.70 [9]</b> (0:13.70)	2.73L	0:38.67	-5

Scratched: Mokulua (5), Charity Spirit (13), Pioneer Lass (21), Chayse 'N' Tanya (22), Savagal (23)

Report Created: Sat 4 June 2022 16:53 GMT+10 (Note: Timing is based on position data)

[] Ranking at each section and finish .:-..- No data available at this section

No data available

NA

SCN Saddle cloth number
DNF Did not finish
DNT Did not track



Page 22/25



#### Race 9: CHANNEL 7 QUEENSLAND OAKS - 2200m





Track Rating: Good 4, Weather: Fine, Rail Position: 2 metres Entire Course

Distar Field					800m 0:49.63 (0:12.55)	600m 0:37.08 (0:12.71)	400m 0:24.37 (0:11.83)	200m 0:12.54 (0:12.54)		Last 600m 0:37.08	
Rank	TAB	3 Horse	Top Speed [km/h]	Fastest Section					Margin		Distance Travelled [m]
11	10	VERONA	64.6	0:11.45	0:51.05 [18]	0:39.13 [18]	0:26.88 [18]	0:14.03 [15]	8.7L	0:39.13	-11
		Samantha Collett	1600m	1600m	(0:11.92)	(0:12.25)	(0:12.85)	(0:14.03)			
12	3	GLINT OF HOPE	63.6	0:11.71	0:51.73 [11]	0:39.69 [10]	0:27.32 [11]	0:14.72 [11]	0.06L	0:39.69	-11
		Daniel Moor	2000m	1600m	(0:12.04)	(0:12.37)	(0:12.60)	(0:14.72)			
13	18	NOM DE PLUME	65.6	0:11.77	0:52.53 [6]	0:40.13 [7]	0:27.56 [11]	0:14.61 [13]	1.6L	0:40.13	-6
		Craig Grylls	Finish	1800m	(0:12.40)	(0:12.57)	(0:12.95)	(0:14.61)			
14	4	BISCAYNE BAY	66.6	0:11.46	0:53.71 [2]	0:41.17 [2]	0:28.49 [4]	0:15.44 [12]	3.14L	0:41.17	+4
		Mark Zahra	2000m	1800m	(0:12.54)	(0:12.68)	(0:13.05)	(0:15.44)			
15	20	NYOTA	67.3	0:11.54	0:55.52 [1]	0:42.97 [1]	0:30.25 [2]	0:16.46 [14]	9.92L	0:42.97	-7
		Nash Rawiller	2000m	1800m	(0:12.55)	(0:12.72)	(0:13.79)	(0:16.46)			
16	19	CUPID'S KISS	66.0	0:11.77	0:54.61 [7]	0:42.49 [5]	0:29.47 [17]	0:15.41 [18]	1.18L	0:42.49	+9
		Jim Byrne	2000m	1800m	(0:12.12)	(0:13.02)	(0:14.06)	(0:15.41)			
17	15	TERANGA	63.4	0:11.79	0:54.72 [8]	0:42.41 [12]	0:29.82 [16]	0:16.59 [16]	0.68L	0:42.41	-9
		Kerrin McEvoy	2000m	1800m	(0:12.31)	(0:12.59)	(0:13.23)	(0:16.59)			
18	8	FESTIVAL DANCER	66.5	0:11.48	0:55.57 [5]	0:43.21 [6]	0:30.62 [9]	0:16.90 [17]	2.43L	0:43.21	+4
		Ben Thompson	2000m	2000m	(0:12.36)	(0:12.59)	(0:13.72)	(0:16.90)			

Scratched: Mokulua (5), Charity Spirit (13), Pioneer Lass (21), Chayse 'N' Tanya (22), Savagal (23)

Report Created: Sat 4 June 2022 16:53 GMT+10

[] Ranking at each section and finish .:-..- No data available at this section

NA No data available

SCN Saddle cloth number
DNF Did not finish
DNT Did not track





#### Race 10: NOVA 106.9 QUEENSLAND DAY STAKES - 1200m





Track Rating: Good 4, Weather: Overcast, Rail Position: 2 metres Entire Course

Distan					Finish 1:10.76 (0:13.28)	1000m 0:57.48 (0:10.95)	800m 0:46.53 (0:11.32)	600m 0:35.21 (0:11.55)	400m 0:23.66 (0:11.40)	200m 0:12.26 (0:12.26)		Last 600m 0:35.21	
Rank	TAE	B Horse	Top Speed [km/h]	Fastest Section							Margin		Distance Travelled [m]
1	3	ATHELRIC Hugh Bowman	<b>72.2</b> 1000m	<b>0:10.84</b> 1000m	<b>1:10.76 [1]</b> (0:13.46)	<b>0:57.30 [3]</b> (0:10.84)	<b>0:46.46 [2]</b> (0:11.34)	<b>0:35.12 [2]</b> (0:11.52)	<b>0:23.60 [2]</b> (0:11.34)	<b>0:12.26 [1]</b> (0:12.26)	1:10.76	0:35.12	
2	6	ARENTEE Kerrin McEvoy	<b>71.1</b> 1000m	<b>0:11.05</b> 1000m	<b>1:10.86 [2]</b> (0:13.45)	<b>0:57.41 [2]</b> (0:11.05)	<b>0:46.36 [4]</b> (0:11.47)	<b>0:34.89 [5]</b> (0:11.49)	<b>0:23.40 [3]</b> (0:11.18)	<b>0:12.22 [2]</b> (0:12.22)	0.2L	0:34.89	+2
3	2	INGRATIATING Nash Rawiller	<b>68.5</b> 1000m	<b>0:10.94</b> 1000m	<b>1:11.13 [3]</b> (0:14.19)	<b>0:56.94 [10]</b> (0:10.94)	<b>0:46.00 [11]</b> (0:11.35)	<b>0:34.65 [11]</b> (0:11.40)	<b>0:23.25 [10]</b> (0:11.15)	<b>0:12.10 [7]</b> (0:12.10)	1.46L	0:34.65	-4
4	10	RHAPSODY ROSE Luke Tarrant	<b>72.4</b> 1000m	<b>0:10.95</b> 1000m	<b>1:11.31 [4]</b> (0:13.28)	<b>0:58.03 [1]</b> (0:10.95)	<b>0:47.08 [1]</b> (0:11.32)	<b>0:35.76 [1]</b> (0:11.55)	<b>0:24.21 [1]</b> (0:11.58)	<b>0:12.63 [3]</b> (0:12.63)	0.91L	0:35.76	-2
5	5	HAMLET VON SNITZEL Jaden Lloyd	<b>70.4</b> 1000m	<b>0:10.82</b> 1000m	<b>1:11.39 [5]</b> (0:13.64)	<b>0:57.75 [5]</b> (0:10.82)	<b>0:46.93 [3]</b> (0:11.47)	<b>0:35.46 [4]</b> (0:11.54)	<b>0:23.92 [4]</b> (0:11.50)	<b>0:12.42 [5]</b> (0:12.42)	0.24L	0:35.46	-2
6	11	STELLAR MAGIC Ben Thompson	<b>70.2</b> 1000m	<b>0:10.84</b> 1000m	<b>1:11.43 [6]</b> (0:13.98)	<b>0:57.45 [8]</b> (0:10.84)	<b>0:46.61 [8]</b> (0:11.39)	<b>0:35.22 [8]</b> (0:11.59)	<b>0:23.63 [9]</b> (0:11.21)	<b>0:12.42 [6]</b> (0:12.42)	0.39L	0:35.22	-2
7	14	PUTONTHEREDLIGHT William Pike	<b>69.7</b> 1000m	<b>0:10.78</b> 1000m	<b>1:11.46 [7]</b> (0:14.23)	<b>0:57.23 [11]</b> (0:10.78)	<b>0:46.45 [10]</b> (0:11.45)	<b>0:35.00 [10]</b> (0:11.50)	<b>0:23.50 [11]</b> (0:11.24)	<b>0:12.26 [10]</b> (0:12.26)	0.06L	0:35.00	+2
8	4	RELEASE THE BEANS Tim Clark	<b>70.8</b> 1000m	<b>0:10.86</b> 1000m	<b>1:11.52 [8]</b> (0:14.03)	<b>0:57.49 [9]</b> (0:10.86)	<b>0:46.63 [9]</b> (0:11.43)	<b>0:35.20 [9]</b> (0:11.42)	<b>0:23.78 [8]</b> (0:11.40)	<b>0:12.38 [9]</b> (0:12.38)	0.09L	0:35.20	+3
9	9	NORD LYON  Kyle Wilson-Taylor	<b>70.6</b> 1000m	<b>0:11.01</b> 1000m	<b>1:11.40 [9]</b> (0:13.72)	<b>0:57.68 [6]</b> (0:11.01)	<b>0:46.67 [7]</b> (0:11.38)	<b>0:35.29 [7]</b> (0:11.43)	<b>0:23.86 [7]</b> (0:11.30)	<b>0:12.56 [4]</b> (0:12.56)	0.26L	0:35.29	+0
10	8	<b>DEVASTATING</b> Ryan Maloney	<b>71.4</b> Finish	<b>0:10.95</b> 1000m	<b>1:12.32 [10]</b> (0:13.63)	<b>0:58.69 [4]</b> (0:10.95)	<b>0:47.74 [5]</b> (0:11.33)	<b>0:36.41 [3]</b> (0:11.58)	<b>0:24.83 [5]</b> (0:11.59)	<b>0:13.24 [8]</b> (0:13.24)	4.96L	0:36.41	+6

Scratched: Shaquero (1), Enterprise Pomme (12), Oriental Princess (15)

Report Created: Sat 4 June 2022 16:53 GMT+10 (Note: Timing is based on position data)

[] Ranking at each section and finish No data available at this section

No data available

NA

DNF DNT

SCN Saddle cloth number Did not finish Did not track



Page 24/25



#### Race 10: NOVA 106.9 QUEENSLAND DAY STAKES - 1200m



04 June 2022 - 16:28

Track Rating: Good 4, Weather: Overcast, Rail Position: 2 metres Entire Course

Distance To Go Field Times						Finish 1:10.76 (0:13.28)	1000m 0:57.48 (0:10.95)	800m 0:46.53 (0:11.32)	600m 0:35.21 (0:11.55)	400m 0:23.66 (0:11.40)	200m 0:12.26 (0:12.26)	0:12.26 0:35.21		
Rank	<b>T</b>	AB	Horse	Top Speed [km/h]	Fastest Section							Margin		Distance Travelled [m]
11			JOYOUS LEGEND Stephanie Thornton	<b>70.4</b> 1000m	<b>0:10.71</b> 1000m	<b>1:12.38 [11]</b> (0:13.88)	<b>0:58.50 [7]</b> (0:10.71)	<b>0:47.79 [6]</b> (0:11.38)	<b>0:36.41 [6]</b> (0:11.56)	<b>0:24.85 [6]</b> (0:11.67)	<b>0:13.18 [10]</b> (0:13.18)	0.07L	0:36.41	-6
12		7	ZAVABOOM  James McDonald	<b>69.3</b> 1000m	<b>0:10.95</b> 1000m	<b>1:22.57 [12]</b> (0:14.46)	<b>1:08.11 [12]</b> (0:10.95)	<b>0:57.16 [12]</b> (0:11.20)	<b>0:45.96 [12]</b> (0:12.26)	<b>0:33.70 [12]</b> (0:13.34)	<b>0:20.36 [12]</b> (0:20.36)	61.71L	0:45.96	+9

Scratched: Shaquero (1), Enterprise Pomme (12), Oriental Princess (15)

Report Created: Sat 4 June 2022 16:53 GMT+10 (Note: Timing is based on position data)

[] Ranking at each section and finish .:-..- No data available at this section

No data available at this s

No data available

NA

SCN Saddle cloth number
DNF Did not finish
DNT Did not track

