

### Race 1: LADBROKES RACING CLUB No Metro Wins Handicap - 1000m



07 October 2023 - 11:48

Track Rating: Good 4, Weather: Fine, Rail Position: +6m Entire Course

Sectio Field 1		5				Overall 0:57.91 (0:13.28)	800m 0:44.63 (0:11.13)	600m 0:33.50 (0:11.29)	400m 0:22.21 (0:10.79)	200m 0:11.42 (0:11.42)		Last 600m 0:33.50	
Rank	TAB	B Horse/Jockey	Barrier	Top Speed [km/h]	Fastest Section						Margin		Distance Travelled [m]
1	2	HOLD ON HONEY	4	67.8	0:10.79	0:57.91 [1]	0:44.63 [1]	0:33.50 [1]	0:22.21 [1]	0:11.42 [1]	0:57.91	0:33.50	
		Boris Thornton		400m	400m	(0:13.28)	(0:11.13)	(0:11.29)	(0:10.79)	(0:11.42)			
2	3	LOST IN TRANSIT	6	69.9	0:10.69	0:57.94 [2]	0:44.36 [4]	0:33.00 [4]	0:21.82 [5]	0:11.13 [5]	0.18L	0:33.00	+5
		Justin Huxtable		Overall	400m	(0:13.58)	(0:11.36)	(0:11.18)	(0:10.69)	(0:11.13)			
3	7	CLOVER'S PRINCE	5	67.5	0:10.76	0:57.98 [3]	0:44.53 [2]	0:33.37 [2]	0:22.14 [2]	0:11.38 [3]	0.41L	0:33.37	+0
		Cejay Graham		400m	400m	(0:13.45)	(0:11.16)	(0:11.23)	(0:10.76)	(0:11.38)			
4	6	WARRIORESS	3	69.2	0:10.58	0:57.98 [4]	0:44.12 [5]	0:33.01 [5]	0:21.99 [3]	0:11.41 [2]	0.43L	0:33.01	+5
		Ben Thompson		600m	400m	(0:13.86)	(0:11.11)	(0:11.02)	(0:10.58)	(0:11.41)			
5	1	DRAGON MISS	7	68.9	0:10.72	0:58.48 [5]	0:44.91 [3]	0:33.72 [3]	0:22.45 [4]	0:11.73 [4]	3.37L	0:33.72	+5
		Jake Molloy		400m	400m	(0:13.57)	(0:11.19)	(0:11.27)	(0:10.72)	(0:11.73)			

Scratched: Never Say Nay (#5), Avolonte (#4)



Report Created: Sat 7 October 2023 17:47 GMT+10 (Note: Timing is based on position data)

[] NA Ranking at each section and finish No data available at this section

No data available

SCN Saddle cloth number Did not finish

DNF DNT Did not track





### Race 3: GALLOPERS SPORTS CLUB BENCHMARK 68 Handicap - 1200m



07 October 2023 - 12:58

Track Rating: Good 4, Weather: Fine, Rail Position: +6m Entire Course

	nes					Overall 1:10.84 (0:14.00)	1000m 0:56.84 (0:11.66)	800m 0:45.18 (0:11.60)	600m 0:33.58 (0:11.25)	400m 0:22.33 (0:10.84)	200m 0:11.49 (0:11.49)		Last 600m 0:33.58	
Rank T	AB	Horse/Jockey	Barrier	Top Speed [km/h]	Fastest Section							Margin		Distance Travelled [m]
1	5	STANDING ORDER	7	67.4	0:10.84	1:10.84 [1]	0:56.84 [1]	0:45.17 [2]	0:33.58 [2]	0:22.33 [1]	0:11.49 [1]	1:10.84	0:33.58	
		James Orman		400m	400m	(0:14.00)	(0:11.67)	(0:11.59)	(0:11.25)	(0:10.84)	(0:11.49)			
2	4	BROCKY	3	66.1	0:11.02	1:11.02 [2]	0:56.78 [3]	0:45.36 [1]	0:33.76 [1]	0:22.40 [3]	0:11.38 [4]	1.04L	0:33.76	+3
		Bailey Wheeler		400m	400m	(0:14.24)	(0:11.42)	(0:11.60)	(0:11.36)	(0:11.02)	(0:11.38)			
3	9	SCRIPT WRITER	1	67.5	0:10.91	1:11.07 [3]	0:56.87 [2]	0:45.32 [3]	0:33.63 [3]	0:22.54 [2]	0:11.63 [2]	1.36L	0:33.63	-1
		Ben Thompson		600m	400m	(0:14.20)	(0:11.55)	(0:11.69)	(0:11.09)	(0:10.91)	(0:11.63)			
4	7	FIXATED	10	68.2	0:10.80	1:11.08 [4]	0:56.60 [5]	0:45.13 [6]	0:33.45 [6]	0:22.23 [6]	0:11.43 [5]	1.41L	0:33.45	+4
		Blake Spriggs		400m	400m	(0:14.48)	(0:11.47)	(0:11.68)	(0:11.22)	(0:10.80)	(0:11.43)			
5 '	11	FASTLING	4	68.2	0:10.82	1:11.28 [5]	0:56.64 [7]	0:45.25 [7]	0:33.56 [7]	0:22.39 [7]	0:11.57 [6]	2.59L	0:33.56	+8
		Mark Du Plessis		400m	400m	(0:14.64)	(0:11.39)	(0:11.69)	(0:11.17)	(0:10.82)	(0:11.57)			
5	8	YANKEE HUSSEL	8	68.0	0:10.76	1:11.28 [5]	0:56.51 [8]	0:44.93 [9]	0:33.31 [9]	0:22.17 [8]	0:11.41 [7]	2.59L	0:33.31	+5
		Andrew Mallyon		400m	400m	(0:14.77)	(0:11.58)	(0:11.62)	(0:11.14)	(0:10.76)	(0:11.41)			
7	1	READY FOR ANYTHING	5	67.0	0:10.89	1:11.68 [7]	0:57.19 [6]	0:45.84 [4]	0:34.16 [5]	0:22.94 [5]	0:12.05 [3]	4.92L	0:34.16	+6
		Damien Thornton		400m	400m	(0:14.49)	(0:11.35)	(0:11.68)	(0:11.22)	(0:10.89)	(0:12.05)			
8	3	UNCLE RUSS	2	67.8	0:11.16	1:11.71 [8]	0:57.34 [4]	0:45.81 [5]	0:34.21 [4]	0:22.99 [4]	0:11.83 [8]	5.08L	0:34.21	+6
		Jake Molloy		600m	400m	(0:14.37)	(0:11.53)	(0:11.60)	(0:11.22)	(0:11.16)	(0:11.83)			
9 '	10	AMERICANA MAGIC	6	67.6	0:10.86	1:11.78 [9]	0:56.89 [9]	0:45.55 [8]	0:33.82 [8]	0:22.58 [9]	0:11.72 [9]	5.54L	0:33.82	+2
		Justin Huxtable		400m	400m	(0:14.89)	(0:11.34)	(0:11.73)	(0:11.24)	(0:10.86)	(0:11.72)			

Scratched: Daytona (#2), Draft Day (#6)

Report Created: Sat 7 October 2023 17:47 GMT+10 (Note: Timing is based on position data)

[] Ranking at each section and finish .:-..- No data available at this section

No data available

NA





# Race 4: RQ SUPPORTS RACING INDUSTRY SAFETY QTIS Three-Year-Old Handicap - 1400m

07 October 2023 - 13:34



Track Rating: Good 4, Weather: Fine, Rail Position: +6m Entire Course

Section Field						Overall 1:24.44 (0:13.63)	1200m 1:10.81 (0:11.39)	1000m 0:59.42 (0:12.04)	800m 0:47.38 (0:12.09)	600m 0:35.29 (0:11.57)	400m 0:23.72 (0:11.48)	Last 600m 0:35.29	
Rank	TAB	Horse/Jockey	Barrier	Top Speed [km/h]	Fastest Section								Distance Travelled [m]
1	7	CHAMPAGNE BENDER	1	65.6	0:11.25	1:24.44 [1]	1:10.33 [6]	0:58.74 [6]	0:46.68 [6]	0:34.60 [6]	0:23.13 [6]	0:34.60	
		Damien Thornton		1200m	400m	(0:14.11)	(0:11.59)	(0:12.06)	(0:12.08)	(0:11.47)	(0:11.25)		
2	2	BOOMING LAD	2	65.5	0:11.31	1:24.45 [2]	1:10.61 [3]	0:59.07 [4]	0:47.19 [3]	0:35.15 [3]	0:23.51 [4]	0:35.15	+2
		Ben Thompson		400m	400m	(0:13.84)	(0:11.54)	(0:11.88)	(0:12.04)	(0:11.64)	(0:11.31)		
3	6	RED DEFCON	4	65.9	0:11.19	1:24.47 [3]	1:10.46 [5]	0:58.93 [5]	0:46.90 [5]	0:34.85 [5]	0:23.42 [5]	0:34.85	+6
		Samantha Collett		400m	400m	(0:14.01)	(0:11.53)	(0:12.03)	(0:12.05)	(0:11.43)	(0:11.19)		
3	8	SHADOW CRUISER	6	68.1	0:11.33	1:24.47 [3]	1:10.56 [4]	0:59.19 [3]	0:47.21 [4]	0:35.08 [4]	0:23.55 [3]	0:35.08	+6
		Robbie Dolan		1200m	400m	(0:13.91)	(0:11.37)	(0:11.98)	(0:12.13)	(0:11.53)	(0:11.33)		
5	1	IN EVIDENCE	8	66.2	0:11.16	1:24.50 [5]	1:10.28 [7]	0:58.76 [7]	0:46.70 [7]	0:34.65 [7]	0:23.07 [7]	0:34.65	+6
		Bailey Wheeler		400m	400m	(0:14.22)	(0:11.52)	(0:12.06)	(0:12.05)	(0:11.58)	(0:11.16)		
6	3	ALL VALOUR	5	66.2	0:11.39	1:24.60 [6]	1:10.97 [1]	0:59.58 [1]	0:47.54 [1]	0:35.45 [1]	0:23.88 [1]	0:35.45	-1
		Kirk Matheson		Overall	1200m	(0:13.63)	(0:11.39)	(0:12.04)	(0:12.09)	(0:11.57)	(0:11.48)		
7	4	CONEY ISLAND BABY	3	66.8	0:11.41	1:24.68 [7]	1:11.04 [2]	0:59.63 [2]	0:47.59 [2]	0:35.51 [2]	0:23.85 [2]	0:35.51	+6
		Rikki Jamieson		1200m	1200m	(0:13.64)	(0:11.41)	(0:12.04)	(0:12.08)	(0:11.66)	(0:11.61)		

Scratched: Dusk Over Dubai (#5)

Report Created: Sat 7 October 2023 17:47 GMT+10 (Note: Timing is based on position data)

[]

NA

Ranking at each section and finish No data available at this section

No data available

SCN Saddle cloth number
DNF Did not finish

DNF DNT

Did not linish





### Race 4: RQ SUPPORTS RACING INDUSTRY SAFETY QTIS Three-Year-Old Handicap - 1400m 07 October 2023 - 13:34

BRISBANE RACING CLUB

Track Rating: Good 4, Weather: Fine, Rail Position: +6m Entire Course

 
 Section
 200m
 Last 600m

 Field Times
 0:12.24 (0:12.24)
 0:35.29

Rank	TAB	B Horse/Jockey	Barrier	Top Speed [km/h]	Fastest Section		Margin		Distance Travelled [m]
1	7	CHAMPAGNE BENDER	1	65.6	0:11.25	0:11.88 [6]	1:24.44	0:34.60	
		Damien Thornton		1200m	400m	(0:11.88)			
2	2	BOOMING LAD	2	65.5	0:11.31	0:12.20 [3]	0.05L	0:35.15	+2
		Ben Thompson		400m	400m	(0:12.20)			
3	6	RED DEFCON	4	65.9	0:11.19	0:12.23 [2]	0.2L	0:34.85	+6
		Samantha Collett		400m	400m	(0:12.23)			
3	8	SHADOW CRUISER	6	68.1	0:11.33	0:12.22 [4]	0.2L	0:35.08	+6
		Robbie Dolan		1200m	400m	(0:12.22)			
5	1	IN EVIDENCE	8	66.2	0:11.16	0:11.91 [7]	0.33L	0:34.65	+6
		Bailey Wheeler		400m	400m	(0:11.91)			
6	3	ALL VALOUR	5	66.2	0:11.39	0:12.40 [1]	0.93L	0:35.45	-1
		Kirk Matheson		Overall	1200m	(0:12.40)			
7	4	CONEY ISLAND BABY	3	66.8	0:11.41	0:12.24 [5]	1.4L	0:35.51	+6
		Rikki Jamieson		1200m	1200m	(0:12.24)			

Scratched: Dusk Over Dubai (#5)

Report Created: Sat 7 October 2023 17:47 GMT+10 (Note: Timing is based on position data)

[] Ranking at each section and finish

NA

No data available at this section
No data available





### Race 5: SKY RACING BENCHMARK 80 Handicap - 1830m

07 October 2023 - 14:08



Track Rating: Good 4, Weather: Fine, Rail Position: +6m Entire Course

Ramin   TAB   Horse/Jockey   Barrier   Top Speed   Fastest   Section   Travelled [m]	Section Field		s				Overall 1:51.91 (0:15.79)	1600m 1:36.12 (0:11.96)	1400m 1:24.16 (0:11.75)	1200m 1:12.41 (0:12.27)	1000m 1:00.14 (0:12.64)	800m 0:47.50 (0:12.58)	600m 0:34.92 (0:11.76)	Last 600m 0:34.92	
Sean Cormack   200m   400m   (0:16.90)   (0:11.86)   (0:12.06)   (0:11.87)   (0:12.56)   (0:12.59)   (0:11.44)	Rank	TAE	B Horse/Jockey	Barrier											
2 5 KRONENBOURG	1	10	BLACKCOMB	3	65.4	0:11.19	1:51.91 [1]	1:35.01 [9]	1:23.15 [9]	1:11.09 [8]	0:59.22 [8]	0:46.66 [7]	0:34.07 [7]	0:34.07	
James Orman 400m 400m (0:16.39) (0:11.64) (0:11.54) (0:12.33) (0:12.71) (0:12.59) (0:11.76)  3 8 BLACKLOG 5 66.2 0:11.12 1:52.08 [3] 1:35.61 [7] 1:23.74 [6] 1:11.63 [6] 0:59.68 [6] 0:47.17 [5] 0:34.51 [5] 0:34.51 +0 0:11.55			Sean Cormack		200m	400m	(0:16.90)	(0:11.86)	(0:12.06)	(0:11.87)	(0:12.56)	(0:12.59)	(0:11.44)		
3         8         BLACKLOG         5         66.2         0:11.12         1:52.08 [3]         1:35.61 [7]         1:23.74 [6]         1:11.63 [6]         0:59.68 [6]         0:47.17 [5]         0:34.51 [5]         0:34.51         +0           Bailey Wheeler         400m         400m         (0:11.87)         (0:12.11)         (0:12.19)         (0:12.51)         (0:12.66)         (0:11.55)           4         2         FIFTH POSITION         1         65.3         0:11.11         1:52.19 [4]         1:36.14 [3]         1:24.11 [4]         1:12.25 [4]         1:00.13 [3]         0:34.81 [3]         0:34.81         +3           Ben Thompson         400m         400m         (0:12.03)         (0:11.86)         (0:12.12)         (0:12.60)         (0:12.72)         (0:11.80)           5         9         MENAZZI         4         64.6         0:11.36         1:52.25 [5]         1:36.46 [1]         1:24.50 [1]         1:12.75 [1]         1:00.48 [1]         0:35.26 [1]         0:35.26 [1]         0:35.26 [1]         0:35.26 [1]         0:35.26 [1]         0:35.26 [1]         0:35.26 [1]         0:35.26 [1]         0:35.26 [1]         0:35.26 [1]         0:36.56 [9]         0:34.65 [9]         0:34.65 [9]         0:34.65 [9]         0:34.65 [9]         0:34.65 [9]         0:	2	5	KRONENBOURG	9	66.4	0:11.12	1:52.03 [2]	1:35.64 [5]	1:24.00 [3]	1:12.46 [2]	1:00.13 [2]	0:47.42 [2]	0:34.83 [2]	0:34.83	+10
Bailey Wheeler 400m 400m (0:16.47) (0:11.87) (0:12.11) (0:11.95) (0:12.51) (0:12.66) (0:11.55)  4 2 FIFTH POSITION Ben Thompson 400m 400m (0:16.05) (0:12.03) (0:11.81) (0:12.25 [4] 1:00.13 [3] 0:47.53 [3] 0:34.81 [3] 0:34.81 +3  Ben Thompson 400m 400m (0:16.05) (0:12.03) (0:11.86) (0:12.12) (0:12.60) (0:12.72) (0:11.80)  5 9 MENAZZI 4 64.6 0:11.36 1:52.25 [5] 1:36.46 [1] 1:24.50 [1] 1:12.75 [1] 1:00.48 [1] 0:47.84 [1] 0:35.26 [1] 0:35.26 -1  Robbie Dolan 400m 400m (0:15.79) (0:11.96) (0:11.75) (0:12.27) (0:12.64) (0:12.58) (0:11.76)  6 4 BAANONE 6 67.3 0:11.05 1:52.63 [6] 1:36.16 [6] 1:24.18 [7] 1:12.09 [7] 0:59.97 [7] 0:47.30 [8] 0:34.65 [9] 0:34.65 +4  Jake Molloy 400m 400m (0:16.47) (0:11.98) (0:12.09) (0:12.12) (0:12.67) (0:12.65) (0:11.58)  7 3 RED WAVE 8 64.0 0:11.41 1:52.74 [7] 1:36.77 [2] 1:24.75 [2] 1:12.91 [3] 1:00.52 [4] 0:47.92 [4] 0:35.27 [4] 0:35.27 +7  Cejay Graham 400m 400m (0:15.97) (0:12.02) (0:11.84) (0:12.39) (0:12.60) (0:12.66) (0:11.79)  8 1 THE RITZ 7 65.2 0:11.27 1:53.02 [8] 1:36.91 [4] 1:24.87 [5] 1:12.91 [5] 1:00.67 [5] 0:48.01 [6] 0:35.35 [6] 0:35.35 +9  Jaden Lloyd 400m 400m (0:16.11) (0:12.04) (0:11.96) (0:12.24) (0:12.66) (0:12.66) (0:11.66)			James Orman		400m	400m	(0:16.39)	(0:11.64)	(0:11.54)	(0:12.33)	(0:12.71)	(0:12.59)	(0:11.76)		
4 2 FIFTH POSITION Ben Thompson 400m 400m 400m (0:16.05) (0:12.03) (0:11.86) (0:12.12) (0:12.60) (0:12.12) (0:12.60) (0:12.72) (0:11.80)  5 9 MENAZZI 4 64.6 0:11.36 1:52.25 [5] 1:36.46 [1] 1:24.50 [1] 1:12.75 [1] 1:00.48 [1] 0:47.84 [1] 0:35.26 [1] 0:35.26 -1  Robbie Dolan 6 4 BAANONE 6 67.3 0:11.05 1:52.63 [6] 1:36.16 [6] 1:24.18 [7] 1:12.09 [7] 0:59.97 [7] 0:47.30 [8] 0:34.65 [9] 0:34.65 44  Jake Molloy 7 3 RED WAVE 8 64.0 0:11.41 1:52.74 [7] 1:36.77 [2] 1:24.75 [2] 1:12.91 [3] 1:00.52 [4] 0:47.92 [4] 0:35.27 [4] 0:35.27 +7  Cejay Graham 400m 400m 400m (0:15.79) (0:12.02) (0:12.02) (0:12.03) (0:11.26) (0:12.12) (0:12.65) (0:11.76) (0:12.58) (0:11.76) (0:11.76) (0:12.58) (0:11.76) (0:12.58) (0:11.76) (0:12.58) (0:11.76) (0:12.58) (0:11.79) (0:12.65) (0:12.65) (0:11.58) (0:11.58) (0:11.59) (0:12.65) (0:11.58) (0:11.58) (0:11.79) (0:12.65) (0:12.65) (0:11.58) (0:11.60) (0:12.58) (0:11.60) (0:12.58) (0:11.60) (0:12.58) (0:11.60) (0:12.58) (0:11.60) (0:12.58) (0:11.60) (0:12.58) (0:11.60) (0:12.58) (0:11.60) (0:12.58) (0:11.60) (0:12.58) (0:11.60) (0:12.58) (0:11.60) (0:12.58) (0:11.60) (0:12.58) (0:11.60) (0:12.58) (0:11.60) (0:12.58) (0:12.60) (0:12.60) (0:12.60) (0:12.60) (0:12.60) (0:12.60) (0:12.60) (0:12.60) (0:12.60) (0:12.60) (0:12.60) (0:12.60) (0:12.60) (0:12.60) (0:12.60) (0:12.60) (0:12.60) (0:12	3	8	BLACKLOG	5	66.2	0:11.12	1:52.08 [3]	1:35.61 [7]	1:23.74 [6]	1:11.63 [6]	0:59.68 [6]	0:47.17 [5]	0:34.51 [5]	0:34.51	+0
Ben Thompson 400m 400m (0:16.05) (0:12.03) (0:11.86) (0:12.12) (0:12.60) (0:12.72) (0:11.80)  5 9 MENAZZI 4 64.6 0:11.36 1:52.25 [5] 1:36.46 [1] 1:24.50 [1] 1:12.75 [1] 1:00.48 [1] 0:47.84 [1] 0:35.26 [1] 0:35.26 [1] 0:35.26 -1  Robbie Dolan 400m 400m (0:15.79) (0:11.96) (0:11.75) (0:12.27) (0:12.64) (0:12.58) (0:11.76)  6 4 BAANONE 6 67.3 0:11.05 1:52.63 [6] 1:36.16 [6] 1:24.18 [7] 1:12.09 [7] 0:59.97 [7] 0:47.30 [8] 0:34.65 [9] 0:34.65 +4  Jake Molloy 400m 400m (0:16.47) (0:11.98) (0:12.09) (0:12.12) (0:12.67) (0:12.65) (0:11.58)  7 3 RED WAVE 8 64.0 0:11.41 1:52.74 [7] 1:36.77 [2] 1:24.75 [2] 1:12.91 [3] 1:00.52 [4] 0:47.92 [4] 0:35.27 [4] 0:35.27 +7  Cejay Graham 400m 400m (0:15.97) (0:12.02) (0:11.84) (0:12.39) (0:12.60) (0:12.65) (0:11.79)  8 1 THE RITZ 7 65.2 0:11.27 1:53.02 [8] 1:36.91 [4] 1:24.87 [5] 1:12.91 [5] 1:00.67 [5] 0:48.01 [6] 0:35.35 [6] 0:35.35 +9  Jaden Lloyd 400m 400m (0:16.11) (0:12.04) (0:11.96) (0:12.24) (0:12.66) (0:12.66) (0:11.86)  9 6 TAPILDOODLEDO 10 65.3 0:11.34 1:53.11 [9] 1:36.38 [8] 1:24.50 [8] 1:12.21 [9] 1:00.31 [9] 0:47.59 [9] 0:35.14 [8] 0:35.14 +13			Bailey Wheeler		400m	400m	(0:16.47)	(0:11.87)	(0:12.11)	(0:11.95)	(0:12.51)	(0:12.66)	(0:11.55)		
5         9 MENAZZI         4         64.6         0:11.36         1:52.25 [5]         1:36.46 [1]         1:24.50 [1]         1:12.75 [1]         1:00.48 [1]         0:47.84 [1]         0:35.26 [1]         0:35.26         -1           Robbie Dolan         400m         400m         (0:11.96)         (0:11.96)         (0:11.75)         (0:12.27)         (0:12.64)         (0:12.58)         (0:11.76)           6         4 BAANONE Jake Molloy         6         67.3         0:11.05         1:52.63 [6]         1:36.16 [6]         1:24.18 [7]         1:12.09 [7]         0:59.97 [7]         0:47.30 [8]         0:34.65 [9]         0:34.65         +4           Jake Molloy         400m         400m         (0:11.98)         (0:12.09)         (0:12.12)         (0:12.67)         (0:12.65)         (0:11.58)           7         3 RED WAVE         8         64.0         0:11.41         1:52.74 [7]         1:36.77 [2]         1:24.75 [2]         1:12.91 [3]         1:00.52 [4]         0:47.92 [4]         0:35.27 [4]         0:35.27         +7           Cejay Graham         400m         400m         (0:12.02)         (0:11.84)         (0:12.39)         (0:12.60)         (0:12.65)         (0:11.79)           8         1 THE RITZ         7         65.2	4	2	FIFTH POSITION	1	65.3	0:11.11	1:52.19 [4]	1:36.14 [3]	1:24.11 [4]	1:12.25 [4]	1:00.13 [3]	0:47.53 [3]	0:34.81 [3]	0:34.81	+3
Robbie Dolan 400m 400m (0:15.79) (0:11.96) (0:11.75) (0:12.27) (0:12.64) (0:12.58) (0:11.76)  6 4 BAANONE 6 67.3 0:11.05 1:52.63 [6] 1:36.16 [6] 1:24.18 [7] 1:12.09 [7] 0:59.97 [7] 0:47.30 [8] 0:34.65 [9] 0:34.65 +4  Jake Molloy 400m 400m (0:16.47) (0:11.98) (0:12.09) (0:12.12) (0:12.67) (0:12.65) (0:11.58)  7 3 RED WAVE 8 64.0 0:11.41 1:52.74 [7] 1:36.77 [2] 1:24.75 [2] 1:12.91 [3] 1:00.52 [4] 0:47.92 [4] 0:35.27 [4] 0:35.27 +7  Cejay Graham 400m 400m (0:15.97) (0:12.02) (0:11.84) (0:12.39) (0:12.60) (0:12.65) (0:11.79)  8 1 THE RITZ 7 65.2 0:11.27 1:53.02 [8] 1:36.91 [4] 1:24.87 [5] 1:12.91 [5] 1:00.67 [5] 0:48.01 [6] 0:35.35 [6] 0:35.35 +9  Jaden Lloyd 400m 400m (0:16.11) (0:12.04) (0:11.96) (0:12.24) (0:12.66) (0:12.66) (0:11.86)  9 6 TAPILDOODLEDO 10 65.3 0:11.34 1:53.11 [9] 1:36.38 [8] 1:24.50 [8] 1:12.21 [9] 1:00.31 [9] 0:47.59 [9] 0:35.14 [8] 0:35.14 +13			Ben Thompson		400m	400m	(0:16.05)	(0:12.03)	(0:11.86)	(0:12.12)	(0:12.60)	(0:12.72)	(0:11.80)		
6 4 BAANONE 6 67.3 0:11.05 1:52.63 [6] 1:36.16 [6] 1:24.18 [7] 1:12.09 [7] 0:59.97 [7] 0:47.30 [8] 0:34.65 [9] 0:34.65 [9] 400m 400m (0:16.47) (0:11.98) (0:12.09) (0:12.12) (0:12.67) (0:12.65) (0:11.58)  7 3 RED WAVE 8 64.0 0:11.41 1:52.74 [7] 1:36.77 [2] 1:24.75 [2] 1:12.91 [3] 1:00.52 [4] 0:47.92 [4] 0:35.27 [4] 0:35.27 +7  Cejay Graham 400m 400m (0:15.97) (0:12.02) (0:11.84) (0:12.39) (0:12.60) (0:12.65) (0:11.79)  8 1 THE RITZ 7 65.2 0:11.27 1:53.02 [8] 1:36.91 [4] 1:24.87 [5] 1:12.91 [5] 1:00.67 [5] 0:48.01 [6] 0:35.35 [6] 0:35.35 +9  Jaden Lloyd 400m 400m (0:16.11) (0:12.04) (0:11.96) (0:12.24) (0:12.66) (0:12.66) (0:11.86)  9 6 TAPILDOODLEDO 10 65.3 0:11.34 1:53.11 [9] 1:36.38 [8] 1:24.50 [8] 1:12.21 [9] 1:00.31 [9] 0:47.59 [9] 0:35.14 [8] 0:35.14	5	9	MENAZZI	4	64.6	0:11.36	1:52.25 [5]	1:36.46 [1]	1:24.50 [1]	1:12.75 [1]	1:00.48 [1]	0:47.84 [1]	0:35.26 [1]	0:35.26	-1
Jake Molloy       400m       400m       400m       (0:11.98)       (0:12.09)       (0:12.12)       (0:12.67)       (0:12.65)       (0:11.58)         7       3       RED WAVE       8       64.0       0:11.41       1:52.74 [7]       1:36.77 [2]       1:24.75 [2]       1:12.91 [3]       1:00.52 [4]       0:47.92 [4]       0:35.27 [4]       0:35.27       +7         Cejay Graham       400m       400m       (0:12.02)       (0:11.84)       (0:12.39)       (0:12.60)       (0:12.65)       (0:11.79)         8       1       THE RITZ       7       65.2       0:11.27       1:53.02 [8]       1:36.91 [4]       1:24.87 [5]       1:12.91 [5]       1:00.67 [5]       0:48.01 [6]       0:35.35 [6]       0:35.35       +9         Jaden Lloyd       400m       400m       (0:16.11)       (0:12.04)       (0:11.96)       (0:12.24)       (0:12.66)       (0:12.66)       (0:11.86)         9       6       TAPILDOODLEDO       10       65.3       0:11.34       1:53.11 [9]       1:36.38 [8]       1:24.50 [8]       1:12.21 [9]       1:00.31 [9]       0:47.59 [9]       0:35.14 [8]       0:35.14       +13			Robbie Dolan		400m	400m	(0:15.79)	(0:11.96)	(0:11.75)	(0:12.27)	(0:12.64)	(0:12.58)	(0:11.76)		
7 3 RED WAVE 8 64.0 0:11.41 1:52.74 [7] 1:36.77 [2] 1:24.75 [2] 1:12.91 [3] 1:00.52 [4] 0:47.92 [4] 0:35.27 [4] 0:35.27 +7  Cejay Graham 400m 400m (0:15.97) (0:12.02) (0:11.84) (0:12.39) (0:12.60) (0:12.65) (0:11.79)  8 1 THE RITZ 7 65.2 0:11.27 1:53.02 [8] 1:36.91 [4] 1:24.87 [5] 1:12.91 [5] 1:00.67 [5] 0:48.01 [6] 0:35.35 [6] 0:35.35 +9  Jaden Lloyd 400m 400m (0:16.11) (0:12.04) (0:11.96) (0:12.24) (0:12.66) (0:12.66) (0:11.86)  9 6 TAPILDOODLEDO 10 65.3 0:11.34 1:53.11 [9] 1:36.38 [8] 1:24.50 [8] 1:12.21 [9] 1:00.31 [9] 0:47.59 [9] 0:35.14 [8] 0:35.14 +13	6	4	BAANONE	6	67.3	0:11.05	1:52.63 [6]	1:36.16 [6]	1:24.18 [7]	1:12.09 [7]	0:59.97 [7]	0:47.30 [8]	0:34.65 [9]	0:34.65	+4
Cejay Graham       400m       400m       400m       (0:12.02)       (0:11.84)       (0:12.39)       (0:12.60)       (0:12.65)       (0:11.79)         8       1 THE RITZ       7       65.2       0:11.27       1:53.02 [8]       1:36.91 [4]       1:24.87 [5]       1:12.91 [5]       1:00.67 [5]       0:48.01 [6]       0:35.35 [6]       0:35.35       +9         Jaden Lloyd       400m       400m       (0:16.11)       (0:12.04)       (0:11.96)       (0:12.24)       (0:12.66)       (0:12.66)       (0:11.86)         9       6       TAPILDOODLEDO       10       65.3       0:11.34       1:53.11 [9]       1:36.38 [8]       1:24.50 [8]       1:12.21 [9]       1:00.31 [9]       0:47.59 [9]       0:35.14 [8]       0:35.14       +13			Jake Molloy		400m	400m	(0:16.47)	(0:11.98)	(0:12.09)	(0:12.12)	(0:12.67)	(0:12.65)	(0:11.58)		
8 1 THE RITZ 7 65.2 0:11.27 1:53.02 [8] 1:36.91 [4] 1:24.87 [5] 1:12.91 [5] 1:00.67 [5] 0:48.01 [6] 0:35.35 [6] 0:35.35 +9  Jaden Lloyd 400m 400m (0:16.11) (0:12.04) (0:11.96) (0:12.24) (0:12.66) (0:12.66) (0:11.86)  9 6 TAPILDOODLEDO 10 65.3 0:11.34 1:53.11 [9] 1:36.38 [8] 1:24.50 [8] 1:12.21 [9] 1:00.31 [9] 0:47.59 [9] 0:35.14 [8] 0:35.14 +13	7	3	RED WAVE	8	64.0	0:11.41	1:52.74 [7]	1:36.77 [2]	1:24.75 [2]	1:12.91 [3]	1:00.52 [4]	0:47.92 [4]	0:35.27 [4]	0:35.27	+7
Jaden Lloyd     400m     400m     400m     (0:12.04)     (0:11.96)     (0:12.24)     (0:12.66)     (0:12.66)     (0:11.86)       9     6     TAPILDOODLEDO     10     65.3     0:11.34     1:53.11 [9]     1:36.38 [8]     1:24.50 [8]     1:12.21 [9]     1:00.31 [9]     0:47.59 [9]     0:35.14 [8]     0:35.14     +13			Cejay Graham		400m	400m	(0:15.97)	(0:12.02)	(0:11.84)	(0:12.39)	(0:12.60)	(0:12.65)	(0:11.79)		
9 6 TAPILDOODLEDO 10 65.3 0:11.34 1:53.11 [9] 1:36.38 [8] 1:24.50 [8] 1:12.21 [9] 1:00.31 [9] 0:47.59 [9] 0:35.14 [8] 0:35.14 +13	8	1	THE RITZ	7	65.2	0:11.27	1:53.02 [8]	1:36.91 [4]	1:24.87 [5]	1:12.91 [5]	1:00.67 [5]	0:48.01 [6]	0:35.35 [6]	0:35.35	+9
			Jaden Lloyd		400m	400m	(0:16.11)	(0:12.04)	(0:11.96)	(0:12.24)	(0:12.66)	(0:12.66)	(0:11.86)		
Mark Du Plessis 600m 400m (0:16.73) (0:11.88) (0:12.29) (0:11.90) (0:12.72) (0:12.45) (0:11.55)	9	6	TAPILDOODLEDO	10	65.3	0:11.34	1:53.11 [9]	1:36.38 [8]	1:24.50 [8]	1:12.21 [9]	1:00.31 [9]	0:47.59 [9]	0:35.14 [8]	0:35.14	+13
			Mark Du Plessis		600m	400m	(0:16.73)	(0:11.88)	(0:12.29)	(0:11.90)	(0:12.72)	(0:12.45)	(0:11.55)		

Scratched: Holstein (#7)

NA

Report Created: Sat 7 October 2023 17:47 GMT+10 (Note: Timing is based on position data)

[] Ranking at each section and finish .:-..- No data available at this section

No data available at this sec No data available

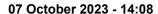




Section

### **Eagle Farm QLD Professional**

### Race 5: SKY RACING BENCHMARK 80 Handicap - 1830m





Last 600m

Track Rating: Good 4, Weather: Fine, Rail Position: +6m Entire Course

200m

400m

(0:11.41)

0:23.49 [8]

(0:11.27)

0:23.59 [7]

(0:11.34)

Field	Times	S				0:23.16 (0:11.33)	0:11.83 (0:11.83)		0:34.92	
Rank	TAE	3 Horse/Jockey	Barrier	Top Speed [km/h]	Fastest Section			Margin		Distance Travelled [m]
1	10	BLACKCOMB	3	65.4	0:11.19	0:22.63 [6]	0:11.44 [5]	1:51.91	0:34.07	
		Sean Cormack		200m	400m	(0:11.19)	(0:11.44)			
2	5	KRONENBOURG	9	66.4	0:11.12	0:23.07 [2]	0:11.95 [1]	0.7L	0:34.83	+10
		James Orman		400m	400m	(0:11.12)	(0:11.95)			
3	8	BLACKLOG	5	66.2	0:11.12	0:22.96 [3]	0:11.84 [3]	0.99L	0:34.51	+0
		Bailey Wheeler		400m	400m	(0:11.12)	(0:11.84)			
4	2	FIFTH POSITION	1	65.3	0:11.11	0:23.01 [4]	0:11.90 [4]	1.64L	0:34.81	+3
		Ben Thompson		400m	400m	(0:11.11)	(0:11.90)			
5	9	MENAZZI	4	64.6	0:11.36	0:23.50 [1]	0:12.14 [2]	1.99L	0:35.26	-1
		Robbie Dolan		400m	400m	(0:11.36)	(0:12.14)			
6	4	BAANONE	6	67.3	0:11.05	0:23.07 [9]	0:12.02 [6]	4.25L	0:34.65	+4
		Jake Molloy		400m	400m	(0:11.05)	(0:12.02)			
7	3	RED WAVE	8	64.0	0:11.41	0:23.48 [5]	0:12.07 [7]	4.9L	0:35.27	+7

(0:12.07)

0:12.22 [8]

(0:12.22)

0:12.25 [9]

(0:12.25)

6.52L

7.06L

Scratched: Holstein (#7)

NA

Report Created: Sat 7 October 2023 17:47 GMT+10 (Note: Timing is based on position data)

7

10

400m

65.2

400m

65.3

600m

400m

0:11.27

400m

0:11.34

400m

[] Ranking at each section and finish .:-..- No data available at this section

Cejay Graham

Jaden Lloyd

6 TAPILDOODLEDO

Mark Du Plessis

1 THE RITZ

No data available

SCN Saddle cloth number
DNF Did not finish
DNT Did not track



0:35.35

0:35.14

+9

+13



### Race 6: DRINKWISE BENCHMARK 75 Handicap - 1200m

07 October 2023 - 14:43



Track Rating: Good 4, Weather: Fine, Rail Position: +6m Entire Course

Section Field						Overall 1:10.55 (0:13.55)	1000m 0:57.00 (0:11.10)	800m 0:45.90 (0:11.34)	600m 0:34.56 (0:11.32)	400m 0:23.24 (0:11.24)	200m 0:12.00 (0:12.00)		Last 600m 0:34.56	
Rank	TAB	Horse/Jockey	Barrier	Top Speed [km/h]	Fastest Section							Margin		Distance Travelled [m]
1	1	POCKET FULL	1	66.7	0:11.01	1:10.55 [1]	0:56.78 [3]	0:45.64 [3]	0:34.34 [3]	0:23.01 [3]	0:12.00 [1]	1:10.55	0:34.34	
		Bailey Wheeler		400m	400m	(0:13.77)	(0:11.14)	(0:11.30)	(0:11.33)	(0:11.01)	(0:12.00)			
2	13	OUTLAWED	11	67.0	0:10.96	1:10.65 [2]	0:56.64 [6]	0:45.41 [5]	0:34.15 [5]	0:22.86 [6]	0:11.90 [4]	0.55L	0:34.15	+3
		Ben Thompson		400m	400m	(0:14.01)	(0:11.23)	(0:11.26)	(0:11.29)	(0:10.96)	(0:11.90)			
3	11	STORM THE FORTRESS	3	65.7	0:11.09	1:10.69 [3]	0:56.73 [5]	0:45.40 [6]	0:34.16 [6]	0:23.07 [4]	0:11.92 [5]	0.8L	0:34.16	-6
		Martin Harley		600m	600m	(0:13.96)	(0:11.33)	(0:11.24)	(0:11.09)	(0:11.15)	(0:11.92)			
4	8	DAYTONA	10	67.1	0:11.09	1:10.81 [4]	0:57.11 [2]	0:46.02 [2]	0:34.76 [2]	0:23.48 [2]	0:12.19 [2]	1.52L	0:34.76	+2
		James Orman		1000m	1000m	(0:13.70)	(0:11.09)	(0:11.26)	(0:11.28)	(0:11.29)	(0:12.19)			
5	9	HE'S HEAVEN	4	66.7	0:11.05	1:11.08 [5]	0:56.88 [7]	0:45.68 [7]	0:34.46 [7]	0:23.17 [7]	0:12.12 [7]	3.1L	0:34.46	-1
		Kirk Matheson		600m	400m	(0:14.20)	(0:11.20)	(0:11.22)	(0:11.29)	(0:11.05)	(0:12.12)			
6	3	HAMLET VON SNITZEL	9	67.5	0:11.10	1:11.16 [6]	0:57.61 [1]	0:46.51 [1]	0:35.17 [1]	0:23.85 [1]	0:12.50 [3]	3.58L	0:35.17	-2
		Blake Spriggs		Overall	1000m	(0:13.55)	(0:11.10)	(0:11.34)	(0:11.32)	(0:11.35)	(0:12.50)			
7	5	BITCOIN BABY	6	68.0	0:10.99	1:11.18 [7]	0:56.91 [8]	0:45.58 [8]	0:34.39 [8]	0:23.10 [8]	0:12.11 [8]	3.67L	0:34.39	+1
		Justin Huxtable		400m	400m	(0:14.27)	(0:11.33)	(0:11.19)	(0:11.29)	(0:10.99)	(0:12.11)			
8	10	MAYA BAY	8	67.1	0:10.97	1:11.19 [8]	0:56.61 [10]	0:45.40 [10]	0:34.23 [9]	0:22.94 [9]	0:11.97 [9]	3.75L	0:34.23	-4
		Cejay Graham		600m	400m	(0:14.58)	(0:11.21)	(0:11.17)	(0:11.29)	(0:10.97)	(0:11.97)			
9	4	ROLL UP	2	65.8	0:11.22	1:11.42 [9]	0:57.54 [4]	0:46.28 [4]	0:35.06 [4]	0:23.80 [5]	0:12.49 [6]	5.08L	0:35.06	-5
		Angela Jones		600m	800m	(0:13.88)	(0:11.26)	(0:11.22)	(0:11.26)	(0:11.31)	(0:12.49)			
10	6	FIVE OXFORD	12	66.7	0:11.06	1:11.50 [10]	0:57.19 [9]	0:45.84 [9]	0:34.54 [9]	0:23.13 [10]	0:12.07 [10]	5.59L	0:34.54	+2
		Taylor Marshall		800m	400m	(0:14.31)	(0:11.35)	(0:11.30)	(0:11.41)	(0:11.06)	(0:12.07)			

Scratched: Ready For Anything (#7), Uncle Russ (#12), Nashira (#2), Fastling (#14)

Report Created: Sat 7 October 2023 17:47 GMT+10 (Note: Timing is based on position data)

[] Ranking at each section and finish .:-..- No data available at this section

NA No data available

SCN Saddle cloth number
DNF Did not finish

**DNT** Did not track





# Race 7: ROAD TO MAGIC MILLIONS ON SALE NOW Class 3 Plate - 1500m

07 October 2023 - 15:19



Track Rating: Good 4, Weather: Fine, Rail Position: +6m Entire Course

Section Field		5				Overall 1:30.33 (0:08.26)	1400m 1:22.07 (0:11.13)	1200m 1:10.94 (0:11.80)	1000m 0:59.14 (0:12.30)	800m 0:46.84 (0:12.46)	600m 0:34.38 (0:11.68)	400m 0:22.70 (0:11.10)	Last 600m 0:34.38	
Rank	TAB	B Horse/Jockey	Barrier	Top Speed [km/h]	Fastest Section									Distance Travelled [m]
1	7	COTTEE	22	65.9	0:08.36	1:30.33 [1]	1:21.97 [5]	1:10.85 [2]	0:59.07 [2]	0:46.73 [2]	0:34.34 [2]	0:22.70 [1]	0:34.34	
		Angela Jones		1400m	Overall	(0:08.36)	(0:11.12)	(0:11.78)	(0:12.34)	(0:12.39)	(0:11.64)	(0:11.10)		
2	3	EAGLES CRAG	2	66.4	0:08.46	1:30.34 [2]	1:21.88 [6]	1:10.49 [6]	0:58.73 [5]	0:46.38 [5]	0:33.93 [6]	0:22.50 [3]	0:33.93	-3
		Justin Huxtable		400m	Overall	(0:08.46)	(0:11.39)	(0:11.76)	(0:12.35)	(0:12.45)	(0:11.43)	(0:10.94)		
3	16	BROSNAN	1	66.7	0:08.62	1:30.56 [3]	1:21.94 [7]	1:10.30 [9]	0:58.62 [9]	0:46.30 [9]	0:33.84 [9]	0:22.44 [9]	0:33.84	-8
		Jaden Lloyd		600m	Overall	(0:08.62)	(0:11.64)	(0:11.68)	(0:12.32)	(0:12.46)	(0:11.40)	(0:10.99)		
4	20	FINSCEAL	6	66.8	0:08.92	1:30.79 [4]	1:21.87 [14]	1:10.32 [12]	0:58.48 [12]	0:46.35 [10]	0:33.96 [13]	0:22.47 [13]	0:33.96	-5
		Robbie Dolan		600m	Overall	(0:08.92)	(0:11.55)	(0:11.84)	(0:12.13)	(0:12.39)	(0:11.49)	(0:10.98)		
5	11	POETIC DRAMA	20	66.8	0:08.93	1:30.92 [5]	1:21.99 [15]	1:10.18 [14]	0:58.40 [14]	0:46.25 [14]	0:34.13 [11]	0:22.69 [11]	0:34.13	+5
		Andrew Mallyon		400m	Overall	(0:08.93)	(0:11.81)	(0:11.78)	(0:12.15)	(0:12.12)	(0:11.44)	(0:11.05)		
6	4	I AM THE EMPIRE	18	68.0	0:08.68	1:31.00 [6]	1:22.32 [10]	1:10.22 [15]	0:58.24 [15]	0:46.21 [15]	0:33.93 [15]	0:22.44 [15]	0:33.93	-1
		Damien Thornton		400m	Overall	(0:08.68)	(0:12.10)	(0:11.98)	(0:12.03)	(0:12.28)	(0:11.49)	(0:10.91)		
7	2	CUSACK	3	66.7	0:08.70	1:31.14 [7]	1:22.44 [12]	1:10.82 [10]	0:58.89 [11]	0:46.54 [12]	0:34.37 [10]	0:22.92 [10]	0:34.37	-2
		Martin Harley		600m	Overall	(0:08.70)	(0:11.62)	(0:11.93)	(0:12.35)	(0:12.17)	(0:11.45)	(0:11.07)		
8	14	SUNSET SOIREE	7	66.6	0:08.69	1:31.31 [8]	1:22.62 [11]	1:10.75 [13]	0:58.91 [13]	0:46.65 [13]	0:34.36 [14]	0:22.78 [14]	0:34.36	-1
		James Orman		400m	Overall	(0:08.69)	(0:11.87)	(0:11.84)	(0:12.26)	(0:12.29)	(0:11.58)	(0:11.07)		
9	9	LOLLY YEATS	4	66.4	0:08.66	1:31.38 [9]	1:22.72 [8]	1:11.37 [7]	0:59.51 [8]	0:47.21 [8]	0:34.80 [8]	0:23.39 [7]	0:34.80	-1
		Bailey Wheeler		400m	Overall	(0:08.66)	(0:11.35)	(0:11.86)	(0:12.30)	(0:12.41)	(0:11.41)	(0:11.07)		
10	13	RUSSIAN WARRIOR	10	65.5	0:08.34	1:31.39 [10]	1:23.05 [4]	1:11.58 [5]	0:59.70 [6]	0:47.36 [6]	0:34.90 [7]	0:23.27 [8]	0:34.90	+0
		Anthony Allen		600m	Overall	(0:08.34)	(0:11.47)	(0:11.88)	(0:12.34)	(0:12.46)	(0:11.63)	(0:11.26)		

Scratched: Better Not Bitter (#1), Belle Tycoon (#21), Pervade (#5), Nectaris (#10), Big Ticket Boy (#18), Very Intoxicating (#15), Acrophobic (#17)

Report Created: Sat 7 October 2023 17:47 GMT+10 (Note: Timing is based on position data)

[] Ranking at each section and finish .:-..- No data available at this section

NA No data available

SCN Saddle cloth number
DNF Did not finish

DNT Did not track





# Race 7: ROAD TO MAGIC MILLIONS ON SALE NOW Class 3 Plate - 1500m

07 October 2023 - 15:19



Track Rating: Good 4, Weather: Fine, Rail Position: +6m Entire Course

Sectio Field T						Overall 1:30.33 (0:08.26)	1400m 1:22.07 (0:11.13)	1200m 1:10.94 (0:11.80)	1000m 0:59.14 (0:12.30)	800m 0:46.84 (0:12.46)	600m 0:34.38 (0:11.68)	400m 0:22.70 (0:11.10)	Last 600m 0:34.38	
Rank	TAB	Horse/Jockey	Barrier	Top Speed [km/h]	Fastest Section									Distance Travelled [m]
11	6	CORONA LAD	14	65.3	0:08.77	1:31.42 [11]	1:22.65 [13]	1:11.08 [11]	0:59.21 [10]	0:46.98 [10]	0:34.59 [12]	0:23.17 [12]	0:34.59	+4
		Jake Molloy		400m	Overall	(0:08.77)	(0:11.57)	(0:11.87)	(0:12.23)	(0:12.39)	(0:11.42)	(0:11.22)		
12	22	GREEK STAR	5	64.3	0:08.26	1:31.61 [12]	1:23.35 [1]	1:11.99 [3]	1:00.23 [3]	0:47.92 [3]	0:35.42 [3]	0:23.76 [4]	0:35.42	-3
		Jag Guthmann-Chester		600m	Overall	(0:08.26)	(0:11.36)	(0:11.76)	(0:12.31)	(0:12.50)	(0:11.66)	(0:11.39)		
13	19	IRON GRACE	16	65.3	0:08.67	1:31.83 [13]	1:23.16 [9]	1:11.77 [8]	1:00.03 [7]	0:47.80 [7]	0:35.48 [5]	0:23.88 [6]	0:35.48	+4
		Samantha Collett		400m	Overall	(0:08.67)	(0:11.39)	(0:11.74)	(0:12.23)	(0:12.32)	(0:11.60)	(0:11.37)		
14	8	LARAINA	11	66.2	0:08.26	1:31.98 [14]	1:23.72 [1]	1:12.59 [1]	1:00.79 [1]	0:48.49 [1]	0:36.03 [1]	0:24.32 [2]	0:36.03	-8
		Luke Tarrant		1400m	Overall	(0:08.26)	(0:11.13)	(0:11.80)	(0:12.30)	(0:12.46)	(0:11.71)	(0:11.53)		
15	12	ROCK TOGETHER	9	65.7	0:08.26	1:33.02 [15]	1:24.76 [3]	1:13.38 [4]	1:01.56 [4]	0:49.21 [4]	0:36.79 [4]	0:25.12 [5]	0:36.79	-1
		Cejay Graham		600m	Overall	(0:08.26)	(0:11.38)	(0:11.82)	(0:12.35)	(0:12.42)	(0:11.67)	(0:11.66)		

Scratched: Better Not Bitter (#1), Belle Tycoon (#21), Pervade (#5), Nectaris (#10), Big Ticket Boy (#18), Very Intoxicating (#15), Acrophobic (#17)

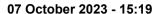
Report Created: Sat 7 October 2023 17:47 GMT+10 (Note: Timing is based on position data)

[] Ranking at each section and finish:---- No data available at this sectionNo data available





## Race 7: ROAD TO MAGIC MILLIONS ON SALE NOW Class 3 Plate - 1500m





Track Rating: Good 4, Weather: Fine, Rail Position: +6m Entire Course

Section	200m	Last 600m
Field Times	0:11.60	0:34.38
	(0:11.60)	

						(0:11.60)			
Rank	TAB	B Horse/Jockey	Barrier	Top Speed [km/h]	Fastest Section		Margin		Distance Travelled [m]
1	7	COTTEE	22	65.9	0:08.36	0:11.60 [1]	1:30.33	0:34.34	
		Angela Jones		1400m	Overall	(0:11.60)			
2	3	EAGLES CRAG	2	66.4	0:08.46	0:11.56 [2]	0.05L	0:33.93	-3
		Justin Huxtable		400m	Overall	(0:11.56)			
3	16	BROSNAN	1	66.7	0:08.62	0:11.45 [4]	1.31L	0:33.84	-8
		Jaden Lloyd		600m	Overall	(0:11.45)			
4	20	FINSCEAL	6	66.8	0:08.92	0:11.49 [9]	2.66L	0:33.96	-5
		Robbie Dolan		600m	Overall	(0:11.49)			
5	11	POETIC DRAMA	20	66.8	0:08.93	0:11.64 [7]	3.43L	0:34.13	+5
		Andrew Mallyon		400m	Overall	(0:11.64)			
6	4	I AM THE EMPIRE	18	68.0	0:08.68	0:11.53 [12]	3.93L	0:33.93	-1
		Damien Thornton		400m	Overall	(0:11.53)			
7	2	CUSACK	3	66.7	0:08.70	0:11.85 [8]	4.74L	0:34.37	-2
		Martin Harley		600m	Overall	(0:11.85)			
8	14	SUNSET SOIREE	7	66.6	0:08.69	0:11.71 [15]	5.73L	0:34.36	-1
		James Orman		400m	Overall	(0:11.71)			
9	9	LOLLY YEATS	4	66.4	0:08.66	0:12.32 [3]	6.15L	0:34.80	-1
		Bailey Wheeler		400m	Overall	(0:12.32)			
10	13	RUSSIAN WARRIOR	10	65.5	0:08.34	0:12.01 [11]	6.23L	0:34.90	+0
		Anthony Allen		600m	Overall	(0:12.01)			

Scratched: Better Not Bitter (#1), Belle Tycoon (#21), Pervade (#5), Nectaris (#10), Big Ticket Boy (#18), Very Intoxicating (#15), Acrophobic (#17)

Report Created: Sat 7 October 2023 17:47 GMT+10 (Note: Timing is based on position data)

[] Ranking at each section and finish

NA

No data available at this section
No data available

SCN Saddle cloth number
DNF Did not finish
DNT Did not track



Page 10/21



## Race 7: ROAD TO MAGIC MILLIONS ON SALE NOW Class 3 Plate - 1500m

07 October 2023 - 15:19



Track Rating: Good 4, Weather: Fine, Rail Position: +6m Entire Course

Section Field		<b>;</b>				200m 0:11.60 (0:11.60)		Last 600m 0:34.38	
Rank	TAB	Horse/Jockey	Barrier	Top Speed [km/h]	Fastest Section		Margin		Distance Travelled [m]
11	6	CORONA LAD	14	65.3	0:08.77	0:11.95 [13]	6.37L	0:34.59	+4
		Jake Molloy		400m	Overall	(0:11.95)			
12	22	GREEK STAR	5	64.3	0:08.26	0:12.37 [6]	7.52L	0:35.42	-3
		Jag Guthmann-Chester		600m	Overall	(0:12.37)			
13	19	IRON GRACE	16	65.3	0:08.67	0:12.51 [10]	8.81L	0:35.48	+4
		Samantha Collett		400m	Overall	(0:12.51)			
14	8	LARAINA	11	66.2	0:08.26	0:12.79 [5]	9.66L	0:36.03	-8
		Luke Tarrant		1400m	Overall	(0:12.79)			
15	12	ROCK TOGETHER	9	65.7	0:08.26	0:13.46 [14]	15.79L	0:36.79	-1
		Cejay Graham		600m	Overall	(0:13.46)			

Scratched: Better Not Bitter (#1), Belle Tycoon (#21), Pervade (#5), Nectaris (#10), Big Ticket Boy (#18), Very Intoxicating (#15), Acrophobic (#17)









### Race 8: XXXX QUEENSLAND CUP - 2400m





Track Rating: Good 4, Weather: Fine, Rail Position: +6m Entire Course

Section Field		S				Overall 2:29.57 (0:13.96)	2200m 2:15.61 (0:12.18)	2000m 2:03.43 (0:12.10)	1800m 1:51.33 (0:12.85)	1600m 1:38.48 (0:12.52)	1400m 1:25.96 (0:12.77)	1200m 1:13.19 (0:12.88)	Last 600m 0:34.73	
Rank	TAE	B Horse/Jockey	Barrier	Top Speed [km/h]	Fastest Section									Distance Travelled [m]
1	3	FANCY MAN	3	66.3	0:11.01	2:29.57 [1]	2:15.20 [3]	2:03.09 [4]	1:50.80 [5]	1:37.93 [5]	1:25.26 [6]	1:12.49 [6]	0:34.28	
		Bailey Wheeler		400m	400m	(0:14.37)	(0:12.11)	(0:12.29)	(0:12.87)	(0:12.67)	(0:12.77)	(0:12.91)		
2	5	PARRY SOUND	10	65.6	0:11.11	2:29.74 [2]	2:15.09 [7]	2:02.96 [8]	1:50.70 [7]	1:37.83 [7]	1:25.21 [7]	1:12.47 [7]	0:34.27	+0
		Robbie Dolan		400m	400m	(0:14.65)	(0:12.13)	(0:12.26)	(0:12.87)	(0:12.62)	(0:12.74)	(0:12.87)		
3	1	KING FRANKEL	1	64.7	0:11.40	2:29.77 [3]	2:15.37 [5]	2:03.26 [5]	1:51.12 [3]	1:38.43 [3]	1:25.87 [3]	1:13.11 [3]	0:34.80	-6
		Ben Thompson		600m	400m	(0:14.40)	(0:12.11)	(0:12.14)	(0:12.69)	(0:12.56)	(0:12.76)	(0:12.87)		
4	7	MILITARY GAMBLER	5	64.3	0:11.36	2:29.88 [4]	2:15.92 [1]	2:03.74 [2]	1:51.54 [2]	1:38.68 [2]	1:26.07 [2]	1:13.37 [2]	0:35.04	-2
		Damien Thornton		400m	400m	(0:13.96)	(0:12.18)	(0:12.20)	(0:12.86)	(0:12.61)	(0:12.70)	(0:12.93)		
5	2	DESERT ICON	8	66.3	0:11.23	2:30.05 [5]	2:15.67 [4]	2:03.65 [3]	1:51.30 [4]	1:38.45 [4]	1:25.80 [5]	1:13.09 [4]	0:34.81	+2
		James Orman		400m	400m	(0:14.38)	(0:12.02)	(0:12.35)	(0:12.85)	(0:12.65)	(0:12.71)	(0:12.89)		
6	4	BONNY EZRA	2	65.2	0:11.23	2:30.24 [6]	2:15.58 [8]	2:03.48 [7]	1:51.28 [6]	1:38.56 [6]	1:26.01 [4]	1:13.28 [5]	0:35.00	-5
		Mark Du Plessis		400m	400m	(0:14.66)	(0:12.10)	(0:12.20)	(0:12.72)	(0:12.55)	(0:12.73)	(0:12.87)		
7	8	LINTHORPE LAD	13	65.2	0:11.36	2:30.49 [7]	2:15.70 [9]	2:03.43 [9]	1:51.11 [9]	1:38.32 [8]	1:25.76 [8]	1:13.07 [8]	0:34.95	-4
		Jaden Lloyd		600m	400m	(0:14.79)	(0:12.27)	(0:12.32)	(0:12.79)	(0:12.56)	(0:12.69)	(0:12.83)		
8	12	OSTERMEIER	6	64.5	0:11.37	2:30.81 [8]	2:15.39 [13]	2:03.03 [13]	1:50.54 [13]	1:37.94 [12]	1:25.35 [12]	1:12.79 [12]	0:34.79	-2
		Cejay Graham		600m	400m	(0:15.42)	(0:12.36)	(0:12.49)	(0:12.60)	(0:12.59)	(0:12.56)	(0:12.83)		
9	9	SAYL	11	63.7	0:11.48	2:31.22 [9]	2:16.74 [6]	2:04.49 [6]	1:51.92 [8]	1:38.96 [9]	1:26.40 [9]	1:13.67 [10]	0:35.60	+4
		Shannon Apthorpe		400m	400m	(0:14.48)	(0:12.25)	(0:12.57)	(0:12.96)	(0:12.56)	(0:12.73)	(0:12.83)		
10	6	TAPPY'S LAD	4	62.1	0:11.72	2:31.88 [10]	2:16.96 [11]	2:04.54 [11]	1:51.95 [11]	1:39.25 [11]	1:26.71 [11]	1:14.03 [11]	0:36.13	-2
		Samantha Collett		400m	400m	(0:14.92)	(0:12.42)	(0:12.59)	(0:12.70)	(0:12.54)	(0:12.68)	(0:12.86)		

Scratched: Little Mix (#10), Enuff He Said (#11)

Report Created: Sat 7 October 2023 17:47 GMT+10 (Note: Timing is based on position data)

[] Ranking at each section and finish .:-..- No data available at this section

No data available

NA

SCN Saddle cloth number

DNF Did not finishDNT Did not track



Page 12/21



Race 8: XXXX QUEENSLAND CUP - 2400m

07 October 2023 - 15:58

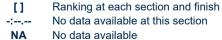


Track Rating: Good 4, Weather: Fine, Rail Position: +6m Entire Course

Sectio Field 1		es				Overall 2:29.57 (0:13.96)	2200m 2:15.61 (0:12.18)	2000m 2:03.43 (0:12.10)	1800m 1:51.33 (0:12.85)	1600m 1:38.48 (0:12.52)	1400m 1:25.96 (0:12.77)	1200m 1:13.19 (0:12.88)	Last 600m 0:34.73	
Rank	TAI	B Horse/Jockey	Barrier	Top Speed [km/h]	Fastest Section									Distance Travelled [m]
11	13	BELVEENA	14	63.0	0:11.89	2:32.16 [11]	2:17.96 [2]	2:06.02 [1]	1:53.92 [1]	1:41.07 [1]	1:28.55 [1]	1:15.78 [1]	0:37.28	-4
		Angela Jones		Overall	600m	(0:14.20)	(0:11.94)	(0:12.10)	(0:12.85)	(0:12.52)	(0:12.77)	(0:12.88)		
12	14	SOOBPURB DANCER	9	63.6	0:11.63	2:32.36 [12]	2:17.31 [12]	2:04.67 [12]	1:52.12 [12]	1:39.44 [13]	1:26.87 [13]	1:14.22 [13]	0:36.13	+5
		Luke Tarrant		600m	400m	(0:15.05)	(0:12.64)	(0:12.55)	(0:12.68)	(0:12.57)	(0:12.65)	(0:12.90)		
13	15	WHISTLE HOFF	7	63.1	0:11.66	2:32.39 [13]	2:17.50 [10]	2:05.06 [10]	1:52.71 [10]	1:39.95 [10]	1:27.54 [10]	1:14.90 [9]	0:36.71	-1
		Noriyuki Masuda		600m	600m	(0:14.89)	(0:12.44)	(0:12.35)	(0:12.76)	(0:12.41)	(0:12.64)	(0:12.86)		

Scratched: Little Mix (#10), Enuff He Said (#11)

Report Created: Sat 7 October 2023 17:47 GMT+10 (Note: Timing is based on position data)







### Race 8: XXXX QUEENSLAND CUP - 2400m





Track Rating: Good 4, Weather: Fine, Rail Position: +6m Entire Course

Section Field		<b>S</b>				1000m 1:00.31 (0:13.12)	800m 0:47.19 (0:12.46)	600m 0:34.73 (0:11.55)	400m 0:23.18 (0:11.36)	200m 0:11.82 (0:11.82)		Last 600m 0:34.73	
Rank	TAB	B Horse/Jockey	Barrier	Top Speed [km/h]	Fastest Section						Margin		Distance Travelled [m]
1	3	FANCY MAN	3	66.3	0:11.01	0:59.58 [6]	0:46.61 [6]	0:34.28 [6]	0:22.76 [6]	0:11.75 [2]	2:29.57	0:34.28	
		Bailey Wheeler		400m	400m	(0:12.97)	(0:12.33)	(0:11.52)	(0:11.01)	(0:11.75)			
2	5	PARRY SOUND	10	65.6	0:11.11	0:59.60 [7]	0:46.59 [7]	0:34.27 [7]	0:22.73 [8]	0:11.62 [6]	1.02L	0:34.27	+0
		Robbie Dolan		400m	400m	(0:13.01)	(0:12.32)	(0:11.54)	(0:11.11)	(0:11.62)			
3	1	KING FRANKEL	1	64.7	0:11.40	1:00.24 [3]	0:47.17 [3]	0:34.80 [3]	0:23.30 [2]	0:11.90 [3]	1.18L	0:34.80	-6
		Ben Thompson		600m	400m	(0:13.07)	(0:12.37)	(0:11.50)	(0:11.40)	(0:11.90)			
4	7	MILITARY GAMBLER	5	64.3	0:11.36	1:00.44 [2]	0:47.37 [2]	0:35.04 [1]	0:23.49 [1]	0:12.13 [1]	1.84L	0:35.04	-2
		Damien Thornton		400m	400m	(0:13.07)	(0:12.33)	(0:11.55)	(0:11.36)	(0:12.13)			
5	2	DESERT ICON	8	66.3	0:11.23	1:00.20 [5]	0:47.16 [5]	0:34.81 [5]	0:23.32 [4]	0:12.09 [5]	2.87L	0:34.81	+2
		James Orman		400m	400m	(0:13.04)	(0:12.35)	(0:11.49)	(0:11.23)	(0:12.09)			
6	4	BONNY EZRA	2	65.2	0:11.23	1:00.41 [4]	0:47.39 [4]	0:35.00 [4]	0:23.52 [3]	0:12.29 [4]	3.94L	0:35.00	-5
		Mark Du Plessis		400m	400m	(0:13.02)	(0:12.39)	(0:11.48)	(0:11.23)	(0:12.29)			
7	8	LINTHORPE LAD	13	65.2	0:11.36	1:00.24 [8]	0:47.28 [8]	0:34.95 [8]	0:23.54 [7]	0:12.18 [7]	5.46L	0:34.95	-4
		Jaden Lloyd		600m	400m	(0:12.96)	(0:12.33)	(0:11.41)	(0:11.36)	(0:12.18)			
8	12	OSTERMEIER	6	64.5	0:11.37	0:59.96 [12]	0:47.05 [12]	0:34.79 [12]	0:23.19 [11]	0:11.82 [10]	7.28L	0:34.79	-2
		Cejay Graham		600m	400m	(0:12.91)	(0:12.26)	(0:11.60)	(0:11.37)	(0:11.82)			
9	9	SAYL	11	63.7	0:11.48	1:00.84 [10]	0:47.79 [10]	0:35.60 [9]	0:23.76 [10]	0:12.28 [8]	9.74L	0:35.60	+4
		Shannon Apthorpe		400m	400m	(0:13.05)	(0:12.19)	(0:11.84)	(0:11.48)	(0:12.28)			
10	6	TAPPY'S LAD	4	62.1	0:11.72	1:01.17 [11]	0:48.22 [11]	0:36.13 [11]	0:24.13 [12]	0:12.41 [12]	13.59L	0:36.13	-2
		Samantha Collett		400m	400m	(0:12.95)	(0:12.09)	(0:12.00)	(0:11.72)	(0:12.41)			

Scratched: Little Mix (#10), Enuff He Said (#11)

Report Created: Sat 7 October 2023 17:47 GMT+10 (Note: Timing is based on position data)

[] Ranking at each section and finish .:-..- No data available at this section

No data available

NA

SCN Saddle cloth number
DNF Did not finish

DNT Did not finish





### Race 8: XXXX QUEENSLAND CUP - 2400m





Track Rating: Good 4, Weather: Fine, Rail Position: +6m Entire Course

Section Field		5				1000m 1:00.31 (0:13.12)	800m 0:47.19 (0:12.46)	600m 0:34.73 (0:11.55)	400m 0:23.18 (0:11.36)	200m 0:11.82 (0:11.82)		Last 600m 0:34.73	
Rank	TAB	Horse/Jockey	Barrier	Top Speed [km/h]	Fastest Section						Margin		Distance Travelled [m]
11	13	ELVEENA	14	63.0	0:11.89	1:02.90 [1]	0:49.78 [1]	0:37.28 [2]	0:25.39 [5]	0:13.17 [9]	15.26L	0:37.28	-4
		Angela Jones		Overall	600m	(0:13.12)	(0:12.50)	(0:11.89)	(0:12.22)	(0:13.17)			
12	14	SOOBPURB DANCER	9	63.6	0:11.63	1:01.32 [13]	0:48.35 [13]	0:36.13 [13]	0:24.36 [13]	0:12.73 [13]	16.42L	0:36.13	+5
		Luke Tarrant		600m	400m	(0:12.97)	(0:12.22)	(0:11.77)	(0:11.63)	(0:12.73)			
13	15	WHISTLE HOFF	7	63.1	0:11.66	1:02.04 [9]	0:49.08 [9]	0:36.71 [10]	0:25.05 [9]	0:13.18 [11]	16.61L	0:36.71	-1
		Noriyuki Masuda		600m	600m	(0:12.96)	(0:12.37)	(0:11.66)	(0:11.87)	(0:13.18)			

Scratched: Little Mix (#10), Enuff He Said (#11)

Report Created: Sat 7 October 2023 17:47 GMT+10 (Note: Timing is based on position data)



Ranking at each section and finish No data available at this section No data available





### Race 9: XXXX GOLD Class 6 Handicap - 1400m

07 October 2023 - 16:33



Track Rating: Good 4, Weather: Fine, Rail Position: +6m Entire Course

Section Field		;				Overall 1:23.24 (0:13.57)	1200m 1:09.67 (0:11.01)	1000m 0:58.66 (0:11.60)	800m 0:47.06 (0:12.18)	600m 0:34.88 (0:11.79)	400m 0:23.09 (0:11.23)	Last 600m 0:34.88	
Rank	TAB	Horse/Jockey	Barrier	Top Speed [km/h]	Fastest Section								Distance Travelled [m]
1	12	PREACH	1	67.7	0:11.01	1:23.24 [1]	1:09.67 [1]	0:58.66 [1]	0:47.06 [1]	0:34.88 [1]	0:23.08 [2]	0:34.88	
		Cejay Graham		1200m	1200m	(0:13.57)	(0:11.01)	(0:11.60)	(0:12.18)	(0:11.80)	(0:11.22)		
2	7	DALAALAAT	2	67.4	0:10.98	1:23.45 [2]	1:09.57 [5]	0:58.59 [3]	0:46.99 [3]	0:34.83 [3]	0:23.07 [4]	0:34.83	-3
		Samantha Collett		1200m	1200m	(0:13.88)	(0:10.98)	(0:11.60)	(0:12.16)	(0:11.76)	(0:11.23)		
3	3	CHATTY LADY	5	67.3	0:11.02	1:23.45 [3]	1:09.24 [7]	0:58.22 [6]	0:46.68 [6]	0:34.58 [5]	0:22.89 [5]	0:34.58	+0
		James Orman		1200m	1200m	(0:14.21)	(0:11.02)	(0:11.54)	(0:12.10)	(0:11.69)	(0:11.02)		
4	5	RELEASE THE BEANS	6	66.9	0:11.00	1:23.67 [4]	1:09.55 [6]	0:58.38 [7]	0:46.71 [8]	0:34.48 [8]	0:22.80 [8]	0:34.48	+2
		Boris Thornton		400m	400m	(0:14.12)	(0:11.17)	(0:11.67)	(0:12.23)	(0:11.68)	(0:11.00)		
5	4	MOB BUSTER	8	66.6	0:11.06	1:23.72 [5]	1:09.40 [8]	0:58.26 [8]	0:46.83 [7]	0:34.64 [7]	0:22.99 [7]	0:34.64	-1
		Jag Guthmann-Chester		400m	400m	(0:14.32)	(0:11.14)	(0:11.43)	(0:12.19)	(0:11.65)	(0:11.06)		
6	11	STAR OF CHAOS	12	66.9	0:10.96	1:23.83 [6]	1:10.10 [2]	0:59.14 [2]	0:47.55 [2]	0:35.42 [2]	0:23.68 [1]	0:35.42	+0
		Ben Thompson		1200m	1200m	(0:13.73)	(0:10.96)	(0:11.59)	(0:12.13)	(0:11.74)	(0:11.39)		
7	13	OUTBURST	10	66.3	0:10.99	1:23.88 [7]	1:09.24 [10]	0:58.02 [10]	0:46.62 [10]	0:34.56 [10]	0:22.84 [9]	0:34.56	-1
		Robbie Dolan		400m	400m	(0:14.64)	(0:11.22)	(0:11.40)	(0:12.06)	(0:11.72)	(0:10.99)		
8	6	BRIARS KINGDOM	7	66.7	0:11.17	1:23.93 [8]	1:10.13 [3]	0:58.96 [5]	0:47.36 [4]	0:35.26 [4]	0:23.58 [3]	0:35.26	-3
		Angela Jones		1200m	1200m	(0:13.80)	(0:11.17)	(0:11.60)	(0:12.10)	(0:11.68)	(0:11.28)		
9	1	NED'S GULLY	3	66.5	0:11.11	1:24.09 [9]	1:10.26 [4]	0:59.15 [4]	0:47.39 [5]	0:35.12 [6]	0:23.49 [6]	0:35.12	+3
		Jake Molloy		400m	1200m	(0:13.83)	(0:11.11)	(0:11.76)	(0:12.27)	(0:11.63)	(0:11.21)		
10	2	STARSPANGLED RODEO	13	65.9	0:11.11	1:24.67 [10]	1:10.14 [9]	0:59.00 [9]	0:47.47 [9]	0:35.36 [9]	0:23.55 [10]	0:35.36	+4
		Damien Thornton		400m	400m	(0:14.53)	(0:11.14)	(0:11.53)	(0:12.11)	(0:11.81)	(0:11.11)		

Scratched: Cottee (#9), Pocket Full (#8), Hamlet Von Snitzel (#10)

Report Created: Sat 7 October 2023 17:47 GMT+10 (Note: Timing is based on position data)

[] Ranking at each section and finish .:-..- No data available at this section

NA No data available

SCN Saddle cloth number
DNF Did not finish

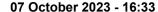
DNT Did not track



Page 16/21



### Race 9: XXXX GOLD Class 6 Handicap - 1400m





Track Rating: Good 4, Weather: Fine, Rail Position: +6m Entire Course

Section	200m	Last 600m
Field Times	0:11.86	0:34.88
	(0:11.86)	

						(6111166)			
Rank	TAB	Horse/Jockey	Barrier	Top Speed [km/h]	Fastest Section		Margin		Distance Travelled [m]
1	12	PREACH	1	67.7	0:11.01	0:11.86 [1]	1:23.24	0:34.88	
		Cejay Graham		1200m	1200m	(0:11.86)			
2	7	DALAALAAT	2	67.4	0:10.98	0:11.84 [4]	1.23L	0:34.83	-3
		Samantha Collett		1200m	1200m	(0:11.84)			
3	3	CHATTY LADY	5	67.3	0:11.02	0:11.87 [3]	1.25L	0:34.58	+0
		James Orman		1200m	1200m	(0:11.87)			
4	5	RELEASE THE BEANS	6	66.9	0:11.00	0:11.80 [8]	2.56L	0:34.48	+2
		Boris Thornton		400m	400m	(0:11.80)			
5	4	MOB BUSTER	8	66.6	0:11.06	0:11.93 [6]	2.84L	0:34.64	-1
		Jag Guthmann-Chester		400m	400m	(0:11.93)			
6	11	STAR OF CHAOS	12	66.9	0:10.96	0:12.29 [2]	3.5L	0:35.42	+0
		Ben Thompson		1200m	1200m	(0:12.29)			
7	13	OUTBURST	10	66.3	0:10.99	0:11.85 [9]	3.8L	0:34.56	-1
		Robbie Dolan		400m	400m	(0:11.85)			
8	6	BRIARS KINGDOM	7	66.7	0:11.17	0:12.30 [5]	4.09L	0:35.26	-3
		Angela Jones		1200m	1200m	(0:12.30)			
9	1	NED'S GULLY	3	66.5	0:11.11	0:12.28 [7]	4.99L	0:35.12	+3
		Jake Molloy		400m	1200m	(0:12.28)			
10	2	STARSPANGLED RODEO	13	65.9	0:11.11	0:12.44 [10]	8.41L	0:35.36	+4
		Damien Thornton		400m	400m	(0:12.44)			

Scratched: Cottee (#9), Pocket Full (#8), Hamlet Von Snitzel (#10)

Report Created: Sat 7 October 2023 17:47 GMT+10 (Note: Timing is based on position data)

[] Ranking at each section and finish
No data available at this section

NA

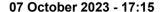
No data available at this section No data available SCN Saddle cloth number
DNF Did not finish
DNT Did not track



Page 17/21



### Race 10: CANADIAN CLUB OPEN - 1400m





Track Rating: Good 4, Weather: Fine, Rail Position: +6m Entire Course

Section Field		<b>s</b>				Overall 1:23.31 (0:13.80)	1200m 1:09.51 (0:11.11)	1000m 0:58.40 (0:11.39)	800m 0:47.01 (0:12.02)	600m 0:34.99 (0:11.67)	400m 0:23.32 (0:11.27)	Last 600m 0:34.99	
Rank	TAB	B Horse/Jockey	Barrier	Top Speed [km/h]	Fastest Section								Distance Travelled [m]
1	8	STEELY	14	66.9	0:10.95	1:23.31 [1]	1:09.16 [8]	0:57.79 [9]	0:46.14 [10]	0:34.25 [8]	0:22.66 [7]	0:34.25	
		Ben Thompson		400m	400m	(0:14.15)	(0:11.37)	(0:11.65)	(0:11.89)	(0:11.59)	(0:10.95)		
2	11	MISSISSIPPI PRINCE	4	66.4	0:11.18	1:23.43 [2]	1:09.61 [2]	0:58.34 [3]	0:46.78 [4]	0:34.74 [4]	0:23.04 [4]	0:34.74	-7
		Samantha Collett		Overall	400m	(0:13.82)	(0:11.27)	(0:11.56)	(0:12.04)	(0:11.70)	(0:11.18)		
3	10	MAGIC CHARLEE	16	68.1	0:10.99	1:23.55 [3]	1:09.63 [4]	0:58.64 [1]	0:47.25 [1]	0:35.23 [1]	0:23.56 [1]	0:35.23	-7
		Robbie Dolan		Overall	1200m	(0:13.92)	(0:10.99)	(0:11.39)	(0:12.02)	(0:11.67)	(0:11.27)		
4	5	QUALITY TIME	1	65.0	0:11.22	1:23.65 [4]	1:09.71 [5]	0:58.41 [6]	0:46.74 [6]	0:34.73 [6]	0:23.04 [6]	0:34.73	-7
		Mark Du Plessis		400m	400m	(0:13.94)	(0:11.30)	(0:11.67)	(0:12.01)	(0:11.69)	(0:11.22)		
5	6	GREAT HOUSE	8	66.5	0:10.93	1:23.71 [5]	1:08.98 [14]	0:57.53 [14]	0:45.92 [14]	0:34.13 [14]	0:22.46 [13]	0:34.13	-3
		Damien Thornton		400m	400m	(0:14.73)	(0:11.45)	(0:11.61)	(0:11.79)	(0:11.67)	(0:10.93)		
6	14	STARVIRGO	17	65.6	0:11.19	1:23.73 [6]	1:09.34 [11]	0:58.15 [10]	0:46.57 [9]	0:34.56 [10]	0:22.91 [9]	0:34.56	-7
		Blake Spriggs		Overall	1200m	(0:14.39)	(0:11.19)	(0:11.58)	(0:12.01)	(0:11.65)	(0:11.25)		
7	16	CANADIAN DANCER	11	65.8	0:11.12	1:23.84 [7]	1:09.85 [7]	0:58.73 [4]	0:47.23 [3]	0:35.16 [3]	0:23.45 [3]	0:35.16	-2
		Jaden Lloyd		1200m	1200m	(0:13.99)	(0:11.12)	(0:11.50)	(0:12.07)	(0:11.71)	(0:11.21)		
8	9	ANIMATE	10	65.7	0:11.22	1:24.01 [8]	1:09.80 [9]	0:58.58 [8]	0:47.01 [7]	0:35.15 [5]	0:23.56 [5]	0:35.15	-1
		Ryan Wiggins		Overall	1200m	(0:14.21)	(0:11.22)	(0:11.57)	(0:11.86)	(0:11.59)	(0:11.25)		
9	13	GAVE US UP	6	65.6	0:11.26	1:24.11 [9]	1:10.31 [1]	0:59.03 [2]	0:47.26 [5]	0:35.13 [7]	0:23.41 [8]	0:35.13	-1
		Jake Bayliss		1200m	400m	(0:13.80)	(0:11.28)	(0:11.77)	(0:12.13)	(0:11.72)	(0:11.26)		
10	15	NOAH 'N' A DEEL	3	65.8	0:11.12	1:24.24 [10]	1:09.77 [13]	0:58.45 [11]	0:46.86 [11]	0:34.81 [12]	0:23.16 [12]	0:34.81	-7
		Sean Cormack		400m	400m	(0:14.47)	(0:11.32)	(0:11.59)	(0:12.05)	(0:11.65)	(0:11.12)		

Scratched: Never No More (#19), Roman Aureus (#7), Sir Rocket (#17), Cotehele (#2), Inver Park (#3)

Report Created: Sat 7 October 2023 17:47 GMT+10 (Note: Timing is based on position data)

[] Ranking at each section and finish .:-..- No data available at this section

NA No data available

SCN Saddle cloth number
DNF Did not finish
DNT Did not track



Page 18/21



Race 10: CANADIAN CLUB OPEN - 1400m





Track Rating: Good 4, Weather: Fine, Rail Position: +6m Entire Course

Section Field		5				Overall 1:23.31 (0:13.80)	1200m 1:09.51 (0:11.11)	1000m 0:58.40 (0:11.39)	800m 0:47.01 (0:12.02)	600m 0:34.99 (0:11.67)	400m 0:23.32 (0:11.27)	Last 600m 0:34.99	
Rank	TAE	3 Horse/Jockey	Barrier	Top Speed [km/h]	Fastest Section								Distance Travelled [m]
11	1	BONAPARTE	19	66.4	0:11.14	1:24.25 [11]	1:10.27 [6]	0:59.13 [5]	0:47.72 [2]	0:35.73 [2]	0:23.90 [2]	0:35.73	-1
		Justin Huxtable		1200m	1200m	(0:13.98)	(0:11.14)	(0:11.41)	(0:11.99)	(0:11.83)	(0:11.50)		
12	12	COULDN'T REFUSE	7	66.4	0:11.10	1:24.55 [12]	1:10.19 [10]	0:58.73 [12]	0:47.14 [12]	0:35.09 [13]	0:23.25 [14]	0:35.09	-2
		Kirk Matheson		400m	400m	(0:14.36)	(0:11.46)	(0:11.59)	(0:12.05)	(0:11.84)	(0:11.10)		
13	18	AT WITZ END	2	66.0	0:11.35	1:24.59 [13]	1:10.70 [3]	0:59.28 [7]	0:47.55 [8]	0:35.45 [9]	0:23.62 [10]	0:35.45	-5
		Angela Jones		400m	400m	(0:13.89)	(0:11.42)	(0:11.73)	(0:12.10)	(0:11.83)	(0:11.35)		
14	4	RANCH HAND	9	65.3	0:11.39	1:25.03 [14]	1:10.63 [12]	0:59.16 [13]	0:47.51 [13]	0:35.67 [11]	0:23.99 [11]	0:35.67	+0
		James Orman		1200m	400m	(0:14.40)	(0:11.47)	(0:11.65)	(0:11.84)	(0:11.68)	(0:11.39)		

Scratched: Never No More (#19), Roman Aureus (#7), Sir Rocket (#17), Cotehele (#2), Inver Park (#3)



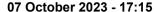


Ranking at each section and finish No data available at this section No data available





### Race 10: CANADIAN CLUB OPEN - 1400m





Track Rating: Good 4, Weather: Fine, Rail Position: +6m Entire Course

Section	200m	Last 600m
Field Times	0:12.05	0:34.99
	(0:12.05)	

						(0112100)			
Rank	TAB	Horse/Jockey	Barrier	Top Speed [km/h]	Fastest Section		Margin		Distance Travelled [m]
1	8	STEELY	14	66.9	0:10.95	0:11.71 [4]	1:23.31	0:34.	25
		Ben Thompson		400m	400m	(0:11.71)			
2	11	MISSISSIPPI PRINCE	4	66.4	0:11.18	0:11.86 [2]	0.71L	0:34.	74 -7
		Samantha Collett		Overall	400m	(0:11.86)			
3	10	MAGIC CHARLEE	16	68.1	0:10.99	0:12.29 [1]	1.46L	0:35.	23 -7
		Robbie Dolan		Overall	1200m	(0:12.29)			
4	5	QUALITY TIME	1	65.0	0:11.22	0:11.82 [6]	2.05L	0:34.	73 -7
		Mark Du Plessis		400m	400m	(0:11.82)			
5	6	GREAT HOUSE	8	66.5	0:10.93	0:11.53 [10]	2.38L	0:34.	13 -3
		Damien Thornton		400m	400m	(0:11.53)			
6	14	STARVIRGO	17	65.6	0:11.19	0:11.66 [9]	2.47L	0:34.	56 -7
		Blake Spriggs		Overall	1200m	(0:11.66)			
7	16	CANADIAN DANCER	11	65.8	0:11.12	0:12.24 [3]	3.16L	0:35.	16 -2
		Jaden Lloyd		1200m	1200m	(0:12.24)			
8	9	ANIMATE	10	65.7	0:11.22	0:12.31 [5]	4.16L	0:35.	15 -1
		Ryan Wiggins		Overall	1200m	(0:12.31)			
9	13	GAVE US UP	6	65.6	0:11.26	0:12.15 [8]	4.71L	0:35.	13 -1
		Jake Bayliss		1200m	400m	(0:12.15)			
10	15	NOAH 'N' A DEEL	3	65.8	0:11.12	0:12.04 [11]	5.49L	0:34.	81 -7
		Sean Cormack		400m	400m	(0:12.04)			

Scratched: Never No More (#19), Roman Aureus (#7), Sir Rocket (#17), Cotehele (#2), Inver Park (#3)

Report Created: Sat 7 October 2023 17:47 GMT+10 (Note: Timing is based on position data)

[] Ranking at each section and finish .:-..- No data available at this section

NA No data available





### Race 10: CANADIAN CLUB OPEN - 1400m

07 October 2023 - 17:15



Track Rating: Good 4, Weather: Fine, Rail Position: +6m Entire Course

Section Field		<b>S</b>				200m 0:12.05 (0:12.05)			Last 600m 0:34.99	
Rank	TAB	B Horse/Jockey	Barrier	Top Speed [km/h]	Fastest Section		Margin			Distance Travelled [m]
11	1	BONAPARTE	19	66.4	0:11.14	0:12.40 [7]	5.53L		0:35.73	-1
		Justin Huxtable		1200m	1200m	(0:12.40)				
12	12	COULDN'T REFUSE	7	66.4	0:11.10	0:12.15 [13]	7.33L		0:35.09	-2
		Kirk Matheson		400m	400m	(0:12.15)				
13	18	AT WITZ END	2	66.0	0:11.35	0:12.27 [12]	7.54L		0:35.45	-5
		Angela Jones		400m	400m	(0:12.27)				
14	4	RANCH HAND	9	65.3	0:11.39	0:12.60 [14]	10.13L		0:35.67	+0
		James Orman		1200m	400m	(0:12.60)				

Scratched: Never No More (#19), Roman Aureus (#7), Sir Rocket (#17), Cotehele (#2), Inver Park (#3)





