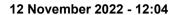


Race 1: JONKER AT AQUIS QTIS Two-Year-Old Handicap - 1050m



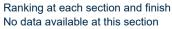


Track Rating: Good 4, Weather: , Rail Position: True Entire Course

Section Field						Overall 1:00.46 (0:05.06)	1000m 0:55.40 (0:10.91)	800m 0:44.49 (0:11.16)	600m 0:33.33 (0:10.90)	400m 0:22.43 (0:10.77)	200m 0:11.66 (0:11.66)		Last 600m 0:33.33	
Rank	TAB	Horse/Jockey	Barrier	Top Speed [km/h]	Fastest Section							Margin		Distance Travelled [m]
1	5	SKIRT THE LAW Ryan Maloney	1	68.1 400m	0:05.06 Overall	1:00.46 [1] (0:05.06)	0:55.40 [1] (0:10.91)	0:44.49 [1] (0:11.16)	0:33.33 [1] (0:10.90)	0:22.43 [1] (0:10.77)	0:11.66 [1] (0:11.66)	1:00.46	0:33.33	
2	4	SALT LAKE BETTY	4	68.4	0:05.30	1:00.93 [2]	0:55.63 [4]	0:44.65 [3]	0:33.52 [4]	0:22.53 [4]	0:11.75 [3]	2.75L	0:33.52	-1
		James Orman		1000m	Overall	(0:05.30)	(0:10.98)	(0:11.13)	(0:10.99)	(0:10.78)	(0:11.75)			
3	2	ABOUNDING	5	67.8	0:05.23	1:01.06 [3]	0:55.83 [3]	0:44.70 [4]	0:33.73 [3]	0:22.79 [3]	0:11.85 [4]	3.53L	0:33.73	+8
		Ben Thompson		600m	Overall	(0:05.23)	(0:11.13)	(0:10.97)	(0:10.94)	(0:10.94)	(0:11.85)			
4	3	DIAMOND HEELS	3	67.3	0:05.07	1:01.12 [4]	0:56.05 [2]	0:45.06 [2]	0:33.95 [2]	0:22.91 [2]	0:11.98 [2]	3.88L	0:33.95	+9
		Samantha Collett		400m	Overall	(0:05.07)	(0:10.99)	(0:11.11)	(0:11.04)	(0:10.93)	(0:11.98)			
5	1	MAGIC OF MILLO	2	67.4	0:05.38	1:01.77 [5]	0:56.39 [5]	0:45.33 [5]	0:34.16 [5]	0:23.19 [5]	0:12.04 [5]	7.72L	0:34.16	+6
		Adin Thompson		1000m	Overall	(0:05.38)	(0:11.06)	(0:11.17)	(0:10.97)	(0:11.15)	(0:12.04)			

Report Created: Sat 12 November 2022 17:46 GMT (Note: Timing is based on position data)





No data available





Race 2: SKY RACING OPEN Handicap - 2200m

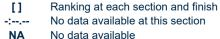
12 November 2022 - 12:38



Track Rating: Good 4, Weather: Fine, Rail Position: True Entire Course

Section Field		5				Overall 2:13.64 (0:14.20)	2000m 1:59.44 (0:11.87)	1800m 1:47.57 (0:11.88)	1600m 1:35.69 (0:12.28)	1400m 1:23.41 (0:12.49)	1200m 1:10.92 (0:12.54)	1000m 0:58.38 (0:12.31)	Last 600m 0:34.43	
Rank	TAB	B Horse/Jockey	Barrier	Top Speed [km/h]	Fastest Section									Distance Travelled [m]
1	3	OTYRAR	1	65.8	0:11.18	2:13.64 [1]	1:58.80 [4]	1:47.17 [4]	1:35.07 [3]	1:22.81 [3]	1:10.43 [3]	0:58.05 [3]	0:34.32	
		Samantha Collett		400m	400m	(0:14.84)	(0:11.63)	(0:12.10)	(0:12.26)	(0:12.38)	(0:12.38)	(0:12.25)		
2	4	ROMAKASH	3	65.1	0:11.25	2:13.93 [2]	1:58.80 [5]	1:47.15 [5]	1:34.93 [5]	1:22.74 [5]	1:10.50 [5]	0:58.05 [5]	0:34.33	-1
		Jason Taylor		400m	400m	(0:15.13)	(0:11.65)	(0:12.22)	(0:12.19)	(0:12.24)	(0:12.45)	(0:12.16)		
3	2	LIGULATE	4	66.3	0:11.17	2:14.17 [3]	1:59.41 [3]	1:47.70 [3]	1:35.55 [4]	1:23.28 [4]	1:10.87 [4]	0:58.42 [4]	0:34.67	+5
		Andrew Mallyon		400m	400m	(0:14.76)	(0:11.71)	(0:12.15)	(0:12.27)	(0:12.41)	(0:12.45)	(0:12.23)		
4	5	SO DAPPER	5	64.1	0:11.28	2:14.19 [4]	1:59.99 [1]	1:48.12 [1]	1:36.24 [1]	1:23.96 [1]	1:11.47 [1]	0:58.93 [1]	0:34.98	-6
		Larry Cassidy		600m	600m	(0:14.20)	(0:11.87)	(0:11.88)	(0:12.28)	(0:12.49)	(0:12.54)	(0:12.31)		
5	1	STARDOME	2	64.5	0:11.41	2:15.95 [5]	2:01.52 [2]	1:49.69 [2]	1:37.56 [2]	1:25.24 [2]	1:12.83 [2]	1:00.45 [2]	0:36.53	+5
		James Orman		600m	600m	(0:14.43)	(0:11.83)	(0:12.13)	(0:12.32)	(0:12.41)	(0:12.38)	(0:12.24)		

Report Created: Sat 12 November 2022 17:46 GMT (Note: Timing is based on position data)



NA





Race 2: SKY RACING OPEN Handicap - 2200m





Track Rating: Good 4, Weather: Fine, Rail Position: True Entire Course

Section Field		3				800m 0:46.07 (0:11.64)	600m 0:34.43 (0:11.28)	400m 0:23.15 (0:11.34)	200m 0:11.81 (0:11.81)		Last 600m 0:34.43	
Rank	TAB	Horse/Jockey	Barrier	Top Speed [km/h]	Fastest Section					Margin		Distance Travelled [m]
1	3	OTYRAR	1	65.8	0:11.18	0:45.80 [3]	0:34.32 [2]	0:22.99 [2]	0:11.81 [1]	2:13.64	0:34.32	
		Samantha Collett		400m	400m	(0:11.48)	(0:11.33)	(0:11.18)	(0:11.81)			
2	4	ROMAKASH	3	65.1	0:11.25	0:45.89 [5]	0:34.33 [5]	0:23.04 [5]	0:11.79 [4]	1.69L	0:34.33	-1
		Jason Taylor		400m	400m	(0:11.56)	(0:11.29)	(0:11.25)	(0:11.79)			
3	2	LIGULATE	4	66.3	0:11.17	0:46.19 [4]	0:34.67 [4]	0:23.35 [3]	0:12.18 [3]	3.08L	0:34.67	+5
		Andrew Mallyon		400m	400m	(0:11.52)	(0:11.32)	(0:11.17)	(0:12.18)			
4	5	SO DAPPER	5	64.1	0:11.28	0:46.62 [1]	0:34.98 [1]	0:23.70 [1]	0:12.27 [2]	3.25L	0:34.98	-6
		Larry Cassidy		600m	600m	(0:11.64)	(0:11.28)	(0:11.43)	(0:12.27)			
5	1	STARDOME	2	64.5	0:11.41	0:48.21 [2]	0:36.53 [3]	0:25.12 [4]	0:13.42 [5]	13.6L	0:36.53	+5
		James Orman		600m	600m	(0:11.68)	(0:11.41)	(0:11.70)	(0:13.42)			

Report Created: Sat 12 November 2022 17:46 GMT (Note: Timing is based on position data)



Ranking at each section and finish No data available at this section

SCN

Saddle cloth number

DNF Did not finish DNT Did not track





Doomben QLD Professional Race 3: ROAD TO MAGIC MILLIONS ON SALE NOW Class 3 Plate - 1050m

BRISBANE RACING CLUB

12 November 2022 - 13:13

Track Rating: Good 4, Weather: Fine, Rail Position: True Entire Course

Section Field						Overall 1:00.19 (0:04.90)	1000m 0:55.29 (0:10.79)	800m 0:44.50 (0:10.69)	600m 0:33.81 (0:11.00)	400m 0:22.81 (0:11.09)	200m 0:11.72 (0:11.72)		Last 600m 0:33.81	
Rank	TAB	Horse/Jockey	Barrier	Top Speed [km/h]	Fastest Section							Margin		Distance Travelled [m]
1	4	STRATEGIC POSITION	3	70.7	0:04.97	1:00.19 [1]	0:55.22 [6]	0:44.46 [2]	0:33.74 [3]	0:22.69 [2]	0:11.72 [1]	1:00.19	0:33.74	
		James Orman		1000m	Overall	(0:04.97)	(0:10.76)	(0:10.72)	(0:11.05)	(0:10.97)	(0:11.72)			
2	2	DEEP STATE	6	70.1	0:05.02	1:00.29 [2]	0:55.27 [7]	0:44.08 [7]	0:33.45 [6]	0:22.37 [6]	0:11.39 [5]	0.62L	0:33.45	-3
		Chris Meehan		800m	Overall	(0:05.02)	(0:11.19)	(0:10.63)	(0:11.08)	(0:10.98)	(0:11.39)			
3	6	ZINGALONG	2	69.7	0:04.98	1:00.31 [3]	0:55.33 [4]	0:44.33 [5]	0:33.77 [2]	0:22.61 [3]	0:11.61 [3]	0.69L	0:33.77	-2
		Matthew Powell		1000m	Overall	(0:04.98)	(0:11.00)	(0:10.56)	(0:11.16)	(0:11.00)	(0:11.61)			
4	12	READY FOR BETTER	4	70.1	0:04.91	1:00.34 [4]	0:55.43 [2]	0:44.46 [4]	0:33.64 [5]	0:22.52 [5]	0:11.43 [6]	0.89L	0:33.64	+1
		Stephanie Thornton		800m	Overall	(0:04.91)	(0:10.97)	(0:10.82)	(0:11.12)	(0:11.09)	(0:11.43)			
5	7	KING'S EXPRESS	1	69.6	0:04.96	1:00.43 [5]	0:55.47 [5]	0:44.74 [1]	0:34.05 [1]	0:23.05 [1]	0:11.90 [2]	1.43L	0:34.05	-2
		Michael Cahill		1000m	Overall	(0:04.96)	(0:10.73)	(0:10.69)	(0:11.00)	(0:11.15)	(0:11.90)			
6	13	SAWEETIE	5	70.0	0:04.90	1:00.63 [6]	0:55.73 [1]	0:44.77 [3]	0:34.03 [4]	0:22.90 [4]	0:11.85 [4]	2.62L	0:34.03	+8
		Ben Thompson		800m	Overall	(0:04.90)	(0:10.96)	(0:10.74)	(0:11.13)	(0:11.05)	(0:11.85)			
7	10	POET'S GIRL	9	71.0	0:04.94	1:00.74 [7]	0:55.80 [3]	0:44.64 [6]	0:33.88 [7]	0:22.72 [7]	0:11.62 [7]	3.25L	0:33.88	-1
		Melea Castle		800m	Overall	(0:04.94)	(0:11.16)	(0:10.76)	(0:11.16)	(0:11.10)	(0:11.62)			

Scratched: Celestial Sol (#1), Scorpius (#3), Way To The Stars (#5), Apple Tart (#8), Funny Money (#9), Orphan's Trust (#11)

Report Created: Sat 12 November 2022 17:46 GMT (Note: Timing is based on position data)

[] Ranking at each section and finish .:-..- No data available at this section

No data available

NA

DNF Did not finish
DNT Did not track

Saddle cloth number

SCN





Race 4: MOUNT FRANKLIN Fillies and Mares BM75 Handicap - 1350m



12 November 2022 - 13:53

Track Rating: Good 4, Weather: Fine, Rail Position: True Entire Course

Section Field		5				Overall 1:18.85 (0:10.78)	1200m 1:08.07 (0:10.72)	1000m 0:57.35 (0:11.46)	800m 0:45.89 (0:11.85)	600m 0:34.04 (0:11.37)	400m 0:22.67 (0:10.96)	Last 600m 0:34.04	
Rank	TAE	3 Horse/Jockey	Barrier	Top Speed [km/h]	Fastest Section								Distance Travelled [m]
1	7	GIULIA	9	68.5	0:10.77	1:18.85 [1]	1:08.07 [1]	0:57.30 [2]	0:45.83 [2]	0:34.04 [1]	0:22.67 [1]	0:34.04	
		Samantha Collett		1200m	1200m	(0:10.78)	(0:10.77)	(0:11.47)	(0:11.79)	(0:11.37)	(0:10.96)		
2	8	DARING BELLE	6	68.2	0:10.78	1:18.92 [2]	1:07.96 [2]	0:57.18 [3]	0:45.55 [3]	0:33.70 [4]	0:22.46 [4]	0:33.70	-2
		Angela Jones		1200m	1200m	(0:10.96)	(0:10.78)	(0:11.63)	(0:11.85)	(0:11.24)	(0:10.88)		
3	2	RED BLOOM	1	67.2	0:10.91	1:18.92 [3]	1:07.51 [7]	0:56.60 [6]	0:45.53 [4]	0:33.88 [3]	0:22.52 [3]	0:33.88	-2
		Kyle Wilson-Taylor		1200m	1200m	(0:11.41)	(0:10.91)	(0:11.07)	(0:11.65)	(0:11.36)	(0:10.99)		
4	9	HOPEFUL STAR	3	67.4	0:10.78	1:19.12 [4]	1:07.98 [4]	0:57.05 [4]	0:45.67 [5]	0:33.78 [6]	0:22.43 [6]	0:33.78	+2
		Mark Du Plessis		400m	400m	(0:11.14)	(0:10.93)	(0:11.38)	(0:11.89)	(0:11.35)	(0:10.78)		
5	6	RED LIGHT ROXANNE	8	67.7	0:11.00	1:19.19 [5]	1:07.56 [8]	0:56.51 [8]	0:45.45 [7]	0:33.88 [5]	0:22.58 [5]	0:33.88	-3
		Ben Thompson		1000m	400m	(0:11.63)	(0:11.05)	(0:11.06)	(0:11.57)	(0:11.30)	(0:11.00)		
6	5	BOLD AND LUCY	5	68.3	0:10.77	1:19.20 [6]	1:07.84 [6]	0:56.62 [7]	0:45.28 [8]	0:33.46 [9]	0:22.09 [9]	0:33.46	+1
		Ryan Wiggins		400m	400m	(0:11.36)	(0:11.22)	(0:11.34)	(0:11.82)	(0:11.37)	(0:10.77)		
7	3	CONFESSED	10	67.4	0:10.86	1:19.26 [7]	1:07.51 [9]	0:56.41 [9]	0:45.31 [9]	0:33.82 [7]	0:22.41 [7]	0:33.82	-3
		Andrew Mallyon		400m	400m	(0:11.75)	(0:11.10)	(0:11.10)	(0:11.49)	(0:11.41)	(0:10.86)		
8	10	STRYKING PRINCESS	2	70.0	0:10.50	1:19.27 [8]	1:08.27 [3]	0:57.77 [1]	0:46.31 [1]	0:34.34 [2]	0:23.03 [2]	0:34.34	-6
		Melea Castle		1200m	1200m	(0:11.00)	(0:10.50)	(0:11.46)	(0:11.97)	(0:11.31)	(0:11.01)		
9	4	SIENNA'S CHOICE	4	67.0	0:10.91	1:19.47 [9]	1:08.17 [5]	0:57.26 [5]	0:45.80 [6]	0:33.99 [8]	0:22.53 [8]	0:33.99	+3
		Taylor Marshall		1200m	1200m	(0:11.30)	(0:10.91)	(0:11.46)	(0:11.81)	(0:11.46)	(0:10.98)		

Scratched: Zoukina (#1)

Report Created: Sat 12 November 2022 17:46 GMT (Note: Timing is based on position data)

[] Ranking at each section and finish .:-..- No data available at this section

NA No data available





Race 4: MOUNT FRANKLIN Fillies and Mares BM75 Handicap - 1350m



12 November 2022 - 13:53

Track Rating: Good 4, Weather: Fine, Rail Position: True Entire Course

Section Field		S				200m 0:11.71 (0:11.71)			Last 600m 0:34.04	
Rank	TAB	3 Horse/Jockey	Barrier	Top Speed [km/h]	Fastest Section		Margin			Distance Travelled [m]
1	7	GIULIA Samantha Collett	9	68.5 1200m	0:10.77 1200m	0:11.71 [1] (0:11.71)	1:18.85		0:34.04	
2	8	DARING BELLE Angela Jones	6	68.2 1200m	0:10.78 1200m	0:11.58 [3] (0:11.58)	0.42L		0:33.70	-2
3	2	RED BLOOM Kyle Wilson-Taylor	1	67.2 1200m	0:10.91 1200m	0:11.53 [4] (0:11.53)	0.43L		0:33.88	-2
4	9	HOPEFUL STAR Mark Du Plessis	3	67.4 400m	0:10.78 400m	0:11.65 [5] (0:11.65)	1.59L		0:33.78	+2
5	6	RED LIGHT ROXANNE Ben Thompson	8	67.7 1000m	0:11.00 400m	0:11.58 [6] (0:11.58)	1.99L		0:33.88	-3
6	5	BOLD AND LUCY Ryan Wiggins	5	68.3 400m	0:10.77 400m	0:11.32 [8] (0:11.32)	2.05L		0:33.46	+1
7	3	CONFESSED Andrew Mallyon	10	67.4 400m	0:10.86 400m	0:11.55 [7] (0:11.55)	2.42L		0:33.82	-3
8	10	STRYKING PRINCESS Melea Castle	2	70.0 1200m	0:10.50 1200m	0:12.02 [2] (0:12.02)	2.5L		0:34.34	-6
9	4	SIENNA'S CHOICE Taylor Marshall	4	67.0 1200m	0:10.91 1200m	0:11.55 [9] (0:11.55)	3.66L		0:33.99	+3

Scratched: Zoukina (#1)

NA

Report Created: Sat 12 November 2022 17:46 GMT (Note: Timing is based on position data)

[] Ranking at each section and finish .:-.-- No data available at this section

No data available





Race 5: GALLOPERS SPORTS CLUB Class 6 Handicap - 1600m





Track Rating: Good 4, Weather: Fine, Rail Position: True Entire Course

Section Field		S				Overall 1:34.78 (0:14.14)	1400m 1:20.64 (0:11.56)	1200m 1:09.08 (0:11.18)	1000m 0:57.90 (0:11.86)	800m 0:46.04 (0:11.69)	600m 0:34.35 (0:11.30)	400m 0:23.05 (0:11.11)	Last 600m 0:34.35	
Rank	TAE	B Horse/Jockey	Barrier	Top Speed [km/h]	Fastest Section									Distance Travelled [m]
1	5	DRIVE A DEEL Ben Thompson	2	65.6 400m	0:11.11 400m	1:34.78 [1] (0:14.14)	1:20.64 [1] (0:11.59)	1:09.05 [3] (0:11.33)	0:57.72 [2] (0:11.69)	0:46.03 [2] (0:11.68)	0:34.35 [1] (0:11.30)	0:23.05 [1] (0:11.11)	0:34.35	
2	9	AKIHIRO Tegan Harrison	1	66.4 Overall	0:11.07 400m	1:34.80 [2] (0:14.23)	1:20.57 [2] (0:11.75)	1:08.82 [5] (0:11.32)	0:57.50 [4] (0:11.71)	0:45.79 [4] (0:11.77)	0:34.02 [4] (0:11.31)	0:22.71 [4] (0:11.07)	0:34.02	-1
3	8	TOO MUCH CLASS Mark Du Plessis	7	68.9 400m	0:10.67 400m	1:34.88 [3] (0:15.14)	1:19.74 [9] (0:11.45)	1:08.29 [9] (0:11.48)	0:56.81 [8] (0:11.73)	0:45.08 [8] (0:11.61)	0:33.47 [8] (0:11.25)	0:22.22 [8] (0:10.67)	0:33.47	+3
4	2	SLOW HANDS Kyle Wilson-Taylor	6	66.1 400m	0:10.97 400m	1:35.09 [4] (0:14.70)	1:20.39 [6] (0:11.65)	1:08.74 [7] (0:11.43)	0:57.31 [7] (0:11.81)	0:45.50 [7] (0:11.63)	0:33.87 [7] (0:11.31)	0:22.56 [7] (0:10.97)	0:33.87	+6
5	10	A BIG CHANCE Chris Meehan	5	67.7 200m	0:10.98 400m	1:35.11 [5] (0:15.02)	1:20.09 [8] (0:11.55)	1:08.54 [8] (0:11.56)	0:56.98 [9] (0:11.77)	0:45.21 [9] (0:11.55)	0:33.66 [9] (0:11.26)	0:22.40 [9] (0:10.98)	0:33.66	-2
6	6	JOY TOO ALL Michael Cahill	10	66.4 1200m	0:11.13 400m	1:35.14 [6] (0:14.38)	1:20.76 [4] (0:11.32)	1:09.44 [1] (0:11.18)	0:58.26 [1] (0:11.86)	0:46.40 [1] (0:11.77)	0:34.63 [2] (0:11.36)	0:23.27 [2] (0:11.13)	0:34.63	+7
7	4	COMMAND KING Larry Cassidy	8	65.6 400m	0:11.04 400m	1:35.16 [7] (0:14.58)	1:20.58 [5] (0:11.39)	1:09.19 [4] (0:11.46)	0:57.73 [5] (0:11.86)	0:45.87 [5] (0:11.70)	0:34.17 [5] (0:11.37)	0:22.80 [6] (0:11.04)	0:34.17	+7
8	1	BLACKLOG Jaden Lloyd	4	65.4 400m	0:11.09 400m	1:35.25 [8] (0:14.77)	1:20.48 [7] (0:11.54)	1:08.94 [6] (0:11.47)	0:57.47 [6] (0:11.71)	0:45.76 [6] (0:11.58)	0:34.18 [6] (0:11.26)	0:22.92 [5] (0:11.09)	0:34.18	+2
9	7	GENTLE PRINCE Angela Jones	3	65.9 400m	0:11.22 400m	1:35.34 [9] (0:14.28)	1:21.06 [3] (0:11.44)	1:09.62 [2] (0:11.49)	0:58.13 [3] (0:11.77)	0:46.36 [3] (0:11.70)	0:34.66 [3] (0:11.40)	0:23.26 [3] (0:11.22)	0:34.66	+5

Scratched: Lasting Kiss (#3)

NA

Report Created: Sat 12 November 2022 17:46 GMT (Note: Timing is based on position data)

[] Ranking at each section and finish .:-..- No data available at this section

No data available





Race 5: GALLOPERS SPORTS CLUB Class 6 Handicap - 1600m



12 November 2022 - 14:32

Track Rating: Good 4, Weather: Fine, Rail Position: True Entire Course

Section Field		3				200m 0:11.94 (0:11.94)			Last 600m 0:34.35	
Rank	TAE	3 Horse/Jockey	Barrier	Top Speed [km/h]	Fastest Section		Margin			Distance Travelled [m]
1	5	DRIVE A DEEL Ben Thompson	2	65.6 400m	0:11.11 400m	0:11.94 [1] (0:11.94)	1:34.78		0:34.35	
2	9	AKIHIRO Tegan Harrison	1	66.4 Overall	0:11.07 400m	0:11.64 [3] (0:11.64)	0.08L		0:34.02	-1
3	8	TOO MUCH CLASS Mark Du Plessis	7	68.9 400m	0:10.67 400m	0:11.55 [5] (0:11.55)	0.59L		0:33.47	+3
4	2	SLOW HANDS Kyle Wilson-Taylor	6	66.1 400m	0:10.97 400m	0:11.59 [8] (0:11.59)	1.82L		0:33.87	+6
5	10	A BIG CHANCE Chris Meehan	5	67.7 200m	0:10.98 400m	0:11.42 [9] (0:11.42)	1.94L		0:33.66	-2
6	6	JOY TOO ALL Michael Cahill	10	66.4 1200m	0:11.13 400m	0:12.14 [2] (0:12.14)	2.1L		0:34.63	+7
7	4	COMMAND KING Larry Cassidy	8	65.6 400m	0:11.04 400m	0:11.76 [6] (0:11.76)	2.22L		0:34.17	+7
8	1	BLACKLOG Jaden Lloyd	4	65.4 400m	0:11.09 400m	0:11.83 [7] (0:11.83)	2.72L		0:34.18	+2
9	7	GENTLE PRINCE Angela Jones	3	65.9 400m	0:11.22 400m	0:12.04 [4] (0:12.04)	3.28L		0:34.66	+5

Scratched: Lasting Kiss (#3)

NA

Report Created: Sat 12 November 2022 17:46 GMT (Note: Timing is based on position data)

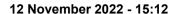
[] Ranking at each section and finish .:-..- No data available at this section

No data available





Race 6: XXXX DRY QTIS Three-Years-Old BM72 Handicap - 1200m





Track Rating: Good 4, Weather: Fine, Rail Position: True Entire Course

Section Field		5				Overall 1:09.69 (0:13.38)	1000m 0:56.31 (0:11.18)	800m 0:45.13 (0:11.46)	600m 0:33.67 (0:11.45)	400m 0:22.22 (0:10.88)	200m 0:11.34 (0:11.34)		Last 600m 0:33.67	
Rank	TAB	B Horse/Jockey	Barrier	Top Speed [km/h]	Fastest Section							Margin		Distance Travelled [m]
1	1	NORTHERN EXPRESS Jaden Lloyd	3	68.4 400m	0:10.88 400m	1:09.69 [1] (0:13.64)	0:56.05 [3] (0:11.23)	0:44.82 [3] (0:11.54)	0:33.28 [4] (0:11.21)	0:22.07 [5] (0:10.88)	0:11.19 [3] (0:11.19)	1:09.69	0:33.28	
2	11	ALAMIRA Stephanie Thornton	5	69.3 400m	0:10.70 400m	1:09.78 [2] (0:13.97)	0:55.81 [7] (0:11.16)	0:44.65 [7] (0:11.65)	0:33.00 [7] (0:11.08)	0:21.92 [7] (0:10.70)	0:11.22 [4] (0:11.22)	0.52L	0:33.00	+5
3	2	STROLL Boris Thornton	4	68.8 400m	0:10.89 400m	1:09.81 [3] (0:13.67)	0:56.14 [4] (0:11.29)	0:44.85 [4] (0:11.47)	0:33.38 [3] (0:11.26)	0:22.12 [4] (0:10.89)	0:11.23 [4] (0:11.23)	0.66L	0:33.38	+3
4	10	TEQUILA DANCER Samantha Collett	6	68.3 400m	0:10.72 400m	1:09.81 [4] (0:13.42)	0:56.39 [2] (0:11.41)	0:44.98 [2] (0:11.43)	0:33.55 [2] (0:11.37)	0:22.18 [3] (0:10.72)	0:11.46 [1] (0:11.46)	0.71L	0:33.55	+1
5	4	EKATERINA Kyle Wilson-Taylor	7	69.2 400m	0:10.83 400m	1:09.98 [5] (0:14.09)	0:55.89 [8] (0:11.40)	0:44.49 [8] (0:11.45)	0:33.04 [8] (0:11.02)	0:22.02 [8] (0:10.83)	0:11.19 [8] (0:11.19)	1.66L	0:33.04	-3
6	7	COUNT DA BEANS Ben Thompson	2	68.3 400m	0:10.81 400m	1:10.00 [6] (0:13.84)	0:56.16 [5] (0:11.30)	0:44.86 [5] (0:11.50)	0:33.36 [6] (0:11.23)	0:22.13 [6] (0:10.81)	0:11.32 [6] (0:11.32)	1.83L	0:33.36	+5
7	5	CHAYSE 'N' ARTIE Adin Thompson	8	66.8 400m	0:10.98 400m	1:10.05 [7] (0:13.85)	0:56.20 [6] (0:11.29)	0:44.91 [6] (0:11.42)	0:33.49 [5] (0:11.12)	0:22.37 [2] (0:10.98)	0:11.39 [7] (0:11.39)	2.1L	0:33.49	+3
8	8	HUE Michael Cahill	9	68.4 Overall	0:11.00 400m	1:10.16 [8] (0:13.38)	0:56.78 [1] (0:11.18)	0:45.60 [1] (0:11.46)	0:34.14 [1] (0:11.45)	0:22.69 [1] (0:11.00)	0:11.69 [2] (0:11.69)	2.77L	0:34.14	-7
9	3	MISHANI SPARTAN James Orman	1	67.5 400m	0:10.97 400m	1:12.11 [9] (0:14.53)	0:57.58 [9] (0:11.39)	0:46.19 [9] (0:11.51)	0:34.68 [9] (0:11.33)	0:23.35 [9] (0:10.97)	0:12.38 [9] (0:12.38)	14.21L	0:34.68	+4

Scratched: Bulikov (#6), Rapid Outlaw (#9)

Report Created: Sat 12 November 2022 17:46 GMT (Note: Timing is based on position data)

[] Ranking at each section and finish .:-..- No data available at this section

No data available

NA

SCN Saddle cloth number
DNF Did not finish

DNF Did not finish

DNT Did not track





Race 7: CHANNEL 7 Colts, Geldings and Entires BM75 Handicap - 1350m

12 November 2022 - 15:52



Track Rating: Good 4, Weather: Fine, Rail Position: True Entire Course

Section Field						Overall 1:17.92 (0:10.85)	1200m 1:07.07 (0:10.48)	1000m 0:56.59 (0:10.66)	800m 0:45.93 (0:11.11)	600m 0:34.82 (0:11.36)	400m 0:23.46 (0:11.40)	Last 600m 0:34.82	
Rank	TAB	Horse/Jockey	Barrier	Top Speed [km/h]	Fastest Section								Distance Travelled [m]
1	3	ALBURQ	13	68.7	0:10.71	1:17.92 [1]	1:06.69 [7]	0:55.89 [9]	0:45.18 [9]	0:34.08 [9]	0:22.77 [9]	0:34.08	
		Boris Thornton		1000m	1000m	(0:11.23)	(0:10.80)	(0:10.71)	(0:11.10)	(0:11.31)	(0:11.07)		
2	4	INDIAN DREAMER	11	68.7	0:10.73	1:18.18 [2]	1:06.75 [9]	0:55.80 [11]	0:45.07 [11]	0:34.02 [11]	0:22.74 [12]	0:34.02	+0
		Ryan Maloney		1000m	1000m	(0:11.43)	(0:10.95)	(0:10.73)	(0:11.05)	(0:11.28)	(0:11.14)		
3	10	GAIUS	6	69.9	0:10.48	1:18.18 [3]	1:06.86 [8]	0:56.38 [7]	0:45.70 [7]	0:34.59 [6]	0:23.35 [6]	0:34.59	-1
		Martin Harley		1200m	1200m	(0:11.32)	(0:10.48)	(0:10.68)	(0:11.11)	(0:11.24)	(0:11.16)		
4	12	OCEAN EMPEROR	2	70.2	0:10.42	1:18.26 [4]	1:07.30 [4]	0:56.88 [3]	0:46.14 [2]	0:35.03 [2]	0:23.80 [1]	0:35.03	-5
		Angela Jones		1200m	1200m	(0:10.96)	(0:10.42)	(0:10.74)	(0:11.11)	(0:11.23)	(0:11.40)		
5	6	THE TYLER	4	70.1	0:10.54	1:18.38 [5]	1:07.28 [6]	0:56.74 [6]	0:46.13 [5]	0:35.08 [3]	0:23.77 [4]	0:35.08	-2
		Adin Thompson		1000m	1200m	(0:11.10)	(0:10.54)	(0:10.61)	(0:11.05)	(0:11.31)	(0:11.40)		
6	11	LOVEPLANET	8	70.3	0:10.57	1:18.38 [6]	1:06.81 [11]	0:56.13 [10]	0:45.56 [10]	0:34.59 [10]	0:23.43 [7]	0:34.59	-3
		Samantha Collett		1000m	1000m	(0:11.57)	(0:10.68)	(0:10.57)	(0:10.97)	(0:11.16)	(0:11.34)		
7	5	MENAZZI	3	70.4	0:10.62	1:18.42 [7]	1:07.44 [3]	0:56.82 [5]	0:46.11 [3]	0:34.91 [4]	0:23.61 [3]	0:34.91	+0
		James Orman		1200m	1200m	(0:10.98)	(0:10.62)	(0:10.71)	(0:11.20)	(0:11.30)	(0:11.21)		
8	13	HATCHET	10	70.1	0:10.45	1:18.47 [8]	1:07.40 [5]	0:56.95 [4]	0:46.10 [6]	0:34.89 [8]	0:23.40 [10]	0:34.89	+2
		Ben Thompson		1200m	1200m	(0:11.07)	(0:10.45)	(0:10.85)	(0:11.21)	(0:11.49)	(0:11.26)		
9	16	HOLSTEIN	7	70.5	0:10.53	1:18.59 [9]	1:07.12 [10]	0:56.59 [8]	0:46.00 [8]	0:34.92 [7]	0:23.77 [5]	0:34.92	-7
		Brodie Loy		1200m	1200m	(0:11.47)	(0:10.53)	(0:10.59)	(0:11.08)	(0:11.15)	(0:11.35)		
10	8	RAGING POLE	12	68.6	0:10.64	1:18.84 [10]	1:06.93 [12]	0:56.18 [12]	0:45.54 [12]	0:34.66 [12]	0:23.52 [11]	0:34.66	-8
		Jaden Lloyd		1000m	1000m	(0:11.91)	(0:10.75)	(0:10.64)	(0:10.88)	(0:11.14)	(0:11.25)		

Scratched: High Cost (#1), Geo (#2), Star Gamble (#9), Bahamut (#15), Pepper's Ghost (#17), Calm Seeker (#18), Kipling's Journey (#19)

Report Created: Sat 12 November 2022 17:46 GMT (Note: Timing is based on position data)

[] Ranking at each section and finish .:-..- No data available at this section

NA No data available

SCN Saddle cloth number
DNF Did not finish

DNT Did not finish



Track Rating: Good 4, Weather: Fine, Rail Position: True Entire Course

Section	Overall	1200m	1000m	800m	600m	400m	Last 600m
Field Times	1:17.92	1:07.07	0:56.59	0:45.93	0:34.82	0:23.46	0:34.82
	(0:10.85)	(0:10.48)	(0:10.66)	(0:11.11)	(0:11.36)	(0:11.40)	

Report Created: Sat 12 November 2022 17:46 GMT (Note: Timing is based on position data)

[] -:--.--NA Ranking at each section and finish No data available at this section

No data available

SCN

Saddle cloth number

DNF Did not finishDNT Did not track





Race 7: CHANNEL 7 Colts, Geldings and Entires BM75 Handicap - 1350m

12 November 2022 - 15:52



Track Rating: Good 4, Weather: Fine, Rail Position: True Entire Course

Section Field						Overall 1:17.92 (0:10.85)	1200m 1:07.07 (0:10.48)	1000m 0:56.59 (0:10.66)	800m 0:45.93 (0:11.11)	600m 0:34.82 (0:11.36)	400m 0:23.46 (0:11.40)	Last 600m 0:34.82	
Rank	TAB	Horse/Jockey	Barrier	Top Speed [km/h]	Fastest Section								Distance Travelled [m]
11	14	MAGIC IN ME	9	70.6	0:10.42	1:19.27 [11]	1:08.34 [2]	0:57.92 [2]	0:47.04 [4]	0:35.86 [5]	0:24.25 [8]	0:35.86	+1
		Tegan Harrison		1200m	1200m	(0:10.93)	(0:10.42)	(0:10.88)	(0:11.18)	(0:11.61)	(0:11.76)		
12	7	WOLF MOON	1	71.4	0:10.48	1:22.18 [12]	1:11.33 [1]	1:00.85 [1]	0:50.19 [1]	0:39.08 [1]	0:27.55 [2]	0:39.08	-5
		Kyle Wilson-Taylor		1200m	1200m	(0:10.85)	(0:10.48)	(0:10.66)	(0:11.11)	(0:11.53)	(0:12.42)		

Scratched: High Cost (#1), Geo (#2), Star Gamble (#9), Bahamut (#15), Pepper's Ghost (#17), Calm Seeker (#18), Kipling's Journey (#19)

Report Created: Sat 12 November 2022 17:46 GMT (Note: Timing is based on position data)

[] Ranking at each section and finish:---- No data available at this sectionNo data available





Race 7: CHANNEL 7 Colts, Geldings and Entires BM75 Handicap - 1350m

12 November 2022 - 15:52



Track Rating: Good 4, Weather: Fine, Rail Position: True Entire Course

Section Field						200m 0:12.06 (0:12.06)			Last 600m 0:34.82	
Rank	TAB	Horse/Jockey	Barrier	Top Speed [km/h]	Fastest Section		Margin			Distance Travelled [m]
1	3	ALBURQ	13	68.7	0:10.71	0:11.70 [6]	1:17.92		0:34.08	
		Boris Thornton		1000m	1000m	(0:11.70)				
2	4	INDIAN DREAMER Ryan Maloney	11	68.7 1000m	0:10.73 1000m	0:11.60 [9] (0:11.60)	1.51L		0:34.02	+0
3	10	GAIUS	6	69.9	0:10.48	0:12.19 [3]	1.54L		0:34.59	-1
4	12	OCEAN EMPEROR Angela Jones	2	1200m 70.2 1200m	1200m 0:10.42 1200m	(0:12.19) 0:12.40 [1] (0:12.40)	1.99L		0:35.03	-5
5	6	THE TYLER Adin Thompson	4	70.1 1000m	0:10.54 1200m	0:12.37 [4] (0:12.37)	2.68L		0:35.08	-2
6	11	LOVEPLANET Samantha Collett	8	70.3 1000m	0:10.57 1000m	0:12.09 [7] (0:12.09)	2.7L		0:34.59	-3
7	5	MENAZZI James Orman	3	70.4 1200m	0:10.62 1200m	0:12.40 [2] (0:12.40)	2.92L		0:34.91	+0
8	13	HATCHET Ben Thompson	10	70.1 1200m	0:10.45 1200m	0:12.14 [8] (0:12.14)	3.24L		0:34.89	+2
9	16	HOLSTEIN	7	70.5	0:10.53	0:12.42 [5]	3.93L		0:34.92	-7
		Brodie Loy		1200m	1200m	(0:12.42)				
10	8	RAGING POLE Jaden Lloyd	12	68.6 1000m	0:10.64 1000m	0:12.27 [10] (0:12.27)	5.39L		0:34.66	-8

Scratched: High Cost (#1), Geo (#2), Star Gamble (#9), Bahamut (#15), Pepper's Ghost (#17), Calm Seeker (#18), Kipling's Journey (#19)

Report Created: Sat 12 November 2022 17:46 GMT (Note: Timing is based on position data)

[] Ranking at each section and finish .:-..- No data available at this section

NA No data available



Track Rating: Good 4, Weather: Fine, Rail Position: True Entire Course

 Section
 200m
 Last 600m

 Field Times
 0:12.06 (0:12.06)
 0:34.82

Report Created: Sat 12 November 2022 17:46 GMT (Note: Timing is based on position data)

Ranking at each section and finishNo data available at this section

No data available

NA





Race 7: CHANNEL 7 Colts, Geldings and Entires BM75 Handicap - 1350m

12 November 2022 - 15:52



Track Rating: Good 4, Weather: Fine, Rail Position: True Entire Course

Section Field		3				200m 0:12.06 (0:12.06)		Last 600m 0:34.82	
Rank	TAB	Horse/Jockey	Barrier	Top Speed [km/h]	Fastest Section		Margin		Distance Travelled [m]
11	14	MAGIC IN ME	9	70.6	0:10.42	0:12.49 [11]	7.91L	0:35.86	+1
		Tegan Harrison		1200m	1200m	(0:12.49)			
12	7	WOLF MOON	1	71.4	0:10.48	0:15.13 [12]	25.03L	0:39.08	-5
		Kvle Wilson-Taylor		1200m	1200m	(0:15.13)			

Scratched: High Cost (#1), Geo (#2), Star Gamble (#9), Bahamut (#15), Pepper's Ghost (#17), Calm Seeker (#18), Kipling's Journey (#19)

Report Created: Sat 12 November 2022 17:46 GMT (Note: Timing is based on position data)

[] Ranking at each section and finish:---- No data available at this sectionNo data available

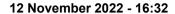
SCN Saddle cloth number
DNF Did not finish
DNT Did not track



Page 15/20



Race 8: AQUIS STALLIONS KEITH NOUD - 1200m





Track Rating: Good 3, Weather: , Rail Position: True Entire Course

Section Field		S				Overall 1:07.74 (0:13.11)	1000m 0:54.63 (0:10.48)	800m 0:44.15 (0:10.74)	600m 0:33.41 (0:10.88)	400m 0:22.53 (0:11.03)	200m 0:11.50 (0:11.50)		Last 600m 0:33.41	
Rank	TAI	B Horse/Jockey	Barrier	Top Speed [km/h]	Fastest Section							Margin		Distance Travelled [m]
1	2	HOLYFIELD Brodie Loy	2	70.1 1000m	0:10.52 1000m	1:07.74 [1] (0:13.47)	0:54.27 [5] (0:10.52)	0:43.75 [4] (0:10.78)	0:32.97 [4] (0:10.82)	0:22.15 [3] (0:10.70)	0:11.45 [2] (0:11.45)	1:07.74	0:32.97	
2	4	GARIBALDI Ryan Maloney	7	69.6 400m	0:10.64 1000m	1:07.96 [2] (0:13.36)	0:54.60 [4] (0:10.64)	0:43.96 [5] (0:10.83)	0:33.13 [5] (0:10.87)	0:22.26 [5] (0:10.64)	0:11.62 [3] (0:11.62)	1.29L	0:33.13	+5
3	10	TAVISAN Samantha Collett	8	69.1 1000m	0:10.48 1000m	1:08.23 [3] (0:13.11)	0:55.12 [1] (0:10.48)	0:44.64 [1] (0:10.74)	0:33.90 [1] (0:10.88)	0:23.02 [1] (0:11.03)	0:11.99 [1] (0:11.99)	2.9L	0:33.90	+1
4	6	LAST CHANCE Mark Du Plessis	6	71.6 800m	0:10.59 1000m	1:08.48 [4] (0:13.79)	0:54.69 [9] (0:10.59)	0:44.10 [9] (0:10.86)	0:33.24 [9] (0:11.03)	0:22.21 [10] (0:10.63)	0:11.58 [9] (0:11.58)	4.35L	0:33.24	+10
5	8	SALATEEN Stephanie Thornton	1	70.4 1000m	0:10.45 1000m	1:08.52 [5] (0:13.76)	0:54.76 [8] (0:10.45)	0:44.31 [7] (0:10.75)	0:33.56 [6] (0:10.67)	0:22.89 [4] (0:10.93)	0:11.96 [5] (0:11.96)	4.58L	0:33.56	-6
6	3	BANDIPUR Michael Cahill	3	70.5	0:10.59 1000m	1:08.62 [6] (0:13.61)	0:55.01 [7] (0:10.59)	0:44.42 [6] (0:10.88)	0:10:07 0:33.54 [7] (0:10.79)	0:22.75 [7] (0:10.88)	0:11.87 [6] (0:11.87)	5.21L	0:33.54	+8
7	9	PROPER ROGUE Ben Thompson	4	70.3 400m	0:10.63 1000m	1:08.63 [7] (0:13.58)	0:55.05 [6] (0:10.63)	0:44.42 [8] (0:10.88)	0:33.54 [8] (0:10.89)	0:22.65 [8] (0:10.78)	0:11.87 [7] (0:11.87)	5.24L	0:33.54	+9
8	1	EMERALD KINGDOM Boris Thornton	11	69.5 1000m	0:10.61 1000m	1:08.70 [8] (0:13.16)	0:55.54 [2] (0:10.61)	0:44.93 [2] (0:10.95)	0:33.98 [2] (0:10.77)	0:23.21 [2] (0:10.96)	0:12.25 [4] (0:12.25)	5.65L	0:33.98	+2
9	5	VINCO James Orman	9	70.6 1000m	0:10.50 1000m	1:08.70 [9] (0:14.07)	0:54.63 [10] (0:10.50)	0:44.13 [10] (0:10.79)	0:33.34 [10] (0:10.79)	0:22.55 [9] (0:10.77)	0:11.78 [10] (0:11.78)	5.67L	0:33.34	+3
10	11	MISS DIVINE EM Tegan Harrison	5	70.4 Overall	0:10.58 1000m	1:09.72 [10] (0:13.32)	0:56.40 [3] (0:10.58)	0:45.82 [3] (0:10.86)	0:34.96 [3] (0:10.98)	0:23.98 [6] (0:11.15)	0:12.83 [8] (0:12.83)	11.64L	0:34.96	+10

Scratched: Wisdom Of Water (#7)

Report Created: Sat 12 November 2022 17:46 GMT (Note: Timing is based on position data)

[] Ranking at each section and finish .:-..- No data available at this section

NA No data available

SCN Saddle cloth number

DNF Did not finishDNT Did not track



Page 16/20

Track Rating: Good 3, Weather: , Rail Position: True Entire Course

Section	Overall	1000m	800m	600m	400m	200m	Last 600m
Field Times	1:07.74	0:54.63	0:44.15	0:33.41	0:22.53	0:11.50	0:33.41
	(0:13.11)	(0:10.48)	(0:10.74)	(0:10.88)	(0:11.03)	(0:11.50)	

Report Created: Sat 12 November 2022 17:46 GMT (Note: Timing is based on position data)

[] -:--.--NA Ranking at each section and finish No data available at this section

No data available

,,,

SCN Saddle cloth number
DNF Did not finish
DNT Did not track

data processed by TRIPLESDA



Race 9: NOVA 106.9 NYE PARTY ON SALE BM80 Handicap - 1200m



12 November 2022 - 17:12

Track Rating: Good 4, Weather: Fine, Rail Position: True Entire Course

Section Field		5				Overall 1:08.32 (0:12.97)	1000m 0:55.35 (0:10.46)	800m 0:44.89 (0:11.13)	600m 0:33.76 (0:11.08)	400m 0:22.68 (0:11.11)	200m 0:11.57 (0:11.57)		Last 600m 0:33.76	
Rank	TAB	Horse/Jockey	Barrier	Top Speed [km/h]	Fastest Section							Margin		Distance Travelled [m]
1	6	PETRONIUS Jaden Lloyd	10	70.6 1000m	0:10.53 1000m	1:08.32 [1] (0:13.18)	0:55.14 [2] (0:10.53)	0:44.61 [2] (0:11.15)	0:33.46 [3] (0:11.13)	0:22.33 [3] (0:10.78)	0:11.55 [2] (0:11.55)	1:08.32	0:33.46	
2	10	EXTREMIST	12	72.3	0:10.46	1:08.45 [2]	0:55.48 [1]	0:45.02 [1]	0:33.89 [1]	0:22.81 [1]	0:11.70 [1]	0.78L	0:33.89	+0
3	12	Angela Jones RELEASE THE BEANS	7	Overall 69.7	1000m 0:10.64	(0:12.97) 1:08.59 [3]	(0:10.46) 0:54.93 [7]	(0:11.13) 0:44.29 [7]	(0:11.08) 0:33.21 [10]	(0:11.11) 0:22.16 [10]	(0:11.70) 0:11.29 [8]	1.62L	0:33.21	+3
		James Orman		1000m	1000m	(0:13.66)	(0:10.64)	(0:11.08)	(0:11.05)	(0:10.87)	(0:11.29)			
4	9	ENTERPRISE POMME	2	70.0	0:10.61	1:08.63 [4]	0:55.15 [6]	0:44.54 [5]	0:33.47 [6]	0:22.41 [6]	0:11.52 [5]	1.82L	0:33.47	-4
		Boris Thornton		1000m	1000m	(0:13.48)	(0:10.61)	(0:11.07)	(0:11.06)	(0:10.89)	(0:11.52)			
5	19	MAGNUS BELLAGIO	3	69.0	0:10.63	1:08.64 [5]	0:54.95 [9]	0:44.32 [9]	0:33.28 [9]	0:22.27 [7]	0:11.44 [7]	1.9L	0:33.28	-3
		Stephanie Thornton		1000m	1000m	(0:13.69)	(0:10.63)	(0:11.04)	(0:11.01)	(0:10.83)	(0:11.44)			
6	7	ARENTEE	6	69.8	0:10.60	1:08.65 [6]	0:55.34 [4]	0:44.74 [4]	0:33.68 [4]	0:22.65 [4]	0:11.70 [4]	1.95L	0:33.68	+2
		Ryan Maloney		1000m	1000m	(0:13.31)	(0:10.60)	(0:11.06)	(0:11.03)	(0:10.95)	(0:11.70)			
7	5	ORBISYN	8	71.0	0:10.52	1:08.71 [7]	0:55.48 [3]	0:44.96 [3]	0:33.89 [2]	0:22.81 [2]	0:11.83 [3]	2.31L	0:33.89	-2
		Michael Cahill		1000m	1000m	(0:13.23)	(0:10.52)	(0:11.07)	(0:11.08)	(0:10.98)	(0:11.83)			
8	13	SUBTERRANEAN	15	69.7	0:10.66	1:09.05 [8]	0:54.87 [13]	0:44.05 [13]	0:33.32 [13]	0:22.37 [13]	0:11.71 [9]	4.32L	0:33.32	+3
		Brodie Loy		800m	400m	(0:14.18)	(0:10.82)	(0:10.73)	(0:10.95)	(0:10.66)	(0:11.71)			
9	4	HIGH COST	11	68.9	0:10.73	1:09.06 [9]	0:55.63 [5]	0:44.90 [6]	0:33.94 [5]	0:23.01 [5]	0:11.90 [6]	4.4L	0:33.94	+2
		Sheriden Tomlinson		Overall	1000m	(0:13.43)	(0:10.73)	(0:10.96)	(0:10.93)	(0:11.11)	(0:11.90)			
10	3	MOB BUSTER	1	68.4	0:10.68	1:09.12 [10]	0:55.25 [11]	0:44.57 [11]	0:33.59 [12]	0:22.54 [11]	0:11.60 [12]	4.7L	0:33.59	+0
		Kyle Wilson-Taylor		1000m	1000m	(0:13.87)	(0:10.68)	(0:10.98)	(0:11.05)	(0:10.94)	(0:11.60)			

Scratched: Don't Stop (#1), Aheadofhistime (#8), Dragon Miss (#14), Better Get Set (#16), Siesta Key (#17), Menazzi (#18)

Report Created: Sat 12 November 2022 17:46 GMT (Note: Timing is based on position data)

[] Ranking at each section and finish .:-..- No data available at this section

NA No data available

SCN Saddle cloth number
DNF Did not finish

DNT Did not track



Page 18/20

Track Rating: Good 4, Weather: Fine, Rail Position: True Entire Course

Section	Overall	1000m	800m	600m	400m	200m	Last 600m
Field Times	1:08.32	0:55.35	0:44.89	0:33.76	0:22.68	0:11.57	0:33.76
	(0:12.97)	(0:10.46)	(0:11.13)	(0.11.08)	(0:11.11)	(0:11.57)	

Report Created: Sat 12 November 2022 17:46 GMT (Note: Timing is based on position data)

[] -:--.--NA Ranking at each section and finish No data available at this section

No data available

SCN Saddle cloth number

DNF DNT Did not finish Did not track





Race 9: NOVA 106.9 NYE PARTY ON SALE BM80 Handicap - 1200m



12 November 2022 - 17:12

Track Rating: Good 4, Weather: Fine, Rail Position: True Entire Course

Section Field		s				Overall 1:08.32 (0:12.97)	1000m 0:55.35 (0:10.46)	800m 0:44.89 (0:11.13)	600m 0:33.76 (0:11.08)	400m 0:22.68 (0:11.11)	200m 0:11.57 (0:11.57)		Last 600m 0:33.76	
Rank	TAE	3 Horse/Jockey	Barrier	Top Speed [km/h]	Fastest Section							Margin		Distance Travelled [m]
11	15	SAY HAYA Mark Du Plessis	5	68.0 1000m	0:10.71 1000m	1:09.18 [11] (0:13.87)	0:55.31 [12] (0:10.71)	0:44.60 [12] (0:10.93)	0:33.67 [11] (0:11.08)	0:22.59 [12] (0:10.97)	0:11.62 [13] (0:11.62)	5.1L	0:33.67	+3
12	11	FIVE OXFORD Taylor Marshall	4	69.7 1000m	0:10.52 1000m	1:09.28 [12] (0:13.78)	0:55.50 [10] (0:10.52)	0:44.98 [8] (0:11.05)	0:33.93 [8] (0:11.06)	0:22.87 [9] (0:11.01)	0:11.86 [10] (0:11.86)	5.67L	0:33.93	+2
13	2	COLPO DI TAMBURO	19	68.6	0:10.67	1:09.64 [13]	0:55.97 [8]	0:45.30 [10]	0:34.32 [7]	0:23.23 [8]	0:12.19 [11]	7.78L	0:34.32	+4
		Melea Castle		1000m	1000m	(0:13.67)	(0:10.67)	(0:10.98)	(0:11.09)	(0:11.04)	(0:12.19)			

Scratched: Don't Stop (#1), Aheadofhistime (#8), Dragon Miss (#14), Better Get Set (#16), Siesta Key (#17), Menazzi (#18)

Report Created: Sat 12 November 2022 17:46 GMT (Note: Timing is based on position data)



