

## Race 1: LADBROKES ODDS SURGE BENCHMARK 80 Handicap - 2200m



14 October 2023 - 11:38

Track Rating: Good 4, Weather: Fine, Rail Position: +0.5m Entire Course

Section Field		s				Overall 2:16.47 (0:14.45)	2000m 2:02.02 (0:11.86)	1800m 1:50.16 (0:12.42)	1600m 1:37.74 (0:12.23)	1400m 1:25.51 (0:12.28)	1200m 1:13.23 (0:12.37)	1000m 1:00.86 (0:12.33)	Last 600m 0:36.46	
Rank	TAB	B Horse/Jockey	Barrier	Top Speed [km/h]	Fastest Section									Distance Travelled [m]
1	6	LITTLE MIX	8	65.2	0:11.33	2:16.47 [1]	2:00.63 [7]	1:48.36 [7]	1:35.68 [7]	1:23.28 [7]	1:11.10 [7]	0:58.92 [7]	0:35.11	
		Ryan Maloney		600m	600m	(0:15.84)	(0:12.27)	(0:12.68)	(0:12.40)	(0:12.18)	(0:12.18)	(0:12.03)		
2	5	OSTERMEIER	5	64.2	0:11.45	2:16.59 [2]	2:00.68 [8]	1:48.29 [8]	1:35.63 [8]	1:23.07 [8]	1:10.98 [8]	0:58.95 [8]	0:35.13	-8
		Cejay Graham		400m	400m	(0:15.91)	(0:12.39)	(0:12.66)	(0:12.56)	(0:12.09)	(0:12.03)	(0:12.04)		
3	1	FIFTH POSITION	4	63.5	0:11.63	2:16.81 [3]	2:01.49 [4]	1:49.29 [4]	1:36.62 [4]	1:24.19 [4]	1:11.90 [4]	0:59.79 [3]	0:35.96	-5
		Ben Thompson		600m	600m	(0:15.32)	(0:12.20)	(0:12.67)	(0:12.43)	(0:12.29)	(0:12.11)	(0:12.13)		
4	4	ENUFF HE SAID	3	62.8	0:11.64	2:17.05 [4]	2:02.08 [3]	1:49.78 [3]	1:37.17 [3]	1:24.62 [3]	1:12.24 [3]	0:59.99 [4]	0:36.27	-8
		Jake Bayliss		600m	600m	(0:14.97)	(0:12.30)	(0:12.61)	(0:12.55)	(0:12.38)	(0:12.25)	(0:12.04)		
5	2	SAVVY LAD	7	63.9	0:11.86	2:17.25 [5]	2:02.80 [1]	1:50.94 [1]	1:38.52 [1]	1:26.29 [1]	1:14.01 [1]	1:01.64 [1]	0:37.24	-15
		Matthew McGuren		Overall	2000m	(0:14.45)	(0:11.86)	(0:12.42)	(0:12.23)	(0:12.28)	(0:12.37)	(0:12.33)		
6	3	NAMAKWA	1	63.0	0:11.72	2:17.66 [6]	2:02.96 [2]	1:50.87 [2]	1:38.17 [2]	1:25.66 [2]	1:13.19 [2]	1:00.81 [2]	0:37.00	+1
		Blake Spriggs		600m	800m	(0:14.70)	(0:12.09)	(0:12.70)	(0:12.51)	(0:12.47)	(0:12.38)	(0:12.09)		
7	8	KHAALIS	6	63.3	0:11.68	2:17.89 [7]	2:02.28 [6]	1:50.00 [5]	1:37.35 [5]	1:24.97 [5]	1:12.73 [6]	1:00.55 [6]	0:36.79	-2
		Mark Du Plessis		600m	600m	(0:15.61)	(0:12.28)	(0:12.65)	(0:12.38)	(0:12.24)	(0:12.18)	(0:12.07)		
8	7	CRAIGLEA KARLY	2	62.1	0:11.93	2:19.92 [8]	2:04.47 [5]	1:52.01 [6]	1:39.29 [6]	1:26.91 [6]	1:14.80 [5]	1:02.61 [5]	0:38.65	-6
		Casey Waddell		1000m	800m	(0:15.45)	(0:12.46)	(0:12.72)	(0:12.38)	(0:12.11)	(0:12.19)	(0:12.03)		

Report Created: Sat 14 October 2023 17:44 GMT+1 (Note: Timing is based on position data)

[] Ranking at each section and finish
---- No data available at this section

NA

No data available at this section

No data available





## Race 1: LADBROKES ODDS SURGE BENCHMARK 80 Handicap - 2200m



14 October 2023 - 11:38

Track Rating: Good 4, Weather: Fine, Rail Position: +0.5m Entire Course

Sectio Field 1		3				800m 0:48.53 (0:12.07)	600m 0:36.46 (0:12.06)	400m 0:24.40 (0:12.06)	200m 0:12.34 (0:12.34)		Last 600m 0:36.46	
Rank	TAB	B Horse/Jockey	Barrier	Top Speed [km/h]	Fastest Section					Margin		Distance Travelled [m]
1	6	LITTLE MIX	8	65.2	0:11.33	0:46.89 [7]	0:35.11 [7]	0:23.78 [5]	0:12.34 [1]	2:16.47	0:35.11	
		Ryan Maloney		600m	600m	(0:11.78)	(0:11.33)	(0:11.44)	(0:12.34)			
2	5	OSTERMEIER	5	64.2	0:11.45	0:46.91 [8]	0:35.13 [8]	0:23.46 [7]	0:12.01 [6]	0.71L	0:35.13	-8
		Cejay Graham		400m	400m	(0:11.78)	(0:11.67)	(0:11.45)	(0:12.01)			
3	1	FIFTH POSITION	4	63.5	0:11.63	0:47.66 [4]	0:35.96 [4]	0:24.33 [4]	0:12.58 [4]	2.02L	0:35.96	-5
		Ben Thompson		600m	600m	(0:11.70)	(0:11.63)	(0:11.75)	(0:12.58)			
4	4	ENUFF HE SAID	3	62.8	0:11.64	0:47.95 [3]	0:36.27 [3]	0:24.63 [2]	0:12.91 [2]	3.43L	0:36.27	-8
		Jake Bayliss		600m	600m	(0:11.68)	(0:11.64)	(0:11.72)	(0:12.91)			
5	2	SAVVY LAD	7	63.9	0:11.86	0:49.31 [1]	0:37.24 [1]	0:25.18 [1]	0:13.05 [3]	4.58L	0:37.24	-15
		Matthew McGuren		Overall	2000m	(0:12.07)	(0:12.06)	(0:12.13)	(0:13.05)			
6	3	NAMAKWA	1	63.0	0:11.72	0:48.72 [2]	0:37.00 [2]	0:25.18 [3]	0:13.24 [5]	7.03L	0:37.00	+1
		Blake Spriggs		600m	800m	(0:11.72)	(0:11.82)	(0:11.94)	(0:13.24)			
7	8	KHAALIS	6	63.3	0:11.68	0:48.48 [6]	0:36.79 [5]	0:25.11 [6]	0:13.19 [7]	8.39L	0:36.79	-2
		Mark Du Plessis		600m	600m	(0:11.69)	(0:11.68)	(0:11.92)	(0:13.19)			
8	7	CRAIGLEA KARLY	2	62.1	0:11.93	0:50.58 [5]	0:38.65 [6]	0:26.54 [8]	0:14.01 [8]	20.31L	0:38.65	-6
		Casey Waddell		1000m	800m	(0:11.93)	(0:12.11)	(0:12.53)	(0:14.01)			

Report Created: Sat 14 October 2023 17:44 GMT+1 (Note: Timing is based on position data)

[] Ranking at each section and finish .:-..- No data available at this section

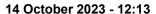
SCN Saddle cloth number

DNF Did not finishDNT Did not track





## Race 2: NOVA 106.9 QTIS Three-Year-Old Handicap - 1000m





Track Rating: Good 4, Weather: Fine, Rail Position: +0.5m Entire Course

Secti Field	ion I Time	s				Overall 0:56.28 (0:13.03)	800m 0:43.25 (0:10.58)	600m 0:32.67 (0:10.73)	400m 0:21.94 (0:10.48)	200m 0:11.46 (0:11.46)		Last 600m 0:32.67	
Ranl	k TAI	B Horse/Jockey	Barrier	Top Speed [km/h]	Fastest Section						Margin		Distance Travelled [m]
1	1	PARTY FOR TWO	3	71.6	0:10.48	0:56.28 [1]	0:43.25 [1]	0:32.67 [1]	0:21.94 [1]	0:11.46 [1]	0:56.28	0:32.67	
		Cejay Graham		800m	400m	(0:13.03)	(0:10.58)	(0:10.73)	(0:10.48)	(0:11.46)			
2	2	FLAG HALL	4	71.3	0:10.55	0:57.09 [2]	0:43.81 [4]	0:33.26 [2]	0:22.58 [2]	0:11.87 [2]	4.74L	0:33.26	+3
		Ryan Maloney		800m	800m	(0:13.28)	(0:10.55)	(0:10.68)	(0:10.71)	(0:11.87)			
3	5	SZABO	2	70.5	0:10.65	0:57.17 [3]	0:43.94 [3]	0:33.14 [4]	0:22.49 [3]	0:11.74 [4]	5.22L	0:33.14	+2
		Mark Du Plessis		800m	600m	(0:13.23)	(0:10.80)	(0:10.65)	(0:10.75)	(0:11.74)			
4	3	GOLDEN DECADE	5	71.4	0:10.48	0:57.28 [4]	0:43.69 [6]	0:33.21 [6]	0:22.59 [4]	0:11.86 [3]	5.84L	0:33.21	+5
		Damien Thornton		800m	800m	(0:13.59)	(0:10.48)	(0:10.62)	(0:10.73)	(0:11.86)			
5	4	UPSTART LEGEND	6	71.7	0:10.69	0:58.73 [5]	0:45.53 [2]	0:34.84 [3]	0:23.86 [5]	0:12.56 [5]	14.37L	0:34.84	+4
		Angela Jones		Overall	800m	(0:13.20)	(0:10.69)	(0:10.98)	(0:11.30)	(0:12.56)			
6	6	BENNU	1	70.0	0:10.49	0:59.51 [6]	0:45.93 [5]	0:35.44 [5]	0:24.42 [6]	0:12.97 [6]	18.97L	0:35.44	-2
		Samantha Collett		800m	800m	(0:13.58)	(0:10.49)	(0:11.02)	(0:11.45)	(0:12.97)			

Report Created: Sat 14 October 2023 17:44 GMT+1 (Note: Timing is based on position data)



Ranking at each section and finish No data available at this section

No data available

SCN DNF DNT

Saddle cloth number Did not finish Did not track





## Race 3: KOBAYASHI AT AQUIS QTIS Two-Year-Old Handicap - 1000m



14 October 2023 - 12:54

Track Rating: Good 4, Weather: Fine, Rail Position: +0.5m Entire Course

Rame	Section Field						Overall 0:58.09 (0:13.26)	800m 0:44.83 (0:11.05)	600m 0:33.78 (0:11.09)	400m 0:22.69 (0:10.86)	200m 0:11.83 (0:11.83)		Last 600m 0:33.78	
Mark Du Plessis	Rank	TAB	Horse/Jockey	Barrier								Margin		
2 1 MISHANI ROCK Les Tilley 400m 400m (0:13.53) (0:11.18) (0:10.96) (0:10.65) (0:11.83	1	9	MISHANI SUSPECT	3	68.1	0:10.86	0:58.09 [1]	0:44.83 [1]	0:33.78 [1]	0:22.69 [1]	0:11.83 [1]	0:58.09	0:33.78	
Les Tilley 400m 400m (0:13.53) (0:11.18) (0:10.96) (0:10.65) (0:11.83)  3 3 BOOMROUX 12 69.1 0:10.85 0:58.21 [3] 0:44.61 [6] 0:33.67 [5] 0:22.57 [4] 0:11.72 [4] 0.66L 0:33.67 +0  Justin Huxtable Overall 400m (0:13.60) (0:10.94) (0:11.10) (0:10.85) (0:11.72)  4 6 UNEGA WAHY'A 5 67.5 0:10.94 0:58.80 [4] 0:45.32 [3] 0:34.38 [3] 0:23.31 [2] 0:12.33 [3] 4.17L 0:34.38 +1  Scott Galloway 800m 800m (0:13.48) (0:10.94) (0:11.07) (0:10.98) (0:12.33)  5 5 PRIDE OF SAVABELLA 14 68.9 0:11.00 0:58.84 [5] 0:44.99 [8] 0:33.99 [7] 0:22.91 [7] 0:11.86 [7] 4.41L 0:33.99 +0  Ryan Maloney Overall 800m (0:13.85) (0:11.00) (0:11.08) (0:11.05) (0:11.86)  6 10 MISHANI VOLTAGE 7 67.2 0:10.89 0:58.88 [6] 0:45.43 [2] 0:34.54 [2] 0:34.54 [2] 0:23.32 [3] 0:12.05 [5] 4.6L 0:34.54 +2  Ben Thompson 800m 800m (0:13.45) (0:10.89) (0:11.22) (0:11.27) (0:12.05)  7 12 MISHANI ECLIPSE 9 67.9 0:10.94 0:59.29 [7] 0:45.71 [5] 0:34.77 [4] 0:23.64 [5] 0:12.32 [6] 7.01L 0:34.77 +2  Jake Bayliss Overall 800m (0:13.58) (0:10.94) (0:11.13) (0:11.32) (0:12.32 [6] 7.01L 0:34.77 +2  Samantha Collett Overall 600m (0:13.67) (0:11.19) (0:11.14) (0:11.20) (0:12.75)			Mark Du Plessis		Overall	400m	(0:13.26)	(0:11.05)	(0:11.09)	(0:10.86)	(0:11.83)			
3 3 BOOMROUX 3 4 6 JUSTIN HUXTABLE 4 6 UNEGA WAHY'A 5 67.5 0:10.94 0:58.80 [4] 0:45.32 [3] 0:34.38 [3] 0:23.31 [2] 0:12.33 [3] 4.17L 0:34.38 +1  Scott Galloway 800m 800m (0:13.48) (0:10.94) (0:11.07) (0:10.98) (0:12.33)  5 5 PRIDE OF SAVABELLA 14 68.9 0:11.00 0:58.84 [5] 0:44.99 [8] 0:33.99 [7] 0:22.91 [7] 0:11.86 [7] 4.41L 0:33.99 +0  Ryan Maloney Overall 800m (0:13.45) (0:11.00) (0:11.05) (0:11.05) (0:11.86)  6 10 MISHANI VOLTAGE 7 67.2 0:10.89 0:58.88 [6] 0:45.43 [2] 0:34.54 [2] 0:34.54 [2] 0:23.32 [3] 0:12.05 [5] 4.6L 0:34.54 +2  Ben Thompson 800m 800m (0:13.45) (0:10.89) (0:11.22) (0:11.27) (0:12.05)  7 12 MISHANI ECLIPSE 9 67.9 0:10.94 0:59.29 [7] 0:45.71 [5] 0:34.77 [4] 0:23.64 [5] 0:12.32 [6] 7.01L 0:34.77 +2  Jake Bayliss Overall 800m (0:13.58) (0:10.94) (0:11.13) (0:11.32) (0:12.32)  8 8 MISHANI INVINCIBLE 10 67.4 0:11.14 0:59.95 [8] 0:46.28 [7] 0:35.09 [8] 0:23.95 [8] 0:12.75 [8] 10.94L 0:35.09 +3  Samantha Collett Overall 600m (0:13.67) (0:11.19) (0:11.14) (0:11.20) (0:12.75)	2	1	MISHANI ROCK	11	69.4	0:10.65	0:58.15 [2]	0:44.62 [4]	0:33.44 [6]	0:22.48 [6]	0:11.83 [2]	0.36L	0:33.44	+3
Justin Huxtable			Les Tilley		400m	400m	(0:13.53)	(0:11.18)	(0:10.96)	(0:10.65)	(0:11.83)			
4 6 UNEGA WAHY'A 5 67.5 0:10.94 0:58.80 [4] 0:45.32 [3] 0:34.38 [3] 0:23.31 [2] 0:12.33 [3] 4.17L 0:34.38 +1 Scott Galloway 800m 800m (0:13.48) (0:10.94) (0:11.07) (0:10.98) (0:12.33) 4.17L 0:34.38 +1 Scott Galloway 800m 800m (0:13.48) (0:10.94) (0:11.07) (0:10.98) (0:12.33) 4.17L 0:34.38 +1 Scott Galloway 800m 800m (0:13.48) (0:10.94) (0:11.07) (0:10.98) (0:12.33) 4.17L 0:34.38 +1 Scott Galloway 800m 800m (0:13.48) (0:10.94) (0:11.07) (0:10.98) (0:12.33) 4.17L 0:34.38 +1 Scott Galloway 800m 800m (0:13.85) (0:10.94) (0:11.07) (0:10.98) (0:11.86 [7] 4.41L 0:33.99 +0 Scott Galloway 800m (0:13.85) (0:11.00) (0:11.08) (0:11.05) (0:11.86 [7] 4.41L 0:33.99 +0 Scott Galloway 800m 800m (0:13.85) (0:10.09) (0:11.08) (0:11.09)	3	3	BOOMROUX	12	69.1	0:10.85	0:58.21 [3]	0:44.61 [6]	0:33.67 [5]	0:22.57 [4]	0:11.72 [4]	0.66L	0:33.67	+0
Scott Galloway         800m         800m         (0:10.94)         (0:10.94)         (0:11.07)         (0:10.98)         (0:12.33)           5         PRIDE OF SAVABELLA         14         68.9         0:11.00         0:58.84 [5]         0:44.99 [8]         0:33.99 [7]         0:22.91 [7]         0:11.86 [7]         4.41L         0:33.99         +0           Ryan Maloney         Overall         800m         (0:13.85)         (0:11.00)         (0:11.08)         (0:11.05)         (0:11.86)           6         10 MISHANI VOLTAGE Ben Thompson         7         67.2         0:10.89         0:58.88 [6]         0:45.43 [2]         0:34.54 [2]         0:23.32 [3]         0:12.05 [5]         4.6L         0:34.54         +2           Ben Thompson         800m         800m         (0:13.45)         (0:10.89)         (0:11.22)         (0:11.27)         (0:12.05)           7         12 MISHANI ECLIPSE         9         67.9         0:10.94         0:59.29 [7]         0:45.71 [5]         0:34.77 [4]         0:23.64 [5]         0:12.32 [6]         7.01L         0:34.77         +2           Jake Bayliss         Overall         800m         (0:13.58)         (0:10.94)         (0:11.13)         (0:11.32)         (0:12.32)           8         MISHANI INVI			Justin Huxtable		Overall	400m	(0:13.60)	(0:10.94)	(0:11.10)	(0:10.85)	(0:11.72)			
5         PRIDE OF SAVABELLA         14         68.9         0:11.00         0:58.84 [5]         0:44.99 [8]         0:33.99 [7]         0:22.91 [7]         0:11.86 [7]         4.41L         0:33.99         +0           Ryan Maloney         Overall         800m         (0:13.85)         (0:11.00)         (0:11.05)         (0:11.86)         (0:11.86)           MISHANI VOLTAGE         7         67.2         0:10.89         0:58.88 [6]         0:45.43 [2]         0:34.54 [2]         0:23.32 [3]         0:12.05 [5]         4.6L         0:34.54         +2           Ben Thompson         800m         (0:13.45)         (0:10.89)         (0:11.22)         (0:11.27)         (0:12.05)           7         12 MISHANI ECLIPSE         9         67.9         0:10.94         0:59.29 [7]         0:45.71 [5]         0:34.77 [4]         0:23.64 [5]         0:12.32 [6]         7.01L         0:34.77         +2           Jake Bayliss         Overall         800m         (0:13.58)         (0:10.94)         (0:11.13)         (0:11.32)         (0:12.32)           8         MISHANI INVINCIBLE         10         67.4         0:11.14         0:59.95 [8]         0:46.28 [7]         0:35.09 [8]         0:23.95 [8]         0:12.75 [8]         10.94L         0:35.09         +3	4	6	UNEGA WAHY'A	5	67.5	0:10.94	0:58.80 [4]	0:45.32 [3]	0:34.38 [3]	0:23.31 [2]	0:12.33 [3]	4.17L	0:34.38	+1
Ryan Maloney   Overall   800m   (0:13.85)   (0:11.00)   (0:11.08)   (0:11.05)   (0:11.86			Scott Galloway		800m	800m	(0:13.48)	(0:10.94)	(0:11.07)	(0:10.98)	(0:12.33)			
6 10 MISHANI VOLTAGE 7 67.2 0:10.89 0:58.88 [6] 0:45.43 [2] 0:34.54 [2] 0:23.32 [3] 0:12.05 [5] 4.6L 0:34.54 +2  Ben Thompson 800m 800m (0:13.45) (0:10.89) (0:11.22) (0:11.27) (0:12.05)  7 12 MISHANI ECLIPSE 9 67.9 0:10.94 0:59.29 [7] 0:45.71 [5] 0:34.77 [4] 0:23.64 [5] 0:12.32 [6] 7.01L 0:34.77 +2  Jake Bayliss Overall 800m (0:13.58) (0:10.94) (0:11.13) (0:11.32) (0:12.32)  8 8 MISHANI INVINCIBLE 10 67.4 0:11.14 0:59.95 [8] 0:46.28 [7] 0:35.09 [8] 0:23.95 [8] 0:12.75 [8] 10.94L 0:35.09 +3  Samantha Collett Overall 600m (0:13.67) (0:11.19) (0:11.14) (0:11.20) (0:12.75)  9 4 MISHANI BRAZILIAN 13 67.6 0:11.38 1:01.61 [9] 0:47.64 [9] 0:36.26 [9] 0:24.83 [9] 0:13.30 [9] 20.65L 0:36.26 +1	5	5	PRIDE OF SAVABELLA	14	68.9	0:11.00	0:58.84 [5]	0:44.99 [8]	0:33.99 [7]	0:22.91 [7]	0:11.86 [7]	4.41L	0:33.99	+0
Ben Thompson 800m 800m (0:13.45) (0:10.89) (0:11.22) (0:11.27) (0:12.05)  7 12 MISHANI ECLIPSE 9 67.9 0:10.94 0:59.29 [7] 0:45.71 [5] 0:34.77 [4] 0:23.64 [5] 0:12.32 [6] 7.01L 0:34.77 +2  Jake Bayliss Overall 800m (0:13.58) (0:10.94) (0:11.13) (0:11.32) (0:12.32)  8 8 MISHANI INVINCIBLE 10 67.4 0:11.14 0:59.95 [8] 0:46.28 [7] 0:35.09 [8] 0:23.95 [8] 0:12.75 [8] 10.94L 0:35.09 +3  Samantha Collett Overall 600m (0:13.67) (0:11.19) (0:11.14) (0:11.20) (0:12.75)  9 4 MISHANI BRAZILIAN 13 67.6 0:11.38 1:01.61 [9] 0:47.64 [9] 0:36.26 [9] 0:24.83 [9] 0:13.30 [9] 20.65L 0:36.26 +1			Ryan Maloney		Overall	800m	(0:13.85)	(0:11.00)	(0:11.08)	(0:11.05)	(0:11.86)			
7 12 MISHANI ECLIPSE 9 67.9 0:10.94 0:59.29 [7] 0:45.71 [5] 0:34.77 [4] 0:23.64 [5] 0:12.32 [6] 7.01L 0:34.77 +2  Jake Bayliss Overall 800m (0:13.58) (0:10.94) (0:11.13) (0:11.32) (0:12.32)  8 MISHANI INVINCIBLE 10 67.4 0:11.14 0:59.95 [8] 0:46.28 [7] 0:35.09 [8] 0:23.95 [8] 0:12.75 [8] 10.94L 0:35.09 +3  Samantha Collett Overall 600m (0:13.67) (0:11.19) (0:11.14) (0:11.20) (0:12.75)  9 4 MISHANI BRAZILIAN 13 67.6 0:11.38 1:01.61 [9] 0:47.64 [9] 0:36.26 [9] 0:24.83 [9] 0:13.30 [9] 20.65L 0:36.26 +1	6	10	MISHANI VOLTAGE	7	67.2	0:10.89	0:58.88 [6]	0:45.43 [2]	0:34.54 [2]	0:23.32 [3]	0:12.05 [5]	4.6L	0:34.54	+2
Jake Bayliss         Overall         800m         (0:13.58)         (0:10.94)         (0:11.13)         (0:11.32)         (0:12.32)           8         MISHANI INVINCIBLE Samantha Collett         10         67.4         0:11.14         0:59.95 [8]         0:46.28 [7]         0:35.09 [8]         0:23.95 [8]         0:12.75 [8]         10.94L         0:35.09         +3           9         4         MISHANI BRAZILIAN         13         67.6         0:11.38         1:01.61 [9]         0:47.64 [9]         0:36.26 [9]         0:24.83 [9]         0:13.30 [9]         20.65L         0:36.26         +1			Ben Thompson		800m	800m	(0:13.45)	(0:10.89)	(0:11.22)	(0:11.27)	(0:12.05)			
8 8 MISHANI INVINCIBLE 10 67.4 0:11.14 0:59.95 [8] 0:46.28 [7] 0:35.09 [8] 0:23.95 [8] 0:12.75 [8] 10.94L 0:35.09 +3 Samantha Collett Overall 600m (0:13.67) (0:11.19) (0:11.14) (0:11.20) (0:12.75)  9 4 MISHANI BRAZILIAN 13 67.6 0:11.38 1:01.61 [9] 0:47.64 [9] 0:36.26 [9] 0:24.83 [9] 0:13.30 [9] 20.65L 0:36.26 +1	7	12	MISHANI ECLIPSE	9	67.9	0:10.94	0:59.29 [7]	0:45.71 [5]	0:34.77 [4]	0:23.64 [5]	0:12.32 [6]	7.01L	0:34.77	+2
Samantha Collett Overall 600m (0:13.67) (0:11.19) (0:11.20) (0:12.75)  9 4 MISHANI BRAZILIAN 13 67.6 0:11.38 1:01.61 [9] 0:47.64 [9] 0:36.26 [9] 0:24.83 [9] 0:13.30 [9] 20.65L 0:36.26 +1			Jake Bayliss		Overall	800m	(0:13.58)	(0:10.94)	(0:11.13)	(0:11.32)	(0:12.32)			
9 4 MISHANI BRAZILIAN 13 67.6 0:11.38 1:01.61 [9] 0:47.64 [9] 0:36.26 [9] 0:24.83 [9] 0:13.30 [9] 20.65L 0:36.26 +1	8	8	MISHANI INVINCIBLE	10	67.4	0:11.14	0:59.95 [8]	0:46.28 [7]	0:35.09 [8]	0:23.95 [8]	0:12.75 [8]	10.94L	0:35.09	+3
			Samantha Collett		Overall	600m	(0:13.67)	(0:11.19)	(0:11.14)	(0:11.20)	(0:12.75)			
Blake Spriggs Overall 800m (0:13.97) (0:11.38) (0:11.53) (0:13.30)	9	4	MISHANI BRAZILIAN	13	67.6	0:11.38	1:01.61 [9]	0:47.64 [9]	0:36.26 [9]	0:24.83 [9]	0:13.30 [9]	20.65L	0:36.26	+1
			Blake Spriggs		Overall	800m	(0:13.97)	(0:11.38)	(0:11.43)	(0:11.53)	(0:13.30)			

Scratched: Mishani Sunset (#11), Mishani Opal (#15), Don'tleavemenow (#13), Mishani Express (#7), Rockrata (#14), Mythbusta (#2)

Report Created: Sat 14 October 2023 17:44 GMT+1 (Note: Timing is based on position data)

[] Ranking at each section and finish .:-..- No data available at this section

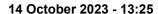
NA

No data available at this se





## Race 4: THIS IS CROSER BENCHMARK 75 Handicap - 1600m





Track Rating: Good 4, Weather: Fine, Rail Position: +0.5m Entire Course

Section Field		5				Overall 1:35.74 (0:13.72)	1400m 1:22.02 (0:11.60)	1200m 1:10.42 (0:11.90)	1000m 0:58.52 (0:12.10)	800m 0:46.42 (0:11.72)	600m 0:34.70 (0:11.45)	400m 0:23.25 (0:11.34)	Last 600m 0:34.70	
Rank	TAB	B Horse/Jockey	Barrier	Top Speed [km/h]	Fastest Section									Distance Travelled [m]
1	1	EAGLEMONT	5	65.9	0:11.13	1:35.74 [1]	1:21.36 [7]	1:09.78 [6]	0:57.94 [6]	0:45.71 [6]	0:34.17 [5]	0:23.04 [4]	0:34.17	
		Ben Thompson		400m	600m	(0:14.38)	(0:11.58)	(0:11.84)	(0:12.23)	(0:11.54)	(0:11.13)	(0:11.13)		
2	10	TITANIUM	3	66.7	0:11.15	1:35.96 [2]	1:21.28 [10]	1:09.54 [9]	0:57.77 [9]	0:45.70 [8]	0:34.33 [8]	0:23.18 [5]	0:34.33	-5
		Justin Huxtable		400m	600m	(0:14.68)	(0:11.74)	(0:11.77)	(0:12.07)	(0:11.37)	(0:11.15)	(0:11.26)		
3	5	MENAZZI	6	63.9	0:11.45	1:36.06 [3]	1:22.24 [2]	1:10.70 [2]	0:58.84 [1]	0:46.74 [1]	0:35.02 [1]	0:23.57 [1]	0:35.02	+1
		Ryan Maloney		600m	600m	(0:13.82)	(0:11.54)	(0:11.86)	(0:12.10)	(0:11.72)	(0:11.45)	(0:11.48)		
4	14	PICK ZA BEANS	4	66.0	0:11.11	1:36.14 [4]	1:21.98 [5]	1:10.26 [5]	0:58.36 [5]	0:46.12 [5]	0:34.52 [7]	0:23.14 [7]	0:34.52	+5
		Samantha Collett		400m	400m	(0:14.16)	(0:11.72)	(0:11.90)	(0:12.24)	(0:11.60)	(0:11.38)	(0:11.11)		
5	9	PHAISTOS	10	64.8	0:11.30	1:36.51 [5]	1:22.27 [6]	1:10.46 [7]	0:58.59 [7]	0:46.42 [7]	0:34.90 [6]	0:23.47 [8]	0:34.90	+5
		Casey Waddell		400m	400m	(0:14.24)	(0:11.81)	(0:11.87)	(0:12.17)	(0:11.52)	(0:11.43)	(0:11.30)		
6	2	O'MUDGEE	14	65.8	0:11.13	1:36.54 [6]	1:21.79 [11]	1:09.70 [11]	0:57.98 [11]	0:45.93 [10]	0:34.55 [10]	0:23.42 [10]	0:34.55	+0
		Jake Molloy		400m	600m	(0:14.75)	(0:12.09)	(0:11.72)	(0:12.05)	(0:11.38)	(0:11.13)	(0:11.24)		
7	6	MAGIC CONQUEROR	2	64.5	0:11.43	1:36.54 [7]	1:22.82 [1]	1:11.22 [1]	0:59.28 [2]	0:47.16 [2]	0:35.47 [2]	0:23.95 [2]	0:35.47	-4
		Angela Jones		600m	400m	(0:13.72)	(0:11.60)	(0:11.94)	(0:12.12)	(0:11.69)	(0:11.52)	(0:11.43)		
8	7	ACROPHOBIC	9	66.3	0:11.12	1:36.55 [8]	1:21.95 [9]	1:09.95 [10]	0:58.12 [10]	0:45.86 [11]	0:34.43 [11]	0:23.30 [11]	0:34.43	+0
		Boris Thornton		600m	400m	(0:14.60)	(0:12.00)	(0:11.83)	(0:12.26)	(0:11.43)	(0:11.13)	(0:11.12)		
9	8	ATON OF DELIGHT	13	66.1	0:11.20	1:36.56 [9]	1:22.17 [8]	1:10.39 [8]	0:58.46 [8]	0:46.30 [9]	0:34.76 [9]	0:23.49 [9]	0:34.76	+1
		Damien Thornton		400m	400m	(0:14.39)	(0:11.78)	(0:11.93)	(0:12.16)	(0:11.54)	(0:11.27)	(0:11.20)		
10	3	HYDE	8	65.6	0:11.32	1:36.80 [10]	1:22.77 [4]	1:11.02 [4]	0:59.31 [3]	0:47.10 [3]	0:35.52 [3]	0:24.20 [3]	0:35.52	+4
		Cejay Graham		600m	600m	(0:14.03)	(0:11.75)	(0:11.71)	(0:12.21)	(0:11.58)	(0:11.32)	(0:11.37)		

Scratched: Flying Joy (#11), Intuition (#4), Sebring Girl (#13)

Report Created: Sat 14 October 2023 17:44 GMT+1 (Note: Timing is based on position data)

[] Ranking at each section and finish .:-..- No data available at this section

No data available

NA

SCN Saddle cloth number
DNF Did not finish

DNT Did not track





## Race 4: THIS IS CROSER BENCHMARK 75 Handicap - 1600m



14 October 2023 - 13:25

Track Rating: Good 4, Weather: Fine, Rail Position: +0.5m Entire Course

Section Field		5				Overall 1:35.74 (0:13.72)	1400m 1:22.02 (0:11.60)	1200m 1:10.42 (0:11.90)	1000m 0:58.52 (0:12.10)	800m 0:46.42 (0:11.72)	600m 0:34.70 (0:11.45)	400m 0:23.25 (0:11.34)	Last 600m 0:34.70	
Rank	TAE	B Horse/Jockey	Barrier	Top Speed [km/h]	Fastest Section									Distance Travelled [m]
11	12	SHEZA FIRECRACKER	1	64.0	0:11.35	1:37.42 [11]	1:23.41 [3]	1:11.69 [3]	0:59.79 [4]	0:47.60 [4]	0:35.96 [4]	0:24.61 [6]	0:35.96	-6
		Martin Harley		600m	600m	(0:14.01)	(0:11.72)	(0:11.90)	(0:12.19)	(0:11.64)	(0:11.35)	(0:11.58)		

Scratched: Flying Joy (#11), Intuition (#4), Sebring Girl (#13)



NA



## Race 4: THIS IS CROSER BENCHMARK 75 Handicap - 1600m





Track Rating: Good 4, Weather: Fine, Rail Position: +0.5m Entire Course

 
 Section
 200m
 Last 600m

 Field Times
 0:11.91 (0:11.91)
 0:34.70

Rank	TAB	Horse/Jockey	Barrier	Top Speed [km/h]	Fastest Section		Margin		Distance Travelled [m]
1	1	EAGLEMONT	5	65.9	0:11.13	0:11.91 [1]	1:35.74	0:34.17	
		Ben Thompson		400m	600m	(0:11.91)			
2	10	TITANIUM	3	66.7	0:11.15	0:11.92 [5]	1.24L	0:34.33	-5
		Justin Huxtable		400m	600m	(0:11.92)			
3	5	MENAZZI	6	63.9	0:11.45	0:12.09 [2]	1.89L	0:35.02	+1
		Ryan Maloney		600m	600m	(0:12.09)			
4	14	PICK ZA BEANS	4	66.0	0:11.11	0:12.03 [6]	2.34L	0:34.52	+5
		Samantha Collett		400m	400m	(0:12.03)			
5	9	PHAISTOS	10	64.8	0:11.30	0:12.17 [8]	4.52L	0:34.90	+5
		Casey Waddell		400m	400m	(0:12.17)			
6	2	O'MUDGEE	14	65.8	0:11.13	0:12.18 [9]	4.7L	0:34.55	+0
		Jake Molloy		400m	600m	(0:12.18)			
7	6	MAGIC CONQUEROR	2	64.5	0:11.43	0:12.52 [4]	4.7L	0:35.47	-4
		Angela Jones		600m	400m	(0:12.52)			
8	7	ACROPHOBIC	9	66.3	0:11.12	0:12.18 [10]	4.75L	0:34.43	+0
		Boris Thornton		600m	400m	(0:12.18)			
9	8	ATON OF DELIGHT	13	66.1	0:11.20	0:12.29 [7]	4.8L	0:34.76	+1
		Damien Thornton		400m	400m	(0:12.29)			
10	3	HYDE	8	65.6	0:11.32	0:12.83 [3]	6.22L	0:35.52	+4
		Cejay Graham		600m	600m	(0:12.83)			

Scratched: Flying Joy (#11), Intuition (#4), Sebring Girl (#13)

Report Created: Sat 14 October 2023 17:44 GMT+1 (Note: Timing is based on position data)

[] Ranking at each section and finish .:-..- No data available at this section

NA No data available





## Race 4: THIS IS CROSER BENCHMARK 75 Handicap - 1600m



14 October 2023 - 13:25

Track Rating: Good 4, Weather: Fine, Rail Position: +0.5m Entire Course

Section 200m Last 600m **Field Times** 0:11.91 0:34.70 (0:11.91)

Rai	nk	TAB	Horse/Jockey	Barrier	Top Speed [km/h]	Fastest Section		Margin		Distance Travelled [m]
11	ı	12	SHEZA FIRECRACKER	1	64.0	0:11.35	0:13.03 [11]	9.88L	0:35.96	-6
			Martin Harley		600m	600m	(0:13.03)			

Scratched: Flying Joy (#11), Intuition (#4), Sebring Girl (#13)







Race 5: EVA AIR Class 3 Plate - 1300m

14 October 2023 - 13:59



Track Rating: Good 4, Weather: Fine, Rail Position: +0.5m Entire Course

Section Field		:				Overall 1:17.04 (0:07.93)	1200m 1:09.11 (0:11.05)	1000m 0:58.06 (0:11.50)	800m 0:46.56 (0:11.98)	600m 0:34.58 (0:11.90)	400m 0:22.68 (0:11.12)	Last 600m 0:34.58	
Rank	TAB	Horse/Jockey	Barrier	Top Speed [km/h]	Fastest Section								Distance Travelled [m]
1	4	BLAKMAX	13	66.2	0:07.99	1:17.04 [1]	1:09.05 [2]	0:57.85 [3]	0:46.00 [3]	0:34.08 [5]	0:22.48 [3]	0:34.08	
		Ryan Maloney		400m	Overall	(0:07.99)	(0:11.20)	(0:11.85)	(0:11.92)	(0:11.60)	(0:11.02)		
2	15	MISS TAMBO	11	67.0	0:08.18	1:17.16 [2]	1:08.98 [8]	0:57.54 [8]	0:45.79 [8]	0:33.94 [8]	0:22.34 [7]	0:33.94	+6
		Martin Harley		400m	Overall	(0:08.18)	(0:11.44)	(0:11.75)	(0:11.85)	(0:11.60)	(0:10.96)		
3	11	ARGYLE PINK	15	66.8	0:07.93	1:17.17 [3]	1:09.24 [1]	0:58.19 [1]	0:46.69 [1]	0:34.71 [1]	0:22.81 [1]	0:34.71	+1
		Angela Jones		1200m	Overall	(0:07.93)	(0:11.05)	(0:11.50)	(0:11.98)	(0:11.90)	(0:11.12)		
4	9	ZAHER	14	66.1	0:08.00	1:17.19 [4]	1:09.19 [3]	0:58.03 [2]	0:46.41 [2]	0:34.48 [2]	0:22.67 [2]	0:34.48	+5
		Ben Thompson		1200m	Overall	(0:08.00)	(0:11.16)	(0:11.62)	(0:11.93)	(0:11.81)	(0:11.17)		
5	5	BULLION BOY	1	66.9	0:08.17	1:17.24 [5]	1:09.07 [7]	0:57.54 [9]	0:45.75 [9]	0:33.85 [10]	0:22.18 [11]	0:33.85	-2
		Jaden Lloyd		400m	Overall	(0:08.17)	(0:11.53)	(0:11.79)	(0:11.90)	(0:11.67)	(0:11.06)		
6	14	YES TO EXCESS	20	66.2	0:08.26	1:17.31 [6]	1:09.05 [9]	0:57.78 [7]	0:46.24 [4]	0:34.36 [4]	0:22.66 [5]	0:34.36	+9
		Blake Spriggs		1200m	Overall	(0:08.26)	(0:11.27)	(0:11.54)	(0:11.88)	(0:11.70)	(0:11.05)		
7	17	MOUNT FUJI	7	66.6	0:08.00	1:17.32 [7]	1:09.32 [4]	0:57.96 [4]	0:46.23 [5]	0:34.37 [3]	0:22.68 [4]	0:34.37	+8
		Casey Waddell		400m	Overall	(0:08.00)	(0:11.36)	(0:11.73)	(0:11.86)	(0:11.69)	(0:10.98)		
8	1	BOODUA ROMANCE	2	67.4	0:08.32	1:17.38 [8]	1:09.06 [11]	0:57.54 [10]	0:45.81 [10]	0:33.86 [12]	0:22.23 [12]	0:33.86	+4
		Michael Murphy		400m	Overall	(0:08.32)	(0:11.52)	(0:11.73)	(0:11.95)	(0:11.63)	(0:10.85)		
9	18	UNCLE BUD	4	65.1	0:08.01	1:17.62 [9]	1:09.61 [5]	0:58.24 [5]	0:46.46 [6]	0:34.59 [6]	0:22.88 [6]	0:34.59	+1
		Mark Du Plessis		400m	Overall	(0:08.01)	(0:11.37)	(0:11.78)	(0:11.87)	(0:11.71)	(0:11.20)		
10	3	MICRO	8	66.3	0:08.38	1:17.64 [10]	1:09.26 [12]	0:57.57 [13]	0:45.83 [13]	0:33.96 [13]	0:22.37 [15]	0:33.96	+7
		Les Tilley		400m	Overall	(0:08.38)	(0:11.69)	(0:11.74)	(0:11.87)	(0:11.59)	(0:10.94)		

Scratched: Northern Pride (#7), Jimmy Neutron (#20), Cacofonix (#6), Kibosh (#12), Tojaki (#16)

Report Created: Sat 14 October 2023 17:44 GMT+1 (Note: Timing is based on position data)

[] Ranking at each section and finish .:-..- No data available at this section

NA No data available

SCN Saddle cloth number
DNF Did not finish

DNT Did not track





Race 5: EVA AIR Class 3 Plate - 1300m

14 October 2023 - 13:59

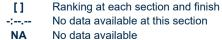


Track Rating: Good 4, Weather: Fine, Rail Position: +0.5m Entire Course

Section Field T						Overall 1:17.04 (0:07.93)	1200m 1:09.11 (0:11.05)	1000m 0:58.06 (0:11.50)	800m 0:46.56 (0:11.98)	600m 0:34.58 (0:11.90)	400m 0:22.68 (0:11.12)	Last 600m 0:34.58	
Rank	TAB	Horse/Jockey	Barrier	Top Speed [km/h]	Fastest Section								Distance Travelled [m]
11	8	PAIENBARA	9	65.9	0:08.28	1:17.64 [11]	1:09.36 [10]	0:57.77 [11]	0:46.03 [12]	0:34.25 [9]	0:22.61 [10]	0:34.25	+5
		Boris Thornton		400m	Overall	(0:08.28)	(0:11.59)	(0:11.74)	(0:11.78)	(0:11.64)	(0:11.09)		
12	19	ASCOT EXPRESS	5	65.3	0:08.08	1:17.68 [12]	1:09.60 [6]	0:58.15 [6]	0:46.37 [7]	0:34.50 [7]	0:22.75 [9]	0:34.50	+7
		Jake Bayliss		400m	Overall	(0:08.08)	(0:11.45)	(0:11.78)	(0:11.87)	(0:11.75)	(0:11.14)		
13	13	SEA RIPPLE	3	67.4	0:08.48	1:17.68 [13]	1:09.20 [14]	0:57.48 [15]	0:45.70 [15]	0:33.96 [15]	0:22.53 [12]	0:33.96	+6
		Damien Thornton		400m	Overall	(0:08.48)	(0:11.72)	(0:11.78)	(0:11.74)	(0:11.43)	(0:10.89)		
14	10	APRIL IN AUGUSTA	16	67.3	0:08.42	1:17.79 [14]	1:09.37 [13]	0:57.75 [12]	0:46.18 [11]	0:34.30 [11]	0:22.86 [8]	0:34.30	+10
		Cejay Graham		600m	Overall	(0:08.42)	(0:11.62)	(0:11.57)	(0:11.88)	(0:11.44)	(0:10.99)		
15	2	JIMMY'S DREAM	6	67.9	0:08.69	1:17.84 [15]	1:09.15 [15]	0:57.70 [14]	0:46.02 [14]	0:34.13 [14]	0:22.64 [14]	0:34.13	+4
		Justin Huxtable		400m	Overall	(0:08.69)	(0:11.45)	(0:11.68)	(0:11.89)	(0:11.49)	(0:10.87)		

Scratched: Northern Pride (#7), Jimmy Neutron (#20), Cacofonix (#6), Kibosh (#12), Tojaki (#16)

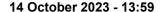








#### Race 5: EVA AIR Class 3 Plate - 1300m





Track Rating: Good 4, Weather: Fine, Rail Position: +0.5m Entire Course

 
 Section
 200m
 Last 600m

 Field Times
 0:11.56 (0:11.56)
 0:34.58

Rank 1 2	15 11	BLAKMAX Ryan Maloney MISS TAMBO Martin Harley	Barrier 13 11	Top Speed [km/h] 66.2 400m 67.0	Fastest Section 0:07.99 Overall	<b>0:11.46 [2]</b> (0:11.46)	Margin 1:17.04	0:34.08	Distance Travelled [m]
	15	Ryan Maloney  MISS TAMBO  Martin Harley		400m	Overall		1:17.04	0:34.08	
2		MISS TAMBO Martin Harley	11			(0.11.46)			
2		Martin Harley	11	67.0		(0.11.10)			
	11	•			0:08.18	0:11.38 [6]	0.71L	0:33.94	+6
	11			400m	Overall	(0:11.38)			
3		ARGYLE PINK	15	66.8	0:07.93	0:11.69 [1]	0.77L	0:34.71	+1
		Angela Jones		1200m	Overall	(0:11.69)			
4	9	ZAHER	14	66.1	0:08.00	0:11.50 [4]	0.89L	0:34.48	+5
		Ben Thompson		1200m	Overall	(0:11.50)			
5	5	BULLION BOY	1	66.9	0:08.17	0:11.12 [13]	1.22L	0:33.85	-2
		Jaden Lloyd		400m	Overall	(0:11.12)			
6	14	YES TO EXCESS	20	66.2	0:08.26	0:11.61 [5]	1.63L	0:34.36	+9
		Blake Spriggs		1200m	Overall	(0:11.61)			
7	17	MOUNT FUJI	7	66.6	0:08.00	0:11.70 [3]	1.65L	0:34.37	+8
		Casey Waddell		400m	Overall	(0:11.70)			
8	1	BOODUA ROMANCE	2	67.4	0:08.32	0:11.38 [9]	2.01L	0:33.86	+4
		Michael Murphy		400m	Overall	(0:11.38)			
9	18	UNCLE BUD	4	65.1	0:08.01	0:11.68 [8]	3.43L	0:34.59	+1
		Mark Du Plessis		400m	Overall	(0:11.68)			
10	3	MICRO	8	66.3	0:08.38	0:11.43 [15]	3.52L	0:33.96	+7
		Les Tilley		400m	Overall	(0:11.43)			

Scratched: Northern Pride (#7), Jimmy Neutron (#20), Cacofonix (#6), Kibosh (#12), Tojaki (#16)

Report Created: Sat 14 October 2023 17:44 GMT+1 (Note: Timing is based on position data)

[] Ranking at each section and finish .:-..- No data available at this section

NA No data available

SCN Saddle cloth number
DNF Did not finish
DNT Did not track



Page 11/22



#### Race 5: EVA AIR Class 3 Plate - 1300m





Track Rating: Good 4, Weather: Fine, Rail Position: +0.5m Entire Course

Sectio Field 1		5				200m 0:11.56 (0:11.56)		Last 600m 0:34.58	
Rank	TAB	B Horse/Jockey	Barrier	Top Speed [km/h]	Fastest Section		Margin		Distance Travelled [m]
11	8	PAIENBARA	9	65.9	0:08.28	0:11.52 [14]	3.54L	0:34.25	+5
		Boris Thornton		400m	Overall	(0:11.52)			
12	19	ASCOT EXPRESS	5	65.3	0:08.08	0:11.61 [11]	3.79L	0:34.50	+7
		Jake Bayliss		400m	Overall	(0:11.61)			
13	13	SEA RIPPLE	3	67.4	0:08.48	0:11.64 [10]	3.8L	0:33.96	+6
		Damien Thornton		400m	Overall	(0:11.64)			
14	10	APRIL IN AUGUSTA	16	67.3	0:08.42	0:11.87 [7]	4.41L	0:34.30	+10
		Cejay Graham		600m	Overall	(0:11.87)			
15	2	JIMMY'S DREAM	6	67.9	0:08.69	0:11.77 [11]	4.75L	0:34.13	+4


Scratched: Northern Pride (#7), Jimmy Neutron (#20), Cacofonix (#6), Kibosh (#12), Tojaki (#16)

400m

Overall

(0:11.77)



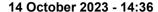


Justin Huxtable





## Race 6: CANADIAN CLUB BENCHMARK 68 Handicap - 1600m





Track Rating: Good 4, Weather: Fine, Rail Position: +0.5m Entire Course

Section Field		5				Overall 1:36.05 (0:13.78)	1400m 1:22.27 (0:11.36)	1200m 1:10.91 (0:12.13)	1000m 0:58.78 (0:12.21)	800m 0:46.57 (0:11.97)	600m 0:34.60 (0:11.65)	400m 0:22.95 (0:11.36)	Last 600m 0:34.60	
Rank	TAB	Horse/Jockey	Barrier	Top Speed [km/h]	Fastest Section									Distance Travelled [m]
1	14	RISING PACIFIC	4	67.0	0:10.93	1:36.05 [1]	1:21.62 [7]	1:10.17 [7]	0:58.22 [7]	0:45.86 [6]	0:33.89 [6]	0:22.52 [6]	0:33.89	
		Damien Thornton		400m	400m	(0:14.43)	(0:11.45)	(0:11.95)	(0:12.36)	(0:11.97)	(0:11.37)	(0:10.93)		
2	21	ESKY	13	67.1	0:11.02	1:36.63 [2]	1:21.98 [10]	1:10.52 [9]	0:58.57 [9]	0:46.19 [8]	0:34.21 [8]	0:22.82 [8]	0:34.21	+2
		Mark Du Plessis		400m	400m	(0:14.65)	(0:11.46)	(0:11.95)	(0:12.38)	(0:11.98)	(0:11.39)	(0:11.02)		
3	10	MY PINS	3	65.6	0:11.23	1:36.70 [3]	1:22.82 [2]	1:11.33 [3]	0:59.14 [5]	0:46.84 [5]	0:34.91 [4]	0:23.37 [4]	0:34.91	-4
		Angela Jones		400m	400m	(0:13.88)	(0:11.49)	(0:12.19)	(0:12.30)	(0:11.93)	(0:11.54)	(0:11.23)		
4	12	SEBRING GIRL	2	65.5	0:11.18	1:36.77 [4]	1:22.51 [6]	1:11.12 [6]	0:59.03 [6]	0:46.54 [7]	0:34.53 [7]	0:22.97 [7]	0:34.53	+0
		Ryan Maloney		1400m	400m	(0:14.26)	(0:11.39)	(0:12.09)	(0:12.49)	(0:12.01)	(0:11.56)	(0:11.18)		
5	19	DESERT MIST	5	64.8	0:11.34	1:36.81 [5]	1:22.78 [3]	1:11.37 [4]	0:59.34 [4]	0:46.96 [4]	0:34.87 [5]	0:23.35 [5]	0:34.87	+2
		Ben Thompson		400m	400m	(0:14.03)	(0:11.41)	(0:12.03)	(0:12.38)	(0:12.09)	(0:11.52)	(0:11.34)		
6	4	FLYING JOY	1	66.0	0:11.10	1:36.93 [6]	1:22.36 [9]	1:10.89 [8]	0:58.88 [8]	0:46.39 [9]	0:34.48 [9]	0:23.00 [9]	0:34.48	-4
		Jake Molloy		400m	400m	(0:14.57)	(0:11.47)	(0:12.01)	(0:12.49)	(0:11.91)	(0:11.48)	(0:11.10)		
7	1	INTUITION	6	66.4	0:11.02	1:36.99 [7]	1:22.43 [8]	1:10.68 [11]	0:58.71 [11]	0:46.32 [10]	0:34.35 [10]	0:22.90 [10]	0:34.35	+2
		Cejay Graham		400m	400m	(0:14.56)	(0:11.75)	(0:11.97)	(0:12.39)	(0:11.97)	(0:11.45)	(0:11.02)		
8	17	MISSION OF LOVE	7	67.4	0:10.96	1:37.06 [8]	1:22.28 [11]	1:10.79 [10]	0:58.85 [10]	0:46.32 [11]	0:34.26 [11]	0:22.97 [11]	0:34.26	+1
		Jaden Lloyd		400m	400m	(0:14.78)	(0:11.49)	(0:11.94)	(0:12.53)	(0:12.06)	(0:11.29)	(0:10.96)		
9	15	TAIRUA	21	65.4	0:11.19	1:37.26 [9]	1:23.15 [4]	1:11.96 [2]	0:59.93 [2]	0:47.67 [3]	0:35.54 [3]	0:23.94 [3]	0:35.54	+2
		Jake Bayliss		1400m	1400m	(0:14.11)	(0:11.19)	(0:12.03)	(0:12.26)	(0:12.13)	(0:11.60)	(0:11.55)		
10	2	BETTER NOT BITTER	12	65.4	0:11.36	1:37.43 [10]	1:23.65 [1]	1:12.29 [1]	1:00.16 [1]	0:47.87 [2]	0:35.98 [1]	0:24.33 [1]	0:35.98	-2
		Sean Cormack		Overall	1400m	(0:13.78)	(0:11.36)	(0:12.13)	(0:12.29)	(0:11.89)	(0:11.65)	(0:11.68)		

Scratched: Oakfield Prince (#7), Big Ticket Boy (#23), Tenzing (#13), Evocator (#3), Dorset Coast (#5), Dickensian (#9), Very Intoxicating (#16), Nitroglycerine (#22), Semaphore Girl (#8), Rose Of Duporth (#1

Report Created: Sat 14 October 2023 17:44 GMT+1 (Note: Timing is based on position data)

[] Ranking at each section and finish .:-..- No data available at this section

NA No data available

SCN Saddle cloth number
DNF Did not finish

DNF Did not finishDNT Did not track





## Race 6: CANADIAN CLUB BENCHMARK 68 Handicap - 1600m



14 October 2023 - 14:36

Track Rating: Good 4, Weather: Fine, Rail Position: +0.5m Entire Course

Section Field		S				Overall 1:36.05 (0:13.78)	1400m 1:22.27 (0:11.36)	1200m 1:10.91 (0:12.13)	1000m 0:58.78 (0:12.21)	800m 0:46.57 (0:11.97)	600m 0:34.60 (0:11.65)	400m 0:22.95 (0:11.36)	Last 600m 0:34.60	
Rank	TAE	B Horse/Jockey	Barrier	Top Speed [km/h]	Fastest Section									Distance Travelled [m]
11	6	ELIZANO	20	65.2	0:11.39	1:38.61 [11]	1:24.37 [5]	1:12.98 [5]	1:01.24 [3]	0:49.13 [1]	0:37.05 [2]	0:25.31 [2]	0:37.05	+3
		Les Tilley		1400m	1400m	(0:14.24)	(0:11.39)	(0:11.74)	(0:12.11)	(0:12.08)	(0:11.74)	(0:12.00)		

Scratched: Oakfield Prince (#7), Big Ticket Boy (#23), Tenzing (#13), Evocator (#3), Dorset Coast (#5), Dickensian (#9), Very Intoxicating (#16), Nitroglycerine (#22), Semaphore Girl (#8), Rose Of Duporth (#1





Ranking at each section and finish No data available at this section No data available SCN DNF

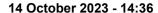
Saddle cloth number Did not finish

DNF Did not finishDNT Did not track





## Race 6: CANADIAN CLUB BENCHMARK 68 Handicap - 1600m





Track Rating: Good 4, Weather: Fine, Rail Position: +0.5m Entire Course

Section	200m	Last 600m
Field Times	0:11.59	0:34.60
	(0:11.59)	

						(0.11.55)			
Rank	TAB	Horse/Jockey	Barrier	Top Speed [km/h]	Fastest Section		Margin		Distance Travelled [m]
1	14	RISING PACIFIC	4	67.0	0:10.93	0:11.59 [1]	1:36.05	0:33.89	
		Damien Thornton		400m	400m	(0:11.59)			
2	21	ESKY	13	67.1	0:11.02	0:11.80 [5]	3.41L	0:34.21	+2
		Mark Du Plessis		400m	400m	(0:11.80)			
3	10	MY PINS	3	65.6	0:11.23	0:12.14 [2]	3.84L	0:34.91	-4
		Angela Jones		400m	400m	(0:12.14)			
4	12	SEBRING GIRL	2	65.5	0:11.18	0:11.79 [7]	4.23L	0:34.53	+0
		Ryan Maloney		1400m	400m	(0:11.79)			
5	19	DESERT MIST	5	64.8	0:11.34	0:12.01 [4]	4.5L	0:34.87	+2
		Ben Thompson		400m	400m	(0:12.01)			
6	4	FLYING JOY	1	66.0	0:11.10	0:11.90 [8]	5.17L	0:34.48	-4
		Jake Molloy		400m	400m	(0:11.90)			
7	1	INTUITION	6	66.4	0:11.02	0:11.88 [10]	5.54L	0:34.35	+2
		Cejay Graham		400m	400m	(0:11.88)			
8	17	MISSION OF LOVE	7	67.4	0:10.96	0:12.01 [9]	5.94L	0:34.26	+1
		Jaden Lloyd		400m	400m	(0:12.01)			
9	15	TAIRUA	21	65.4	0:11.19	0:12.39 [6]	7.12L	0:35.54	+2
		Jake Bayliss		1400m	1400m	(0:12.39)			
10	2	BETTER NOT BITTER	12	65.4	0:11.36	0:12.65 [3]	8.15L	0:35.98	-2
		Sean Cormack		Overall	1400m	(0:12.65)			

Scratched: Oakfield Prince (#7), Big Ticket Boy (#23), Tenzing (#13), Evocator (#3), Dorset Coast (#5), Dickensian (#9), Very Intoxicating (#16), Nitroglycerine (#22), Semaphore Girl (#8), Rose Of Duporth (#1

Report Created: Sat 14 October 2023 17:44 GMT+1 (Note: Timing is based on position data)

[] Ranking at each section and finish
.-.-- No data available at this section

NA No data available

SCN Saddle cloth number
DNF Did not finish
DNT Did not track



Page 15/22



## Race 6: CANADIAN CLUB BENCHMARK 68 Handicap - 1600m

BRISBANE RACING CLUB

14 October 2023 - 14:36

Track Rating: Good 4, Weather: Fine, Rail Position: +0.5m Entire Course

Section 200m
Field Times 0:11.59 0:34.60

Rank TAB Horse/Jockey Barrier Top Speed [km/h] Fastest Margin Distance Travelled [m]

			[km/h]	Section				7	Travelled [m]
11 6	ELIZANO	20	65.2	0:11.39	0:13.31 [11]	15.06L	C	0:37.05	+3
	Les Tillev		1400m	1400m	(0:13.31)				

Scratched: Oakfield Prince (#7), Big Ticket Boy (#23), Tenzing (#13), Evocator (#3), Dorset Coast (#5), Dickensian (#9), Very Intoxicating (#16), Nitroglycerine (#22), Semaphore Girl (#8), Rose Of Duporth (#1

Report Created: Sat 14 October 2023 17:44 GMT+1 (Note: Timing is based on position data)

[] Ranking at each section and finish:---- No data available at this sectionNA No data available

SCN Saddle cloth number
DNF Did not finish
DNT Did not track



Page 16/22



Race 7: XXXX Class 3 Plate - 1000m

14 October 2023 - 15:24



Track Rating: Good 4, Weather: Fine, Rail Position: +0.5m Entire Course

Sectio Field T		5				Overall 0:56.63 (0:12.83)	800m 0:43.80 (0:10.26)	600m 0:33.54 (0:10.86)	400m 0:22.68 (0:10.82)	200m 0:11.86 (0:11.86)		Last 600m 0:33.54	
Rank	TAB	B Horse/Jockey	Barrier	Top Speed [km/h]	Fastest Section						Margin		Distance Travelled [m]
1	6	STEADY READY	1	70.8	0:10.48	0:56.63 [1]	0:43.80 [1]	0:33.32 [3]	0:22.45 [3]	0:11.75 [2]	0:56.63	0:33.32	
		Angela Jones		Overall	800m	(0:12.83)	(0:10.48)	(0:10.87)	(0:10.70)	(0:11.75)			
2	11	LIQUOR	8	72.1	0:10.25	0:56.76 [2]	0:43.92 [2]	0:33.67 [1]	0:22.81 [1]	0:11.99 [1]	0.78L	0:33.67	+2
		Cejay Graham		800m	800m	(0:12.84)	(0:10.25)	(0:10.86)	(0:10.82)	(0:11.99)			
3	2	DEVASTATING	5	71.3	0:10.31	0:56.99 [3]	0:43.78 [6]	0:33.47 [6]	0:22.65 [6]	0:11.89 [4]	2.11L	0:33.47	+4
		Ryan Maloney		Overall	800m	(0:13.21)	(0:10.31)	(0:10.82)	(0:10.76)	(0:11.89)			
4	9	CASROCK	6	71.2	0:10.35	0:57.12 [4]	0:43.75 [7]	0:33.40 [7]	0:22.50 [7]	0:11.73 [7]	2.9L	0:33.40	+4
		Samantha Collett		800m	800m	(0:13.37)	(0:10.35)	(0:10.90)	(0:10.77)	(0:11.73)			
5	3	EXTRA FLASH	3	72.0	0:10.28	0:57.24 [5]	0:44.03 [5]	0:33.75 [4]	0:22.95 [5]	0:11.98 [6]	3.6L	0:33.75	-1
		Ronald Simpson		Overall	800m	(0:13.21)	(0:10.28)	(0:10.80)	(0:10.97)	(0:11.98)			
6	4	MR GALAZI	2	71.5	0:10.35	0:57.25 [6]	0:44.36 [3]	0:34.01 [2]	0:23.16 [2]	0:12.23 [3]	3.65L	0:34.01	+4
		Boris Thornton		Overall	800m	(0:12.89)	(0:10.35)	(0:10.85)	(0:10.93)	(0:12.23)			
7	7	THE FACE	7	71.7	0:10.33	0:57.39 [7]	0:44.23 [4]	0:33.90 [5]	0:23.12 [4]	0:12.21 [5]	4.5L	0:33.90	+6
		Justin Huxtable		Overall	800m	(0:13.16)	(0:10.33)	(0:10.78)	(0:10.91)	(0:12.21)			

Scratched: Sir Carter (#13), Boodua Romance (#1), Party For Two (#12), Compassionate (#10), Pacific Vampire (#5), Zoumeteor (#8)



[] Ranking at each section and finish .:-..- No data available at this section

NA

No data available at this sect No data available





## Race 8: SKY RACING OPEN Handicap - 1000m

14 October 2023 - 16:02



Track Rating: Good 4, Weather: Fine, Rail Position: +0.5m Entire Course

Section Field						Overall 0:56.83 (0:13.06)	800m 0:43.77 (0:10.56)	600m 0:33.21 (0:10.84)	400m 0:22.37 (0:10.75)	200m 0:11.62 (0:11.62)		Last 600m 0:33.21	
Rank	TAB	Horse/Jockey	Barrier	Top Speed [km/h]	Fastest Section						Margin		Distance Travelled [m]
1	3	OSAMU	11	69.8	0:10.56	0:56.83 [1]	0:43.77 [1]	0:33.21 [1]	0:22.37 [1]	0:11.62 [1]	0:56.83	0:33.21	
		Cejay Graham		800m	800m	(0:13.06)	(0:10.56)	(0:10.84)	(0:10.75)	(0:11.62)			
2	1	ZOUSHACK	5	70.4	0:10.49	0:56.90 [2]	0:43.21 [8]	0:32.72 [6]	0:21.90 [6]	0:11.27 [4]	0.43L	0:32.72	+3
		Blake Spriggs		800m	800m	(0:13.69)	(0:10.49)	(0:10.82)	(0:10.63)	(0:11.27)			
3	11	NASHIRA	7	69.7	0:10.50	0:57.01 [3]	0:43.31 [9]	0:32.47 [10]	0:21.66 [11]	0:11.16 [8]	1.1L	0:32.47	+9
		Ben Thompson		400m	400m	(0:13.70)	(0:10.84)	(0:10.81)	(0:10.50)	(0:11.16)			
4	2	CIFRADO	10	70.9	0:10.44	0:57.11 [4]	0:43.00 [11]	0:32.56 [11]	0:21.92 [9]	0:11.25 [9]	1.65L	0:32.56	+2
		Damien Thornton		800m	800m	(0:14.11)	(0:10.44)	(0:10.64)	(0:10.67)	(0:11.25)			
5	10	HAKKAI MARU	1	69.7	0:10.65	0:57.16 [5]	0:43.83 [3]	0:33.13 [5]	0:22.25 [4]	0:11.60 [3]	1.98L	0:33.13	-1
		Jake Bayliss		Overall	400m	(0:13.33)	(0:10.70)	(0:10.88)	(0:10.65)	(0:11.60)			
6	13	LIME SODA	12	69.7	0:10.50	0:57.34 [6]	0:44.05 [2]	0:33.55 [2]	0:22.74 [2]	0:11.78 [2]	3L	0:33.55	+2
		Angela Jones		800m	800m	(0:13.29)	(0:10.50)	(0:10.81)	(0:10.96)	(0:11.78)			
7	6	EASY SINGLE	13	69.5	0:10.59	0:57.43 [7]	0:44.07 [4]	0:33.48 [3]	0:22.58 [3]	0:11.78 [5]	3.55L	0:33.48	+10
		Taylor Marshall		800m	800m	(0:13.36)	(0:10.59)	(0:10.90)	(0:10.80)	(0:11.78)			
8	5	KINGSTON'S HERE	3	69.3	0:10.67	0:57.43 [8]	0:43.86 [6]	0:33.19 [7]	0:22.42 [7]	0:11.71 [6]	3.57L	0:33.19	+1
		Martin Harley		400m	800m	(0:13.57)	(0:10.67)	(0:10.77)	(0:10.71)	(0:11.71)			
9	7	YOU'LL BE MIST	9	70.2	0:10.58	0:57.52 [9]	0:43.70 [10]	0:33.12 [8]	0:22.40 [8]	0:11.70 [7]	4.09L	0:33.12	+5
		Jaden Lloyd		800m	800m	(0:13.82)	(0:10.58)	(0:10.72)	(0:10.70)	(0:11.70)			
10	12	GENZAI THE WOLF	4	69.6	0:10.64	0:57.59 [10]	0:44.22 [5]	0:33.58 [4]	0:22.68 [5]	0:11.71 [10]	4.52L	0:33.58	+5
		Samantha Collett		800m	800m	(0:13.37)	(0:10.64)	(0:10.90)	(0:10.97)	(0:11.71)			

Scratched: Maximum Output (#8), Sir Warwick (#4)

Report Created: Sat 14 October 2023 17:44 GMT+1 (Note: Timing is based on position data)

[] Ranking at each section and finish .:-..- No data available at this section

No data available at triis

NA





## Race 8: SKY RACING OPEN Handicap - 1000m

14 October 2023 - 16:02



Track Rating: Good 4, Weather: Fine, Rail Position: +0.5m Entire Course

	ction Id Ti	n imes					Overall 0:56.83 (0:13.06)	800m 0:43.77 (0:10.56)	600m 0:33.21 (0:10.84)	400m 0:22.37 (0:10.75)	200m 0:11.62 (0:11.62)		Last 600m 0:33.21	
Ra	nk	TAB	Horse/Jockey	Barrier	Top Speed [km/h]	Fastest Section						Margin		Distance Travelled [m]
1	1	9	DITMAS	6	68.3	0:10.80	1:01.02 [11]	0:47.35 [7]	0:36.55 [9]	0:25.68 [10]	0:14.06 [11]	24.7L	0:36.55	+3
			Mark Du Plessis		800m	800m	(0:13.67)	(0:10.80)	(0:10.87)	(0:11.62)	(0:14.06)			

Scratched: Maximum Output (#8), Sir Warwick (#4)

Report Created: Sat 14 October 2023 17:44 GMT+1 (Note: Timing is based on position data)

[] Ranking at each section and finish:---- No data available at this sectionNA No data available





## Race 9: DRINKWISE Class 6 Plate - 1200m





Track Rating: Good 3, Weather: Fine, Rail Position: +0.5m Entire Course

Section Field		5				Overall 1:09.74 (0:13.42)	1000m 0:56.32 (0:11.18)	800m 0:45.14 (0:11.06)	600m 0:34.08 (0:11.33)	400m 0:22.75 (0:11.09)	200m 0:11.66 (0:11.66)		Last 600m 0:34.08	
Rank	TAB	B Horse/Jockey	Barrier	Top Speed [km/h]	Fastest Section							Margin		Distance Travelled [m]
1	6	EKATERINA	1	67.0	0:10.93	1:09.74 [1]	0:55.85 [6]	0:44.49 [6]	0:33.56 [6]	0:22.42 [6]	0:11.48 [6]	1:09.74	0:33.56	
		Martin Harley		800m	800m	(0:13.89)	(0:11.36)	(0:10.93)	(0:11.14)	(0:10.94)	(0:11.48)			
2	7	DESTINATION	9	67.3	0:10.86	1:09.77 [2]	0:55.91 [5]	0:44.61 [5]	0:33.59 [5]	0:22.55 [5]	0:11.69 [1]	0.16L	0:33.59	+2
		Justin Huxtable		800m	400m	(0:13.86)	(0:11.30)	(0:11.02)	(0:11.04)	(0:10.86)	(0:11.69)			
3	12	MY SNOW QUEEN	8	66.5	0:11.07	1:10.10 [3]	0:56.68 [1]	0:45.33 [2]	0:34.26 [3]	0:22.97 [3]	0:11.89 [5]	2.1L	0:34.26	-2
		Jaden Lloyd		800m	800m	(0:13.42)	(0:11.35)	(0:11.07)	(0:11.29)	(0:11.08)	(0:11.89)			
4	9	NATIONAL CHOICE	6	67.9	0:10.85	1:10.15 [4]	0:56.11 [7]	0:44.73 [8]	0:33.69 [8]	0:22.63 [8]	0:11.78 [7]	2.43L	0:33.69	+4
		Mark Du Plessis		400m	400m	(0:14.04)	(0:11.38)	(0:11.04)	(0:11.06)	(0:10.85)	(0:11.78)			
5	10	GLORIOUS RUBY	2	66.8	0:11.01	1:10.30 [5]	0:56.62 [3]	0:45.33 [4]	0:34.20 [4]	0:23.12 [4]	0:12.11 [3]	3.33L	0:34.20	-1
		Andrew Mallyon		400m	400m	(0:13.68)	(0:11.29)	(0:11.13)	(0:11.08)	(0:11.01)	(0:12.11)			
6	2	SIR WARWICK	5	66.8	0:11.00	1:10.34 [6]	0:56.29 [8]	0:44.99 [7]	0:33.99 [7]	0:22.95 [7]	0:11.94 [8]	3.55L	0:33.99	-3
		Les Tilley		800m	800m	(0:14.05)	(0:11.30)	(0:11.00)	(0:11.04)	(0:11.01)	(0:11.94)			
7	4	IRING	7	68.7	0:10.79	1:10.38 [7]	0:56.14 [9]	0:44.74 [9]	0:33.79 [9]	0:22.61 [9]	0:11.82 [9]	3.76L	0:33.79	+6
		Sean Cormack		400m	400m	(0:14.24)	(0:11.40)	(0:10.95)	(0:11.18)	(0:10.79)	(0:11.82)			
8	5	ZUMA CALIFORNIA	3	67.7	0:10.97	1:10.42 [8]	0:56.71 [4]	0:45.57 [3]	0:34.60 [2]	0:23.43 [1]	0:12.23 [2]	4.03L	0:34.60	+0
		Angela Jones		1000m	800m	(0:13.71)	(0:11.14)	(0:10.97)	(0:11.17)	(0:11.20)	(0:12.23)			
9	11	KIR ROYALE	10	68.6	0:11.04	1:10.96 [9]	0:57.40 [2]	0:46.36 [1]	0:35.30 [1]	0:23.95 [2]	0:12.76 [4]	7.17L	0:35.30	+5
		Damien Thornton		1000m	1000m	(0:13.56)	(0:11.04)	(0:11.06)	(0:11.35)	(0:11.19)	(0:12.76)			
10	14	TWICE AS SPECIAL	12	67.9	0:10.97	1:10.98 [10]	0:56.63 [10]	0:45.27 [10]	0:34.30 [10]	0:23.18 [10]	0:12.11 [10]	7.31L	0:34.30	+3
		Samantha Collett		800m	800m	(0:14.35)	(0:11.36)	(0:10.97)	(0:11.12)	(0:11.07)	(0:12.11)			

Scratched: Beaux Rumble (#3), Nashira (#8), Kingston's Here (#1), Tranquil Bay (#13)

Report Created: Sat 14 October 2023 17:44 GMT+1 (Note: Timing is based on position data)

[] Ranking at each section and finish .:-..- No data available at this section

NA No data available

SCN Saddle cloth number
DNF Did not finish

DNF Did not finishDNT Did not track



Page 20/22



# Race 10: ROAD TO MAGIC MILLIONS ON SALE NOW BENCHMARK 80 Handicap - 1400m

14 October 2023 - 17:23



Track Rating: Good 3, Weather: Fine, Rail Position: +0.5m Entire Course

Secti Field	on Times	5				Overall 1:22.84 (0:13.52)	1200m 1:09.32 (0:11.34)	1000m 0:57.98 (0:11.56)	800m 0:46.42 (0:11.41)	600m 0:35.01 (0:11.25)	400m 0:23.76 (0:11.46)	Last 600m 0:35.01	
Rank	TAE	B Horse/Jockey	Barrier	Top Speed [km/h]	Fastest Section								Distance Travelled [m]
1	10	DARK HARMONY	7	66.0	0:11.25	1:22.84 [1]	1:09.32 [1]	0:57.98 [1]	0:46.42 [1]	0:35.01 [1]	0:23.76 [1]	0:35.01	
		Mark Du Plessis		Overall	600m	(0:13.52)	(0:11.34)	(0:11.56)	(0:11.41)	(0:11.25)	(0:11.46)		
2	8	OUR MAGNUS	1	67.2	0:11.01	1:22.86 [2]	1:08.71 [6]	0:57.59 [6]	0:45.93 [6]	0:34.44 [6]	0:23.43 [4]	0:34.44	+9
		Gary Geran		1200m	600m	(0:14.15)	(0:11.12)	(0:11.66)	(0:11.49)	(0:11.01)	(0:11.20)		
3	1	ROUSSEAU	2	67.5	0:10.99	1:23.04 [3]	1:08.51 [11]	0:57.38 [10]	0:45.56 [10]	0:34.15 [9]	0:23.16 [8]	0:34.15	+1
		Cejay Graham		400m	600m	(0:14.53)	(0:11.13)	(0:11.82)	(0:11.41)	(0:10.99)	(0:11.08)		
4	3	HEAD OF STATE	5	66.7	0:10.88	1:23.08 [4]	1:08.76 [8]	0:57.38 [11]	0:45.57 [11]	0:34.03 [10]	0:23.15 [9]	0:34.03	+5
		Jake Molloy		600m	600m	(0:14.32)	(0:11.38)	(0:11.81)	(0:11.54)	(0:10.88)	(0:11.12)		
5	14	KUDU	3	67.0	0:11.06	1:23.16 [5]	1:09.35 [3]	0:58.07 [3]	0:46.42 [3]	0:34.94 [4]	0:23.88 [2]	0:34.94	+4
		Angela Jones		600m	600m	(0:13.81)	(0:11.28)	(0:11.65)	(0:11.48)	(0:11.06)	(0:11.31)		
6	13	AQUA ALTA	11	66.0	0:11.34	1:23.41 [6]	1:09.80 [2]	0:58.46 [2]	0:46.93 [2]	0:35.43 [2]	0:24.01 [3]	0:35.43	+8
		Samantha Collett		Overall	1200m	(0:13.61)	(0:11.34)	(0:11.53)	(0:11.50)	(0:11.42)	(0:11.47)		
7	11	SWAMP NATION	6	64.8	0:11.32	1:23.77 [7]	1:09.87 [4]	0:58.55 [5]	0:46.91 [5]	0:35.38 [5]	0:24.05 [6]	0:35.38	+4
		Taylor Marshall		Overall	1200m	(0:13.90)	(0:11.32)	(0:11.64)	(0:11.53)	(0:11.33)	(0:11.55)		
8	2	SIR ROCKET	8	67.0	0:11.10	1:23.97 [8]	1:09.86 [5]	0:58.76 [4]	0:47.15 [4]	0:35.87 [3]	0:24.48 [5]	0:35.87	+10
		Ronald Simpson		1200m	1200m	(0:14.11)	(0:11.10)	(0:11.61)	(0:11.28)	(0:11.39)	(0:11.65)		
9	12	VETTA VELOCITA	9	66.0	0:11.14	1:24.09 [9]	1:09.66 [10]	0:58.52 [8]	0:46.95 [9]	0:35.50 [8]	0:24.24 [7]	0:35.50	+8
		Jake Bayliss		1200m	1200m	(0:14.43)	(0:11.14)	(0:11.57)	(0:11.45)	(0:11.26)	(0:11.50)		
10	5	MIYAKE	10	65.4	0:11.17	1:25.54 [10]	1:11.13 [9]	0:59.96 [9]	0:48.40 [8]	0:37.01 [7]	0:25.52 [10]	0:37.01	+7
		Casey Waddell		1200m	1200m	(0:14.41)	(0:11.17)	(0:11.56)	(0:11.39)	(0:11.49)	(0:11.99)		

Did Not Finish: Arnaqueur (#6)

Scratched: O'mudgee (#4), Lord Markel (#7), Secret Tales (#9)

Report Created: Sat 14 October 2023 17:44 GMT+1 (Note: Timing is based on position data)

[] Ranking at each section and finish .:-..- No data available at this section

NA No data available

SCN Saddle cloth number

DNF Did not finish
DNT Did not track



Page 21/22



# Race 10: ROAD TO MAGIC MILLIONS ON SALE NOW BENCHMARK 80 Handicap - 1400m

14 October 2023 - 17:23



Track Rating: Good 3, Weather: Fine, Rail Position: +0.5m Entire Course

 
 Section
 200m
 Last 600m

 Field Times
 0:12.30 (0:12.30)
 0:35.01

Rank	TAB	Horse/Jockey	Barrier	Top Speed [km/h]	Fastest Section		Margin		Distance Travelled [m]
1	10	DARK HARMONY	7	66.0	0:11.25	0:12.30 [1]	1:22.84	0:38	.01
		Mark Du Plessis		Overall	600m	(0:12.30)			
2	8	OUR MAGNUS	1	67.2	0:11.01	0:12.23 [3]	0.09L	0:34	.44 +9
		Gary Geran		1200m	600m	(0:12.23)			
3	1	ROUSSEAU	2	67.5	0:10.99	0:12.08 [5]	1.14L	0:34	.15 +1
		Cejay Graham		400m	600m	(0:12.08)			
4	3	HEAD OF STATE	5	66.7	0:10.88	0:12.03 [6]	1.41L	0:34	.03 +5
		Jake Molloy		600m	600m	(0:12.03)			
5	14	KUDU	3	67.0	0:11.06	0:12.57 [2]	1.89L	0:34	.94 +4
		Angela Jones		600m	600m	(0:12.57)			
6	13	AQUA ALTA	11	66.0	0:11.34	0:12.54 [4]	3.31L	0:38	.43 +8
		Samantha Collett		Overall	1200m	(0:12.54)			
7	11	SWAMP NATION	6	64.8	0:11.32	0:12.50 [8]	5.47L	0:38	.38 +4
		Taylor Marshall		Overall	1200m	(0:12.50)			
8	2	SIR ROCKET	8	67.0	0:11.10	0:12.83 [7]	6.63L	0:38	.87 +10
		Ronald Simpson		1200m	1200m	(0:12.83)			
9	12	VETTA VELOCITA	9	66.0	0:11.14	0:12.74 [9]	7.32L	0:38	.50 +8
		Jake Bayliss		1200m	1200m	(0:12.74)			
10	5	MIYAKE	10	65.4	0:11.17	0:13.53 [10]	15.84L	0:37	.01 +7
		Casey Waddell		1200m	1200m	(0:13.53)			

Did Not Finish: Arnaqueur (#6)

NA

Scratched: O'mudgee (#4), Lord Markel (#7), Secret Tales (#9)

Report Created: Sat 14 October 2023 17:44 GMT+1 (Note: Timing is based on position data)

[] Ranking at each section and finish .:-..- No data available at this section

No data available

SCN Saddle cloth number
DNF Did not finish
DNT Did not track



Page 22/22