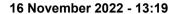


Race 1: SKY RACING Maiden Plate - 1650m





Track Rating: Good 4, Weather: Fine, Rail Position: +7.5m Entire Course

Section Field		;				Overall 1:39.95 (0:17.05)	1400m 1:22.90 (0:11.30)	1200m 1:11.60 (0:11.54)	1000m 1:00.06 (0:12.29)	800m 0:47.77 (0:12.48)	600m 0:35.29 (0:11.94)	400m 0:23.35 (0:11.30)	Last 600m 0:35.29	
Rank	TAB	B Horse/Jockey	Barrier	Top Speed [km/h]	Fastest Section									Distance Travelled [m]
1	10	DUBAI DEE Stephanie Thornton	4	65.6 Overall	0:11.30 1400m	1:39.95 [1] (0:17.05)	1:22.90 [1] (0:11.30)	1:11.60 [1] (0:11.54)	1:00.06 [1] (0:12.29)	0:47.77 [1] (0:12.48)	0:35.29 [1] (0:11.94)	0:23.35 [1] (0:11.30)	0:35.29	
2	6	TIRITIRI Samantha Collett	1	65.9 400m	0:11.25 400m	1:40.14 [2] (0:17.18)	1:22.96 [2] (0:11.42)	1:11.54 [4] (0:11.58)	0:59.96 [3] (0:12.36)	0:47.60 [3] (0:12.44)	0:35.16 [4] (0:11.85)	0:23.31 [3] (0:11.25)	0:35.16	+1
3	1	ENUNCIATION Kyle Wilson-Taylor	6	67.1 1400m	0:11.21 1400m	1:40.20 [3] (0:17.28)	1:22.92 [4] (0:11.21)	1:11.71 [3] (0:11.59)	1:00.12 [2] (0:12.36)	0:47.76 [2] (0:12.37)	0:35.39 [2] (0:11.98)	0:23.41 [2] (0:11.31)	0:35.39	+5
4	4	PARALLEL Jim Byrne	13	66.3 400m	0:11.15 400m	1:40.21 [4] (0:17.57)	1:22.64 [7] (0:11.34)	1:11.30 [5] (0:11.62)	0:59.68 [6] (0:12.36)	0:47.32 [6] (0:12.37)	0:34.95 [6] (0:11.82)	0:23.13 [6] (0:11.15)	0:34.95	+5
5	11	VAN NUYS Jaden Lloyd	18	65.1 400m	0:11.19 400m	1:40.25 [5] (0:17.90)	1:22.35 [11] (0:11.53)	1:10.82 [11] (0:11.63)	0:59.19 [11] (0:12.30)	0:46.89 [11] (0:12.29)	0:34.60 [12] (0:11.82)	0:22.78 [10] (0:11.19)	0:34.60	+1
6	15	EUREKA'S VICTORY Georgina Cartwright	9	66.4 400m	0:11.11 400m	1:40.42 [6] (0:17.68)	1:22.74 [9] (0:11.45)	1:11.29 [8] (0:11.66)	0:59.63 [9] (0:12.39)	0:47.24 [8] (0:12.41)	0:34.83 [10] (0:11.82)	0:23.01 [8] (0:11.11)	0:34.83	+5
7	14	IL TORO D'ORO Larry Cassidy	3	65.5 1400m	0:11.24 1400m	1:40.47 [7] (0:17.24)	1:23.23 [3] (0:11.24)	1:11.99 [2] (0:11.76)	1:00.23 [4] (0:12.36)	0:47.87 [4] (0:12.39)	0:35.48 [3] (0:11.91)	0:23.57 [4] (0:11.38)	0:35.48	+4
8	2	GERARDJOSEPH James Orman	11	66.4 400m	0:11.19 400m	1:40.51 [8] (0:17.65)	1:22.86 [8] (0:11.51)	1:11.35 [9] (0:11.59)	0:59.76 [8] (0:12.44)	0:47.32 [9] (0:12.32)	0:35.00 [8] (0:12.00)	0:23.00 [9] (0:11.19)	0:35.00	+12
9	13	STAR OF COUTEAU Matthew Powell	7	65.7 400m	0:11.40 1400m	1:40.76 [9] (0:17.55)	1:23.21 [6] (0:11.40)	1:11.81 [6] (0:11.56)	1:00.25 [5] (0:12.33)	0:47.92 [5] (0:12.36)	0:35.56 [5] (0:11.93)	0:23.63 [5] (0:11.45)	0:35.56	+7
10	17	DEEPTRIX Mark Du Plessis	2	64.2 400m	0:11.58 400m	1:40.77 [10] (0:17.41)	1:23.36 [5] (0:11.61)	1:11.75 [7] (0:11.70)	1:00.05 [7] (0:12.37)	0:47.68 [7] (0:12.28)	0:35.40 [7] (0:11.89)	0:23.51 [7] (0:11.58)	0:35.40	+4

Scratched: Nirvana Ninja (#3), Singer Sargent (#5), Damiani (#8), Classique Gal (#12), Loveulikealovesong (#16), I Prefer Minties (#18)

Report Created: Wed 16 November 2022 18:36 GM (Note: Timing is based on position data)

[] Ranking at each section and finish .:-..- No data available at this section

NA No data available

SCN Saddle cloth number
DNF Did not finish

DNT Did not track



Section	Overall	1400m	1200m	1000m	800m	600m	400m	Last 600m
Field Times	1:39.95	1:22.90	1:11.60	1:00.06	0:47.77	0:35.29	0:23.35	0:35.29
	(0:17.05)	(0:11.30)	(0:11.54)	(0:12.29)	(0.12.48)	(0.11.94)	(0.11.30)	

Report Created: Wed 16 November 2022 18:36 GM (Note: Timing is based on position data)

[] -:--.--NA Ranking at each section and finish No data available at this section No data available SCN

Saddle cloth number

DNF Die **DNT** Die **DNT**

Did not finish Did not track





Race 1: SKY RACING Maiden Plate - 1650m

16 November 2022 - 13:19



Track Rating: Good 4, Weather: Fine, Rail Position: +7.5m Entire Course

	Section Field Times Park TAB Horse/Jockey Barrier Top Speed Fastest					Overall 1:39.95 (0:17.05)	1400m 1:22.90 (0:11.30)	1200m 1:11.60 (0:11.54)	1000m 1:00.06 (0:12.29)	800m 0:47.77 (0:12.48)	600m 0:35.29 (0:11.94)	400m 0:23.35 (0:11.30)	Last 600m 0:35.29	
Rank	TAE	3 Horse/Jockey	Barrier	Top Speed [km/h]	Fastest Section									Distance Travelled [m]
11	7	BANTAMWEIGHT Robbie Fradd	8	65.4 1200m	0:11.48 1400m	1:41.34 [11] (0:18.19)	1:23.15 [12] (0:11.48)	1:11.67 [12] (0:11.51)	1:00.16 [12] (0:12.30)	0:47.86 [12] (0:12.21)	0:35.65 [11] (0:11.92)	0:23.73 [12] (0:11.64)	0:35.65	+9
12	9	DOUBLE OH SEVEN Ben Thompson	15	64.8 1400m	0:11.59 1200m	1:41.43 [12] (0:17.77)	1:23.66 [10] (0:11.61)	1:12.05 [10] (0:11.59)	1:00.46 [10] (0:12.28)	0:48.18 [10] (0:12.23)	0:35.95 [9] (0:12.03)	0:23.92 [11] (0:11.66)	0:35.95	+14

Scratched: Nirvana Ninja (#3), Singer Sargent (#5), Damiani (#8), Classique Gal (#12), Loveulikealovesong (#16), I Prefer Minties (#18)



NA





Race 1: SKY RACING Maiden Plate - 1650m



BRISBANE RACING CLUB

16 November 2022 - 13:19

Track Rating: Good 4, Weather: Fine, Rail Position: +7.5m Entire Course

Secti Field	on Times	5				200m 0:12.05 (0:12.05)		Last 600 0:35.2	
Rank	TAE	B Horse/Jockey	Barrier	Top Speed [km/h]	Fastest Section		Margin		Distance Travelled [m]
1	10	DUBAI DEE Stephanie Thornton	4	65.6 Overall	0:11.30 1400m	0:12.05 [1] (0:12.05)	1:39.95	0:35.2	9
2	6	TIRITIRI Samantha Collett	1	65.9 400m	0:11.25 400m	0:12.06 [3] (0:12.06)	1.12L	0:35.1	6 +1
3	1	ENUNCIATION Kyle Wilson-Taylor	6	67.1 1400m	0:11.21 1400m	0:12.10 [2] (0:12.10)	1.49L	0:35.3	9 +5
4	4	PARALLEL Jim Byrne	13	66.3 400m	0:11.15 400m	0:11.98 [4] (0:11.98)	1.55L	0:34.9	5 +5
5	11	VAN NUYS Jaden Lloyd	18	65.1 400m	0:11.19 400m	0:11.59 [9] (0:11.59)	1.74L	0:34.6	0 +1
6	15	EUREKA'S VICTORY Georgina Cartwright	9	66.4 400m	0:11.11 400m	0:11.90 [6] (0:11.90)	2.79L	0:34.8	3 +5
7	14	IL TORO D'ORO Larry Cassidy	3	65.5 1400m	0:11.24 1400m	0:12.19 [5] (0:12.19)	3.08L	0:35.4	8 +4
8	2	GERARDJOSEPH James Orman	11	66.4 400m	0:11.19 400m	0:11.81 [8] (0:11.81)	3.28L	0:35.0	0 +12
9	13	STAR OF COUTEAU Matthew Powell	7	65.7 400m	0:11.40 1400m	0:12.18 [7] (0:12.18)	4.74L	0:35.5	6 +7
10	17	DEEPTRIX Mark Du Plessis	2	64.2 400m	0:11.58 400m	0:11.93 [10] (0:11.93)	4.82L	0:35.4	0 +4

Scratched: Nirvana Ninja (#3), Singer Sargent (#5), Damiani (#8), Classique Gal (#12), Loveulikealovesong (#16), I Prefer Minties (#18)

Report Created: Wed 16 November 2022 18:36 GM (Note: Timing is based on position data)

[] Ranking at each section and finish .:-..- No data available at this section

NA No data available

SCN Saddle cloth number
DNF Did not finish
DNT Did not track



Section 200m Last 600m 0:12.05 0:35.29 **Field Times** (0:12.05)

Report Created: Wed 16 November 2022 18:36 GM (Note: Timing is based on position data)

[] Ranking at each section and finish No data available at this section

SCN Saddle cloth number DNF Did not finish DNT Did not track



NA



Race 1: SKY RACING Maiden Plate - 1650m



16 November 2022 - 13:19

Track Rating: Good 4, Weather: Fine, Rail Position: +7.5m Entire Course

Section Field		s				200m 0:12.05 (0:12.05)		Last 600m 0:35.29	
Rank	TAI	3 Horse/Jockey	Barrier	Top Speed [km/h]	Fastest Section		Margin		Distance Travelled [m]
11	7	BANTAMWEIGHT Robbie Fradd	8	65.4 1200m	0:11.48 1400m	0:12.09 [12] (0:12.09)	8.15L	0:35.65	+9
12	9	DOUBLE OH SEVEN Ben Thompson	15	64.8 1400m	0:11.59 1200m	0:12.26 [11] (0:12.26)	8.7L	0:35.95	+14

Scratched: Nirvana Ninja (#3), Singer Sargent (#5), Damiani (#8), Classique Gal (#12), Loveulikealovesong (#16), I Prefer Minties (#18)



NA





Race 2: ROAD TO MAGIC MILLIONS ON SALE NOW QTIS Three-Year-Old Fillies Maiden Plate - 1200m

16 November 2022 - 13:54



Track Rating: Good 4, Weather: Fine, Rail Position: +7.5m Entire Course

Section Field						Overall 1:10.49 (0:13.50)	1000m 0:56.99 (0:10.67)	800m 0:46.32 (0:11.37)	600m 0:34.95 (0:11.52)	400m 0:23.43 (0:11.49)	200m 0:11.94 (0:11.94)		Last 600m 0:34.95	
Rank	TAB	Horse/Jockey	Barrier	Top Speed [km/h]	Fastest Section							Margin		Distance Travelled [m]
1	4	JUKEBOX GLOW	11	68.0	0:10.94	1:10.49 [1]	0:56.41 [10]	0:45.47 [10]	0:34.22 [10]	0:22.47 [8]	0:11.41 [5]	1:10.49	0:34.22	
		Justin Huxtable		1000m	1000m	(0:14.08)	(0:10.94)	(0:11.25)	(0:11.75)	(0:11.06)	(0:11.41)			
2	8	QUEEN ASSASSIN	5	69.4	0:10.80	1:10.66 [2]	0:57.16 [1]	0:46.36 [3]	0:35.02 [2]	0:23.60 [1]	0:12.11 [1]	1.02L	0:35.02	-9
		Jaden Lloyd		Overall	1000m	(0:13.50)	(0:10.80)	(0:11.34)	(0:11.42)	(0:11.49)	(0:12.11)			
3	15	CARESSING RUPERT	6	68.4	0:10.79	1:10.76 [3]	0:56.81 [9]	0:46.02 [9]	0:34.67 [9]	0:22.92 [8]	0:11.78 [6]	1.6L	0:34.67	-7
		Taylor Marshall		1000m	1000m	(0:13.95)	(0:10.79)	(0:11.35)	(0:11.75)	(0:11.14)	(0:11.78)			
4	11	SPIRIT QUEEN	1	67.9	0:10.73	1:10.82 [4]	0:57.25 [4]	0:46.52 [4]	0:35.15 [5]	0:23.69 [4]	0:12.18 [3]	1.95L	0:35.15	-8
		Ben Thompson		1000m	1000m	(0:13.57)	(0:10.73)	(0:11.37)	(0:11.46)	(0:11.51)	(0:12.18)			
5	10	SIX SIDES	8	71.3	0:10.56	1:11.04 [5]	0:57.19 [7]	0:46.63 [5]	0:35.50 [1]	0:23.98 [2]	0:12.37 [4]	3.24L	0:35.50	-4
		Angela Jones		1000m	1000m	(0:13.85)	(0:10.56)	(0:11.13)	(0:11.52)	(0:11.61)	(0:12.37)			
6	6	MOTIVATED MISS	7	70.5	0:10.67	1:11.12 [6]	0:57.62 [2]	0:46.95 [1]	0:35.54 [3]	0:24.04 [3]	0:12.47 [2]	3.73L	0:35.54	-5
		Andrew Mallyon		Overall	1000m	(0:13.50)	(0:10.67)	(0:11.41)	(0:11.50)	(0:11.57)	(0:12.47)			
7	14	KALEA	2	69.6	0:10.78	1:11.35 [7]	0:57.55 [5]	0:46.77 [6]	0:35.43 [6]	0:23.60 [7]	0:12.23 [7]	5.05L	0:35.43	-5
		Mark Du Plessis		1000m	1000m	(0:13.80)	(0:10.78)	(0:11.34)	(0:11.83)	(0:11.37)	(0:12.23)			
8	12	VALIANT JOAN	12	70.0	0:10.71	1:11.69 [8]	0:58.13 [3]	0:47.42 [2]	0:35.99 [4]	0:24.16 [6]	0:12.59 [9]	7.07L	0:35.99	+1
		Jim Byrne		1000m	1000m	(0:13.56)	(0:10.71)	(0:11.43)	(0:11.83)	(0:11.57)	(0:12.59)			
9	3	IDONEUS	4	70.1	0:10.78	1:12.43 [9]	0:58.54 [8]	0:47.76 [8]	0:36.45 [8]	0:24.96 [5]	0:13.35 [8]	11.4L	0:36.45	-9
		James Orman		Overall	1000m	(0:13.89)	(0:10.78)	(0:11.31)	(0:11.49)	(0:11.61)	(0:13.35)			
10	1	A LITTLE BIT IRISH	9	69.2	0:10.70	1:12.78 [10]	0:58.49 [11]	0:47.79 [11]	0:36.48 [11]	0:24.79 [11]	0:12.89 [10]	13.45L	0:36.48	-11
		Michael Murphy		1000m	1000m	(0:14.29)	(0:10.70)	(0:11.31)	(0:11.69)	(0:11.90)	(0:12.89)			

Scratched: Easy Company (#2), Maralah (#5), Silver Pearl (#9), Wish I Had (#13), Irish Maudie (#16)

Report Created: Wed 16 November 2022 18:36 GM (Note: Timing is based on position data)

[] Ranking at each section and finish .:-..- No data available at this section

NA No data available

SCN Saddle cloth number
DNF Did not finish

DNT Did not track



Page 7/35

Section	Overall	1000m	800m	600m	400m	200m	Last 600m
Field Times	1:10.49	0:56.99	0:46.32	0:34.95	0:23.43	0:11.94	0:34.95
	(0:13.50)	(0:10.67)	(0:11.37)	(0.11.52)	(0:11.49)	(0.11.94)	

Report Created: Wed 16 November 2022 18:36 GM (Note: Timing is based on position data)

[] -:--.--NA Ranking at each section and finish No data available at this section

No data available

SCN

Saddle cloth number

DNF Did not finishDNT Did not track





Race 2: ROAD TO MAGIC MILLIONS ON SALE NOW QTIS Three-Year-Old Fillies Maiden Plate - 1200m

16 November 2022 - 13:54



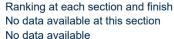
Track Rating: Good 4, Weather: Fine, Rail Position: +7.5m Entire Course

Section Field Times			Overall 1:10.49 (0:13.50)	1000m 0:56.99 (0:10.67)	800m 0:46.32 (0:11.37)	600m 0:34.95 (0:11.52)	400m 0:23.43 (0:11.49)	200m 0:11.94 (0:11.94)		Last 600m 0:34.95	
Rank TAB Horse/Jockey	Barrier Top Speed [km/h]	Fastest Section							Margin		Distance Travelled [m]
11 7 NAREE	3 68.8	0:10.79	1:13.98 [11]	1:00.17 [6]	0:49.38 [7]	0:38.06 [7]	0:26.00 [10]	0:13.90 [11]	20.54L	0:38.06	+1
Martin Harley	Overall	1000m	(0:13.81)	(0:10.79)	(0:11.32)	(0:12.06)	(0:12.10)	(0:13.90)			

Scratched: Easy Company (#2), Maralah (#5), Silver Pearl (#9), Wish I Had (#13), Irish Maudie (#16)









Page 9/35



Race 3: CASCADE QTIS Three-Years-Old Colts and Geldings Maiden Plate - 1200m

16 November 2022 - 14:28



Track Rating: Good 4, Weather: Fine, Rail Position: +7.5m Entire Course

Section Field		5				Overall 1:10.84 (0:13.15)	1000m 0:57.69 (0:10.80)	800m 0:46.89 (0:11.57)	600m 0:35.32 (0:11.71)	400m 0:23.61 (0:11.37)	200m 0:12.24 (0:12.24)		Last 600m 0:35.32	
Rank	TAB	B Horse/Jockey	Barrier	Top Speed [km/h]	Fastest Section							Margin		Distance Travelled [m]
1	1	CLOVER'S PRINCE	3	73.1	0:10.80	1:10.84 [1]	0:57.69 [1]	0:46.89 [1]	0:35.28 [2]	0:23.58 [2]	0:12.24 [1]	1:10.84	0:35.28	
		Ben Thompson		Overall	1000m	(0:13.15)	(0:10.80)	(0:11.61)	(0:11.70)	(0:11.34)	(0:12.24)			
2	2	CRAZY BRAVE	6	73.0	0:10.81	1:10.94 [2]	0:57.46 [4]	0:46.65 [4]	0:35.08 [4]	0:23.48 [4]	0:12.21 [2]	0.6L	0:35.08	+1
		Brodie Loy		1000m	1000m	(0:13.48)	(0:10.81)	(0:11.57)	(0:11.60)	(0:11.27)	(0:12.21)			
3	8	LUBRICATION	8	70.8	0:10.87	1:10.96 [3]	0:57.02 [9]	0:46.15 [9]	0:34.71 [9]	0:23.09 [9]	0:11.76 [8]	0.69L	0:34.71	+1
		Jim Byrne		1000m	1000m	(0:13.94)	(0:10.87)	(0:11.44)	(0:11.62)	(0:11.33)	(0:11.76)			
4	4	FREEDOM RALLY	2	71.1	0:10.86	1:10.99 [4]	0:57.64 [3]	0:46.78 [3]	0:35.22 [3]	0:23.60 [3]	0:11.96 [4]	0.91L	0:35.22	+2
		Ryan Maloney		Overall	1000m	(0:13.35)	(0:10.86)	(0:11.56)	(0:11.62)	(0:11.64)	(0:11.96)			
4	6	HIMALAISM	11	71.0	0:10.95	1:10.99 [4]	0:57.02 [10]	0:46.07 [10]	0:34.58 [11]	0:23.15 [10]	0:11.92 [5]	0.91L	0:34.58	+11
		James Orman		1000m	1000m	(0:13.97)	(0:10.95)	(0:11.49)	(0:11.43)	(0:11.23)	(0:11.92)			
6	12	TIOGA PASS	9	70.7	0:10.92	1:11.41 [6]	0:57.67 [7]	0:46.75 [7]	0:35.20 [7]	0:23.68 [6]	0:12.38 [3]	3.37L	0:35.20	+8
		Martin Harley		1000m	1000m	(0:13.74)	(0:10.92)	(0:11.55)	(0:11.52)	(0:11.30)	(0:12.38)			
7	10	MISHANI MISSILE	14	71.1	0:10.74	1:11.46 [7]	0:57.17 [11]	0:46.43 [11]	0:35.08 [10]	0:23.39 [11]	0:12.02 [11]	3.65L	0:35.08	+3
		Luke Dittman		1000m	1000m	(0:14.29)	(0:10.74)	(0:11.35)	(0:11.69)	(0:11.37)	(0:12.02)			
8	3	DUE DILIGENCE	5	73.1	0:11.02	1:11.52 [8]	0:57.95 [6]	0:46.93 [6]	0:35.36 [8]	0:23.79 [8]	0:12.44 [7]	4.04L	0:35.36	+1
		Andrew Mallyon		1000m	1000m	(0:13.57)	(0:11.02)	(0:11.57)	(0:11.57)	(0:11.35)	(0:12.44)			
9	9	MINTO'S POWER	7	69.7	0:10.90	1:11.74 [9]	0:57.96 [8]	0:47.06 [8]	0:35.61 [6]	0:23.98 [7]	0:12.57 [10]	5.28L	0:35.61	+4
		Nozi Tomizawa		1000m	1000m	(0:13.78)	(0:10.90)	(0:11.45)	(0:11.63)	(0:11.41)	(0:12.57)			
10	15	KING KRYPTOS	1	71.8	0:10.84	1:11.79 [10]	0:58.23 [5]	0:47.39 [5]	0:35.87 [5]	0:24.11 [5]	0:12.54 [9]	5.6L	0:35.87	+0
		Angela Jones		Overall	1000m	(0:13.56)	(0:10.84)	(0:11.52)	(0:11.76)	(0:11.57)	(0:12.54)			

Scratched: Loom And Boom (#7), Powerocc (#11), Warthog (#13), Hyde (#14), Kintamani (#16), Push Turbo (#17)

Report Created: Wed 16 November 2022 18:36 GM (Note: Timing is based on position data)

[] Ranking at each section and finish .:-..- No data available at this section

NA No data available

SCN Saddle cloth number
DNF Did not finish

DNF Did not finishDNT Did not track



Page 10/35

Section	Overall	1000m	800m	600m	400m	200m	Last 600m
Field Times	1:10.84	0:57.69	0:46.89	0:35.32	0:23.61	0:12.24	0:35.32
	(0:13.15)	(0:10.80)	(0:11.57)	(0.11.71)	(0:11.37)	(0:12.24)	

Report Created: Wed 16 November 2022 18:36 GM (Note: Timing is based on position data)

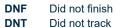
[] NA Ranking at each section and finish No data available at this section

No data available

SCN

Saddle cloth number

DNF







Race 3: CASCADE QTIS Three-Years-Old Colts and Geldings Maiden Plate - 1200m

16 November 2022 - 14:28



Track Rating: Good 4, Weather: Fine, Rail Position: +7.5m Entire Course

	Section Field Times Rank TAB Horse/Jockey Barrier Top Speed Fastest				Overall 1:10.84 (0:13.15)	1000m 0:57.69 (0:10.80)	800m 0:46.89 (0:11.57)	600m 0:35.32 (0:11.71)	400m 0:23.61 (0:11.37)	200m 0:12.24 (0:12.24)		Last 600m 0:35.32		
Rank	TAE	B Horse/Jockey	Barrier	Top Speed [km/h]	Fastest Section							Margin		Distance Travelled [m]
11	5	GEPARD	4	72.0	0:10.80	1:12.72 [11]	0:59.49 [2]	0:48.69 [2]	0:37.20 [1]	0:25.49 [1]	0:13.63 [6]	11.09L	0:37.20	+3
		Kyle Wilson-Taylor		Overall	1000m	(0:13.23)	(0:10.80)	(0:11.49)	(0:11.71)	(0:11.86)	(0:13.63)			

Scratched: Loom And Boom (#7), Powerocc (#11), Warthog (#13), Hyde (#14), Kintamani (#16), Push Turbo (#17)

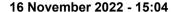


Page 12/35

NA



Race 4: GALLOPERS SPORTS CLUB BM68 Handicap - 1050m





Track Rating: Good 4, Weather: Fine, Rail Position: +7.5m Entire Course

Section Field		;				Overall 1:00.94 (0:05.07)	1000m 0:55.87 (0:10.70)	800m 0:45.17 (0:10.53)	600m 0:34.64 (0:10.95)	400m 0:23.69 (0:11.29)	200m 0:12.40 (0:12.40)		Last 600m 0:34.64	
Rank	TAB	Horse/Jockey	Barrier	Top Speed [km/h]	Fastest Section							Margin		Distance Travelled [m]
1	8	MISS BARTY Melea Castle	5	69.6 800m	0:05.29 Overall	1:00.94 [1] (0:05.29)	0:55.65 [5] (0:10.95)	0:44.70 [7] (0:10.45)	0:34.25 [4] (0:10.89)	0:23.36 [4] (0:11.19)	0:12.17 [4] (0:12.17)	1:00.94	0:34.25	
2	2	MISHANI FRAUDSTER James Orman	2	70.3 1000m	0:05.07 Overall	1:01.12 [2] (0:05.07)	0:56.05 [1] (0:10.70)	0:45.35 [1] (0:10.53)	0:34.82 [1] (0:10.95)	0:23.87 [1] (0:11.29)	0:12.58 [1] (0:12.58)	1.09L	0:34.82	+2
3	1	ELEGIST Angela Jones	13	70.5 1000m	0:05.56 Overall	1:01.16 [3] (0:05.56)	0:55.60 [12] (0:10.97)	0:44.63 [10] (0:10.65)	0:33.98 [10] (0:10.91)	0:23.07 [9] (0:11.00)	0:12.07 [5] (0:12.07)	1.3L	0:33.98	+4
4	10	SHINSHINTO Corey Bayliss	3	70.5 1000m	0:05.09 Overall	1:01.21 [4] (0:05.09)	0:56.12 [2] (0:10.71)	0:45.41 [2] (0:10.55)	0:34.86 [2] (0:10.94)	0:23.92 [2] (0:11.33)	0:12.59 [2] (0:12.59)	1.6L	0:34.86	+4
5	7	DYNAMIC DUO Jim Byrne	4	68.6 800m	0:05.53 Overall	1:01.32 [5] (0:05.53)	0:55.79 [11] (0:11.37)	0:44.42 [12] (0:10.72)	0:33.70 [12] (0:11.03)	0:22.67 [12] (0:10.86)	0:11.81 [10] (0:11.81)	2.23L	0:33.70	+2
6	5	AVOLONTE Andrew Mallyon	10	71.8 1000m	0:05.26 Overall	1:01.45 [6] (0:05.26)	0:56.19 [3] (0:10.87)	0:45.32 [5] (0:10.59)	0:34.73 [5] (0:10.90)	0:23.83 [5] (0:11.14)	0:12.69 [3] (0:12.69)	2.98L	0:34.73	+5
7	6	VALIANT Jasper Franklin	8	70.2 1000m	0:05.33 Overall	1:01.54 [7] (0:05.33)	0:56.21 [6] (0:11.04)	0:45.17 [9] (0:10.63)	0:34.54 [9] (0:10.94)	0:23.60 [8] (0:11.20)	0:12.40 [6] (0:12.40)	3.56L	0:34.54	+5
8	11	WIN BURN Ben Thompson	6	69.9 1000m	0:05.38 Overall	1:01.67 [8] (0:05.38)	0:56.29 [9] (0:10.82)	0:45.47 [6] (0:10.68)	0:34.79 [7] (0:10.99)	0:23.80 [7] (0:11.28)	0:12.52 [8] (0:12.52)	4.32L	0:34.79	+4
9	4	SHE'S CHOOSIE Robbie Fradd	17	68.8 800m	0:05.48 Overall	1:01.85 [9] (0:05.48)	0:56.37 [10] (0:11.24)	0:45.13 [11] (0:10.78)	0:34.35 [11] (0:10.94)	0:23.41 [11] (0:11.19)	0:12.22 [12] (0:12.22)	5.36L	0:34.35	+9
10	12	BAY OF DRAGONS Tegan Harrison	11	71.0 1000m	0:05.30 Overall	1:02.14 [10] (0:05.30)	0:56.84 [4] (0:10.69)	0:46.15 [3] (0:10.57)	0:35.58 [3] (0:11.01)	0:24.57 [3] (0:11.63)	0:12.94 [7] (0:12.94)	7.06L	0:35.58	+7

Scratched: Ljungberg (#3), Dream Weaving (#14), Spirit Princess (#15), Campai (#16), Rowdash (#17), Logan's Blade (#18)

Report Created: Wed 16 November 2022 18:36 GM (Note: Timing is based on position data)

[] Ranking at each section and finish .:-..- No data available at this section

NA No data available

SCN Saddle cloth number
DNF Did not finish

DNF Did not finishDNT Did not track



Page 13/35

Section	Overall	1000m	800m	600m	400m	200m	Last 600m
Field Times	1:00.94	0:55.87	0:45.17	0:34.64	0:23.69	0:12.40	0:34.64
	(0:05.07)	(0:10.70)	(0:10.53)	(0:10.95)	(0:11.29)	(0:12.40)	

Report Created: Wed 16 November 2022 18:36 GM (Note: Timing is based on position data)

[] -:--.--NA Ranking at each section and finish No data available at this section

No data available

SCN Saddle cloth number

DNF DNT

Did not finish Did not track





Race 4: GALLOPERS SPORTS CLUB BM68 Handicap - 1050m



16 November 2022 - 15:04

Track Rating: Good 4, Weather: Fine, Rail Position: +7.5m Entire Course

Section Field Times			Overall 1:00.94 (0:05.07)	1000m 0:55.87 (0:10.70)	800m 0:45.17 (0:10.53)	600m 0:34.64 (0:10.95)	400m 0:23.69 (0:11.29)	200m 0:12.40 (0:12.40)		Last 600m 0:34.64	
Rank TAB Horse/Jockey	Barrier Top Speed [km/h]	Fastest Section							Margin		Distance Travelled [m]
11 13 LUCIFER'S LOOT Taylor Marshall	18 69.8 800m	0:05.36 Overall	1:02.54 [11] (0:05.36)	0:57.18 [7] (0:10.88)	0:46.30 [8] (0:10.63)	0:35.67 [8] (0:11.26)	0:24.41 [10] (0:11.46)	0:12.95 [11] (0:12.95)	9.41L	0:35.67	+13
12 9 PALAZZO SPIRIT Boris Thornton	16 71.0 1000m	0:05.38 Overall	1:02.76 [12] (0:05.38)	0:57.38 [8] (0:10.68)	0:46.70 [4] (0:10.71)	0:35.99 [6] (0:11.11)	0:24.88 [6] (0:11.51)	0:13.37 [9] (0:13.37)	10.7L	0:35.99	+10

Scratched: Ljungberg (#3), Dream Weaving (#14), Spirit Princess (#15), Campai (#16), Rowdash (#17), Logan's Blade (#18)



[] Ranking at each section and finish .:-..- No data available at this section

No data available

NA

SCN Saddle cloth number
DNF Did not finish

DNT

Did not finish Did not track





Race 5: LYNDON KEANE MEDIA BM65 Handicap - 1350m

16 November 2022 - 15:38



Track Rating: Good 4, Weather: Fine, Rail Position: +7.5m Entire Course

Section Field						Overall 1:19.76 (0:11.04)	1200m 1:08.72 (0:10.42)	1000m 0:58.30 (0:11.21)	800m 0:47.09 (0:11.89)	600m 0:35.20 (0:11.63)	400m 0:23.57 (0:11.25)	Last 600m 0:35.20	
Rank	TAB	Horse/Jockey	Barrier	Top Speed [km/h]	Fastest Section								Distance Travelled [m]
1	3	READY FOR ANYTHING Brodie Loy	13	70.4 1000m	0:10.63 1200m	1:19.76 [1] (0:11.49)	1:08.27 [9] (0:10.63)	0:57.64 [6] (0:10.90)	0:46.74 [5] (0:11.81)	0:34.93 [5] (0:11.88)	0:23.05 [5] (0:11.09)	0:34.93	
2	9	ELECTED Jim Byrne	12	70.0 1200m	0:10.42 1200m	1:19.81 [2] (0:11.04)	1:08.77 [1] (0:10.42)	0:58.35 [1] (0:11.21)	0:47.14 [1] (0:11.89)	0:35.25 [1] (0:11.63)	0:23.62 [1] (0:11.25)	0:35.25	-5
3	1	OUTBURST Adin Thompson	8	69.0 1200m	0:10.64 1200m	1:19.97 [3] (0:11.14)	1:08.83 [3] (0:10.64)	0:58.19 [3] (0:11.17)	0:47.02 [4] (0:11.77)	0:35.25 [2] (0:11.57)	0:23.68 [2] (0:11.31)	0:35.25	+2
4	7	MAJESTICS REQUEST Boris Thornton	4	68.0 1000m	0:11.01 1200m	1:20.01 [4] (0:11.47)	1:08.54 [7] (0:11.01)	0:57.53 [9] (0:11.10)	0:46.43 [9] (0:11.70)	0:34.73 [8] (0:11.55)	0:23.18 [6] (0:11.24)	0:34.73	+2
5	11	BULIKOV	7	68.8	0:10.62	1:20.07 [5]	1:08.89 [4]	0:58.27 [4]	0:47.28 [2]	0:35.33 [3]	0:23.55 [3]	0:35.33	-1
		James Orman		1200m	1200m	(0:11.18)	(0:10.62)	(0:10.99)	(0:11.95)	(0:11.78)	(0:11.40)	0.24.02	4
6	4	ENDORPHINS Andrew Mallyon	9	66.9 1000m	0:11.00 1000m	1:20.18 [6] (0:11.70)	1:08.48 [11] (0:11.14)	0:57.34 [10] (0:11.00)	0:46.34 [10] (0:11.72)	0:34.62 [10] (0:11.51)	0:23.11 [10] (0:11.14)	0:34.62	+1
7	12	RAPID OUTLAW	14	66.8	0:11.04	1:20.39 [7]	1:08.78 [10]	0:57.26 [12]	0:46.22 [12]	0:34.52 [12]	0:23.12 [11]	0:34.52	+0
		Jaden Lloyd		1000m	1000m	(0:11.61)	(0:11.52)	(0:11.04)	(0:11.70)	(0:11.40)	(0:11.19)		
8	14	SHAKAKHAN Samantha Collett	10	70.9 1200m	0:10.43 1200m	1:20.40 [8] (0:11.11)	1:09.29 [2] (0:10.43)	0:58.86 [2] (0:11.28)	0:47.58 [3] (0:11.95)	0:35.63 [4] (0:11.82)	0:23.81 [4] (0:11.41)	0:35.63	-5
9	2	TOLKOWSKY	3	67.2	0:10.97	1:20.41 [9]	1:09.13 [6]	0:58.16 [7]	0:46.99 [7]	0:35.18 [7]	0:23.49 [7]	0:35.18	+0
		Angela Jones		1200m	1200m	(0:11.28)	(0:10.97)	(0:11.17)	(0:11.81)	(0:11.69)	(0:11.33)		
10	6	TUHINGA Matthew Powell	11	67.3 400m	0:11.07 400m	1:20.51 [10] (0:11.96)	1:08.55 [13] (0:11.18)	0:57.37 [13] (0:11.08)	0:46.29 [13] (0:11.76)	0:34.53 [13] (0:11.56)	0:22.97 [13] (0:11.07)	0:34.53	-3

Scratched: Roman Heir (#8), Sir Piccolo (#10)

Report Created: Wed 16 November 2022 18:36 GM (Note: Timing is based on position data)

[] Ranking at each section and finish .:-..- No data available at this section

NA No data available

SCN Saddle cloth number

DNF Did not finishDNT Did not track



Page 16/35

Section	Overall	1200m	1000m	800m	600m	400m	Last 600m
Field Times	1:19.76	1:08.72	0:58.30	0:47.09	0:35.20	0:23.57	0:35.20
	(0.11.04)	(0.10.42)	(0:11.21)	(0.11.89)	(0:11.63)	(0.11.25)	

Report Created: Wed 16 November 2022 18:36 GM (Note: Timing is based on position data)

[] -:--.--NA Ranking at each section and finish No data available at this section No data available SCN

Saddle cloth number

DNF Did not finishDNT Did not track





Race 5: LYNDON KEANE MEDIA BM65 Handicap - 1350m



16 November 2022 - 15:38

Track Rating: Good 4, Weather: Fine, Rail Position: +7.5m Entire Course

	tion d Tim	es				Overall 1:19.76 (0:11.04)	1200m 1:08.72 (0:10.42)	1000m 0:58.30 (0:11.21)	800m 0:47.09 (0:11.89)	600m 0:35.20 (0:11.63)	400m 0:23.57 (0:11.25)	Last 600m 0:35.20	
Rai	nk TA	AB Horse/Jockey	Barrier	Top Speed [km/h]	Fastest Section								Distance Travelled [m]
11		KIPLING'S JOURNEY Mark Du Plessis	2	67.6 1000m	0:10.95 1200m	1:20.56 [11] (0:11.49)	1:09.07 [8] (0:10.95)	0:58.12 [8] (0:11.07)	0:47.05 [8] (0:11.84)	0:35.21 [9] (0:11.69)	0:23.52 [9] (0:11.38)	0:35.21	-6
12	1	3 ALL'S FAIR Tegan Harrison	6	66.6 1000m	0:11.10 1000m	1:20.80 [12] (0:11.73)	1:09.07 [12] (0:11.18)	0:57.89 [11] (0:11.10)	0:46.79 [11] (0:11.68)	0:35.11 [11] (0:11.72)	0:23.39 [12] (0:11.47)	0:35.11	-6
13	1	5 GRENADIERS Madeleine Wishart	1	68.0 1000m	0:10.84 1200m	1:20.85 [13] (0:11.21)	1:09.64 [5] (0:10.84)	0:58.80 [5] (0:11.09)	0:47.71 [6] (0:11.97)	0:35.74 [6] (0:11.86)	0:23.88 [8] (0:11.41)	0:35.74	-5

Scratched: Roman Heir (#8), Sir Piccolo (#10)

Report Created: Wed 16 November 2022 18:36 GM (Note: Timing is based on position data)



Ranking at each section and finish No data available at this section No data available

SCN Saddle cloth number DNF Did not finish DNT Did not track





Race 5: LYNDON KEANE MEDIA BM65 Handicap - 1350m



16 November 2022 - 15:38

Track Rating: Good 4, Weather: Fine, Rail Position: +7.5m Entire Course

Section Field		S				200m 0:12.32 (0:12.32)		Last 600m 0:35.20	
Rank	TAB	Horse/Jockey	Barrier	Top Speed [km/h]	Fastest Section		Margin		Distance Travelled [m]
1	3	READY FOR ANYTHING Brodie Loy	13	70.4 1000m	0:10.63 1200m	0:11.96 [3] (0:11.96)	1:19.76	0:34.93	
2	9	ELECTED Jim Byrne	12	70.0 1200m	0:10.42 1200m	0:12.37 [1] (0:12.37)	0.28L	0:35.25	-5
3	1	OUTBURST Adin Thompson	8	69.0 1200m	0:10.64 1200m	0:12.37 [2] (0:12.37)	1.23L	0:35.25	+2
4	7	MAJESTICS REQUEST Boris Thornton	4	68.0 1000m	0:11.01 1200m	0:11.94 [6] (0:11.94)	1.47L	0:34.73	+2
5	11	BULIKOV	7	68.8	0:10.62	0:12.15 [4]	1.81L	0:35.33	-1
6	4	James Orman ENDORPHINS Andrew Mallyon	9	1200m 66.9 1000m	1200m 0:11.00 1000m	(0:12.15) 0:11.97 [7] (0:11.97)	2.49L	0:34.62	+1
7	12	RAPID OUTLAW Jaden Lloyd	14	66.8 1000m	0:11.04 1000m	0:11.93 [11] (0:11.93)	3.68L	0:34.52	+0
8	14	SHAKAKHAN Samantha Collett	10	70.9 1200m	0:10.43 1200m	0:12.40 [5] (0:12.40)	3.77L	0:35.63	-5
9	2	TOLKOWSKY Angela Jones	3	67.2 1200m	0:10.97 1200m	0:12.16 [8] (0:12.16)	3.84L	0:35.18	+0
10	6	TUHINGA Matthew Powell	11	67.3 400m	0:11.07 400m	0:11.90 [12] (0:11.90)	4.42L	0:34.53	-3

Scratched: Roman Heir (#8), Sir Piccolo (#10)

Report Created: Wed 16 November 2022 18:36 GM (Note: Timing is based on position data)

[] Ranking at each section and finish .:-..- No data available at this section

NA No data available

SCN Saddle cloth number
DNF Did not finish
DNT Did not track



Page 19/35

Section 200m Last 600m 0:12.32 0:35.20 **Field Times** (0:12.32)

Report Created: Wed 16 November 2022 18:36 GM (Note: Timing is based on position data)

[] Ranking at each section and finish

NA

No data available at this section No data available

SCN Saddle cloth number

DNF Did not finish DNT Did not track





Race 5: LYNDON KEANE MEDIA BM65 Handicap - 1350m



16 November 2022 - 15:38

Track Rating: Good 4, Weather: Fine, Rail Position: +7.5m Entire Course

Sect	ion					200m			Last 600m	
Field	Times	5				0:12.32 (0:12.32)			0:35.20	
Ranl	K TAE	3 Horse/Jockey	Barrier	Top Speed [km/h]	Fastest Section		Margin			Distance Travelled [m]
11	5	KIPLING'S JOURNEY Mark Du Plessis	2	67.6 1000m	0:10.95 1200m	0:12.14 [9] (0:12.14)	4.67L		0:35.21	-6
12	13	ALL'S FAIR Tegan Harrison	6	66.6 1000m	0:11.10 1000m	0:11.92 [13] (0:11.92)	6.14L		0:35.11	-6
13	15	GRENADIERS	1	68.0	0:10.84	0:12.47 [10]	6.42L		0:35.74	-5
		Madeleine Wishart		1000m	1200m	(0:12.47)				

Scratched: Roman Heir (#8), Sir Piccolo (#10)

Report Created: Wed 16 November 2022 18:36 GM (Note: Timing is based on position data)

[] Ranking at each section and finish:---- No data available at this sectionNA No data available

SCN Saddle cloth number
DNF Did not finish
DNT Did not track





Race 6: XXXX DRY Class 5 Handicap - 1350m

16 November 2022 - 16:13



Track Rating: Good 3, Weather: Fine, Rail Position: +7.5m Entire course

Section Field		S				Overall 1:19.40 (0:11.22)	1200m 1:08.18 (0:11.00)	1000m 0:57.18 (0:11.49)	800m 0:45.69 (0:11.51)	600m 0:34.18 (0:11.20)	400m 0:22.98 (0:11.15)	Last 600m 0:34.18	
Rank	TAI	3 Horse/Jockey	Barrier	Top Speed [km/h]	Fastest Section								Distance Travelled [m]
1	5	FIFTEEN ROUNDS James Orman	8	67.6 600m	0:10.84 400m	1:19.40 [1] (0:11.49)	1:07.91 [4] (0:11.06)	0:56.85 [4] (0:11.51)	0:45.34 [4] (0:11.53)	0:33.81 [3] (0:11.19)	0:22.62 [3] (0:10.84)	0:33.81	
2	2	GEO Andrew Mallyon	3	68.4 1200m	0:10.91 1200m	1:19.78 [2] (0:11.33)	1:08.45 [2] (0:10.91)	0:57.54 [2] (0:11.52)	0:46.02 [2] (0:11.46)	0:34.56 [1] (0:11.20)	0:23.36 [1] (0:11.15)	0:34.56	-14
3	1	SAGACIOUS Brodie Loy	11	66.5 400m	0:11.10 400m	1:19.94 [3] (0:11.61)	1:08.33 [6] (0:11.13)	0:57.20 [7] (0:11.42)	0:45.78 [5] (0:11.53)	0:34.25 [5] (0:11.26)	0:22.99 [5] (0:11.10)	0:34.25	-1
3	7	SCOTTISH PRINCE Ryan Maloney	6	66.5 1200m	0:11.03 1200m	1:19.94 [3] (0:11.40)	1:08.54 [3] (0:11.03)	0:57.51 [3] (0:11.53)	0:45.98 [3] (0:11.59)	0:34.39 [4] (0:11.17)	0:23.22 [4] (0:11.15)	0:34.39	-6
5	3	GUNTANTES	10	66.6	0:11.00	1:20.05 [5]	1:08.83 [1]	0:57.83 [1]	0:46.34 [1]	0:34.76 [2]	0:23.48 [2]	0:34.76	-2
6	10	Adin Thompson CRAZY TRAIN Kyle Wilson-Taylor	1	1200m 66.8 400m	1200m 0:11.01 400m	(0:11.22) 1:20.12 [6] (0:11.53)	(0:11.00) 1:08.59 [5] (0:11.16)	(0:11.49) 0:57.43 [6] (0:11.49)	(0:11.58) 0:45.94 [7] (0:11.61)	(0:11.28) 0:34.33 [6] (0:11.21)	(0:11.12) 0:23.12 [6] (0:11.01)	0:34.33	-6
7	4	NAMAKWA Mark Du Plessis	7	66.3 400m	0:11.07 1200m	1:20.19 [7] (0:11.64)	1:08.55 [7] (0:11.07)	0:57.48 [5] (0:11.50)	0:45.98 [6] (0:11.66)	0:34.32 [7] (0:11.31)	0:23.01 [7] (0:11.20)	0:34.32	+2
8	13	AIOLOS Ben Thompson	5	67.8 400m	0:10.80 400m	1:20.24 [8] (0:11.92)	1:08.32 [11] (0:11.31)	0:57.01 [11] (0:11.49)	0:45.52 [11] (0:11.74)	0:33.78 [11] (0:11.17)	0:22.61 [10] (0:10.80)	0:33.78	-6
9	12	SIR PICCOLO	4	65.7	0:11.23	1:20.67 [9]	1:08.94 [8]	0:57.71 [8]	0:46.17 [10]	0:34.44 [10]	0:22.98 [11]	0:34.44	+1
10	6	Samantha Collett MINTO'S PARADISE Nozi Tomizawa	2	400m 65.9 1200m	1200m 0:11.13 1200m	(0:11.73) 1:20.71 [10] (0:11.90)	(0:11.23) 1:08.81 [10] (0:11.13)	(0:11.54) 0:57.68 [9] (0:11.37)	(0:11.73) 0:46.31 [8] (0:11.57)	(0:11.46) 0:34.74 [8] (0:11.31)	(0:11.24) 0:23.43 [8] (0:11.31)	0:34.74	-7

Scratched: Outburst (#8), Kingscote (#9)

Report Created: Wed 16 November 2022 18:36 GM (Note: Timing is based on position data)

[] Ranking at each section and finish .:-..- No data available at this section

NA No data available

SCN Saddle cloth number

DNF Did not finishDNT Did not track



Section	Overall	1200m	1000m	800m	600m	400m	Last 600m
Field Times	1:19.40	1:08.18	0:57.18	0:45.69	0:34.18	0:22.98	0:34.18
	(0.11.22)	(0.11.00)	(0.11.49)	(0:11.51)	(0.11.20)	(0:11 15)	

Report Created: Wed 16 November 2022 18:36 GM (Note: Timing is based on position data)

[] -:--.--NA Ranking at each section and finish No data available at this section

No data available

SCN Saddle cloth number

DNF DNT Did not finish Did not track





Race 6: XXXX DRY Class 5 Handicap - 1350m

16 November 2022 - 16:13



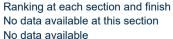
Track Rating: Good 3, Weather: Fine, Rail Position: +7.5m Entire course

Section Field						Overall 1:19.40 (0:11.22)	1200m 1:08.18 (0:11.00)	1000m 0:57.18 (0:11.49)	800m 0:45.69 (0:11.51)	600m 0:34.18 (0:11.20)	400m 0:22.98 (0:11.15)	Last 600m 0:34.18	
Rank	TAB	Horse/Jockey	Barrier	Top Speed [km/h]	Fastest Section								Distance Travelled [m]
11	11	FIREBOX Taylor Marshall	9	65.3 1200m	0:11.25 1200m	1:20.71 [11] (0:11.79)	1:08.92 [9] (0:11.25)	0:57.67 [10] (0:11.37)	0:46.30 [9] (0:11.64)	0:34.66 [9] (0:11.44)	0:23.22 [9] (0:11.37)	0:34.66	-2

Scratched: Outburst (#8), Kingscote (#9)

Report Created: Wed 16 November 2022 18:36 GM (Note: Timing is based on position data)



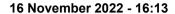




Page 24/35



Race 6: XXXX DRY Class 5 Handicap - 1350m





Track Rating: Good 3, Weather: Fine, Rail Position: +7.5m Entire course

Section Field		:				200m 0:11.83 (0:11.83)		Last 600m 0:34.18	
Rank	TAB	B Horse/Jockey	Barrier	Top Speed [km/h]	Fastest Section		Margin		Distance Travelled [m]
1	5	FIFTEEN ROUNDS James Orman	8	67.6 600m	0:10.84 400m	0:11.78 [1] (0:11.78)	1:19.40	0:33.81	
2	2	GEO Andrew Mallyon	3	68.4 1200m	0:10.91 1200m	0:12.21 [2] (0:12.21)	2.25L	0:34.56	-14
3	1	SAGACIOUS Brodie Loy	11	66.5 400m	0:11.10 400m	0:11.89 [6] (0:11.89)	3.16L	0:34.25	-1
3	7	SCOTTISH PRINCE Ryan Maloney	6	66.5 1200m	0:11.03 1200m	0:12.07 [4] (0:12.07)	3.16L	0:34.39	-6
5	3	GUNTANTES Adin Thompson	10	66.6 1200m	0:11.00 1200m	0:12.36 [3] (0:12.36)	3.82L	0:34.76	-2
6	10	CRAZY TRAIN Kyle Wilson-Taylor	1	66.8 400m	0:11.01 400m	0:12.11 [5] (0:12.11)	4.23L	0:34.33	-6
7	4	NAMAKWA Mark Du Plessis	7	66.3 400m	0:11.07 1200m	0:11.81 [7] (0:11.81)	4.62L	0:34.32	+2
8	13	AIOLOS Ben Thompson	5	67.8 400m	0:10.80 400m	0:11.81 [8] (0:11.81)	4.92L	0:33.78	-6
9	12	SIR PICCOLO Samantha Collett	4	65.7 400m	0:11.23 1200m	0:11.74 [10] (0:11.74)	7.5L	0:34.44	+1
10	6	MINTO'S PARADISE Nozi Tomizawa	2	65.9 1200m	0:11.13 1200m	0:12.12 [9] (0:12.12)	7.69L	0:34.74	-7

Scratched: Outburst (#8), Kingscote (#9)

NA

Report Created: Wed 16 November 2022 18:36 GM (Note: Timing is based on position data)

[] Ranking at each section and finish No data available at this section

No data available

SCN Saddle cloth number DNF Did not finish DNT Did not track



Page 25/35

Section 200m Last 600m 0:11.83 0:34.18 **Field Times** (0:11.83)

Report Created: Wed 16 November 2022 18:36 GM (Note: Timing is based on position data)

[] NA Ranking at each section and finish No data available at this section

No data available

SCN Saddle cloth number

DNF DNT

Did not finish Did not track





Race 6: XXXX DRY Class 5 Handicap - 1350m

16 November 2022 - 16:13




Track Rating: Good 3, Weather: Fine, Rail Position: +7.5m Entire course

Section Field		;				200m 0:11.83 (0:11.83)		Last 600m 0:34.18	
Rank	TAB	Horse/Jockey	Barrier	Top Speed [km/h]	Fastest Section		Margin		Distance Travelled [m]
11	11	FIREBOX Taylor Marshall	9	65.3 1200m	0:11.25 1200m	0:11.85 [11] (0:11.85)	7.7L	0:34.66	-2

Scratched: Outburst (#8), Kingscote (#9)

Report Created: Wed 16 November 2022 18:36 GM (Note: Timing is based on position data)





SCN Saddle cloth number
DNF Did not finish
DNT Did not track





Race 7: ZOUSAIN FIRST YEARLINGS SELLING 2023 BENCHMARK 70

Handicap - 1650m

16 November 2022 - 16:49



Track Rating: Good 4, Weather: Fine, Rail Position: +7.5m Entire Course

Section Field		5				Overall 1:38.69 (0:16.37)	1400m 1:22.32 (0:11.05)	1200m 1:11.27 (0:10.92)	1000m 1:00.35 (0:11.31)	800m 0:49.04 (0:11.94)	600m 0:37.10 (0:11.94)	400m 0:25.16 (0:12.13)	Last 600m 0:37.10	
Rank	TAE	B Horse/Jockey	Barrier	Top Speed [km/h]	Fastest Section									Distance Travelled [m]
1	3	IRISH PLAYBOY	8	66.7	0:11.05	1:38.69 [1]	1:21.62 [8]	1:10.54 [8]	0:59.49 [7]	0:48.10 [7]	0:36.37 [7]	0:24.51 [5]	0:36.37	
		Boris Thornton		1200m	1200m	(0:17.07)	(0:11.08)	(0:11.05)	(0:11.39)	(0:11.73)	(0:11.86)	(0:11.79)		
2	8	CONFUSION	9	68.3	0:11.09	1:38.79 [2]	1:21.76 [7]	1:10.49 [9]	0:59.40 [9]	0:47.92 [9]	0:36.14 [9]	0:24.33 [8]	0:36.14	+7
		Stephanie Thornton		Overall	1200m	(0:17.03)	(0:11.27)	(0:11.09)	(0:11.48)	(0:11.78)	(0:11.81)	(0:11.83)		
3	2	ALDERMAN	7	67.9	0:11.01	1:38.82 [3]	1:22.33 [2]	1:11.28 [2]	1:00.27 [3]	0:48.70 [3]	0:36.78 [3]	0:24.82 [4]	0:36.78	+6
		Angela Jones		Overall	1200m	(0:16.49)	(0:11.05)	(0:11.01)	(0:11.57)	(0:11.92)	(0:11.96)	(0:12.00)		
4	6	STEINBRENNER	14	66.7	0:10.99	1:38.84 [4]	1:21.77 [9]	1:10.78 [6]	0:59.79 [6]	0:48.52 [4]	0:36.66 [5]	0:24.65 [6]	0:36.66	+9
		Robbie Fradd		1200m	1400m	(0:17.07)	(0:10.99)	(0:10.99)	(0:11.27)	(0:11.86)	(0:12.01)	(0:12.01)		
5	5	LE HEROS	18	67.2	0:10.92	1:39.01 [5]	1:22.64 [1]	1:11.59 [1]	1:00.67 [1]	0:49.36 [1]	0:37.42 [1]	0:25.48 [1]	0:37.42	+1
		Melea Castle		Overall	1200m	(0:16.37)	(0:11.05)	(0:10.92)	(0:11.31)	(0:11.94)	(0:11.94)	(0:12.13)		
6	9	HALLOWED GIRL	5	65.4	0:10.99	1:39.05 [6]	1:21.55 [12]	1:10.56 [11]	0:59.34 [11]	0:47.81 [11]	0:36.09 [10]	0:24.19 [10]	0:36.09	-2
		Larry Cassidy		Overall	1400m	(0:17.50)	(0:10.99)	(0:11.22)	(0:11.53)	(0:11.72)	(0:11.90)	(0:11.68)		
7	7	AMERICAN SAINT	6	65.6	0:11.10	1:39.20 [7]	1:22.36 [6]	1:11.10 [7]	1:00.00 [8]	0:48.53 [8]	0:36.73 [8]	0:24.76 [9]	0:36.73	+3
		Andrew Mallyon		Overall	1200m	(0:16.84)	(0:11.26)	(0:11.10)	(0:11.47)	(0:11.80)	(0:11.97)	(0:11.91)		
8	12	HAPPY CANDY	1	65.8	0:11.06	1:39.51 [8]	1:22.72 [5]	1:11.66 [5]	1:00.57 [5]	0:49.12 [5]	0:37.44 [4]	0:25.54 [2]	0:37.44	-1
		Kyle Wilson-Taylor		1200m	1400m	(0:16.79)	(0:11.06)	(0:11.09)	(0:11.45)	(0:11.68)	(0:11.90)	(0:12.03)		
9	11	HE IS	15	66.3	0:11.06	1:39.76 [9]	1:22.30 [11]	1:11.24 [12]	1:00.02 [12]	0:48.51 [12]	0:36.75 [12]	0:24.70 [12]	0:36.75	+3
		Tegan Harrison		1400m	1400m	(0:17.46)	(0:11.06)	(0:11.22)	(0:11.51)	(0:11.76)	(0:12.05)	(0:11.89)		
10	1	MILITARY KINGS	19	67.0	0:11.14	1:39.96 [10]	1:22.56 [10]	1:11.42 [10]	1:00.21 [10]	0:48.62 [10]	0:36.74 [11]	0:24.61 [11]	0:36.74	+7
		Paul Hamblin		1400m	1400m	(0:17.40)	(0:11.14)	(0:11.21)	(0:11.59)	(0:11.88)	(0:12.13)	(0:11.95)		

Scratched: Safin (#4), Green Flash (#13), Chasing Jackley (#14), Endless Mystery (#16), Danezel (#17), Flying Rothe (#18), Spurious (#19), Salsonic (#20)

Report Created: Wed 16 November 2022 18:36 GM (Note: Timing is based on position data)

[] Ranking at each section and finish .:-..- No data available at this section

NA No data available

SCN Saddle cloth number

DNF Did not finishDNT Did not track



Page 28/35

Section	Overall	1400m	1200m	1000m	800m	600m	400m	Last 600m
Field Times	1:38.69	1:22.32	1:11.27	1:00.35	0:49.04	0:37.10	0:25.16	0:37.10
	(0:16.37)	(0:11.05)	(0:10.92)	(0:11.31)	(0:11.94)	(0:11.94)	(0.12.13)	

Report Created: Wed 16 November 2022 18:36 GM (Note: Timing is based on position data)

[] -:--.--NA Ranking at each section and finish No data available at this section

No data available

SCN Saddle cloth number

DNF DNT Did not finish Did not track





Race 7: ZOUSAIN FIRST YEARLINGS SELLING 2023 BENCHMARK 70

Handicap - 1650m



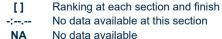
16 November 2022 - 16:49

Track Rating: Good 4, Weather: Fine, Rail Position: +7.5m Entire Course

Sect Field		es				Overall 1:38.69 (0:16.37)	1400m 1:22.32 (0:11.05)	1200m 1:11.27 (0:10.92)	1000m 1:00.35 (0:11.31)	800m 0:49.04 (0:11.94)	600m 0:37.10 (0:11.94)	400m 0:25.16 (0:12.13)	Last 600m 0:37.10	
Ran	C TA	AB Horse/Jockey	Barrier	Top Speed [km/h]	Fastest Section									Distance Travelled [m]
11	1	5 CARNEROS	11	68.6	0:10.81	1:40.38 [11]	1:23.81 [3]	1:12.71 [3]	1:01.90 [2]	0:50.51 [2]	0:38.59 [2]	0:26.44 [3]	0:38.59	+7
		James Orman		Overall	1200m	(0:16.57)	(0:11.10)	(0:10.81)	(0:11.39)	(0:11.92)	(0:12.15)	(0:12.43)		
12	1	0 KITZBUHEL	10	66.8	0:11.05	1:40.93 [12]	1:24.26 [4]	1:13.17 [4]	1:02.12 [4]	0:50.59 [5]	0:38.74 [6]	0:26.77 [7]	0:38.74	+5
		Ryan Maloney		Overall	1200m	(0:16.67)	(0:11.09)	(0:11.05)	(0:11.53)	(0:11.85)	(0:11.97)	(0:12.39)		

Scratched: Safin (#4), Green Flash (#13), Chasing Jackley (#14), Endless Mystery (#16), Danezel (#17), Flying Rothe (#18), Spurious (#19), Salsonic (#20)

Report Created: Wed 16 November 2022 18:36 GM (Note: Timing is based on position data)



SCN Saddle cloth number
DNF Did not finish
DNT Did not track





Race 7: ZOUSAIN FIRST YEARLINGS SELLING 2023 BENCHMARK 70 Handicap - 1650m

16 November 2022 - 16:49



Track Rating: Good 4, Weather: Fine, Rail Position: +7.5m Entire Course

Section Field		3				200m 0:13.03 (0:13.03)			Last 600m 0:37.10	
Rank	TAB	B Horse/Jockey	Barrier	Top Speed [km/h]	Fastest Section		Margin			Distance Travelled [m]
1	3	IRISH PLAYBOY	8	66.7	0:11.05	0:12.72 [2]	1:38.69		0:36.37	
		Boris Thornton		1200m	1200m	(0:12.72)				
2	8	CONFUSION	9	68.3	0:11.09	0:12.50 [6]	0.58L		0:36.14	+7
		Stephanie Thornton		Overall	1200m	(0:12.50)				
3	2	ALDERMAN	7	67.9	0:11.01	0:12.82 [4]	0.77L		0:36.78	+6
		Angela Jones		Overall	1200m	(0:12.82)				
4	6	STEINBRENNER	14	66.7	0:10.99	0:12.64 [5]	0.87L		0:36.66	+9
		Robbie Fradd		1200m	1400m	(0:12.64)				
5	5	LE HEROS	18	67.2	0:10.92	0:13.35 [1]	1.87L		0:37.42	+1
		Melea Castle		Overall	1200m	(0:13.35)				
6	9	HALLOWED GIRL	5	65.4	0:10.99	0:12.51 [9]	2.11L		0:36.09	-2
		Larry Cassidy		Overall	1400m	(0:12.51)				
7	7	AMERICAN SAINT	6	65.6	0:11.10	0:12.85 [7]	2.99L		0:36.73	+3
		Andrew Mallyon		Overall	1200m	(0:12.85)				
8	12	HAPPY CANDY	1	65.8	0:11.06	0:13.51 [3]	4.83L		0:37.44	-1
		Kyle Wilson-Taylor		1200m	1400m	(0:13.51)				
9	11	HE IS	15	66.3	0:11.06	0:12.81 [12]	6.28L		0:36.75	+3
		Tegan Harrison		1400m	1400m	(0:12.81)				
10	1	MILITARY KINGS	19	67.0	0:11.14	0:12.66 [11]	7.44L		0:36.74	+7
		Paul Hamblin		1400m	1400m	(0:12.66)				

Scratched: Safin (#4), Green Flash (#13), Chasing Jackley (#14), Endless Mystery (#16), Danezel (#17), Flying Rothe (#18), Spurious (#19), Salsonic (#20)

Report Created: Wed 16 November 2022 18:36 GM (Note: Timing is based on position data)

[] Ranking at each section and finish .:-..- No data available at this section

NA No data available

SCN Saddle cloth number
DNF Did not finish
DNT Did not track



Page 31/35

 Section
 200m
 Last 600m

 Field Times
 0:13.03 (0:13.03)
 0:37.10

Report Created: Wed 16 November 2022 18:36 GM (Note: Timing is based on position data)

[] Ra

NA

Ranking at each section and finish No data available at this section

No data available

SCN

Saddle cloth number

DNF Did not finishDNT Did not track





Race 7: ZOUSAIN FIRST YEARLINGS SELLING 2023 BENCHMARK 70 Handicap - 1650m

16 November 2022 - 16:49



Track Rating: Good 4, Weather: Fine, Rail Position: +7.5m Entire Course

Secti Field	on Times	3				200m 0:13.03 (0:13.03)		Last 600 0:37.10	
Rank	TAE	B Horse/Jockey	Barrier	Top Speed [km/h]	Fastest Section		Margin		Distance Travelled [m]
11	15	CARNEROS	11	68.6	0:10.81	0:14.01 [8]	9.93L	0:38.59	+7
		James Orman		Overall	1200m	(0:14.01)			
12	10	KITZBUHEL	10	66.8	0:11.05	0:14.38 [10]	13.16L	0:38.74	+5
		Ryan Maloney		Overall	1200m	(0:14.38)			

Scratched: Safin (#4), Green Flash (#13), Chasing Jackley (#14), Endless Mystery (#16), Danezel (#17), Flying Rothe (#18), Spurious (#19), Salsonic (#20)

Report Created: Wed 16 November 2022 18:36 GM (Note: Timing is based on position data)

[] Ranking at each section and finish:---- No data available at this sectionNo data available

SCN Saddle cloth number
DNF Did not finish
DNT Did not track





Doomben QLD Professional Race 8: NOVA 106.9 NYE PARTY ON SALE NOW Class 1 Handicap - 1200m



16 November 2022 - 17:32

Track Rating: Good 4, Weather: Fine, Rail Position: +7.5m Entire Course

Section Field		5				Overall 1:09.66 (0:13.27)	1000m 0:56.39 (0:10.83)	800m 0:45.56 (0:11.00)	600m 0:34.56 (0:11.24)	400m 0:23.32 (0:11.27)	200m 0:12.05 (0:12.05)		Last 600m 0:34.56	
Rank	TAE	B Horse/Jockey	Barrier	Top Speed [km/h]	Fastest Section							Margin		Distance Travelled [m]
1	9	DRAMMATICA	1	68.4	0:10.90	1:09.66 [1]	0:56.01 [5]	0:45.11 [6]	0:34.03 [6]	0:22.89 [6]	0:11.84 [2]	1:09.66	0:34.03	
		James Orman		Overall	1000m	(0:13.65)	(0:10.90)	(0:11.08)	(0:11.14)	(0:11.05)	(0:11.84)			
2	6	BIG SHORT	18	70.3	0:10.83	1:09.69 [2]	0:56.42 [1]	0:45.59 [1]	0:34.59 [1]	0:23.35 [1]	0:12.08 [1]	0.18L	0:34.59	-1
		Kyle Wilson-Taylor		Overall	1000m	(0:13.27)	(0:10.83)	(0:11.00)	(0:11.24)	(0:11.27)	(0:12.08)			
3	2	BORN A WARRIOR	4	70.3	0:10.77	1:10.11 [3]	0:56.11 [8]	0:45.34 [8]	0:34.17 [8]	0:23.15 [9]	0:12.04 [6]	2.65L	0:34.17	-2
		Ryan Wiggins		1000m	1000m	(0:14.00)	(0:10.77)	(0:11.17)	(0:11.02)	(0:11.11)	(0:12.04)			
4	4	BILLY'S BRO	3	69.0	0:10.80	1:10.17 [4]	0:56.66 [4]	0:45.86 [3]	0:34.93 [4]	0:23.70 [3]	0:12.30 [3]	3L	0:34.93	-3
		Robbie Fradd		Overall	1000m	(0:13.51)	(0:10.80)	(0:10.93)	(0:11.23)	(0:11.40)	(0:12.30)			
5	10	QUEENSLANDER	12	70.9	0:10.75	1:10.49 [5]	0:57.12 [2]	0:46.37 [2]	0:35.36 [2]	0:24.13 [2]	0:12.63 [4]	4.88L	0:35.36	-2
		Georgina Cartwright		Overall	1000m	(0:13.37)	(0:10.75)	(0:11.01)	(0:11.23)	(0:11.50)	(0:12.63)			
6	21	SPARKY GIRL	8	69.8	0:10.79	1:10.59 [6]	0:56.22 [10]	0:45.43 [10]	0:34.28 [10]	0:23.22 [10]	0:12.11 [10]	5.47L	0:34.28	-4
		Jason Taylor		1000m	1000m	(0:14.37)	(0:10.79)	(0:11.15)	(0:11.06)	(0:11.11)	(0:12.11)			
7	5	SACRED OATH	7	69.3	0:10.90	1:10.67 [7]	0:57.26 [3]	0:46.36 [4]	0:35.43 [5]	0:24.14 [5]	0:12.67 [5]	5.94L	0:35.43	+4
		Ryan Maloney		Overall	1000m	(0:13.41)	(0:10.90)	(0:10.93)	(0:11.29)	(0:11.47)	(0:12.67)			
8	11	SECRET NOTE	11	69.4	0:10.74	1:10.72 [8]	0:56.51 [9]	0:45.77 [9]	0:34.71 [9]	0:23.79 [7]	0:12.41 [7]	6.24L	0:34.71	+2
		Boris Thornton		1000m	1000m	(0:14.21)	(0:10.74)	(0:11.06)	(0:10.92)	(0:11.38)	(0:12.41)			
9	1	READILY AVAILABULL	5	69.1	0:10.81	1:10.84 [9]	0:56.91 [7]	0:46.10 [7]	0:34.94 [7]	0:23.83 [8]	0:12.40 [9]	6.94L	0:34.94	+3
		Angela Jones		1000m	1000m	(0:13.93)	(0:10.81)	(0:11.16)	(0:11.11)	(0:11.43)	(0:12.40)			
10	16	BOLD RANSOM	9	70.5	0:10.79	1:12.20 [10]	0:58.48 [6]	0:47.69 [5]	0:36.90 [3]	0:25.58 [4]	0:13.78 [8]	14.94L	0:36.90	+4
		Tegan Harrison		1000m	1000m	(0:13.72)	(0:10.79)	(0:10.79)	(0:11.32)	(0:11.80)	(0:13.78)			

Scratched: Charlie's Case (#3), Spicy Sonic (#7), Bulikov (#8), Najah (#12), Controlocracy (#13), Templar (#14), Vain Fox (#15), Fastling (#17), Sirianni (#18), I'm A Foxygirl (#19), Claudius (#20)

Report Created: Wed 16 November 2022 18:36 GM (Note: Timing is based on position data)

[] Ranking at each section and finish .:-..- No data available at this section

NA No data available

SCN Saddle cloth number
DNF Did not finish

DNT Did not track



Page 34/35

Section	Overall	1000m	800m	600m	400m	200m	Last 600m
Field Times	1:09.66	0:56.39	0:45.56	0:34.56	0:23.32	0:12.05	0:34.56
	(0.13.27)	(0.10.83)	(0.11.00)	(0.11.24)	(0.11.27)	(0.12.05)	

Report Created: Wed 16 November 2022 18:36 GM (Note: Timing is based on position data)

[] -:--.--NA Ranking at each section and finish No data available at this section No data available SCN

Saddle cloth number

DNF Did not finishDNT Did not track

