

Race 1: LADBROKES MATES MODE BENCHMARK 78 Handicap - 1050m



18 March 2023 - 11:53

Track Rating: Soft 5, Weather: Fine, Rail Position: +1.5m Entire Course

Section Field		s				Overall 0:59.75 (0:04.84)	1000m 0:54.91 (0:10.83)	800m 0:44.08 (0:10.79)	600m 0:33.29 (0:10.91)	400m 0:22.38 (0:10.85)	200m 0:11.53 (0:11.53)		Last 600m 0:33.29	
Rank	TAB	Horse/Jockey	Barrier	Top Speed [km/h]	Fastest Section							Margin		Distance Travelled [m]
1	11	SITUATION ROOM	16	69.9	0:05.09	0:59.75 [1]	0:54.66 [8]	0:43.98 [2]	0:33.29 [1]	0:22.38 [1]	0:11.53 [1]	0:59.75	0:33.29	
		Angela Jones		1000m	Overall	(0:05.09)	(0:10.68)	(0:10.69)	(0:10.91)	(0:10.85)	(0:11.53)			
2	14	PUTONTHEREDLIGHT	4	69.0	0:05.17	0:59.93 [2]	0:54.76 [9]	0:43.70 [8]	0:32.91 [8]	0:22.09 [7]	0:11.32 [6]	1.06L	0:32.91	-9
		Kyle Wilson-Taylor		1000m	Overall	(0:05.17)	(0:11.06)	(0:10.79)	(0:10.82)	(0:10.77)	(0:11.32)			
3	6	HOLD ON HONEY	1	69.4	0:04.94	0:59.97 [3]	0:55.03 [3]	0:43.99 [6]	0:33.24 [6]	0:22.36 [6]	0:11.64 [2]	1.29L	0:33.24	-5
		Boris Thornton		400m	Overall	(0:04.94)	(0:11.04)	(0:10.75)	(0:10.88)	(0:10.72)	(0:11.64)			
4	13	RUBY JULY	13	70.9	0:05.54	1:00.02 [4]	0:54.48 [12]	0:43.47 [11]	0:32.76 [11]	0:21.89 [12]	0:11.18 [11]	1.54L	0:32.76	+3
		Melea Castle		800m	Overall	(0:05.54)	(0:11.01)	(0:10.71)	(0:10.87)	(0:10.71)	(0:11.18)			
5	15	NASHIRA	10	70.4	0:05.33	1:00.05 [5]	0:54.72 [11]	0:43.46 [12]	0:32.75 [12]	0:22.05 [10]	0:11.33 [10]	1.72L	0:32.75	+1
		Ben Thompson		800m	Overall	(0:05.33)	(0:11.26)	(0:10.71)	(0:10.70)	(0:10.72)	(0:11.33)			
6	2	SHAMROCK LU	15	69.0	0:05.06	1:00.14 [6]	0:55.08 [6]	0:43.96 [7]	0:33.15 [7]	0:22.21 [9]	0:11.41 [9]	2.26L	0:33.15	-1
		James Orman		800m	Overall	(0:05.06)	(0:11.12)	(0:10.81)	(0:10.94)	(0:10.80)	(0:11.41)			
7	1	GEMELON BOLT	3	68.6	0:04.84	1:00.21 [7]	0:55.37 [1]	0:44.54 [1]	0:33.61 [3]	0:22.65 [5]	0:11.68 [3]	2.71L	0:33.61	-3
		Marnu Potgieter		1000m	Overall	(0:04.84)	(0:10.83)	(0:10.93)	(0:10.96)	(0:10.97)	(0:11.68)			
8	16	CARRIBEAN KING	7	69.3	0:05.18	1:00.33 [8]	0:55.15 [10]	0:43.97 [9]	0:33.24 [9]	0:22.45 [8]	0:11.68 [7]	3.39L	0:33.24	+0
		Damien Thornton		800m	Overall	(0:05.18)	(0:11.18)	(0:10.73)	(0:10.79)	(0:10.77)	(0:11.68)			
9	3	ZUMA CALIFORNIA	5	69.9	0:05.60	1:00.35 [9]	0:54.75 [13]	0:43.64 [13]	0:32.95 [13]	0:22.11 [13]	0:11.46 [13]	3.52L	0:32.95	-2
		Cejay Graham		800m	Overall	(0:05.60)	(0:11.11)	(0:10.69)	(0:10.84)	(0:10.65)	(0:11.46)			
10	7	PRINCESS BOJACK	9	69.9	0:04.90	1:00.48 [10]	0:55.58 [2]	0:44.47 [4]	0:33.68 [5]	0:22.80 [4]	0:11.79 [4]	4.28L	0:33.68	+3
		Larry Cassidy		800m	Overall	(0:04.90)	(0:11.11)	(0:10.79)	(0:10.88)	(0:11.01)	(0:11.79)			

Scratched: Calescent (#8), Ned's Gully (#9), Headwall (#12)

Report Created: Sat 18 March 2023 17:18 GMT+10 (Note: Timing is based on position data)

[] Ranking at each section and finish .:-..- No data available at this section

NA

No data available at this se No data available SCN Saddle cloth number
DNF Did not finish

DNF Did not finish

DNT Did not track



Page 1/21



Race 1: LADBROKES MATES MODE BENCHMARK 78 Handicap - 1050m



18 March 2023 - 11:53

Track Rating: Soft 5, Weather: Fine, Rail Position: +1.5m Entire Course

Section Field		5				Overall 0:59.75 (0:04.84)	1000m 0:54.91 (0:10.83)	800m 0:44.08 (0:10.79)	600m 0:33.29 (0:10.91)	400m 0:22.38 (0:10.85)	200m 0:11.53 (0:11.53)		Last 600m 0:33.29	
Rank	TAE	3 Horse/Jockey	Barrier	Top Speed [km/h]	Fastest Section							Margin		Distance Travelled [m]
11	4	CRACKER ESSGEE	6	68.3	0:05.03	1:00.51 [11]	0:55.48 [5]	0:44.53 [5]	0:33.84 [4]	0:22.89 [3]	0:11.81 [8]	4.47L	0:33.84	-2
		Mark Du Plessis		1000m	Overall	(0:05.03)	(0:10.95)	(0:10.69)	(0:10.95)	(0:11.08)	(0:11.81)			
12	5	HIDDEN EYES	2	68.5	0:05.06	1:00.64 [12]	0:55.58 [7]	0:44.18 [10]	0:33.47 [10]	0:22.59 [11]	0:11.85 [12]	5.21L	0:33.47	-7
		Adin Thompson		800m	Overall	(0:05.06)	(0:11.40)	(0:10.71)	(0:10.88)	(0:10.74)	(0:11.85)			
13	10	THE BILLIONAIRE	11	69.9	0:04.95	1:00.88 [13]	0:55.93 [4]	0:44.92 [3]	0:34.33 [2]	0:23.46 [2]	0:12.29 [4]	6.62L	0:34.33	-5
		Samantha Collett		800m	Overall	(0:04.95)	(0:11.01)	(0:10.59)	(0:10.87)	(0:11.17)	(0:12.29)			

Scratched: Calescent (#8), Ned's Gully (#9), Headwall (#12)



Ranking at each section and finish
No data available at this section

•

SCN Saddle cloth number
DNF Did not finish

DNF DNT

Did not track





Race 2: MAGIC MILLIONS GOLD COAST PLATE - 2000m



18 March 2023 - 12:33

Track Rating: Soft 5, Weather: Fine, Rail Position: +1.5m Entire Course

Section Field		S				Overall 2:02.03 (0:14.59)	1800m 1:47.44 (0:11.66)	1600m 1:35.78 (0:12.15)	1400m 1:23.63 (0:12.72)	1200m 1:10.91 (0:12.35)	1000m 0:58.56 (0:12.06)	800m 0:46.50 (0:12.16)	Last 600m 0:34.34	
Rank	TAB	B Horse/Jockey	Barrier	Top Speed [km/h]	Fastest Section									Distance Travelled [m]
1	7	NAVAJO PEAK	8	66.3	0:11.10	2:02.03 [1]	1:47.44 [1]	1:35.78 [2]	1:23.43 [2]	1:10.78 [2]	0:58.32 [3]	0:46.23 [3]	0:34.09	
		Ben Thompson		400m	400m	(0:14.59)	(0:11.66)	(0:12.35)	(0:12.65)	(0:12.46)	(0:12.09)	(0:12.14)		
2	8	SOUTHERN STOCK	3	65.7	0:11.16	2:02.21 [2]	1:47.07 [7]	1:35.07 [7]	1:22.78 [7]	1:10.39 [6]	0:58.74 [1]	0:46.68 [1]	0:34.52	-9
		Mark Du Plessis		400m	400m	(0:15.14)	(0:12.00)	(0:12.29)	(0:12.39)	(0:11.65)	(0:12.06)	(0:12.16)		
3	3	FAST TALKING	4	66.0	0:11.13	2:02.52 [3]	1:47.86 [2]	1:35.92 [3]	1:23.57 [3]	1:11.08 [3]	0:58.62 [4]	0:46.50 [5]	0:34.29	-6
		Kyle Wilson-Taylor		400m	400m	(0:14.66)	(0:11.94)	(0:12.35)	(0:12.49)	(0:12.46)	(0:12.12)	(0:12.21)		
4	5	MUBARIZ	1	64.6	0:11.26	2:02.57 [4]	1:47.80 [4]	1:35.88 [4]	1:23.53 [4]	1:11.07 [4]	0:58.66 [5]	0:46.58 [4]	0:34.52	-14
		Samantha Collett		400m	400m	(0:14.77)	(0:11.92)	(0:12.35)	(0:12.46)	(0:12.41)	(0:12.08)	(0:12.06)		
5	1	MOHICAN HEIGHTS	2	65.9	0:11.03	2:02.59 [5]	1:47.59 [5]	1:35.68 [5]	1:23.40 [5]	1:10.84 [5]	0:58.34 [6]	0:46.21 [6]	0:34.09	-11
		James Orman		400m	400m	(0:15.00)	(0:11.91)	(0:12.28)	(0:12.56)	(0:12.50)	(0:12.13)	(0:12.12)		
6	2	TEARS OF LOVE	7	64.6	0:11.28	2:02.63 [6]	1:47.96 [3]	1:36.38 [1]	1:24.23 [1]	1:11.51 [1]	0:59.07 [2]	0:47.09 [2]	0:34.93	-14
		Larry Cassidy		400m	400m	(0:14.67)	(0:11.58)	(0:12.15)	(0:12.72)	(0:12.44)	(0:11.98)	(0:12.16)		
7	4	BARADE	5	64.8	0:11.29	2:03.37 [7]	1:48.08 [8]	1:36.00 [8]	1:23.70 [8]	1:11.22 [8]	0:58.93 [8]	0:46.79 [8]	0:34.90	-7
		Justin Huxtable		600m	600m	(0:15.29)	(0:12.08)	(0:12.30)	(0:12.48)	(0:12.29)	(0:12.14)	(0:11.89)		
8	6	CHAYSE 'N' NOAH	6	64.4	0:11.42	2:04.09 [8]	1:48.96 [6]	1:36.99 [6]	1:24.70 [6]	1:12.21 [7]	0:59.74 [7]	0:47.62 [7]	0:35.46	-13
		Karl Zechner		400m	400m	(0:15.13)	(0:11.97)	(0:12.29)	(0:12.49)	(0:12.47)	(0:12.12)	(0:12.16)		

Report Created: Sat 18 March 2023 17:18 GMT+10 (Note: Timing is based on position data)

[] Ranking at each section and finish
---- No data available at this section

NA

No data available at this section No data available





Race 2: MAGIC MILLIONS GOLD COAST PLATE - 2000m



18 March 2023 - 12:33

Track Rating: Soft 5, Weather: Fine, Rail Position: +1.5m Entire Course

Section Field		es				600m 0:34.34 (0:11.59)	400m 0:22.75 (0:11.24)	200m 0:11.51 (0:11.51)		Last 600m 0:34.34	
Rank	TA	AB Horse/Jockey	Barrier	Top Speed [km/h]	Fastest Section				Margin		Distance Travelled [m]
1	7	7 NAVAJO PEAK	8	66.3	0:11.10	0:34.09 [3]	0:22.58 [3]	0:11.48 [2]	2:02.03	0:34.09	
		Ben Thompson		400m	400m	(0:11.51)	(0:11.10)	(0:11.48)			
2	8	SOUTHERN STOCK	3	65.7	0:11.16	0:34.52 [1]	0:22.85 [2]	0:11.69 [1]	1.09L	0:34.52	-9
		Mark Du Plessis		400m	400m	(0:11.67)	(0:11.16)	(0:11.69)			
3	3	FAST TALKING	4	66.0	0:11.13	0:34.29 [5]	0:22.86 [5]	0:11.73 [4]	2.93L	0:34.29	-6
		Kyle Wilson-Taylor		400m	400m	(0:11.43)	(0:11.13)	(0:11.73)			
4	5	5 MUBARIZ	1	64.6	0:11.26	0:34.52 [4]	0:23.00 [4]	0:11.74 [5]	3.17L	0:34.52	-14
		Samantha Collett		400m	400m	(0:11.52)	(0:11.26)	(0:11.74)			
5	1	MOHICAN HEIGHTS	2	65.9	0:11.03	0:34.09 [7]	0:22.64 [7]	0:11.61 [6]	3.33L	0:34.09	-11
		James Orman		400m	400m	(0:11.45)	(0:11.03)	(0:11.61)			
6	2	2 TEARS OF LOVE	7	64.6	0:11.28	0:34.93 [2]	0:23.35 [1]	0:12.07 [3]	3.58L	0:34.93	-14
		Larry Cassidy		400m	400m	(0:11.58)	(0:11.28)	(0:12.07)			
7	4	4 BARADE	5	64.8	0:11.29	0:34.90 [6]	0:23.61 [6]	0:12.23 [7]	7.92L	0:34.90	-7
		Justin Huxtable		600m	600m	(0:11.29)	(0:11.38)	(0:12.23)			
8	6	CHAYSE 'N' NOAH	6	64.4	0:11.42	0:35.46 [8]	0:23.71 [8]	0:12.29 [8]	12.12L	0:35.46	-13
		Karl Zechner		400m	400m	(0:11.75)	(0:11.42)	(0:12.29)			

Report Created: Sat 18 March 2023 17:18 GMT+10 (Note: Timing is based on position data)

[] Ranking at each section and finish .:-..- No data available at this section

NA

No data available at this s

No data available





Race 3: JIM ROBERTS 35 YEARS OF SERVICE Class 6 Handicap - 1600m

18 March 2023 - 13:11



Track Rating: Soft 5, Weather: Fine, Rail Position: +1.5m Entire Course

Section Field		5				Overall 1:34.18 (0:13.67)	1400m 1:20.51 (0:10.87)	1200m 1:09.64 (0:11.14)	1000m 0:58.50 (0:11.64)	800m 0:46.86 (0:11.88)	600m 0:34.98 (0:11.75)	400m 0:23.23 (0:11.38)	Last 600m 0:34.98	
Rank	TAB	Horse/Jockey	Barrier	Top Speed [km/h]	Fastest Section									Distance Travelled [m]
1	3	RED WAVE	4	65.3	0:11.20	1:34.18 [1]	1:20.14 [7]	1:08.85 [7]	0:57.46 [7]	0:46.26 [5]	0:34.53 [4]	0:22.94 [3]	0:34.53	
		Ben Thompson		1000m	1000m	(0:14.04)	(0:11.29)	(0:11.39)	(0:11.20)	(0:11.73)	(0:11.59)	(0:11.24)		
2	10	SECRET TALES	5	65.9	0:11.14	1:34.52 [2]	1:20.17 [8]	1:09.03 [8]	0:57.49 [9]	0:46.27 [9]	0:34.54 [6]	0:23.00 [4]	0:34.54	-2
		Taylor Marshall		1400m	1400m	(0:14.35)	(0:11.14)	(0:11.54)	(0:11.22)	(0:11.73)	(0:11.54)	(0:11.21)		
3	8	APPLICATIONS	3	67.2	0:10.87	1:34.70 [3]	1:21.03 [1]	1:10.16 [1]	0:59.02 [1]	0:47.38 [1]	0:35.50 [1]	0:23.75 [1]	0:35.50	-4
		Damien Thornton		Overall	1400m	(0:13.67)	(0:10.87)	(0:11.14)	(0:11.64)	(0:11.88)	(0:11.75)	(0:11.38)		
4	5	MAGIC CONQUEROR	11	67.7	0:10.84	1:35.00 [4]	1:21.30 [2]	1:10.46 [2]	0:59.29 [2]	0:47.58 [2]	0:35.55 [2]	0:23.93 [2]	0:35.55	+0
		Larry Cassidy		Overall	1400m	(0:13.70)	(0:10.84)	(0:11.17)	(0:11.71)	(0:12.03)	(0:11.62)	(0:11.45)		
5	1	BOTTEGA	6	67.5	0:11.14	1:35.17 [5]	1:20.82 [9]	1:09.68 [9]	0:58.47 [6]	0:47.32 [4]	0:35.28 [5]	0:23.49 [6]	0:35.28	+7
		Angela Jones		1000m	1400m	(0:14.35)	(0:11.14)	(0:11.21)	(0:11.15)	(0:12.04)	(0:11.79)	(0:11.49)		
6	7	ROSE OF DUPORTH	2	66.1	0:11.08	1:35.28 [6]	1:21.25 [6]	1:10.17 [5]	0:58.63 [5]	0:47.09 [8]	0:35.04 [10]	0:23.19 [11]	0:35.04	+2
		Mark Du Plessis		1400m	1400m	(0:14.03)	(0:11.08)	(0:11.54)	(0:11.54)	(0:12.05)	(0:11.85)	(0:11.36)		
7	11	BOLD HALO	1	66.3	0:11.10	1:35.58 [7]	1:21.70 [4]	1:10.60 [4]	0:59.05 [4]	0:47.55 [6]	0:35.58 [7]	0:23.81 [7]	0:35.58	-2
		Nikita Beriman		1400m	1400m	(0:13.88)	(0:11.10)	(0:11.55)	(0:11.50)	(0:11.97)	(0:11.77)	(0:11.48)		
8	2	WREN'S DAY	9	65.6	0:11.31	1:35.77 [8]	1:21.81 [5]	1:10.47 [6]	0:59.02 [8]	0:47.71 [7]	0:35.73 [8]	0:23.93 [8]	0:35.73	+7
		Marnu Potgieter		1400m	1000m	(0:13.96)	(0:11.34)	(0:11.45)	(0:11.31)	(0:11.98)	(0:11.80)	(0:11.61)		
9	9	THE CULLINAN	10	66.5	0:10.99	1:35.97 [9]	1:21.20 [11]	1:10.21 [10]	0:58.77 [11]	0:47.53 [10]	0:35.72 [9]	0:24.03 [10]	0:35.72	+6
		Samantha Collett		1400m	1400m	(0:14.77)	(0:10.99)	(0:11.44)	(0:11.24)	(0:11.81)	(0:11.69)	(0:11.60)		
10	4	SPANISH POINT	7	65.6	0:11.05	1:36.04 [10]	1:21.34 [10]	1:10.29 [11]	0:58.87 [10]	0:47.47 [11]	0:35.82 [11]	0:24.23 [9]	0:35.82	-2
		Jaden Lloyd		1400m	1400m	(0:14.70)	(0:11.05)	(0:11.42)	(0:11.40)	(0:11.65)	(0:11.59)	(0:11.52)		

Report Created: Sat 18 March 2023 17:18 GMT+10 (Note: Timing is based on position data)

[] Ranking at each section and finish .:-..- No data available at this section

NA No data available





Race 3: JIM ROBERTS 35 YEARS OF SERVICE Class 6 Handicap - 1600m

18 March 2023 - 13:11

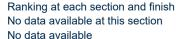


Track Rating: Soft 5, Weather: Fine, Rail Position: +1.5m Entire Course

Sect Field	ion Time:	s				Overall 1:34.18 (0:13.67)	1400m 1:20.51 (0:10.87)	1200m 1:09.64 (0:11.14)	1000m 0:58.50 (0:11.64)	800m 0:46.86 (0:11.88)	600m 0:34.98 (0:11.75)	400m 0:23.23 (0:11.38)	Last 600m 0:34.98	
Ran	k TAE	B Horse/Jockey	Barrier	Top Speed [km/h]	Fastest Section									Distance Travelled [m]
11	6	NO GOING BACK	8	67.0	0:10.92	1:39.89 [11]	1:26.15 [3]	1:15.23 [3]	1:04.02 [3]	0:52.28 [3]	0:40.28 [3]	0:28.45 [4]	0:40.28	+1
		Cejay Graham		1400m	1400m	(0:13.74)	(0:10.92)	(0:11.21)	(0:11.74)	(0:12.00)	(0:11.83)	(0:12.46)		







SCN Saddle cloth number

DNF D

Did not finish Did not track





Race 3: JIM ROBERTS 35 YEARS OF SERVICE Class 6 Handicap - 1600m

18 March 2023 - 13:11



Track Rating: Soft 5, Weather: Fine, Rail Position: +1.5m Entire Course

 Section
 200m
 Last 600m

 Field Times
 0:11.85 (0:11.85)
 0:34.98

Rank	TAB	Horse/Jockey	Barrier	Top Speed [km/h]	Fastest Section		Margin		Distance Travelled [m]
1	3	RED WAVE	4	65.3	0:11.20	0:11.70 [2]	1:34.18	0:34	.53
		Ben Thompson		1000m	1000m	(0:11.70)			
2	10	SECRET TALES	5	65.9	0:11.14	0:11.79 [4]	2L	0:34	.54 -2
		Taylor Marshall		1400m	1400m	(0:11.79)			
3	8	APPLICATIONS	3	67.2	0:10.87	0:12.37 [1]	3.07L	0:35	.50 -4
		Damien Thornton		Overall	1400m	(0:12.37)			
4	5	MAGIC CONQUEROR	11	67.7	0:10.84	0:12.48 [3]	4.83L	0:35	.55 +0
		Larry Cassidy		Overall	1400m	(0:12.48)			
5	1	BOTTEGA	6	67.5	0:11.14	0:12.00 [5]	5.84L	0:35	.28 +7
		Angela Jones		1000m	1400m	(0:12.00)			
6	7	ROSE OF DUPORTH	2	66.1	0:11.08	0:11.83 [9]	6.46L	0:35	.04 +2
		Mark Du Plessis		1400m	1400m	(0:11.83)			
7	11	BOLD HALO	1	66.3	0:11.10	0:12.33 [6]	8.23L	0:35	.58 -2
		Nikita Beriman		1400m	1400m	(0:12.33)			
8	2	WREN'S DAY	9	65.6	0:11.31	0:12.32 [8]	9.37L	0:35	.73 +7
		Marnu Potgieter		1400m	1000m	(0:12.32)			
9	9	THE CULLINAN	10	66.5	0:10.99	0:12.43 [10]	10.55L	0:35	.72 +6
		Samantha Collett		1400m	1400m	(0:12.43)			
10	4	SPANISH POINT	7	65.6	0:11.05	0:12.71 [7]	10.96L	0:35	.82 -2
		Jaden Lloyd		1400m	1400m	(0:12.71)			

Report Created: Sat 18 March 2023 17:18 GMT+10 (Note: Timing is based on position data)

[] Ranking at each section and finish
No data available at this section

NA

No data available at this section

No data available





Race 3: JIM ROBERTS 35 YEARS OF SERVICE Class 6 Handicap -1600m

18 March 2023 - 13:11



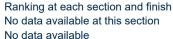
Track Rating: Soft 5, Weather: Fine, Rail Position: +1.5m Entire Course

200m Last 600m Section 0:11.85 **Field Times** 0:34.98 (0:11.85)

Rar	nk ⁻	ТАВ	Horse/Jockey	Barrier	Top Speed [km/h]	Fastest Section	, ,	Margin		Distance Travelled [m]
11	1	6	NO GOING BACK	8	67.0	0:10.92	0:15.99 [11]	33.58L	0:40.28	+1
			Cejay Graham		1400m	1400m	(0:15.99)			







Saddle cloth number

DNF

SCN

Did not finish DNT Did not track





Race 4: PAT WELSH Class 3 Plate - 1200m

18 March 2023 - 13:48



Track Rating: Soft 5, Weather: Fine, Rail Position: +1.5m Entire Course

Sect Field	tion d Tim	es				Overall 1:09.08 (0:13.35)	1000m 0:55.73 (0:10.26)	800m 0:45.47 (0:10.92)	600m 0:34.55 (0:11.27)	400m 0:23.28 (0:11.32)	200m 0:11.96 (0:11.96)		Last 600m 0:34.55	
Ran	k T	AB Horse/Jockey	Barrier	Top Speed [km/h]	Fastest Section							Margin		Distance Travelled [m]
1	1	8 STORMY ROCK	6	69.0	0:10.73	1:09.08 [1]	0:55.14 [14]	0:44.41 [14]	0:33.42 [12]	0:22.17 [11]	0:11.37 [11]	1:09.08	0:33.42	
		Jaden Lloyd		1000m	1000m	(0:13.94)	(0:10.73)	(0:10.99)	(0:11.25)	(0:10.80)	(0:11.37)			
2		2 AMORTAL	12	70.1	0:10.46	1:09.16 [2]	0:55.69 [4]	0:45.23 [4]	0:34.37 [3]	0:23.21 [3]	0:12.00 [2]	0.45L	0:34.37	+0
		Ben Thompson		1000m	1000m	(0:13.47)	(0:10.46)	(0:10.86)	(0:11.16)	(0:11.21)	(0:12.00)			
3		4 BUYING TIME	3	69.5	0:10.69	1:09.16 [3]	0:55.58 [8]	0:44.89 [8]	0:33.92 [8]	0:22.78 [7]	0:11.79 [5]	0.5L	0:33.92	-1
		Boris Thornton		Overall	1000m	(0:13.58)	(0:10.69)	(0:10.97)	(0:11.14)	(0:10.99)	(0:11.79)			
4		1 ALLUSIONIST	14	70.6	0:10.55	1:09.17 [4]	0:55.58 [9]	0:45.03 [6]	0:34.17 [6]	0:23.02 [4]	0:11.95 [3]	0.54L	0:34.17	+2
		Brodie Loy		1000m	1000m	(0:13.59)	(0:10.55)	(0:10.86)	(0:11.15)	(0:11.07)	(0:11.95)			
5	1	5 SMASHINGPLATES	1	69.7	0:10.56	1:09.23 [5]	0:55.77 [3]	0:45.21 [5]	0:34.30 [5]	0:23.03 [6]	0:11.85 [6]	0.91L	0:34.30	+0
		Nikita Beriman		Overall	1000m	(0:13.46)	(0:10.56)	(0:10.91)	(0:11.27)	(0:11.18)	(0:11.85)			
6	•	1 EYE PEA OH	13	72.5	0:10.24	1:09.41 [6]	0:56.04 [2]	0:45.80 [1]	0:34.88 [1]	0:23.61 [1]	0:12.29 [1]	1.94L	0:34.88	-2
		James Orman		1000m	1000m	(0:13.37)	(0:10.24)	(0:10.92)	(0:11.27)	(0:11.32)	(0:12.29)			
7		5 DOMINARCHER	5	69.0	0:10.68	1:09.43 [7]	0:55.59 [13]	0:44.91 [12]	0:33.79 [11]	0:22.70 [10]	0:11.72 [10]	2.04L	0:33.79	+2
		Justin Huxtable		1000m	1000m	(0:13.84)	(0:10.68)	(0:11.12)	(0:11.09)	(0:10.98)	(0:11.72)			
8	•	7 SABALENKA	10	68.9	0:10.81	1:09.55 [8]	0:55.82 [11]	0:45.01 [13]	0:33.66 [14]	0:22.61 [13]	0:11.72 [13]	2.76L	0:33.66	+7
		Mark Du Plessis		1000m	1000m	(0:13.73)	(0:10.81)	(0:11.35)	(0:11.05)	(0:10.89)	(0:11.72)			
9	2	23 UNCLE BUD	2	69.1	0:10.69	1:09.56 [9]	0:55.79 [12]	0:45.10 [10]	0:34.08 [9]	0:22.87 [9]	0:11.86 [9]	2.8L	0:34.08	+0
		Samantha Collett		1000m	1000m	(0:13.77)	(0:10.69)	(0:11.02)	(0:11.21)	(0:11.01)	(0:11.86)			
10	2	20 BRONZE DRAGON	22	68.4	0:10.79	1:09.57 [10]	0:56.09 [5]	0:45.30 [7]	0:34.37 [7]	0:23.15 [8]	0:11.94 [8]	2.88L	0:34.37	+5
		Jim Byrne		1000m	1000m	(0:13.48)	(0:10.79)	(0:10.93)	(0:11.22)	(0:11.21)	(0:11.94)			

Scratched: Beaux Rumble (#3), Magnitudo (#6), Zingalong (#7), Lisztomania (#8), Noble Missile (#9), A Call From Heaven (#10), Xtra Gear (#12), Granite Prince (#13), Heroic Son (#16), Ilikeit Iloveit (#21)

Report Created: Sat 18 March 2023 17:18 GMT+10 (Note: Timing is based on position data)

[] Ranking at each section and finish .:-..- No data available at this section

NA No data available

SCN Saddle cloth number
DNF Did not finish

DNT Did not track



Page 9/21



Race 4: PAT WELSH Class 3 Plate - 1200m





Track Rating: Soft 5, Weather: Fine, Rail Position: +1.5m Entire Course

Section Field						Overall 1:09.08 (0:13.35)	1000m 0:55.73 (0:10.26)	800m 0:45.47 (0:10.92)	600m 0:34.55 (0:11.27)	400m 0:23.28 (0:11.32)	200m 0:11.96 (0:11.96)		Last 600m 0:34.55	
Rank	TAB	Horse/Jockey	Barrier	Top Speed [km/h]	Fastest Section							Margin		Distance Travelled [m]
11	19	NIPOTINO	11	70.2	0:10.54	1:09.76 [11]	0:56.41 [1]	0:45.87 [3]	0:34.85 [4]	0:23.58 [5]	0:12.26 [7]	4L	0:34.85	-1
		Angela Jones		1000m	1000m	(0:13.35)	(0:10.54)	(0:11.02)	(0:11.27)	(0:11.32)	(0:12.26)			
12	14	MISS TAMBO	7	68.6	0:10.82	1:09.89 [12]	0:56.21 [10]	0:45.39 [11]	0:34.21 [13]	0:22.96 [12]	0:12.07 [12]	4.79L	0:34.21	+7
		Kyle Wilson-Taylor		1000m	1000m	(0:13.68)	(0:10.82)	(0:11.18)	(0:11.25)	(0:10.89)	(0:12.07)			
13	24	CHERRY SODA	16	71.6	0:10.34	1:10.21 [13]	0:56.71 [7]	0:46.37 [2]	0:35.62 [2]	0:24.34 [2]	0:12.93 [4]	6.63L	0:35.62	+3
		Taylor Marshall		1000m	1000m	(0:13.50)	(0:10.34)	(0:10.75)	(0:11.28)	(0:11.41)	(0:12.93)			
14	22	BUNGARRIBEE LAD	4	69.6	0:10.84	1:10.47 [14]	0:56.97 [6]	0:46.13 [9]	0:34.96 [10]	0:23.48 [14]	0:12.34 [14]	8.19L	0:34.96	+3
		Cejay Graham		1000m	1000m	(0:13.50)	(0:10.84)	(0:11.17)	(0:11.48)	(0:11.14)	(0:12.34)			

Scratched: Beaux Rumble (#3), Magnitudo (#6), Zingalong (#7), Lisztomania (#8), Noble Missile (#9), A Call From Heaven (#10), Xtra Gear (#12), Granite Prince (#13), Heroic Son (#16), Ilikeit Iloveit (#21)

Report Created: Sat 18 March 2023 17:18 GMT+10 (Note: Timing is based on position data)

[] Ranking at each section and finish:---- No data available at this sectionNA No data available





Race 5: AQUIS STALLIONS THE GOLD JEWEL - 1350m



18 March 2023 - 14:28

Track Rating: Soft 5, Weather: Fine, Rail Position: +1.5m Entire Course

Section Field		5				Overall 1:18.35 (0:10.71)	1200m 1:07.64 (0:10.68)	1000m 0:56.96 (0:11.45)	800m 0:45.51 (0:11.55)	600m 0:33.96 (0:11.39)	400m 0:22.57 (0:11.07)	Last 600m 0:33.96	
Rank	TAE	B Horse/Jockey	Barrier	Top Speed [km/h]	Fastest Section								Distance Travelled [m]
1	4	LAST CHANCE	2	67.1	0:10.85	1:18.35 [1]	1:07.18 [7]	0:56.21 [6]	0:44.76 [6]	0:33.32 [6]	0:22.16 [5]	0:33.32	
		James Orman		400m	400m	(0:11.17)	(0:10.97)	(0:11.45)	(0:11.44)	(0:11.16)	(0:10.85)		
2	8	STUTTERING	7	67.2	0:10.89	1:18.40 [2]	1:07.51 [4]	0:56.58 [3]	0:45.16 [4]	0:33.75 [3]	0:22.47 [3]	0:33.75	+1
		Mark Du Plessis		400m	Overall	(0:10.89)	(0:10.93)	(0:11.42)	(0:11.41)	(0:11.28)	(0:10.95)		
3	2	MASTER JAMIE	5	69.2	0:10.68	1:18.45 [3]	1:07.74 [1]	0:57.06 [1]	0:45.61 [1]	0:34.06 [2]	0:22.67 [2]	0:34.06	-3
		Les Tilley		1200m	1200m	(0:10.71)	(0:10.68)	(0:11.45)	(0:11.55)	(0:11.39)	(0:11.07)		
4	5	ROMAN AUREUS	1	66.8	0:10.86	1:18.47 [4]	1:07.61 [3]	0:56.66 [3]	0:45.24 [3]	0:33.78 [4]	0:22.54 [4]	0:33.78	+0
		Larry Cassidy		400m	Overall	(0:10.86)	(0:10.95)	(0:11.42)	(0:11.46)	(0:11.24)	(0:11.04)		
5	1	TUMBLER RIDGE	8	70.0	0:10.64	1:18.52 [5]	1:06.98 [9]	0:55.78 [10]	0:44.43 [10]	0:32.88 [10]	0:21.86 [10]	0:32.88	+5
		Boris Thornton		400m	400m	(0:11.54)	(0:11.20)	(0:11.35)	(0:11.55)	(0:11.02)	(0:10.64)		
6	6	JETTY	10	68.6	0:10.69	1:18.76 [6]	1:07.11 [10]	0:56.13 [9]	0:44.76 [9]	0:33.27 [9]	0:22.21 [8]	0:33.27	-2
		Kyle Wilson-Taylor		400m	400m	(0:11.65)	(0:10.98)	(0:11.37)	(0:11.49)	(0:11.06)	(0:10.69)		
7	3	STAMPE	9	69.1	0:10.67	1:18.81 [7]	1:08.01 [2]	0:57.34 [2]	0:45.91 [2]	0:34.37 [1]	0:23.00 [1]	0:34.37	+0
		Justin Huxtable		1200m	1200m	(0:10.80)	(0:10.67)	(0:11.43)	(0:11.54)	(0:11.37)	(0:11.08)		
8	10	PENTITO	4	67.0	0:10.90	1:18.81 [8]	1:07.64 [6]	0:56.49 [7]	0:45.04 [7]	0:33.61 [7]	0:22.35 [7]	0:33.61	+2
		Taylor Marshall		400m	400m	(0:11.17)	(0:11.15)	(0:11.45)	(0:11.43)	(0:11.26)	(0:10.90)		
9	9	BIRRIECART	6	67.7	0:10.87	1:18.94 [9]	1:07.69 [8]	0:56.50 [8]	0:45.10 [8]	0:33.52 [8]	0:22.43 [9]	0:33.52	+6
		Ben Thompson		400m	400m	(0:11.25)	(0:11.19)	(0:11.40)	(0:11.58)	(0:11.09)	(0:10.87)		
10	7	DR WHY NOT	3	67.2	0:10.96	1:19.10 [10]	1:08.14 [5]	0:57.11 [5]	0:45.72 [5]	0:34.33 [5]	0:23.02 [6]	0:34.33	+5
		Michael Murphy		400m	Overall	(0:10.96)	(0:11.03)	(0:11.39)	(0:11.39)	(0:11.31)	(0:11.05)		

Report Created: Sat 18 March 2023 17:18 GMT+10 (Note: Timing is based on position data)

[] Ranking at each section and finish

NA

No data available at this section No data available





Race 5: AQUIS STALLIONS THE GOLD JEWEL - 1350m



18 March 2023 - 14:28

Track Rating: Soft 5, Weather: Fine, Rail Position: +1.5m Entire Course

Section	200m	Last 600m
Field Times	0:11.50	0:33.96
	(0:11.50)	

						,			
Rank	TAB	Horse/Jockey	Barrier	Top Speed [km/h]	Fastest Section		Margin		Distance Travelled [m]
1	4	LAST CHANCE	2	67.1	0:10.85	0:11.31 [4]	1:18.35	0:33.32	
		James Orman		400m	400m	(0:11.31)			
2	8	STUTTERING	7	67.2	0:10.89	0:11.52 [3]	0.29L	0:33.75	+1
		Mark Du Plessis		400m	Overall	(0:11.52)			
3	2	MASTER JAMIE	5	69.2	0:10.68	0:11.60 [2]	0.59L	0:34.06	-3
		Les Tilley		1200m	1200m	(0:11.60)			
4	5	ROMAN AUREUS	1	66.8	0:10.86	0:11.50 [5]	0.71L	0:33.78	+0
		Larry Cassidy		400m	Overall	(0:11.50)			
5	1	TUMBLER RIDGE	8	70.0	0:10.64	0:11.22 [6]	0.98L	0:32.88	+5
		Boris Thornton		400m	400m	(0:11.22)			
6	6	JETTY	10	68.6	0:10.69	0:11.52 [7]	2.43L	0:33.27	-2
		Kyle Wilson-Taylor		400m	400m	(0:11.52)			
7	3	STAMPE	9	69.1	0:10.67	0:11.92 [1]	2.68L	0:34.37	+0
		Justin Huxtable		1200m	1200m	(0:11.92)			
8	10	PENTITO	4	67.0	0:10.90	0:11.45 [8]	2.72L	0:33.61	+2
		Taylor Marshall		400m	400m	(0:11.45)			
9	9	BIRRIECART	6	67.7	0:10.87	0:11.56 [10]	3.47L	0:33.52	+6
		Ben Thompson		400m	400m	(0:11.56)			
10	7	DR WHY NOT	3	67.2	0:10.96	0:11.97 [9]	4.43L	0:34.33	+5
		Michael Murphy		400m	Overall	(0:11.97)			

Report Created: Sat 18 March 2023 17:18 GMT+10 (Note: Timing is based on position data)

[] Ranking at each section and finish
---- No data available at this section

NA

No data available at this section No data available SCN Saddle cloth number
DNF Did not finish
DNT Did not track



Page 12/21



Race 6: EUREKA STUD MILITARY ROSE PLATE - 1110m





Track Rating: Soft 5, Weather: Fine, Rail Position: +1.5m Entire Course

Section Field		5				Overall 1:03.10 (0:08.34)	1000m 0:54.76 (0:10.46)	800m 0:44.30 (0:10.87)	600m 0:33.43 (0:10.95)	400m 0:22.48 (0:11.05)	200m 0:11.43 (0:11.43)		Last 600m 0:33.43	
Rank	TAB	B Horse/Jockey	Barrier	Top Speed [km/h]	Fastest Section							Margin		Distance Travelled [m]
1	5	SWEET MARGOT MAY	8	69.0	0:08.68	1:03.10 [1]	0:54.42 [6]	0:43.72 [7]	0:32.69 [8]	0:21.74 [8]	0:11.05 [6]	1:03.10	0:32.69	
		Ben Thompson		400m	Overall	(0:08.68)	(0:10.70)	(0:11.03)	(0:10.95)	(0:10.69)	(0:11.05)			
2	4	MAJESTIC SHOT	1	68.7	0:08.83	1:03.28 [2]	0:54.45 [8]	0:43.78 [8]	0:33.00 [7]	0:22.05 [6]	0:11.27 [5]	1.04L	0:33.00	-5
		Andrew Mallyon		1000m	Overall	(0:08.83)	(0:10.67)	(0:10.78)	(0:10.95)	(0:10.78)	(0:11.27)			
3	1	ISOTOPE	14	71.3	0:08.55	1:03.36 [3]	0:54.81 [2]	0:44.30 [2]	0:33.22 [2]	0:22.18 [2]	0:11.57 [1]	1.52L	0:33.22	+2
		James Orman		1000m	Overall	(0:08.55)	(0:10.51)	(0:11.08)	(0:11.04)	(0:10.61)	(0:11.57)			
4	6	FETCH	2	69.6	0:08.52	1:03.43 [4]	0:54.91 [3]	0:44.32 [3]	0:33.34 [4]	0:22.33 [3]	0:11.55 [3]	1.94L	0:33.34	-4
		Kyle Wilson-Taylor		1000m	Overall	(0:08.52)	(0:10.59)	(0:10.98)	(0:11.01)	(0:10.78)	(0:11.55)			
5	13	COMPASSIONATE	6	69.7	0:08.68	1:03.59 [5]	0:54.91 [7]	0:44.26 [6]	0:33.38 [6]	0:22.28 [7]	0:11.44 [8]	2.91L	0:33.38	+5
		Larry Cassidy		1000m	Overall	(0:08.68)	(0:10.65)	(0:10.88)	(0:11.10)	(0:10.84)	(0:11.44)			
6	7	MABEL	10	69.4	0:08.91	1:03.62 [6]	0:54.71 [9]	0:44.03 [9]	0:33.09 [10]	0:22.15 [9]	0:11.48 [7]	3.09L	0:33.09	+4
		Jim Byrne		1000m	Overall	(0:08.91)	(0:10.68)	(0:10.94)	(0:10.94)	(0:10.67)	(0:11.48)			
7	3	WINSIDE	4	70.1	0:08.53	1:03.64 [7]	0:55.11 [4]	0:44.49 [5]	0:33.54 [5]	0:22.56 [4]	0:11.75 [4]	3.16L	0:33.54	+0
		Nikita Beriman		1000m	Overall	(0:08.53)	(0:10.62)	(0:10.95)	(0:10.98)	(0:10.81)	(0:11.75)			
8	9	MOTOMISS	13	68.9	0:09.21	1:03.93 [8]	0:54.72 [10]	0:44.15 [10]	0:33.41 [9]	0:22.43 [9]	0:11.54 [9]	4.91L	0:33.41	-3
		Angela Jones		1000m	Overall	(0:09.21)	(0:10.57)	(0:10.74)	(0:10.98)	(0:10.89)	(0:11.54)			
9	10	XTRA GEAR	7	70.7	0:08.34	1:04.03 [9]	0:55.69 [1]	0:45.23 [1]	0:34.36 [1]	0:23.41 [1]	0:12.36 [2]	5.49L	0:34.36	-3
		Tegan Harrison		1000m	Overall	(0:08.34)	(0:10.46)	(0:10.87)	(0:10.95)	(0:11.05)	(0:12.36)			
10	11	DELYTH	9	70.7	0:08.68	1:04.95 [10]	0:56.27 [5]	0:45.82 [4]	0:34.90 [3]	0:23.71 [5]	0:12.47 [10]	10.88L	0:34.90	+5
		Mark Du Plessis		1000m	Overall	(0:08.68)	(0:10.45)	(0:10.92)	(0:11.19)	(0:11.24)	(0:12.47)			

Scratched: Joviality (#2), I Promise You (#8), Eye Pea Oh (#12), Willinga Beast (#14)

Report Created: Sat 18 March 2023 17:18 GMT+10 (Note: Timing is based on position data)

[] Ranking at each section and finish .:-..- No data available at this section

NA No data available

SCN Saddle cloth number
DNF Did not finish

DNT Did not track



Page 13/21



Race 7: SKY RACING QTIS JEWEL - 1200m





Track Rating: Soft 5, Weather: Fine, Rail Position: +1.5m Entire Course

Section Field		s				Overall 1:09.84 (0:13.03)	1000m 0:56.81 (0:10.82)	800m 0:45.99 (0:11.45)	600m 0:34.54 (0:11.48)	400m 0:23.06 (0:11.11)	200m 0:11.95 (0:11.95)		Last 600m 0:34.54	
Rank	TAE	B Horse/Jockey	Barrier	Top Speed [km/h]	Fastest Section							Margin		Distance Travelled [m]
1	8	MISHANI ROYALE	8	68.4	0:10.82	1:09.84 [1]	0:56.81 [1]	0:45.99 [1]	0:34.54 [1]	0:23.06 [1]	0:11.95 [1]	1:09.84	0:34.54	
		Ben Thompson		1000m	1000m	(0:13.03)	(0:10.82)	(0:11.45)	(0:11.48)	(0:11.11)	(0:11.95)			
2	6	MISHANI GANGSTER	15	69.0	0:10.78	1:09.93 [2]	0:56.71 [5]	0:45.93 [3]	0:34.43 [3]	0:23.05 [2]	0:11.93 [3]	0.52L	0:34.43	+6
		Tegan Harrison		Overall	1000m	(0:13.22)	(0:10.78)	(0:11.50)	(0:11.38)	(0:11.12)	(0:11.93)			
3	1	SPIN DOCTOR	11	69.3	0:11.05	1:10.10 [3]	0:56.93 [4]	0:45.88 [6]	0:34.39 [6]	0:22.91 [5]	0:11.81 [5]	1.51L	0:34.39	+4
		Brodie Loy		Overall	1000m	(0:13.17)	(0:11.05)	(0:11.49)	(0:11.48)	(0:11.10)	(0:11.81)			
4	9	TRIFLING	4	68.1	0:11.11	1:10.16 [4]	0:56.67 [12]	0:45.56 [12]	0:34.09 [11]	0:22.51 [11]	0:11.34 [12]	1.87L	0:34.09	+3
		Michael Cahill		1000m	1000m	(0:13.49)	(0:11.11)	(0:11.47)	(0:11.58)	(0:11.17)	(0:11.34)			
5	7	SHOT OF WHISKEY	14	69.1	0:10.87	1:10.27 [5]	0:57.19 [2]	0:46.32 [2]	0:34.74 [2]	0:23.23 [3]	0:12.21 [2]	2.56L	0:34.74	+5
		Boris Thornton		Overall	1000m	(0:13.08)	(0:10.87)	(0:11.58)	(0:11.51)	(0:11.02)	(0:12.21)			
6	2	IN EVIDENCE	2	67.6	0:10.87	1:10.28 [6]	0:56.83 [10]	0:45.96 [8]	0:34.44 [9]	0:22.71 [9]	0:11.66 [8]	2.59L	0:34.44	+1
		Ryan Wiggins		1000m	1000m	(0:13.45)	(0:10.87)	(0:11.52)	(0:11.73)	(0:11.05)	(0:11.66)			
7	13	MISHANI METALLIC	6	67.9	0:10.89	1:10.28 [7]	0:57.10 [3]	0:46.21 [4]	0:34.70 [4]	0:23.10 [4]	0:12.00 [4]	2.62L	0:34.70	+1
		Anthony Allen		1000m	1000m	(0:13.18)	(0:10.89)	(0:11.51)	(0:11.60)	(0:11.10)	(0:12.00)			
8	12	WITHIN REASON	17	71.2	0:10.72	1:10.34 [8]	0:56.90 [8]	0:46.18 [5]	0:34.68 [5]	0:22.99 [6]	0:11.90 [6]	2.93L	0:34.68	+15
		Samantha Collett		1000m	1000m	(0:13.44)	(0:10.72)	(0:11.50)	(0:11.69)	(0:11.09)	(0:11.90)			
9	14	RINGER'S REWARD	9	68.0	0:10.95	1:10.56 [9]	0:56.77 [15]	0:45.82 [15]	0:34.35 [14]	0:22.70 [15]	0:11.60 [15]	4.24L	0:34.35	+7
		Montanna Savva		1000m	1000m	(0:13.79)	(0:10.95)	(0:11.47)	(0:11.65)	(0:11.10)	(0:11.60)			
10	5	TOP FUN	12	69.3	0:11.08	1:10.57 [10]	0:57.08 [9]	0:46.00 [10]	0:34.45 [10]	0:22.73 [10]	0:11.65 [9]	4.27L	0:34.45	+15
		Angela Jones		1000m	1000m	(0:13.49)	(0:11.08)	(0:11.55)	(0:11.72)	(0:11.08)	(0:11.65)			

Scratched: Spirit Of Brodie (#17)

NA

Report Created: Sat 18 March 2023 17:18 GMT+10 (Note: Timing is based on position data)

[] Ranking at each section and finish .:-..- No data available at this section

No data available at this

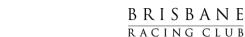
SCN Saddle cloth number
DNF Did not finish
DNT Did not track



Page 14/21



Race 7: SKY RACING QTIS JEWEL - 1200m



18 March 2023 - 15:54

Track Rating: Soft 5, Weather: Fine, Rail Position: +1.5m Entire Course

Section Overall 1000m 800m 600m 400m 200m Last 600m **Field Times** 1:09.84 0:56.81 0:23.06 0:34.54 0:45.99 0:34.54 0:11.95

ricia	111103	,				(0:13.03)	(0:10.82)	(0:11.45)	(0:11.48)	(0:11.11)	(0:11.95)		0.04.04	
Rank	TAB	Horse/Jockey	Barrier	Top Speed [km/h]	Fastest Section							Margin		Distance Travelled [m]
11	3	MISHANI RAIDER	7	67.4	0:10.93	1:10.62 [11]	0:56.77 [16]	0:45.75 [16]	0:34.33 [15]	0:22.77 [13]	0:11.84 [10]	4.62L	0:34.33	+2
		Kyle Wilson-Taylor		400m	400m	(0:13.85)	(0:11.02)	(0:11.42)	(0:11.56)	(0:10.93)	(0:11.84)			
12	4	RUPERT'S HOUSE	3	68.5	0:11.03	1:10.68 [12]	0:57.38 [6]	0:46.35 [9]	0:34.87 [8]	0:23.17 [8]	0:11.90 [11]	4.92L	0:34.87	+5
		James Orman		Overall	1000m	(0:13.30)	(0:11.03)	(0:11.48)	(0:11.70)	(0:11.27)	(0:11.90)			
13	15	SALT LAKE BETTY	16	69.0	0:10.87	1:10.69 [13]	0:57.36 [7]	0:46.49 [7]	0:34.97 [7]	0:23.32 [7]	0:12.21 [7]	5.03L	0:34.97	+9
		Jim Byrne		1000m	1000m	(0:13.33)	(0:10.87)	(0:11.52)	(0:11.65)	(0:11.11)	(0:12.21)			
14	10	CRIMSON WARNING	13	67.4	0:11.05	1:10.84 [14]	0:57.37 [11]	0:46.18 [13]	0:34.67 [13]	0:22.94 [14]	0:11.89 [14]	5.9L	0:34.67	+12
		Mark Du Plessis		Overall	400m	(0:13.47)	(0:11.19)	(0:11.51)	(0:11.73)	(0:11.05)	(0:11.89)			
15	11	GLASS OF ROSE	1	67.5	0:10.96	1:10.86 [15]	0:57.21 [13]	0:46.25 [11]	0:34.74 [12]	0:23.13 [12]	0:12.01 [13]	5.98L	0:34.74	+8
		Rikki Jamieson		1000m	1000m	(0:13.65)	(0:10.96)	(0:11.51)	(0:11.61)	(0:11.12)	(0:12.01)			
16	16	MINTO'S D'ORO	10	67.9	0:11.05	1:12.24 [16]	0:58.53 [14]	0:47.48 [14]	0:35.95 [16]	0:24.25 [16]	0:12.92 [16]	14.11L	0:35.95	+12
		Damien Thornton		Overall	1000m	(0:13.71)	(0:11.05)	(0:11.53)	(0:11.70)	(0:11.33)	(0:12.92)			

Scratched: Spirit Of Brodie (#17)

Report Created: Sat 18 March 2023 17:18 GMT+10 (Note: Timing is based on position data)

[] Ranking at each section and finish:---- No data available at this sectionNo data available





Race 8: CHANNEL 7 QTIS JEWEL - 1200m





Track Rating: Soft 5, Weather: Fine, Rail Position: +1.5m Entire Course

Section Field		s				Overall 1:09.46 (0:13.17)	1000m 0:56.29 (0:10.56)	800m 0:45.73 (0:11.27)	600m 0:34.46 (0:11.38)	400m 0:23.08 (0:11.11)	200m 0:11.97 (0:11.97)		Last 600m 0:34.46	
Rank	TAE	B Horse/Jockey	Barrier	Top Speed [km/h]	Fastest Section							Margin		Distance Travelled [m]
1	1	ALL THAT PIZZAZZ	8	69.2	0:10.64	1:09.46 [1]	0:56.18 [3]	0:45.54 [2]	0:34.35 [3]	0:22.85 [3]	0:11.79 [2]	1:09.46	0:34.35	
		Ben Thompson		1000m	1000m	(0:13.28)	(0:10.64)	(0:11.19)	(0:11.50)	(0:11.06)	(0:11.79)			
2	16	SPIRIT QUEEN	14	68.2	0:10.87	1:09.70 [2]	0:55.86 [13]	0:44.90 [14]	0:33.74 [14]	0:22.27 [14]	0:11.40 [11]	1.4L	0:33.74	-3
		Nikita Beriman		1000m	400m	(0:13.84)	(0:10.96)	(0:11.16)	(0:11.47)	(0:10.87)	(0:11.40)			
3	12	BURNISH GOLD	9	69.2	0:10.62	1:09.70 [3]	0:56.12 [10]	0:45.50 [6]	0:34.37 [6]	0:22.84 [5]	0:11.89 [4]	1.42L	0:34.37	+1
		Jim Byrne		1000m	1000m	(0:13.58)	(0:10.62)	(0:11.13)	(0:11.53)	(0:10.95)	(0:11.89)			
4	3	BETTER RAIN	10	70.9	0:10.56	1:09.70 [4]	0:56.53 [1]	0:45.97 [1]	0:34.69 [1]	0:23.30 [1]	0:12.21 [1]	1.45L	0:34.69	-8
		Les Tilley		1000m	1000m	(0:13.17)	(0:10.56)	(0:11.28)	(0:11.39)	(0:11.09)	(0:12.21)			
5	17	HEROIC MISS	2	67.7	0:10.87	1:09.80 [5]	0:56.37 [8]	0:45.50 [9]	0:34.35 [8]	0:22.88 [8]	0:11.73 [7]	2L	0:34.35	-8
		Michael Cahill		Overall	1000m	(0:13.43)	(0:10.87)	(0:11.15)	(0:11.47)	(0:11.15)	(0:11.73)			
6	15	EN POINTE	11	70.6	0:10.51	1:09.87 [6]	0:56.49 [5]	0:45.98 [3]	0:34.87 [2]	0:23.49 [2]	0:12.22 [3]	2.39L	0:34.87	-6
		Larry Cassidy		1000m	1000m	(0:13.38)	(0:10.51)	(0:11.11)	(0:11.38)	(0:11.27)	(0:12.22)			
7	13	EVEN NOW	12	71.5	0:10.83	1:09.91 [7]	0:56.21 [11]	0:45.38 [11]	0:34.16 [12]	0:22.69 [10]	0:11.56 [9]	2.7L	0:34.16	-3
		Taylor Marshall		1000m	1000m	(0:13.70)	(0:10.83)	(0:11.22)	(0:11.47)	(0:11.13)	(0:11.56)			
8	14	EKATERINA	16	67.9	0:10.82	1:09.94 [8]	0:55.81 [16]	0:44.74 [16]	0:33.70 [16]	0:22.18 [16]	0:11.36 [16]	2.83L	0:33.70	-8
		Kyle Wilson-Taylor		1000m	400m	(0:14.13)	(0:11.07)	(0:11.04)	(0:11.52)	(0:10.82)	(0:11.36)			
9	6	BOOM COURT	3	69.1	0:10.86	1:09.94 [9]	0:56.49 [6]	0:45.63 [7]	0:34.44 [7]	0:22.89 [7]	0:11.71 [8]	2.9L	0:34.44	-6
		Boris Thornton		Overall	1000m	(0:13.45)	(0:10.86)	(0:11.19)	(0:11.55)	(0:11.18)	(0:11.71)			
10	9	BROOKHAVEN	13	68.4	0:10.95	1:09.96 [10]	0:55.97 [15]	0:44.91 [15]	0:33.76 [15]	0:22.32 [15]	0:11.37 [15]	2.99L	0:33.76	-2
		Justin Huxtable		1000m	400m	(0:13.99)	(0:11.06)	(0:11.15)	(0:11.44)	(0:10.95)	(0:11.37)			

Scratched: Steady Ready (#2), Beast Mode (#7)

Report Created: Sat 18 March 2023 17:18 GMT+10 (Note: Timing is based on position data)

[] Ranking at each section and finish .:-..- No data available at this section

NA No data available

SCN Saddle cloth number
DNF Did not finish

DNT Did not track



Page 16/21



Race 8: CHANNEL 7 QTIS JEWEL - 1200m



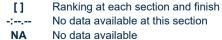


Track Rating: Soft 5, Weather: Fine, Rail Position: +1.5m Entire Course

Section Field		3				Overall 1:09.46 (0:13.17)	1000m 0:56.29 (0:10.56)	800m 0:45.73 (0:11.27)	600m 0:34.46 (0:11.38)	400m 0:23.08 (0:11.11)	200m 0:11.97 (0:11.97)		Last 600m 0:34.46	
Rank	TAB	B Horse/Jockey	Barrier	Top Speed [km/h]	Fastest Section							Margin		Distance Travelled [m]
11	10	BETTERDEEL	6	68.7	0:10.89	1:10.07 [11]	0:56.16 [14]	0:45.27 [13]	0:34.10 [13]	0:22.65 [13]	0:11.57 [14]	3.67L	0:34.10	-5
		Samantha Collett		1000m	1000m	(0:13.91)	(0:10.89)	(0:11.17)	(0:11.45)	(0:11.08)	(0:11.57)			
12	4	NORTHERN EXPRESS	5	69.1	0:10.69	1:10.07 [12]	0:56.29 [12]	0:45.60 [10]	0:34.51 [10]	0:22.83 [11]	0:11.73 [10]	3.68L	0:34.51	-2
		Jaden Lloyd		1000m	1000m	(0:13.78)	(0:10.69)	(0:11.09)	(0:11.68)	(0:11.10)	(0:11.73)			
13	8	CORFE CASTLE	15	67.0	0:10.98	1:10.09 [13]	0:56.51 [9]	0:45.53 [12]	0:34.51 [11]	0:23.06 [9]	0:11.96 [6]	3.73L	0:34.51	+3
		Damien Thornton		400m	1000m	(0:13.58)	(0:10.98)	(0:11.02)	(0:11.45)	(0:11.10)	(0:11.96)			
14	18	GRANITE PRINCE	7	67.8	0:10.90	1:10.09 [14]	0:56.63 [7]	0:45.73 [8]	0:34.49 [9]	0:22.76 [12]	0:11.53 [13]	3.74L	0:34.49	+4
		Angela Jones		Overall	1000m	(0:13.46)	(0:10.90)	(0:11.24)	(0:11.73)	(0:11.23)	(0:11.53)			
15	5	HEROIC SON	4	68.7	0:10.72	1:10.13 [15]	0:56.92 [2]	0:46.20 [4]	0:34.85 [5]	0:23.19 [6]	0:12.03 [5]	4.02L	0:34.85	+4
		Mark Du Plessis		1000m	1000m	(0:13.21)	(0:10.72)	(0:11.35)	(0:11.66)	(0:11.16)	(0:12.03)			
16	11	SHE'SGOTTHEBOOM	1	68.5	0:10.68	1:12.05 [16]	0:58.77 [4]	0:48.09 [5]	0:36.92 [4]	0:25.22 [4]	0:13.69 [12]	15.22L	0:36.92	-3
		James Orman		1000m	1000m	(0:13.28)	(0:10.68)	(0:11.17)	(0:11.70)	(0:11.53)	(0:13.69)			

Scratched: Steady Ready (#2), Beast Mode (#7)









Race 9: STRADBROKE SEASON ON SALE NOW BENCHMARK 78

Handicap - 1350m

18 March 2023 - 17:05



Track Rating: Soft 5, Weather: Fine, Rail Position: +1.5m Entire Course

Section Field		5				Overall 1:18.64 (0:10.90)	1200m 1:07.74 (0:10.75)	1000m 0:56.99 (0:11.02)	800m 0:45.97 (0:11.47)	600m 0:34.50 (0:11.45)	400m 0:23.05 (0:11.40)	Last 600m 0:34.50	
Rank	TAB	Horse/Jockey	Barrier	Top Speed [km/h]	Fastest Section								Distance Travelled [m]
1	11	DUNE FORTY FIVE	11	68.0	0:11.01	1:18.64 [1]	1:07.51 [3]	0:56.50 [5]	0:45.13 [5]	0:33.65 [5]	0:22.54 [5]	0:33.65	
		Kyle Wilson-Taylor		1200m	1200m	(0:11.13)	(0:11.01)	(0:11.37)	(0:11.48)	(0:11.11)	(0:11.07)		
2	15	DA PARTY GAL	8	66.7	0:11.06	1:19.00 [2]	1:07.50 [9]	0:56.42 [7]	0:45.10 [7]	0:33.81 [6]	0:22.75 [6]	0:33.81	-4
		Angela Jones		1200m	600m	(0:11.50)	(0:11.08)	(0:11.32)	(0:11.29)	(0:11.06)	(0:11.14)		
3	22	COUNT THE COIN	1	66.8	0:10.90	1:19.05 [3]	1:07.59 [8]	0:56.35 [9]	0:44.96 [9]	0:33.61 [9]	0:22.71 [8]	0:33.61	-7
		Tegan Harrison		400m	600m	(0:11.46)	(0:11.24)	(0:11.39)	(0:11.35)	(0:10.90)	(0:10.95)		
4	18	TELEPHONE BOOTH	4	67.0	0:11.02	1:19.13 [4]	1:07.92 [5]	0:56.79 [6]	0:45.47 [6]	0:34.00 [7]	0:22.98 [7]	0:34.00	-7
		Cejay Graham		600m	600m	(0:11.21)	(0:11.13)	(0:11.32)	(0:11.47)	(0:11.02)	(0:11.28)		
5	5	RATHLIN	5	67.0	0:11.00	1:19.14 [5]	1:07.71 [7]	0:56.43 [8]	0:45.02 [8]	0:33.71 [8]	0:22.71 [9]	0:33.71	+0
		Boris Thornton		600m	600m	(0:11.43)	(0:11.28)	(0:11.41)	(0:11.31)	(0:11.00)	(0:11.02)		
6	19	PATTON	12	68.7	0:10.70	1:19.15 [6]	1:07.45 [11]	0:55.97 [12]	0:44.57 [12]	0:33.32 [12]	0:22.30 [12]	0:33.32	-5
		Samantha Collett		400m	400m	(0:11.70)	(0:11.48)	(0:11.40)	(0:11.25)	(0:11.02)	(0:10.70)		
7	20	MAGNITUDO	10	67.7	0:10.75	1:19.17 [7]	1:08.27 [1]	0:57.52 [1]	0:46.50 [1]	0:35.03 [1]	0:23.58 [1]	0:35.03	-8
		Melea Castle		1200m	1200m	(0:10.90)	(0:10.75)	(0:11.02)	(0:11.47)	(0:11.45)	(0:11.40)		
8	12	WHY WE DRINK	13	67.5	0:10.85	1:19.29 [8]	1:07.97 [6]	0:57.12 [4]	0:45.88 [3]	0:34.46 [4]	0:23.32 [3]	0:34.46	-6
		Michael Cahill		1200m	1200m	(0:11.32)	(0:10.85)	(0:11.24)	(0:11.42)	(0:11.14)	(0:11.27)		
9	3	HIGH COST	6	66.7	0:10.95	1:19.35 [9]	1:08.19 [4]	0:57.24 [3]	0:45.93 [4]	0:34.59 [3]	0:23.42 [4]	0:34.59	-7
		Marnu Potgieter		1200m	1200m	(0:11.16)	(0:10.95)	(0:11.31)	(0:11.34)	(0:11.17)	(0:11.36)		
10	9	BOLD AND LUCY	15	67.5	0:10.92	1:19.40 [10]	1:07.86 [10]	0:56.35 [10]	0:44.95 [11]	0:33.77 [10]	0:22.66 [11]	0:33.77	-1
		Nikita Beriman		400m	400m	(0:11.54)	(0:11.51)	(0:11.40)	(0:11.18)	(0:11.11)	(0:10.92)		

Scratched: Magic Charlee (#1), Dr Why Not (#2), Harlequin Field (#6), Mississippi Prince (#7), Birriecart (#8), Charge On (#10), Rose Of Duporth (#14), Merseyside (#16), Befana (#17), Pentito (#21), Lisztoman

Report Created: Sat 18 March 2023 17:18 GMT+10 (Note: Timing is based on position data)

[] Ranking at each section and finish

No data available at this section NA No data available





Race 9: STRADBROKE SEASON ON SALE NOW BENCHMARK 78 Handicap - 1350m

18 March 2023 - 17:05



Track Rating: Soft 5, Weather: Fine, Rail Position: +1.5m Entire Course

Section Field		s				Overall 1:18.64 (0:10.90)	1200m 1:07.74 (0:10.75)	1000m 0:56.99 (0:11.02)	800m 0:45.97 (0:11.47)	600m 0:34.50 (0:11.45)	400m 0:23.05 (0:11.40)	Last 600m 0:34.50	
Rank	TA	3 Horse/Jockey	Barrier	Top Speed [km/h]	Fastest Section								Distance Travelled [m]
11	4	OPACITY	7	67.4	0:10.92	1:19.46 [11]	1:07.59 [12]	0:56.31 [11]	0:45.00 [10]	0:33.80 [10]	0:22.74 [10]	0:33.80	-6
		Damien Thornton		400m	400m	(0:11.87)	(0:11.28)	(0:11.31)	(0:11.20)	(0:11.06)	(0:10.92)		
12	13	DEEP SCEIVA	14	68.1	0:10.69	1:19.65 [12]	1:08.66 [2]	0:57.97 [2]	0:46.86 [2]	0:35.41 [2]	0:23.93 [2]	0:35.41	-3
		Ben Thompson		1200m	1200m	(0:10.99)	(0:10.69)	(0:11.11)	(0:11.45)	(0:11.48)	(0:11.43)		

Scratched: Magic Charlee (#1), Dr Why Not (#2), Harlequin Field (#6), Mississippi Prince (#7), Birriecart (#8), Charge On (#10), Rose Of Duporth (#14), Merseyside (#16), Befana (#17), Pentito (#21), Lisztoman

Report Created: Sat 18 March 2023 17:18 GMT+10 (Note: Timing is based on position data)



Ranking at each section and finish No data available at this section No data available





Race 9: STRADBROKE SEASON ON SALE NOW BENCHMARK 78 Handicap - 1350m

18 March 2023 - 17:05



Track Rating: Soft 5, Weather: Fine, Rail Position: +1.5m Entire Course

Section 200m Last 600m 0:11.65 **Field Times** 0:34.50 (0:11.65)

Rank	TAB	Horse/Jockey	Barrier	Top Speed [km/h]	Fastest Section		Margin		Distance Travelled [m]
1	11	DUNE FORTY FIVE	11	68.0	0:11.01	0:11.47 [3]	1:18.64	0:33	.65
		Kyle Wilson-Taylor		1200m	1200m	(0:11.47)			
2	15	DA PARTY GAL	8	66.7	0:11.06	0:11.61 [6]	2.11L	0:33	.81 -4
		Angela Jones		1200m	600m	(0:11.61)			
3	22	COUNT THE COIN	1	66.8	0:10.90	0:11.76 [7]	2.42L	0:33	.61 -7
		Tegan Harrison		400m	600m	(0:11.76)			
4	18	TELEPHONE BOOTH	4	67.0	0:11.02	0:11.70 [9]	2.91L	0:34	.00 -7
		Cejay Graham		600m	600m	(0:11.70)			
5	5	RATHLIN	5	67.0	0:11.00	0:11.69 [8]	2.97L	0:33	.71 +0
		Boris Thornton		600m	600m	(0:11.69)			
6	19	PATTON	12	68.7	0:10.70	0:11.60 [11]	3.03L	0:33	.32 -5
		Samantha Collett		400m	400m	(0:11.60)			
7	20	MAGNITUDO	10	67.7	0:10.75	0:12.18 [1]	3.1L	0:35	.03 -8
		Melea Castle		1200m	1200m	(0:12.18)			
8	12	WHY WE DRINK	13	67.5	0:10.85	0:12.05 [2]	3.82L	0:34	.46 -6
		Michael Cahill		1200m	1200m	(0:12.05)			
9	3	HIGH COST	6	66.7	0:10.95	0:12.06 [5]	4.21L	0:34	.59 -7
		Marnu Potgieter		1200m	1200m	(0:12.06)			
10	9	BOLD AND LUCY	15	67.5	0:10.92	0:11.74 [12]	4.49L	0:33	.77 -1
		Nikita Beriman		400m	400m	(0:11.74)			

Scratched: Magic Charlee (#1), Dr Why Not (#2), Harlequin Field (#6), Mississippi Prince (#7), Birriecart (#8), Charge On (#10), Rose Of Duporth (#14), Merseyside (#16), Befana (#17), Pentito (#21), Lisztoman

Report Created: Sat 18 March 2023 17:18 GMT+10 (Note: Timing is based on position data)

[] Ranking at each section and finish

NA

No data available at this section No data available





Race 9: STRADBROKE SEASON ON SALE NOW BENCHMARK 78 Handicap - 1350m

18 March 2023 - 17:05



Track Rating: Soft 5, Weather: Fine, Rail Position: +1.5m Entire Course

Section	200m	Last 600m
Field Times	0:11.65	0:34.50
	(0:11.65)	

						` ,				
Rank	TAE	3 Horse/Jockey	Barrier	Top Speed [km/h]	Fastest Section		Margin			Distance Travelled [m]
11	4	OPACITY	7	67.4	0:10.92	0:11.82 [10]	4.81L		0:33.80	-6
		Damien Thornton		400m	400m	(0:11.82)				
12	13	DEEP SCEIVA	14	68.1	0:10.69	0:12.50 [4]	5.92L		0:35.41	-3
		Ren Thompson		1200m	1200m	(0.12.50)				

Scratched: Magic Charlee (#1), Dr Why Not (#2), Harlequin Field (#6), Mississippi Prince (#7), Birriecart (#8), Charge On (#10), Rose Of Duporth (#14), Merseyside (#16), Befana (#17), Pentito (#21), Lisztoman

Report Created: Sat 18 March 2023 17:18 GMT+10 (Note: Timing is based on position data)

[] Ranking at each section and finish:---- No data available at this sectionNo data available

SCN Saddle cloth number
DNF Did not finish
DNT Did not track



Page 21/21