

Race 1: GIRLS DAY OUT 4 MARCH QTIS Two-Year-Old Maiden Plate - 1200m

22 February 2023 - 13:34

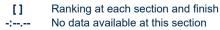


Track Rating: Good 4, Weather: Overcast, Rail Position: +10m Entire

Section Field		s				Overall 1:12.63 (0:13.95)	1000m 0:58.68 (0:11.50)	800m 0:47.18 (0:11.82)	600m 0:35.36 (0:11.72)	400m 0:23.64 (0:11.43)	200m 0:12.21 (0:12.21)		Last 600m 0:35.36	
Rank	TAE	3 Horse/Jockey	Barrier	Top Speed [km/h]	Fastest Section							Margin		Distance Travelled [m]
1	3	NO BETTER TIME	1	64.7	0:11.35	1:12.63 [1]	0:58.48 [3]	0:46.86 [3]	0:35.10 [3]	0:23.41 [4]	0:12.06 [6]	1:12.63	0:35.10	
		Justin Stanley		400m	400m	(0:14.15)	(0:11.62)	(0:11.76)	(0:11.69)	(0:11.35)	(0:12.06)			
2	6	MISHANI AMBITIOUS	7	65.8	0:11.11	1:12.88 [2]	0:58.25 [6]	0:46.55 [6]	0:34.98 [5]	0:23.49 [5]	0:12.38 [2]	1.48L	0:34.98	+4
		Ben Thompson		400m	400m	(0:14.63)	(0:11.70)	(0:11.57)	(0:11.49)	(0:11.11)	(0:12.38)			
3	4	SER JOH	4	64.9	0:11.30	1:13.01 [3]	0:58.80 [4]	0:47.20 [4]	0:35.41 [4]	0:23.89 [3]	0:12.59 [3]	2.22L	0:35.41	+2
		James Orman		600m	400m	(0:14.21)	(0:11.60)	(0:11.79)	(0:11.52)	(0:11.30)	(0:12.59)			
4	2	BIG BOY BEN	6	65.9	0:11.37	1:13.02 [4]	0:59.02 [2]	0:47.56 [2]	0:35.72 [2]	0:23.95 [2]	0:12.58 [1]	2.28L	0:35.72	+4
		Ryan Maloney		1000m	400m	(0:14.00)	(0:11.46)	(0:11.84)	(0:11.77)	(0:11.37)	(0:12.58)			
5	8	REVITUP CHARLIE	2	66.0	0:11.17	1:13.10 [5]	0:58.67 [5]	0:46.95 [5]	0:35.12 [6]	0:23.69 [6]	0:12.52 [5]	2.76L	0:35.12	+3
		Adin Thompson		400m	400m	(0:14.43)	(0:11.72)	(0:11.83)	(0:11.43)	(0:11.17)	(0:12.52)			
6	1	APPROVAL	3	63.5	0:11.50	1:13.54 [6]	0:59.59 [1]	0:48.09 [1]	0:36.27 [1]	0:24.55 [1]	0:12.97 [4]	5.33L	0:36.27	-2
		Kyle Wilson-Taylor		400m	1000m	(0:13.95)	(0:11.50)	(0:11.82)	(0:11.72)	(0:11.58)	(0:12.97)			

Scratched: Onyabike Charlie (#7), Hayai Uma (#5)





No data available

NA





Race 2: MOUNT FRANKLIN QTIS Two-Year-Old Class 1 Handicap - 1000m

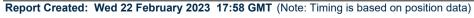
22 February 2023 - 14:09



Track Rating: Good 4, Weather: Overcast, Rail Position: +10m Entire

Section Field		5				Overall 0:59.48 (0:13.84)	800m 0:45.64 (0:11.48)	600m 0:34.16 (0:11.71)	400m 0:22.45 (0:11.02)	200m 0:11.43 (0:11.43)		Last 600m 0:34.16	
Rank	TAB	B Horse/Jockey	Barrier	Top Speed [km/h]	Fastest Section						Margin		Distance Travelled [m]
1	4	WITHIN REASON	5	67.6	0:10.83	0:59.48 [1]	0:45.38 [4]	0:33.97 [4]	0:22.18 [3]	0:11.35 [2]	0:59.48	0:33.97	
		Samantha Collett		400m	400m	(0:14.10)	(0:11.41)	(0:11.79)	(0:10.83)	(0:11.35)			
2	3	RUBAAHY	2	67.2	0:10.87	0:59.56 [2]	0:45.42 [5]	0:33.95 [5]	0:22.21 [5]	0:11.34 [5]	0.48L	0:33.95	-2
		Montanna Savva		400m	400m	(0:14.14)	(0:11.47)	(0:11.74)	(0:10.87)	(0:11.34)			
3	7	SOO SWEET	1	66.9	0:11.06	0:59.59 [3]	0:45.73 [3]	0:34.16 [3]	0:22.36 [4]	0:11.30 [6]	0.65L	0:34.16	-3
		Andrew Mallyon		400m	400m	(0:13.86)	(0:11.57)	(0:11.80)	(0:11.06)	(0:11.30)			
4	1	BEDAUB	8	66.8	0:10.97	0:59.69 [4]	0:45.84 [2]	0:34.37 [2]	0:22.61 [2]	0:11.64 [1]	1.24L	0:34.37	-1
		Ben Thompson		800m	400m	(0:13.85)	(0:11.47)	(0:11.76)	(0:10.97)	(0:11.64)			
5	5	MINTO'S D'ORO	6	68.0	0:10.72	0:59.96 [5]	0:45.68 [6]	0:34.10 [6]	0:22.39 [6]	0:11.67 [4]	2.81L	0:34.10	-2
		Nozi Tomizawa		400m	400m	(0:14.28)	(0:11.58)	(0:11.71)	(0:10.72)	(0:11.67)			
6	6	MISS DE BLAAS	4	65.7	0:11.17	1:00.29 [6]	0:46.45 [1]	0:34.96 [1]	0:23.26 [1]	0:12.09 [3]	4.73L	0:34.96	-3
		Mark Du Plessis		Overall	400m	(0:13.84)	(0:11.49)	(0:11.70)	(0:11.17)	(0:12.09)			

Scratched: Ser Joh (#2), Torque About Magic (#8)

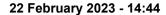








Race 3: SKY RACING BENCHMARK 68 Handicap - 2225m





Track Rating: Good 4, Weather: Overcast, Rail Position: +10m Entire

Section Field		s				Overall 2:27.56 (0:19.65)	2000m 2:07.91 (0:13.82)	1800m 1:54.09 (0:13.97)	1600m 1:40.12 (0:13.29)	1400m 1:26.83 (0:13.64)	1200m 1:13.19 (0:13.65)	1000m 0:59.54 (0:12.66)	Last 600m 0:34.90	
Rank	TAE	B Horse/Jockey	Barrier	Top Speed [km/h]	Fastest Section									Distance Travelled [m]
1	4	CHOCOLATIER	9	65.5	0:11.24	2:27.56 [1]	2:07.91 [1]	1:54.09 [1]	1:40.12 [1]	1:26.83 [1]	1:13.19 [1]	0:59.54 [1]	0:34.90	
		Gary Geran		400m	400m	(0:19.65)	(0:13.82)	(0:13.97)	(0:13.29)	(0:13.64)	(0:13.65)	(0:12.66)		
2	8	MIGHTY WILLIE	4	66.9	0:11.03	2:27.72 [2]	2:07.17 [7]	1:53.23 [7]	1:39.39 [7]	1:26.09 [7]	1:12.32 [8]	0:58.62 [8]	0:34.45	+1
		Ryan Maloney		400m	400m	(0:20.55)	(0:13.94)	(0:13.84)	(0:13.30)	(0:13.77)	(0:13.70)	(0:12.53)		
3	5	KIPLING'S JOURNEY	5	65.6	0:11.29	2:27.80 [3]	2:07.78 [3]	1:54.01 [2]	1:40.08 [3]	1:26.61 [4]	1:12.92 [4]	0:59.24 [3]	0:34.96	+1
		Ryan Wiggins		400m	600m	(0:20.02)	(0:13.77)	(0:13.93)	(0:13.47)	(0:13.69)	(0:13.68)	(0:12.55)		
4	2	BERNIE'S TIGER	2	64.1	0:11.45	2:28.07 [4]	2:08.19 [2]	1:54.25 [3]	1:40.27 [4]	1:26.94 [3]	1:13.18 [3]	0:59.45 [4]	0:35.13	-7
		Yvette Lewis		400m	400m	(0:19.88)	(0:13.94)	(0:13.98)	(0:13.33)	(0:13.76)	(0:13.73)	(0:12.55)		
5	3	BOLD CONTENDER	3	65.3	0:11.28	2:28.36 [5]	2:08.09 [6]	1:54.24 [6]	1:40.29 [6]	1:26.90 [6]	1:13.24 [6]	0:59.58 [6]	0:35.23	+4
		Les Tilley		600m	600m	(0:20.27)	(0:13.85)	(0:13.95)	(0:13.39)	(0:13.66)	(0:13.66)	(0:12.59)		
6	9	SCILAGO	1	65.8	0:11.43	2:28.60 [6]	2:08.38 [5]	1:54.54 [5]	1:40.61 [5]	1:27.24 [5]	1:13.54 [5]	0:59.83 [5]	0:35.53	-2
		Corey Bayliss		600m	600m	(0:20.22)	(0:13.84)	(0:13.93)	(0:13.37)	(0:13.70)	(0:13.71)	(0:12.56)		
7	1	CONTRITION	8	64.4	0:11.47	2:28.71 [7]	2:08.08 [8]	1:54.04 [8]	1:40.11 [8]	1:26.93 [8]	1:13.30 [7]	0:59.66 [7]	0:35.37	+2
		Larry Cassidy		600m	600m	(0:20.63)	(0:14.04)	(0:13.93)	(0:13.18)	(0:13.63)	(0:13.64)	(0:12.57)		
8	7	VALLEY'S SISTER	7	64.1	0:11.59	2:28.76 [8]	2:08.60 [4]	1:54.81 [4]	1:41.14 [2]	1:27.82 [2]	1:14.14 [2]	1:00.44 [2]	0:35.91	+5
		Kyle Wilson-Taylor		400m	600m	(0:20.16)	(0:13.79)	(0:13.67)	(0:13.32)	(0:13.68)	(0:13.70)	(0:12.63)		

Scratched: Bonbora (#6)

NA

Report Created: Wed 22 February 2023 17:58 GMT (Note: Timing is based on position data)


[] Ranking at each section and finish
---- No data available at this section

No data available at this section No data available





Race 3: SKY RACING BENCHMARK 68 Handicap - 2225m





Track Rating: Good 4, Weather: Overcast, Rail Position: +10m Entire

Section Field						800m 0:46.88 (0:11.98)	600m 0:34.90 (0:11.47)	400m 0:23.43 (0:11.34)	200m 0:12.09 (0:12.09)		Last 600m 0:34.90	
Rank	TAB	Horse/Jockey	Barrier	Top Speed [km/h]	Fastest Section					Margin		Distance Travelled [m]
1	4	CHOCOLATIER	9	65.5	0:11.24	0:46.88 [1]	0:34.90 [1]	0:23.32 [2]	0:12.08 [2]	2:27.56	0:34.90	
		Gary Geran		400m	400m	(0:11.98)	(0:11.58)	(0:11.24)	(0:12.08)			
2	8	MIGHTY WILLIE	4	66.9	0:11.03	0:46.09 [8]	0:34.45 [8]	0:23.18 [7]	0:12.15 [3]	0.92L	0:34.45	+1
		Ryan Maloney		400m	400m	(0:11.64)	(0:11.27)	(0:11.03)	(0:12.15)			
3	5	KIPLING'S JOURNEY	5	65.6	0:11.29	0:46.69 [3]	0:34.96 [3]	0:23.67 [1]	0:12.33 [1]	1.4L	0:34.96	+1
		Ryan Wiggins		400m	600m	(0:11.73)	(0:11.29)	(0:11.34)	(0:12.33)			
4	2	BERNIE'S TIGER	2	64.1	0:11.45	0:46.90 [4]	0:35.13 [4]	0:23.65 [3]	0:12.20 [4]	3.01L	0:35.13	-7
		Yvette Lewis		400m	400m	(0:11.77)	(0:11.48)	(0:11.45)	(0:12.20)			
5	3	BOLD CONTENDER	3	65.3	0:11.28	0:46.99 [6]	0:35.23 [6]	0:23.95 [6]	0:12.48 [6]	4.67L	0:35.23	+4
		Les Tilley		600m	600m	(0:11.76)	(0:11.28)	(0:11.47)	(0:12.48)			
6	9	SCILAGO	1	65.8	0:11.43	0:47.27 [5]	0:35.53 [5]	0:24.10 [5]	0:12.65 [5]	6.11L	0:35.53	-2
		Corey Bayliss		600m	600m	(0:11.74)	(0:11.43)	(0:11.45)	(0:12.65)			
7	1	CONTRITION	8	64.4	0:11.47	0:47.09 [7]	0:35.37 [7]	0:23.90 [8]	0:12.36 [8]	6.73L	0:35.37	+2
		Larry Cassidy		600m	600m	(0:11.72)	(0:11.47)	(0:11.54)	(0:12.36)			
8	7	VALLEY'S SISTER	7	64.1	0:11.59	0:47.81 [2]	0:35.91 [2]	0:24.32 [4]	0:12.59 [7]	7.04L	0:35.91	+5
		Kyle Wilson-Taylor		400m	600m	(0:11.90)	(0:11.59)	(0:11.73)	(0:12.59)			

Scratched: Bonbora (#6)

NA

Report Created: Wed 22 February 2023 17:58 GMT (Note: Timing is based on position data)

[] Ranking at each section and finish .:-..- No data available at this section

No data available

section





Race 4: QTIS JEWEL RACEDAY 18 MARCH QTIS BENCHMARK 68 Handicap - 1600m

22 February 2023 - 15:19



Track Rating: Good 4, Weather: Overcast, Rail Position: +10m Entire

Section Field		s				Overall 1:38.19 (0:13.83)	1400m 1:24.36 (0:11.80)	1200m 1:12.56 (0:12.34)	1000m 1:00.22 (0:12.65)	800m 0:47.57 (0:12.41)	600m 0:35.16 (0:11.66)	400m 0:23.50 (0:11.50)	Last 600m 0:35.16	
Rank	TAE	3 Horse/Jockey	Barrier	Top Speed [km/h]	Fastest Section									Distance Travelled [m]
1	4	FLYING JOY	1	66.0	0:11.20	1:38.19 [1]	1:24.04 [4]	1:11.98 [5]	0:59.64 [5]	0:47.19 [5]	0:34.65 [5]	0:23.15 [5]	0:34.65	
		Samantha Collett		400m	400m	(0:14.15)	(0:12.06)	(0:12.34)	(0:12.45)	(0:12.54)	(0:11.50)	(0:11.20)		
2	9	EYELEFTIT	4	65.8	0:11.17	1:38.39 [2]	1:23.93 [7]	1:11.82 [7]	0:59.45 [7]	0:47.02 [7]	0:34.50 [7]	0:23.02 [7]	0:34.50	-3
		Angela Jones		400m	400m	(0:14.46)	(0:12.11)	(0:12.37)	(0:12.43)	(0:12.52)	(0:11.48)	(0:11.17)		
3	6	SPILL THE SECRET	2	64.3	0:11.33	1:38.53 [3]	1:24.65 [2]	1:12.62 [3]	1:00.26 [3]	0:47.67 [3]	0:35.08 [3]	0:23.56 [3]	0:35.08	-3
		Justin Stanley		400m	400m	(0:13.88)	(0:12.03)	(0:12.36)	(0:12.59)	(0:12.59)	(0:11.52)	(0:11.33)		
4	3	MERIMEE	3	66.2	0:11.11	1:38.58 [4]	1:24.37 [5]	1:12.44 [4]	1:00.08 [4]	0:47.51 [4]	0:34.97 [4]	0:23.48 [4]	0:34.97	+1
		James Orman		400m	400m	(0:14.21)	(0:11.93)	(0:12.36)	(0:12.57)	(0:12.54)	(0:11.49)	(0:11.11)		
5	7	HELEVA DEEL	9	66.7	0:11.17	1:38.75 [5]	1:24.20 [8]	1:11.94 [9]	0:59.67 [8]	0:47.13 [8]	0:34.73 [8]	0:23.30 [8]	0:34.73	+0
		Brodie Loy		400m	400m	(0:14.55)	(0:12.26)	(0:12.27)	(0:12.54)	(0:12.40)	(0:11.43)	(0:11.17)		
6	8	ENTERPRISE JEWEL	5	64.7	0:11.50	1:38.75 [6]	1:24.92 [1]	1:13.12 [1]	1:00.78 [1]	0:48.13 [1]	0:35.72 [1]	0:24.06 [1]	0:35.72	-1
		Ben Thompson		1400m	400m	(0:13.83)	(0:11.80)	(0:12.34)	(0:12.65)	(0:12.41)	(0:11.66)	(0:11.50)		
7	2	CHOIR BOY	6	64.8	0:11.41	1:38.81 [7]	1:24.85 [3]	1:13.01 [2]	1:00.62 [2]	0:48.05 [2]	0:35.53 [2]	0:23.87 [2]	0:35.53	+3
		Ryan Maloney		400m	400m	(0:13.96)	(0:11.84)	(0:12.39)	(0:12.57)	(0:12.52)	(0:11.66)	(0:11.41)		
8	1	ROYAL PERFORMANCE	8	65.6	0:11.23	1:39.12 [8]	1:24.40 [9]	1:12.29 [8]	0:59.83 [9]	0:47.39 [9]	0:34.89 [9]	0:23.41 [9]	0:34.89	+0
		Wendy Peel		400m	400m	(0:14.72)	(0:12.11)	(0:12.46)	(0:12.44)	(0:12.50)	(0:11.48)	(0:11.23)		
9	5	SAINT MARTIN	7	63.9	0:11.44	1:39.28 [9]	1:24.82 [6]	1:12.87 [6]	1:00.58 [6]	0:48.06 [6]	0:35.58 [6]	0:24.00 [6]	0:35.58	+2
		Georgina Cartwright		400m	400m	(0:14.46)	(0:11.95)	(0:12.29)	(0:12.52)	(0:12.48)	(0:11.58)	(0:11.44)		

Report Created: Wed 22 February 2023 17:58 GMT (Note: Timing is based on position data)

[] Ranking at each section and finish .:-..- No data available at this section

NA

No data available at this section.

No data available





Race 4: QTIS JEWEL RACEDAY 18 MARCH QTIS BENCHMARK 68 Handicap - 1600m

22 February 2023 - 15:19



Track Rating: Good 4, Weather: Overcast, Rail Position: +10m Entire

 Section
 200m
 Last 600m

 Field Times
 0:12.00 (0:12.00)
 0:35.16

Rank	TAB	Horse/Jockey	Barrier	Top Speed [km/h]	Fastest Section		Margin		Distance Travelled [m]
1	4	FLYING JOY	1	66.0	0:11.20	0:11.95 [3]	1:38.19	0:34.65	
		Samantha Collett		400m	400m	(0:11.95)			
2	9	EYELEFTIT	4	65.8	0:11.17	0:11.85 [6]	1.2L	0:34.50	-3
		Angela Jones		400m	400m	(0:11.85)			
3	6	SPILL THE SECRET	2	64.3	0:11.33	0:12.23 [5]	2.01L	0:35.08	-3
		Justin Stanley		400m	400m	(0:12.23)			
4	3	MERIMEE	3	66.2	0:11.11	0:12.37 [1]	2.27L	0:34.97	+1
		James Orman		400m	400m	(0:12.37)			
5	7	HELEVA DEEL	9	66.7	0:11.17	0:12.13 [8]	3.29L	0:34.73	+0
		Brodie Loy		400m	400m	(0:12.13)			
6	8	ENTERPRISE JEWEL	5	64.7	0:11.50	0:12.56 [2]	3.3L	0:35.72	-1
		Ben Thompson		1400m	400m	(0:12.56)			
7	2	CHOIR BOY	6	64.8	0:11.41	0:12.46 [4]	3.68L	0:35.53	+3
		Ryan Maloney		400m	400m	(0:12.46)			
8	1	ROYAL PERFORMANCE	8	65.6	0:11.23	0:12.18 [9]	5.49L	0:34.89	+0
		Wendy Peel		400m	400m	(0:12.18)			
9	5	SAINT MARTIN	7	63.9	0:11.44	0:12.56 [7]	6.41L	0:35.58	+2
		Georgina Cartwright		400m	400m	(0:12.56)			

Report Created: Wed 22 February 2023 17:58 GMT (Note: Timing is based on position data)

[] Ranking at each section and finish
---- No data available at this section

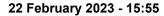
NA

No data available at this section
No data available





Race 5: XXXX DRY Maiden Plate - 1400m





Track Rating: Good 4, Weather: Overcast, Rail Position: +10m Entire

Section Field						Overall 1:25.58 (0:14.28)	1200m 1:11.30 (0:11.82)	1000m 0:59.48 (0:11.93)	800m 0:47.55 (0:12.52)	600m 0:35.03 (0:12.16)	400m 0:22.87 (0:11.28)	Last 600m 0:35.03	
Rank	TAB	Horse/Jockey	Barrier	Top Speed [km/h]	Fastest Section								Distance Travelled [m]
1	14	POETIC DRAMA	5	66.1	0:11.09	1:25.58 [1]	1:10.92 [6]	0:59.09 [6]	0:47.00 [6]	0:34.59 [6]	0:22.68 [5]	0:34.59	
		Ben Thompson		400m	400m	(0:14.66)	(0:11.83)	(0:12.09)	(0:12.41)	(0:11.91)	(0:11.09)		
2	9	TIME TO TESTIFY	1	64.0	0:11.34	1:25.98 [2]	1:11.56 [2]	0:59.57 [4]	0:47.70 [3]	0:35.26 [3]	0:23.16 [4]	0:35.26	-6
		Mark Du Plessis		400m	400m	(0:14.42)	(0:11.99)	(0:11.87)	(0:12.44)	(0:12.10)	(0:11.34)		
3	7	JETPACK VERDI	10	64.0	0:11.49	1:26.30 [3]	1:11.80 [4]	1:00.15 [2]	0:48.26 [2]	0:35.75 [2]	0:23.59 [3]	0:35.75	+1
		Ryan Maloney		1200m	400m	(0:14.50)	(0:11.65)	(0:11.89)	(0:12.51)	(0:12.16)	(0:11.49)		
4	2	BIG TICKET BOY	2	64.4	0:11.39	1:26.36 [4]	1:12.08 [1]	1:00.26 [1]	0:48.33 [1]	0:35.80 [1]	0:23.64 [1]	0:35.80	-4
		Georgina Cartwright		400m	400m	(0:14.28)	(0:11.82)	(0:11.93)	(0:12.53)	(0:12.16)	(0:11.39)		
5	11	BERNMARK	16	65.2	0:11.22	1:26.41 [5]	1:11.52 [8]	0:59.70 [8]	0:47.63 [9]	0:35.28 [8]	0:23.33 [8]	0:35.28	+1
		Kyle Wilson-Taylor		400m	400m	(0:14.89)	(0:11.82)	(0:12.07)	(0:12.35)	(0:11.95)	(0:11.22)		
6	1	AMERICAN PIONEER	3	64.1	0:11.49	1:26.45 [6]	1:12.02 [3]	1:00.21 [3]	0:48.13 [4]	0:35.61 [5]	0:23.53 [6]	0:35.61	-2
		Anthony Allen		400m	400m	(0:14.43)	(0:11.81)	(0:12.08)	(0:12.52)	(0:12.08)	(0:11.49)		
7	12	DUCHESS BREE	4	65.4	0:11.28	1:26.46 [7]	1:11.83 [5]	0:59.79 [7]	0:47.77 [7]	0:35.45 [7]	0:23.43 [7]	0:35.45	-6
		Montanna Savva		400m	400m	(0:14.63)	(0:12.04)	(0:12.02)	(0:12.32)	(0:12.02)	(0:11.28)		
8	3	BIRMINGHAM	11	63.7	0:11.53	1:26.73 [8]	1:12.04 [7]	1:00.24 [5]	0:48.35 [5]	0:35.98 [4]	0:23.95 [2]	0:35.98	+3
		Elione Chaves		400m	400m	(0:14.69)	(0:11.80)	(0:11.89)	(0:12.37)	(0:12.03)	(0:11.53)		
9	8	NOTHIN' BUT LOOKS	13	64.5	0:11.30	1:26.75 [9]	1:11.60 [10]	0:59.83 [9]	0:47.76 [10]	0:35.56 [9]	0:23.61 [9]	0:35.56	+2
		Justin Huxtable		400m	400m	(0:15.15)	(0:11.77)	(0:12.07)	(0:12.20)	(0:11.95)	(0:11.30)		
10	6	FAUSTO	9	62.9	0:11.56	1:26.99 [10]	1:12.07 [9]	1:00.03 [10]	0:48.18 [8]	0:35.75 [10]	0:23.62 [12]	0:35.75	-2
		Larry Cassidy		400m	400m	(0:14.92)	(0:12.04)	(0:11.85)	(0:12.43)	(0:12.13)	(0:11.56)		

Scratched: Blue Ray (#4), Darkened Destiny (#5), Pearls 'N' Pimms (#13), War Hope (#16)

Report Created: Wed 22 February 2023 17:58 GMT (Note: Timing is based on position data)

[] Ranking at each section and finish .:-..- No data available at this section

NA No data available

SCN Saddle cloth number

DNF Did not finishDNT Did not track





Race 5: XXXX DRY Maiden Plate - 1400m

22 February 2023 - 15:55



Track Rating: Good 4, Weather: Overcast, Rail Position: +10m Entire

Section Field		es				Overall 1:25.58 (0:14.28)	1200m 1:11.30 (0:11.82)	1000m 0:59.48 (0:11.93)	800m 0:47.55 (0:12.52)	600m 0:35.03 (0:12.16)	400m 0:22.87 (0:11.28)	Last 600m 0:35.03	
Rank	TA	B Horse/Jockey	Barrier	Top Speed [km/h]	Fastest Section								Distance Travelled [m]
11	10	ALLBERIN	6	63.9	0:11.48	1:27.01 [11]	1:11.81 [11]	0:59.66 [11]	0:47.80 [11]	0:35.58 [11]	0:23.70 [10]	0:35.58	-1
		Tiffani Brooker		600m	400m	(0:15.20)	(0:12.15)	(0:11.86)	(0:12.22)	(0:11.88)	(0:11.48)		
12	15	MONT ROYAL	8	64.1	0:11.71	1:27.88 [12]	1:12.48 [12]	1:00.40 [12]	0:48.43 [12]	0:36.36 [12]	0:24.53 [11]	0:36.36	+7
		Adin Thompson		1000m	400m	(0:15.40)	(0:12.08)	(0:11.97)	(0:12.07)	(0:11.83)	(0:11.71)		

Scratched: Blue Ray (#4), Darkened Destiny (#5), Pearls 'N' Pimms (#13), War Hope (#16)



[] Ranking at each section and finish

No data available at this section

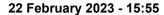
SCN Saddle cloth number Did not finish

DNF DNT Did not track





Race 5: XXXX DRY Maiden Plate - 1400m





Track Rating: Good 4, Weather: Overcast, Rail Position: +10m Entire

 Section
 200m
 Last 600m

 Field Times
 0:11.59 (0:11.59)
 0:35.03

Rank	TAB	Horse/Jockey	Barrier	Top Speed [km/h]	Fastest Section		Margin		Distance Travelled [m]
1	14	POETIC DRAMA	5	66.1	0:11.09	0:11.59 [1]	1:25.58	0:34.59	
		Ben Thompson		400m	400m	(0:11.59)			
2	9	TIME TO TESTIFY	1	64.0	0:11.34	0:11.82 [3]	2.38L	0:35.26	-6
		Mark Du Plessis		400m	400m	(0:11.82)			
3	7	JETPACK VERDI	10	64.0	0:11.49	0:12.10 [4]	4.22L	0:35.75	+1
		Ryan Maloney		1200m	400m	(0:12.10)			
4	2	BIG TICKET BOY	2	64.4	0:11.39	0:12.25 [2]	4.58L	0:35.80	-4
		Georgina Cartwright		400m	400m	(0:12.25)			
5	11	BERNMARK	16	65.2	0:11.22	0:12.11 [7]	4.88L	0:35.28	+1
		Kyle Wilson-Taylor		400m	400m	(0:12.11)			
6	1	AMERICAN PIONEER	3	64.1	0:11.49	0:12.04 [8]	5.1L	0:35.61	-2
		Anthony Allen		400m	400m	(0:12.04)			
7	12	DUCHESS BREE	4	65.4	0:11.28	0:12.15 [6]	5.16L	0:35.45	-6
		Montanna Savva		400m	400m	(0:12.15)			
8	3	BIRMINGHAM	11	63.7	0:11.53	0:12.42 [5]	6.79L	0:35.98	+3
		Elione Chaves		400m	400m	(0:12.42)			
9	8	NOTHIN' BUT LOOKS	13	64.5	0:11.30	0:12.31 [9]	6.89L	0:35.56	+2
		Justin Huxtable		400m	400m	(0:12.31)			
10	6	FAUSTO	9	62.9	0:11.56	0:12.06 [11]	8.3L	0:35.75	-2
		Larry Cassidy		400m	400m	(0:12.06)			

Scratched: Blue Ray (#4), Darkened Destiny (#5), Pearls 'N' Pimms (#13), War Hope (#16)

Report Created: Wed 22 February 2023 17:58 GMT (Note: Timing is based on position data)

[] Ranking at each section and finish

NA

No data available at this section No data available SCN Saddle cloth number
DNF Did not finish
DNT Did not track



Page 9/17



Race 5: XXXX DRY Maiden Plate - 1400m

22 February 2023 - 15:55



Track Rating: Good 4, Weather: Overcast, Rail Position: +10m Entire

Section	200m	Last 600m
Field Times	0:11.59	0:35.03
	(0:11.59)	

Rank	TAB	Horse/Jockey	Barrier	Top Speed [km/h]	Fastest Section	, ,	Margin			Distance Travelled [m]
11	10	ALLBERIN	6	63.9	0:11.48	0:12.22 [10]	8.44L		0:35.58	-1
		Tiffani Brooker		600m	400m	(0:12.22)				
12	15	MONT ROYAL	8	64.1	0:11.71	0:12.82 [12]	13.52L		0:36.36	+7
		Adin Thompson		1000m	400m	(0:12.82)				

Scratched: Blue Ray (#4), Darkened Destiny (#5), Pearls 'N' Pimms (#13), War Hope (#16)

Report Created: Wed 22 February 2023 17:58 GMT (Note: Timing is based on position data)

[] Ranking at each section and finish:---- No data available at this sectionNA No data available





Race 6: MAGIC MILLIONS GOLD COAST MARCH 20-21 QTIS Three-Year-Old Maiden Handicap - 1400m

22 February 2023 - 16:32



Track Rating: Good 4, Weather: Overcast, Rail Position: +10m Entire

Section Field		5				Overall 1:25.38 (0:14.23)	1200m 1:11.15 (0:11.20)	1000m 0:59.95 (0:11.98)	800m 0:47.97 (0:12.39)	600m 0:35.58 (0:12.02)	400m 0:23.56 (0:11.60)	Last 600m 0:35.58	
Rank	TAB	Horse/Jockey	Barrier	Top Speed [km/h]	Fastest Section								Distance Travelled [m]
1	5	CRANKY HARRY	9	64.6	0:11.48	1:25.38 [1]	1:11.15 [1]	0:59.67 [2]	0:47.66 [2]	0:35.37 [2]	0:23.50 [2]	0:35.37	
		Corey Bayliss		1200m	1200m	(0:14.23)	(0:11.48)	(0:12.01)	(0:12.29)	(0:11.87)	(0:11.55)		
2	4	BETTCHA THE CROWN	11	65.3	0:11.14	1:25.41 [2]	1:10.24 [10]	0:58.79 [9]	0:46.65 [9]	0:34.64 [8]	0:23.01 [8]	0:34.64	+6
		Mark Du Plessis		400m	400m	(0:15.17)	(0:11.45)	(0:12.14)	(0:12.01)	(0:11.63)	(0:11.14)		
3	3	SAN LUCIDO	6	65.9	0:11.16	1:25.42 [3]	1:10.53 [6]	0:59.12 [6]	0:47.02 [6]	0:34.91 [6]	0:23.16 [6]	0:34.91	+1
		Kyle Wilson-Taylor		400m	400m	(0:14.89)	(0:11.41)	(0:12.10)	(0:12.11)	(0:11.75)	(0:11.16)		
4	11	COMPASS ROSE	1	65.1	0:11.40	1:26.00 [4]	1:11.18 [5]	0:59.62 [7]	0:47.51 [7]	0:35.36 [7]	0:23.65 [7]	0:35.36	+0
		Angela Jones		600m	400m	(0:14.82)	(0:11.56)	(0:12.11)	(0:12.15)	(0:11.71)	(0:11.40)		
5	9	PROPHETS DE'VINE	5	67.0	0:11.20	1:26.20 [5]	1:11.28 [8]	0:59.70 [8]	0:47.59 [8]	0:35.43 [9]	0:23.73 [9]	0:35.43	+5
		Larry Cassidy		400m	400m	(0:14.92)	(0:11.58)	(0:12.11)	(0:12.16)	(0:11.70)	(0:11.20)		
6	15	CANELANDER	17	65.9	0:11.19	1:26.25 [6]	1:11.33 [7]	1:00.14 [4]	0:48.40 [3]	0:36.07 [3]	0:24.19 [4]	0:36.07	+4
		Taylor Marshall		1200m	1200m	(0:14.92)	(0:11.19)	(0:11.74)	(0:12.33)	(0:11.88)	(0:11.66)		
7	8	MUST	10	63.0	0:11.64	1:26.27 [7]	1:11.97 [2]	1:00.30 [3]	0:48.21 [4]	0:35.95 [5]	0:24.28 [3]	0:35.95	-5
		James Orman		400m	400m	(0:14.30)	(0:11.67)	(0:12.09)	(0:12.26)	(0:11.67)	(0:11.64)		
8	12	PSYCHIC ROSE	8	64.5	0:11.42	1:26.45 [8]	1:11.41 [9]	0:59.55 [11]	0:47.36 [11]	0:35.45 [11]	0:23.58 [11]	0:35.45	+1
		Samantha Collett		600m	400m	(0:15.04)	(0:11.86)	(0:12.19)	(0:11.91)	(0:11.87)	(0:11.42)		
9	6	READY AZZ EVA	4	63.9	0:11.51	1:26.51 [9]	1:11.85 [4]	1:00.34 [5]	0:48.33 [5]	0:36.21 [4]	0:24.36 [5]	0:36.21	+2
		Ben Thompson		1200m	1200m	(0:14.66)	(0:11.51)	(0:12.01)	(0:12.12)	(0:11.85)	(0:11.70)		
10	16	ROCK WAR	13	64.9	0:11.37	1:26.53 [10]	1:11.05 [12]	0:59.39 [12]	0:47.20 [12]	0:35.28 [12]	0:23.40 [12]	0:35.28	+2
		Elione Chaves		400m	400m	(0:15.48)	(0:11.66)	(0:12.19)	(0:11.92)	(0:11.88)	(0:11.37)		

Scratched: Street Hussy (#10), Bright Tiara (#14), Better Yet (#13), Naval Trader (#2), Fearless Knight (#1)

Report Created: Wed 22 February 2023 17:58 GMT (Note: Timing is based on position data)

[] Ranking at each section and finish .:-..- No data available at this section

NA No data available

SCN Saddle cloth number

DNF Did not finishDNT Did not track



Page 11/17



Race 6: MAGIC MILLIONS GOLD COAST MARCH 20-21 QTIS Three-Year-Old Maiden Handicap - 1400m

22 February 2023 - 16:32



Track Rating: Good 4, Weather: Overcast, Rail Position: +10m Entire

Section Field		5				Overall 1:25.38 (0:14.23)	1200m 1:11.15 (0:11.20)	1000m 0:59.95 (0:11.98)	800m 0:47.97 (0:12.39)	600m 0:35.58 (0:12.02)	400m 0:23.56 (0:11.60)	Last 600m 0:35.58	
Rank	TAE	B Horse/Jockey	Barrier	Top Speed [km/h]	Fastest Section								Distance Travelled [m]
11	7	AUSTRAL STREET	7	64.2	0:11.51	1:26.54 [11]	1:11.28 [11]	0:59.70 [10]	0:47.49 [10]	0:35.63 [10]	0:23.75 [10]	0:35.63	+0
		Georgina Cartwright		1200m	400m	(0:15.26)	(0:11.58)	(0:12.21)	(0:11.86)	(0:11.88)	(0:11.51)		
12	17	LEINSTER	16	66.1	0:11.10	1:26.63 [12]	1:12.30 [3]	1:01.20 [1]	0:49.22 [1]	0:36.83 [1]	0:24.81 [1]	0:36.83	+2
		Adin Thompson		1200m	1200m	(0:14.33)	(0:11.10)	(0:11.98)	(0:12.39)	(0:12.02)	(0:11.98)		

Scratched: Street Hussy (#10), Bright Tiara (#14), Better Yet (#13), Naval Trader (#2), Fearless Knight (#1)

Report Created: Wed 22 February 2023 17:58 GMT (Note: Timing is based on position data)







Race 6: MAGIC MILLIONS GOLD COAST MARCH 20-21 QTIS Three-Year-Old Maiden Handicap - 1400m

22 February 2023 - 16:32



Track Rating: Good 4, Weather: Overcast, Rail Position: +10m Entire

Last 600m Section 200m 0:11.96 **Field Times** 0:35.58 (0:11.96)

Rank	TAB	Horse/Jockey	Barrier	Top Speed [km/h]	Fastest Section		Margin		Distance Travelled [m]
1	5	CRANKY HARRY	9	64.6	0:11.48	0:11.95 [2]	1:25.38	0:35.	37
		Corey Bayliss		1200m	1200m	(0:11.95)			
2	4	BETTCHA THE CROWN	11	65.3	0:11.14	0:11.87 [3]	0.21L	0:34.	64 +6
		Mark Du Plessis		400m	400m	(0:11.87)			
3	3	SAN LUCIDO	6	65.9	0:11.16	0:12.00 [1]	0.22L	0:34.	91 +1
		Kyle Wilson-Taylor		400m	400m	(0:12.00)			
4	11	COMPASS ROSE	1	65.1	0:11.40	0:12.25 [7]	3.63L	0:35.	36 +0
		Angela Jones		600m	400m	(0:12.25)			
5	9	PROPHETS DE'VINE	5	67.0	0:11.20	0:12.53 [5]	4.83L	0:35.	43 +5
		Larry Cassidy		400m	400m	(0:12.53)			
6	15	CANELANDER	17	65.9	0:11.19	0:12.53 [6]	5.12L	0:36.	07 +4
		Taylor Marshall		1200m	1200m	(0:12.53)			
7	8	MUST	10	63.0	0:11.64	0:12.64 [4]	5.26L	0:35.	95 -5
		James Orman		400m	400m	(0:12.64)			
8	12	PSYCHIC ROSE	8	64.5	0:11.42	0:12.16 [10]	6.27L	0:35.	45 +1
		Samantha Collett		600m	400m	(0:12.16)			
9	6	READY AZZ EVA	4	63.9	0:11.51	0:12.66 [9]	6.65L	0:36.	21 +2
		Ben Thompson		1200m	1200m	(0:12.66)			
10	16	ROCK WAR	13	64.9	0:11.37	0:12.03 [12]	6.76L	0:35.	28 +2
		Elione Chaves		400m	400m	(0:12.03)			

Scratched: Street Hussy (#10), Bright Tiara (#14), Better Yet (#13), Naval Trader (#2), Fearless Knight (#1)

Report Created: Wed 22 February 2023 17:58 GMT (Note: Timing is based on position data)

[] Ranking at each section and finish No data available at this section

NA No data available SCN Saddle cloth number DNF Did not finish Did not track

DNT

Page 13/17



Race 6: MAGIC MILLIONS GOLD COAST MARCH 20-21 QTIS Three-Year-Old Maiden Handicap - 1400m

22 February 2023 - 16:32



Track Rating: Good 4, Weather: Overcast, Rail Position: +10m Entire

 Section
 200m
 Last 600m

 Field Times
 0:11.96 (0:11.96)
 0:35.58

						(0.11.50)				
Rank	TAE	B Horse/Jockey	Barrier	Top Speed [km/h]	Fastest Section		Margin			Distance Travelled [m]
11	7	AUSTRAL STREET	7	64.2	0:11.51	0:12.24 [11]	6.83L		0:35.63	+0
		Georgina Cartwright		1200m	400m	(0:12.24)				
12	17	LEINSTER	16	66.1	0:11.10	0:12.83 [8]	7.35L		0:36.83	+2
		Adin Thompson		1200m	1200m	(0.12.83)				

Scratched: Street Hussy (#10), Bright Tiara (#14), Better Yet (#13), Naval Trader (#2), Fearless Knight (#1)

Report Created: Wed 22 February 2023 17:58 GMT (Note: Timing is based on position data)

[] Ranking at each section and finish:---- No data available at this sectionNo data available

SCN Saddle cloth number
DNF Did not finish
DNT Did not track



Page 14/17



Eagle Farm QLD Professional LADBROKES MARKET CONTROL BENCHMARK 68 H

Race 7: LADBROKES MARKET CONTROL BENCHMARK 68 Handicap - 1200m



22 February 2023 - 17:07

Track Rating: Good 4, Weather: Overcast, Rail Position: +10m Entire

Section Field		s				Overall 1:11.64 (0:13.78)	1000m 0:57.86 (0:11.87)	800m 0:45.99 (0:11.62)	600m 0:34.37 (0:11.47)	400m 0:22.90 (0:11.15)	200m 0:11.75 (0:11.75)		Last 600m 0:34.37	
Rank	TAE	3 Horse/Jockey	Barrier	Top Speed [km/h]	Fastest Section							Margin		Distance Travelled [m]
1	4	BORN A WARRIOR	10	68.8	0:10.70	1:11.64 [1]	0:56.93 [10]	0:45.27 [9]	0:33.48 [10]	0:22.11 [10]	0:11.41 [7]	1:11.64	0:33.48	
		James Orman		400m	400m	(0:14.71)	(0:11.66)	(0:11.79)	(0:11.37)	(0:10.70)	(0:11.41)			
2	6	STARZAM	4	67.2	0:10.90	1:11.70 [2]	0:57.42 [6]	0:45.77 [5]	0:34.08 [5]	0:22.60 [5]	0:11.70 [4]	0.37L	0:34.08	+5
		Jim Byrne		400m	400m	(0:14.28)	(0:11.65)	(0:11.69)	(0:11.48)	(0:10.90)	(0:11.70)			
3	12	VEANDECHANCE	9	67.0	0:10.91	1:12.04 [3]	0:57.50 [8]	0:45.78 [8]	0:34.09 [9]	0:22.68 [8]	0:11.77 [9]	2.34L	0:34.09	+3
		Brodie Loy		400m	400m	(0:14.54)	(0:11.72)	(0:11.69)	(0:11.41)	(0:10.91)	(0:11.77)			
4	7	GREEN LEGEND	2	66.5	0:10.96	1:12.06 [4]	0:58.03 [3]	0:46.22 [4]	0:34.53 [4]	0:23.10 [4]	0:12.14 [2]	2.46L	0:34.53	+4
		Andrew Spinks		400m	400m	(0:14.03)	(0:11.81)	(0:11.69)	(0:11.43)	(0:10.96)	(0:12.14)			
5	1	GWAN SO	5	66.7	0:11.09	1:12.10 [5]	0:58.16 [2]	0:46.38 [2]	0:34.70 [2]	0:23.30 [2]	0:12.21 [1]	2.69L	0:34.70	+5
		Angela Jones		400m	400m	(0:13.94)	(0:11.78)	(0:11.68)	(0:11.40)	(0:11.09)	(0:12.21)			
6	9	RELIABLE RUBY	7	67.7	0:10.75	1:12.12 [6]	0:57.50 [9]	0:45.73 [10]	0:34.18 [8]	0:22.69 [9]	0:11.94 [6]	2.85L	0:34.18	+4
		Justin Huxtable		400m	400m	(0:14.62)	(0:11.77)	(0:11.55)	(0:11.49)	(0:10.75)	(0:11.94)			
7	10	ROSE BY DESIGN	3	66.7	0:11.18	1:12.23 [7]	0:58.45 [1]	0:46.58 [1]	0:34.96 [1]	0:23.49 [1]	0:12.31 [3]	3.49L	0:34.96	+4
		Sean Cormack		400m	400m	(0:13.78)	(0:11.87)	(0:11.62)	(0:11.47)	(0:11.18)	(0:12.31)			
8	2	LIGHT OF BOOM	1	66.8	0:10.93	1:12.34 [8]	0:58.10 [5]	0:46.18 [7]	0:34.45 [7]	0:23.01 [7]	0:12.08 [8]	4.11L	0:34.45	+1
		Yvette Lewis		400m	400m	(0:14.24)	(0:11.92)	(0:11.73)	(0:11.44)	(0:10.93)	(0:12.08)			
9	8	NIGHT GUY	6	67.0	0:11.15	1:12.37 [9]	0:57.96 [7]	0:46.28 [6]	0:34.68 [6]	0:23.19 [6]	0:12.04 [10]	4.32L	0:34.68	+6
		Adin Thompson		400m	400m	(0:14.41)	(0:11.68)	(0:11.60)	(0:11.49)	(0:11.15)	(0:12.04)			
10	11	THIRD TIME ROUND	8	67.1	0:11.17	1:12.46 [10]	0:58.35 [4]	0:46.71 [3]	0:35.00 [3]	0:23.54 [3]	0:12.37 [5]	4.82L	0:35.00	+8
		Ben Thompson		400m	400m	(0:14.11)	(0:11.64)	(0:11.71)	(0:11.46)	(0:11.17)	(0:12.37)			

Scratched: Three Stripes (#5), Milo Man (#3)

Report Created: Wed 22 February 2023 17:58 GMT (Note: Timing is based on position data)

[] Ranking at each section and finish .:-..- No data available at this section

No data available

NA

SCN Saddle cloth number

DNF Did not finishDNT Did not track



Page 15/17



Eagle Farm QLD Professional Race 8: STRADBROKE SEASON ON SALE NOW Class 1 Handicap - 1400m

BRISBANE RACING CLUB

22 February 2023 - 17:46

Track Rating: Good 4, Weather: Overcast, Rail Position: +10m Entire

Section Field		S				Overall 1:25.56 (0:14.22)	1200m 1:11.34 (0:11.69)	1000m 0:59.65 (0:12.43)	800m 0:47.22 (0:12.53)	600m 0:34.69 (0:11.74)	400m 0:22.95 (0:11.09)	Last 600m 0:34.69	
Rank	TAB	Horse/Jockey	Barrier	Top Speed [km/h]	Fastest Section								Distance Travelled [m]
1	2	HANG FIVE	10	65.7	0:11.09	1:25.56 [1]	1:11.34 [1]	0:59.65 [1]	0:47.22 [1]	0:34.69 [1]	0:22.95 [1]	0:34.69	
		Brodie Loy		400m	400m	(0:14.22)	(0:11.69)	(0:12.43)	(0:12.53)	(0:11.74)	(0:11.09)		
2	4	SECURITY ADVISOR	1	66.3	0:10.99	1:25.64 [2]	1:10.78 [6]	0:58.93 [7]	0:46.61 [6]	0:34.25 [5]	0:22.51 [6]	0:34.25	-2
		Ryan Maloney		400m	400m	(0:14.86)	(0:11.85)	(0:12.32)	(0:12.36)	(0:11.74)	(0:10.99)		
3	8	MAKE IT FLASHY	8	66.3	0:11.11	1:25.66 [3]	1:11.07 [4]	0:59.53 [2]	0:47.11 [3]	0:34.62 [2]	0:22.93 [2]	0:34.62	+2
		Boris Thornton		400m	400m	(0:14.59)	(0:11.54)	(0:12.42)	(0:12.49)	(0:11.69)	(0:11.11)		
4	10	SEA RIPPLE	3	67.5	0:10.93	1:25.70 [4]	1:11.15 [3]	0:59.45 [4]	0:47.18 [2]	0:34.62 [3]	0:22.86 [3]	0:34.62	+0
		Kyle Wilson-Taylor		400m	400m	(0:14.55)	(0:11.70)	(0:12.27)	(0:12.56)	(0:11.76)	(0:10.93)		
5	5	THE LIONS' GATE	7	66.6	0:10.97	1:25.75 [5]	1:11.34 [2]	0:59.60 [3]	0:47.17 [4]	0:34.48 [4]	0:22.88 [4]	0:34.48	+2
		Andrew Mallyon		400m	400m	(0:14.41)	(0:11.74)	(0:12.43)	(0:12.69)	(0:11.60)	(0:10.97)		
6	1	MISTA OMEGA	4	66.6	0:10.97	1:25.84 [6]	1:11.07 [5]	0:59.41 [5]	0:46.88 [5]	0:34.40 [6]	0:22.81 [5]	0:34.40	+4
		Ben Thompson		400m	400m	(0:14.77)	(0:11.66)	(0:12.53)	(0:12.48)	(0:11.59)	(0:10.97)		
7	9	NIPPA'S NIGHTCAP	12	67.5	0:10.80	1:25.88 [7]	1:10.49 [10]	0:58.71 [10]	0:46.26 [10]	0:33.91 [10]	0:22.46 [9]	0:33.91	+1
		James Orman		400m	400m	(0:15.39)	(0:11.78)	(0:12.45)	(0:12.35)	(0:11.45)	(0:10.80)		
8	11	VIRTUOSITY	9	66.7	0:10.93	1:26.07 [8]	1:11.08 [7]	0:59.45 [6]	0:47.06 [7]	0:34.49 [8]	0:22.90 [8]	0:34.49	+7
		Jim Byrne		400m	400m	(0:14.99)	(0:11.63)	(0:12.39)	(0:12.57)	(0:11.59)	(0:10.93)		
9	12	HABEEBATI	2	67.8	0:10.87	1:26.08 [9]	1:11.02 [8]	0:59.22 [8]	0:46.80 [8]	0:34.32 [7]	0:22.74 [7]	0:34.32	+5
		Georgina Cartwright		400m	400m	(0:15.06)	(0:11.80)	(0:12.42)	(0:12.48)	(0:11.58)	(0:10.87)		
10	3	MAPLE DOOR	13	65.9	0:11.09	1:26.60 [10]	1:11.28 [9]	0:59.54 [9]	0:47.14 [9]	0:34.66 [9]	0:23.12 [10]	0:34.66	+7
		Samantha Collett		400m	400m	(0:15.32)	(0:11.74)	(0:12.40)	(0:12.48)	(0:11.54)	(0:11.09)		

Scratched: Mount Zion (#7), The Rampant (#6), Street Smarts (#13), Late Night Devil (#14)

Report Created: Wed 22 February 2023 17:58 GMT (Note: Timing is based on position data)

[] Ranking at each section and finish .:-..- No data available at this section

NA No data available

SCN Saddle cloth number
DNF Did not finish
DNT Did not track



Page 16/17



Race 8: STRADBROKE SEASON ON SALE NOW Class 1 Handicap - 1400m



22 February 2023 - 17:46

Track Rating: Good 4, Weather: Overcast, Rail Position: +10m Entire

 Section
 200m
 Last 600m

 Field Times
 0:11.86 (0:11.86)
 0:34.69

						(31111100)			
Rank	TAB	Horse/Jockey	Barrier	Top Speed [km/h]	Fastest Section		Margin		Distance Travelled [m]
1	2	HANG FIVE	10	65.7	0:11.09	0:11.86 [1]	1:25.56	0:34.69	
		Brodie Loy		400m	400m	(0:11.86)			
2	4	SECURITY ADVISOR	1	66.3	0:10.99	0:11.52 [6]	0.48L	0:34.25	-2
		Ryan Maloney		400m	400m	(0:11.52)			
3	8	MAKE IT FLASHY	8	66.3	0:11.11	0:11.82 [3]	0.56L	0:34.62	+2
		Boris Thornton		400m	400m	(0:11.82)			
4	10	SEA RIPPLE	3	67.5	0:10.93	0:11.93 [2]	0.82L	0:34.62	+0
		Kyle Wilson-Taylor		400m	400m	(0:11.93)			
5	5	THE LIONS' GATE	7	66.6	0:10.97	0:11.91 [4]	1.12L	0:34.48	+2
		Andrew Mallyon		400m	400m	(0:11.91)			
6	1	MISTA OMEGA	4	66.6	0:10.97	0:11.84 [5]	1.62L	0:34.40	+4
		Ben Thompson		400m	400m	(0:11.84)			
7	9	NIPPA'S NIGHTCAP	12	67.5	0:10.80	0:11.66 [8]	1.9L	0:33.91	+1
		James Orman		400m	400m	(0:11.66)			
8	11	VIRTUOSITY	9	66.7	0:10.93	0:11.97 [9]	2.98L	0:34.49	+7
		Jim Byrne		400m	400m	(0:11.97)			
9	12	HABEEBATI	2	67.8	0:10.87	0:11.87 [7]	3.04L	0:34.32	+5
		Georgina Cartwright		400m	400m	(0:11.87)			
10	3	MAPLE DOOR	13	65.9	0:11.09	0:12.03 [10]	6.13L	0:34.66	+7
		Samantha Collett		400m	400m	(0:12.03)			

Scratched: Mount Zion (#7), The Rampant (#6), Street Smarts (#13), Late Night Devil (#14)

Report Created: Wed 22 February 2023 17:58 GMT (Note: Timing is based on position data)

[] Ranking at each section and finish .:-..- No data available at this section

NA No data available

SCN Saddle cloth number
DNF Did not finish
DNT Did not track



Page 17/17