

### Race 1: DUBIOUS FIRST YEARLINGS IN 2023 QTIS Two-Year-Old Handicap - 1110m

22 October 2022 - 11:39



Track Rating: Heavy 8, Weather: Raining, Rail Position: +3m Entire Course

| Section<br>Field T |     | 3                |         |                     |                    | Overall<br>1:05.80<br>(0:08.57) | 1000m<br>0:57.23<br>(0:10.81) | 800m<br>0:46.42<br>(0:11.35) | 600m<br>0:35.07<br>(0:11.58) | 400m<br>0:23.49<br>(0:11.08) | 200m<br>0:12.41<br>(0:12.41) |         | Last 600m<br>0:35.07 |                           |
|--------------------|-----|------------------|---------|---------------------|--------------------|---------------------------------|-------------------------------|------------------------------|------------------------------|------------------------------|------------------------------|---------|----------------------|---------------------------|
| Rank               | TAB | B Horse/Jockey   | Barrier | Top Speed<br>[km/h] | Fastest<br>Section |                                 |                               |                              |                              |                              |                              | Margin  |                      | Distance<br>Travelled [m] |
| 1                  | 2   | MISS COOTA       | 3       | 68.0                | 0:08.57            | 1:05.80 [1]                     | 0:57.23 [1]                   | 0:46.42 [1]                  | 0:35.07 [1]                  | 0:23.49 [1]                  | 0:12.41 [1]                  | 1:05.80 | 0:35.07              |                           |
|                    |     | Justin Huxtable  |         | 1000m               | Overall            | (0:08.57)                       | (0:10.81)                     | (0:11.35)                    | (0:11.58)                    | (0:11.08)                    | (0:12.41)                    |         |                      |                           |
| 2                  | 10  | KEYBOARD         | 2       | 67.4                | 0:08.61            | 1:06.68 [2]                     | 0:58.07 [3]                   | 0:47.03 [4]                  | 0:35.59 [2]                  | 0:23.96 [2]                  | 0:12.77 [2]                  | 5.2L    | 0:35.59              | -1                        |
|                    |     | Samantha Collett |         | 400m                | Overall            | (0:08.61)                       | (0:11.04)                     | (0:11.44)                    | (0:11.63)                    | (0:11.19)                    | (0:12.77)                    |         |                      |                           |
| 3                  | 3   | BOOMSTER         | 12      | 67.5                | 0:08.85            | 1:07.30 [3]                     | 0:58.45 [7]                   | 0:47.21 [7]                  | 0:35.61 [7]                  | 0:23.94 [5]                  | 0:12.51 [4]                  | 8.84L   | 0:35.61              | +6                        |
|                    |     | Taylor Marshall  |         | 1000m               | Overall            | (0:08.85)                       | (0:11.24)                     | (0:11.60)                    | (0:11.67)                    | (0:11.43)                    | (0:12.51)                    |         |                      |                           |
| 4                  | 9   | MISHANI TYCOON   | 4       | 66.2                | 0:08.71            | 1:07.52 [4]                     | 0:58.81 [5]                   | 0:47.57 [5]                  | 0:35.87 [5]                  | 0:24.12 [6]                  | 0:12.57 [5]                  | 10.12L  | 0:35.87              | +0                        |
|                    |     | Mark Du Plessis  |         | 1000m               | Overall            | (0:08.71)                       | (0:11.24)                     | (0:11.70)                    | (0:11.75)                    | (0:11.55)                    | (0:12.57)                    |         |                      |                           |
| 5                  | 12  | MISHANI TWILIGHT | 11      | 65.3                | 0:08.97            | 1:07.74 [5]                     | 0:58.77 [8]                   | 0:47.43 [9]                  | 0:36.01 [8]                  | 0:24.23 [7]                  | 0:12.60 [7]                  | 11.45L  | 0:36.01              | +2                        |
|                    |     | Luke Tarrant     |         | 800m                | Overall            | (0:08.97)                       | (0:11.34)                     | (0:11.42)                    | (0:11.78)                    | (0:11.63)                    | (0:12.60)                    |         |                      |                           |
| 6                  | 1   | MISHANI CRUISE   | 10      | 67.9                | 0:08.60            | 1:08.06 [6]                     | 0:59.46 [2]                   | 0:48.43 [2]                  | 0:36.65 [4]                  | 0:25.03 [3]                  | 0:13.36 [3]                  | 13.33L  | 0:36.65              | -2                        |
|                    |     | James Orman      |         | 1000m               | Overall            | (0:08.60)                       | (0:11.03)                     | (0:11.78)                    | (0:11.62)                    | (0:11.67)                    | (0:13.36)                    |         |                      |                           |
| 7                  | 11  | MISHANI STAR     | 1       | 65.4                | 0:08.80            | 1:08.13 [7]                     | 0:59.33 [6]                   | 0:48.06 [6]                  | 0:36.46 [6]                  | 0:24.58 [8]                  | 0:12.81 [8]                  | 13.75L  | 0:36.46              | -5                        |
|                    |     | Jasmine Cornish  |         | 1000m               | Overall            | (0:08.80)                       | (0:11.27)                     | (0:11.60)                    | (0:11.88)                    | (0:11.77)                    | (0:12.81)                    |         |                      |                           |
| 8                  | 7   | HEROIC EAGLE     | 8       | 67.7                | 0:08.65            | 1:08.68 [8]                     | 1:00.03 [4]                   | 0:49.05 [3]                  | 0:37.45 [3]                  | 0:25.65 [4]                  | 0:13.56 [6]                  | 16.95L  | 0:37.45              | -3                        |
|                    |     | Corey Bayliss    |         | 1000m               | Overall            | (0:08.65)                       | (0:10.98)                     | (0:11.60)                    | (0:11.80)                    | (0:12.09)                    | (0:13.56)                    |         |                      |                           |
| 9                  | 5   | FINAL APPEAL     | 5       | 65.9                | 0:08.98            | 1:09.24 [9]                     | 1:00.26 [9]                   | 0:49.05 [8]                  | 0:37.40 [9]                  | 0:25.42 [9]                  | 0:13.30 [9]                  | 20.23L  | 0:37.40              | +1                        |
|                    |     | Boris Thornton   |         | 1000m               | Overall            | (0:08.98)                       | (0:11.21)                     | (0:11.65)                    | (0:11.98)                    | (0:12.12)                    | (0:13.30)                    |         |                      |                           |

Scratched: Chrysaor (#4), Flying Trapeze (#6), Magic Of Millo (#8)

Report Created: Sat 22 October 2022 17:40 GMT+1 (Note: Timing is based on position data)

[] Ranking at each section and finish .:-..- No data available at this section

NA No data available





## Race 2: MOUNT FRANKLIN QTIS Three-Year-Old Fillies Handicap. Weights raised 4.5kg - 1200m 22 October 2022 - 12:13



Track Rating: Heavy 8, Weather: Raining, Rail Position: +3m Entire Course

| Sectio<br>Field 1 |     |                    |         |                     |                    | Overall<br>1:10.75<br>(0:13.57) | 1000m<br>0:57.18<br>(0:10.84) | 800m<br>0:46.34<br>(0:11.62) | 600m<br>0:34.72<br>(0:11.73) | 400m<br>0:22.99<br>(0:11.34) | 200m<br>0:11.65<br>(0:11.65) |         | Last 600m<br>0:34.72 |                           |
|-------------------|-----|--------------------|---------|---------------------|--------------------|---------------------------------|-------------------------------|------------------------------|------------------------------|------------------------------|------------------------------|---------|----------------------|---------------------------|
| Rank              | TAB | Horse/Jockey       | Barrier | Top Speed<br>[km/h] | Fastest<br>Section |                                 |                               |                              |                              |                              |                              | Margin  |                      | Distance<br>Travelled [m] |
| 1                 | 3   | EN POINTE          | 2       | 68.3                | 0:10.85            | 1:10.75 [1]                     | 0:57.18 [1]                   | 0:46.33 [2]                  | 0:34.72 [1]                  | 0:22.89 [2]                  | 0:11.65 [1]                  | 1:10.75 | 0:34.72              |                           |
|                   |     | Jasmine Cornish    |         | Overall             | 1000m              | (0:13.57)                       | (0:10.85)                     | (0:11.61)                    | (0:11.83)                    | (0:11.24)                    | (0:11.65)                    |         |                      |                           |
| 2                 | 6   | CLAIRVUE MOLLY     | 1       | 67.2                | 0:11.01            | 1:10.79 [2]                     | 0:56.93 [6]                   | 0:45.92 [6]                  | 0:34.38 [5]                  | 0:22.69 [5]                  | 0:11.46 [3]                  | 0.27L   | 0:34.38              | -2                        |
|                   |     | Angela Jones       |         | 1000m               | 1000m              | (0:13.86)                       | (0:11.01)                     | (0:11.54)                    | (0:11.69)                    | (0:11.23)                    | (0:11.46)                    |         |                      |                           |
| 3                 | 8   | RAPID OUTLAW       | 4       | 67.5                | 0:11.07            | 1:10.92 [3]                     | 0:56.99 [7]                   | 0:45.90 [7]                  | 0:34.35 [7]                  | 0:22.57 [7]                  | 0:11.50 [5]                  | 1L      | 0:34.35              | +2                        |
|                   |     | Luke Tarrant       |         | 400m                | 400m               | (0:13.93)                       | (0:11.09)                     | (0:11.55)                    | (0:11.78)                    | (0:11.07)                    | (0:11.50)                    |         |                      |                           |
| 4                 | 4   | ATHENA NYX         | 9       | 70.8                | 0:10.70            | 1:11.51 [4]                     | 0:57.80 [4]                   | 0:47.10 [1]                  | 0:35.47 [2]                  | 0:23.75 [1]                  | 0:12.27 [2]                  | 4.48L   | 0:35.47              | +3                        |
|                   |     | Michael Cahill     |         | 1000m               | 1000m              | (0:13.71)                       | (0:10.70)                     | (0:11.63)                    | (0:11.72)                    | (0:11.48)                    | (0:12.27)                    |         |                      |                           |
| 5                 | 2   | EVEN NOW           | 8       | 68.3                | 0:11.04            | 1:11.89 [5]                     | 0:58.27 [2]                   | 0:47.23 [4]                  | 0:35.72 [3]                  | 0:23.97 [3]                  | 0:12.49 [4]                  | 6.73L   | 0:35.72              | -1                        |
|                   |     | Mark Du Plessis    |         | Overall             | 1000m              | (0:13.62)                       | (0:11.04)                     | (0:11.51)                    | (0:11.75)                    | (0:11.48)                    | (0:12.49)                    |         |                      |                           |
| 6                 | 7   | LADY FALVELON      | 6       | 67.0                | 0:11.07            | 1:12.10 [6]                     | 0:58.42 [3]                   | 0:47.35 [5]                  | 0:35.59 [6]                  | 0:23.82 [6]                  | 0:12.29 [7]                  | 7.98L   | 0:35.59              | +4                        |
|                   |     | Jim Byrne          |         | Overall             | 1000m              | (0:13.68)                       | (0:11.07)                     | (0:11.76)                    | (0:11.77)                    | (0:11.53)                    | (0:12.29)                    |         |                      |                           |
| 7                 | 5   | DIAMOND CITY       | 7       | 68.4                | 0:10.87            | 1:12.21 [7]                     | 0:58.44 [5]                   | 0:47.57 [3]                  | 0:36.02 [4]                  | 0:24.12 [4]                  | 0:12.56 [6]                  | 8.61L   | 0:36.02              | +4                        |
|                   |     | Stephanie Thornton |         | Overall             | 1000m              | (0:13.77)                       | (0:10.87)                     | (0:11.55)                    | (0:11.90)                    | (0:11.56)                    | (0:12.56)                    |         |                      |                           |

Scratched: Chinny Boom (#1), Bochkareva (#9)

Report Created: Sat 22 October 2022 17:40 GMT+1 (Note: Timing is based on position data)

[] Ranking at each section and finish .:-..- No data available at this section

NA

No data available at this section No data available





### Race 3: GALLOPERS SPORTS CLUB QTIS Three-Year-Old Colts & Geldings Handicap - 1200m

22 October 2022 - 12:48



Track Rating: Heavy 8, Weather: Raining, Rail Position: +3m Entire Course

| Section Field |     | 5                |         |                     |                    | Overall<br>1:11.00<br>(0:13.60) | 1000m<br>0:57.40<br>(0:10.92) | 800m<br>0:46.48<br>(0:11.70) | 600m<br>0:34.78<br>(0:11.53) | 400m<br>0:23.25<br>(0:11.13) | 200m<br>0:12.12<br>(0:12.12) |         | Last 600m<br>0:34.78 |                           |
|---------------|-----|------------------|---------|---------------------|--------------------|---------------------------------|-------------------------------|------------------------------|------------------------------|------------------------------|------------------------------|---------|----------------------|---------------------------|
| Rank          | TAB | B Horse/Jockey   | Barrier | Top Speed<br>[km/h] | Fastest<br>Section |                                 |                               |                              |                              |                              |                              | Margin  |                      | Distance<br>Travelled [m] |
| 1             | 7   | DEER TRAIL       | 2       | 67.0                | 0:10.91            | 1:11.00 [1]                     | 0:57.04 [5]                   | 0:45.71 [5]                  | 0:33.90 [6]                  | 0:22.39 [5]                  | 0:11.48 [5]                  | 1:11.00 | 0:33.90              |                           |
|               |     | Angela Jones     |         | 1000m               | 400m               | (0:13.96)                       | (0:11.33)                     | (0:11.81)                    | (0:11.51)                    | (0:10.91)                    | (0:11.48)                    |         |                      |                           |
| 2             | 9   | COUNT DA BEANS   | 7       | 67.6                | 0:10.97            | 1:11.05 [2]                     | 0:57.34 [3]                   | 0:46.27 [2]                  | 0:34.53 [2]                  | 0:23.14 [2]                  | 0:12.17 [1]                  | 0.3L    | 0:34.53              | +6                        |
|               |     | Ben Thompson     |         | 1000m               | 400m               | (0:13.71)                       | (0:11.07)                     | (0:11.74)                    | (0:11.39)                    | (0:10.97)                    | (0:12.17)                    |         |                      |                           |
| 3             | 2   | NORTHERN EXPRESS | 5       | 66.5                | 0:11.01            | 1:11.33 [3]                     | 0:57.43 [4]                   | 0:46.23 [4]                  | 0:34.51 [4]                  | 0:23.05 [3]                  | 0:12.04 [3]                  | 1.99L   | 0:34.51              | +4                        |
|               |     | Jaden Lloyd      |         | 1000m               | 400m               | (0:13.90)                       | (0:11.20)                     | (0:11.72)                    | (0:11.46)                    | (0:11.01)                    | (0:12.04)                    |         |                      |                           |
| 4             | 6   | STILL READY      | 3       | 67.0                | 0:11.02            | 1:11.87 [4]                     | 0:58.19 [2]                   | 0:46.85 [3]                  | 0:35.09 [3]                  | 0:23.50 [4]                  | 0:12.48 [4]                  | 5.13L   | 0:35.09              | +1                        |
|               |     | Jasmine Cornish  |         | 400m                | 400m               | (0:13.68)                       | (0:11.34)                     | (0:11.76)                    | (0:11.59)                    | (0:11.02)                    | (0:12.48)                    |         |                      |                           |
| 5             | 1   | JEMELDI          | 6       | 67.5                | 0:10.92            | 1:12.05 [5]                     | 0:58.45 [1]                   | 0:47.53 [1]                  | 0:35.83 [1]                  | 0:24.30 [1]                  | 0:12.90 [2]                  | 6.22L   | 0:35.83              | +1                        |
|               |     | Luke Tarrant     |         | 1000m               | 1000m              | (0:13.60)                       | (0:10.92)                     | (0:11.70)                    | (0:11.53)                    | (0:11.40)                    | (0:12.90)                    |         |                      |                           |
| 6             | 4   | HOLY TROJAN      | 4       | 66.8                | 0:11.25            | 1:12.51 [6]                     | 0:58.37 [6]                   | 0:47.12 [6]                  | 0:35.49 [5]                  | 0:23.87 [6]                  | 0:12.43 [6]                  | 8.89L   | 0:35.49              | +5                        |
|               |     | Samantha Collett |         | 1000m               | 1000m              | (0:14.14)                       | (0:11.25)                     | (0:11.63)                    | (0:11.62)                    | (0:11.44)                    | (0:12.43)                    |         |                      |                           |

Scratched: Fiery Ring (#3), Lubrication (#5), Larrikin Rogue (#8), Rebel News (#10)

Report Created: Sat 22 October 2022 17:40 GMT+1 (Note: Timing is based on position data)

[] Ranking at each section and finish :--.- No data available at this section

No data available

NA





#### Race 4: DERBY RACEDAY @ EAGLE FARM 29 OCTOBER Fillies & Mares Class 6 Plate - 1200m

22 October 2022 - 13:23



Track Rating: Heavy 8, Weather: Raining, Rail Position: +3m Entire Course

| Section Field |     | 5                |         |                     |                    | Overall<br>1:10.78<br>(0:13.36) | 1000m<br>0:57.42<br>(0:10.92) | 800m<br>0:46.50<br>(0:11.52) | 600m<br>0:34.98<br>(0:11.52) | 400m<br>0:23.46<br>(0:11.33) | 200m<br>0:12.13<br>(0:12.13) |         | Last 600m<br>0:34.98 |                           |
|---------------|-----|------------------|---------|---------------------|--------------------|---------------------------------|-------------------------------|------------------------------|------------------------------|------------------------------|------------------------------|---------|----------------------|---------------------------|
| Rank          | TAB | B Horse/Jockey   | Barrier | Top Speed<br>[km/h] | Fastest<br>Section |                                 |                               |                              |                              |                              |                              | Margin  |                      | Distance<br>Travelled [m] |
| 1             | 6   | EXTREMIST        | 6       | 67.7                | 0:11.10            | 1:10.78 [1]                     | 0:57.32 [3]                   | 0:46.22 [4]                  | 0:34.53 [5]                  | 0:23.10 [5]                  | 0:11.86 [4]                  | 1:10.78 | 0:34.53              |                           |
|               |     | Angela Jones     |         | Overall             | 1000m              | (0:13.46)                       | (0:11.10)                     | (0:11.69)                    | (0:11.43)                    | (0:11.24)                    | (0:11.86)                    |         |                      |                           |
| 2             | 7   | SELF INDULGENT   | 11      | 67.1                | 0:10.99            | 1:10.85 [2]                     | 0:57.47 [2]                   | 0:46.48 [2]                  | 0:35.01 [3]                  | 0:23.46 [3]                  | 0:12.20 [1]                  | 0.43L   | 0:35.01              | +0                        |
|               |     | Ryan Maloney     |         | Overall             | 1000m              | (0:13.38)                       | (0:10.99)                     | (0:11.47)                    | (0:11.55)                    | (0:11.26)                    | (0:12.20)                    |         |                      |                           |
| 3             | 1   | DARING BELLE     | 12      | 68.4                | 0:10.93            | 1:11.04 [3]                     | 0:57.17 [6]                   | 0:46.24 [6]                  | 0:34.76 [6]                  | 0:23.30 [6]                  | 0:12.10 [5]                  | 1.55L   | 0:34.76              | +1                        |
|               |     | Wendy Peel       |         | 1000m               | 1000m              | (0:13.87)                       | (0:10.93)                     | (0:11.48)                    | (0:11.46)                    | (0:11.20)                    | (0:12.10)                    |         |                      |                           |
| 4             | 9   | ENTERPRISE POMME | 8       | 67.6                | 0:10.98            | 1:11.12 [4]                     | 0:57.65 [4]                   | 0:46.67 [3]                  | 0:35.32 [1]                  | 0:23.78 [2]                  | 0:12.43 [2]                  | 2.04L   | 0:35.32              | +6                        |
|               |     | Jaden Lloyd      |         | Overall             | 1000m              | (0:13.47)                       | (0:10.98)                     | (0:11.35)                    | (0:11.54)                    | (0:11.35)                    | (0:12.43)                    |         |                      |                           |
| 5             | 4   | SIESTA KEY       | 4       | 68.5                | 0:10.92            | 1:11.45 [5]                     | 0:58.09 [1]                   | 0:47.17 [1]                  | 0:35.63 [2]                  | 0:24.13 [1]                  | 0:12.66 [3]                  | 3.97L   | 0:35.63              | -3                        |
|               |     | Jasmine Cornish  |         | Overall             | 1000m              | (0:13.36)                       | (0:10.92)                     | (0:11.54)                    | (0:11.50)                    | (0:11.47)                    | (0:12.66)                    |         |                      |                           |
| 6             | 11  | MY ODDETTE       | 2       | 67.2                | 0:11.01            | 1:11.55 [6]                     | 0:57.98 [5]                   | 0:46.97 [5]                  | 0:35.43 [4]                  | 0:23.95 [4]                  | 0:12.55 [6]                  | 4.53L   | 0:35.43              | -4                        |
|               |     | Adin Thompson    |         | 1000m               | 1000m              | (0:13.57)                       | (0:11.01)                     | (0:11.54)                    | (0:11.48)                    | (0:11.40)                    | (0:12.55)                    |         |                      |                           |

Scratched: Eyewitness (#3), Explosive Quality (#2), Embeller (#5), Dream Entity (#8), Hakkai Maru (#10), Noble Beauty (#12)

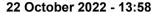
Report Created: Sat 22 October 2022 17:40 GMT+1 (Note: Timing is based on position data)

[] Ranking at each section and finish No data available at this section





#### Race 5: LYNDON KEANE MEDIA No Metro Wins Handicap - 1050m





Track Rating: Heavy 8, Weather: Raining, Rail Position: +3m Entire Course

| Section Field |     |                                 |         |                      |                           | Overall<br>1:01.80<br>(0:05.09) | 1000m<br>0:56.71<br>(0:11.03) | 800m<br>0:45.68<br>(0:10.88) | 600m<br>0:34.80<br>(0:11.13) | 400m<br>0:23.67<br>(0:11.46) | 200m<br>0:12.21<br>(0:12.21)    |         | Last 600m<br>0:34.80 |                           |
|---------------|-----|---------------------------------|---------|----------------------|---------------------------|---------------------------------|-------------------------------|------------------------------|------------------------------|------------------------------|---------------------------------|---------|----------------------|---------------------------|
| Rank          | TAB | Horse/Jockey                    | Barrier | Top Speed<br>[km/h]  | Fastest<br>Section        |                                 |                               |                              |                              |                              |                                 | Margin  |                      | Distance<br>Travelled [m] |
| 1             | 9   | FIVE OXFORD Taylor Marshall     | 3       | <b>67.7</b><br>800m  | <b>0:05.21</b><br>Overall | <b>1:01.80 [1]</b> (0:05.21)    | <b>0:56.59 [3]</b> (0:11.22)  | <b>0:45.37 [7]</b> (0:10.90) | <b>0:34.47 [6]</b> (0:11.09) | <b>0:23.38 [5]</b> (0:11.38) | <b>0:12.00 [5]</b><br>(0:12.00) | 1:01.80 | 0:34.47              |                           |
| 2             | 1   | MORT DOYLE James Orman          | 8       | <b>67.6</b><br>1000m | <b>0:05.28</b><br>Overall | <b>1:01.84 [2]</b> (0:05.28)    | <b>0:56.56 [4]</b> (0:10.97)  | <b>0:45.59 [2]</b> (0:10.95) | <b>0:34.64 [2]</b> (0:11.21) | <b>0:23.43 [2]</b> (0:11.18) | <b>0:12.25 [1]</b> (0:12.25)    | 0.25L   | 0:34.64              | -1                        |
| 3             | 10  | COSSIE Stephanie Thornton       | 15      | <b>71.3</b> 1000m    | 0:05.58<br>Overall        | <b>1:01.84 [3]</b> (0:05.58)    | <b>0:56.26 [8]</b> (0:10.76)  | <b>0:45.50 [5]</b> (0:10.79) | <b>0:34.71 [3]</b> (0:11.11) | <b>0:23.60 [3]</b> (0:11.42) | <b>0:12.18 [2]</b> (0:12.18)    | 0.26L   | 0:34.71              | -1                        |
| 4             | 8   | FETCH<br>Ben Thompson           | 9       | <b>68.3</b><br>800m  | 0:05.13<br>Overall        | <b>1:01.94 [4]</b> (0:05.13)    | <b>0:56.81 [2]</b> (0:11.21)  | <b>0:45.60 [4]</b> (0:10.97) | <b>0:34.63 [5]</b> (0:11.18) | <b>0:23.45 [6]</b> (0:11.31) | <b>0:12.14 [6]</b> (0:12.14)    | 0.82L   | 0:34.63              | +4                        |
| 5             | 15  | BAY OF DRAGONS  Jasmine Cornish | 2       | <b>67.3</b> 1000m    | 0:05.23<br>Overall        | <b>1:01.95 [5]</b> (0:05.23)    | <b>0:56.72 [5]</b> (0:10.89)  | <b>0:45.83 [1]</b> (0:10.88) | <b>0:34.95 [1]</b> (0:11.13) | <b>0:23.82 [1]</b> (0:11.51) | <b>0:12.31 [3]</b> (0:12.31)    | 0.9L    | 0:34.95              | -4                        |
| 6             | 2   | <b>LA AMIGO</b><br>Ryan Maloney | 1       | <b>67.8</b><br>1000m | 0:05.09<br>Overall        | <b>1:01.97 [6]</b><br>(0:05.09) | <b>0:56.88 [1]</b> (0:11.10)  | <b>0:45.78 [3]</b> (0:11.01) | <b>0:34.77 [4]</b> (0:11.06) | <b>0:23.71 [4]</b> (0:11.38) | <b>0:12.33 [4]</b> (0:12.33)    | 0.99L   | 0:34.77              | +3                        |
| 7             | 11  | POETIC CHOICE Adin Thompson     | 14      | <b>67.3</b><br>800m  | 0:05.22<br>Overall        | <b>1:02.19 [7]</b> (0:05.22)    | <b>0:56.97 [6]</b> (0:11.40)  | <b>0:45.57 [8]</b> (0:10.94) | <b>0:34.63 [8]</b> (0:11.11) | <b>0:23.52 [8]</b> (0:11.32) | <b>0:12.20 [7]</b> (0:12.20)    | 2.32L   | 0:34.63              | +1                        |
| 8             | 14  | STRATEGIC POSITION Angela Jones | 6       | <b>68.9</b><br>800m  | <b>0:05.33</b><br>Overall | <b>1:03.14 [8]</b> (0:05.33)    | <b>0:57.81 [7]</b> (0:11.07)  | <b>0:46.74 [6]</b> (0:11.14) | <b>0:35.60 [7]</b> (0:11.15) | <b>0:24.45 [7]</b> (0:11.59) | <b>0:12.86 [8]</b> (0:12.86)    | 7.87L   | 0:35.60              | +3                        |

Scratched: Dragon Miss (#3), Coat Of Arms (#6), Shinshinto (#12), Tru Blu Tango (#4), Minted (#5), Cold Hard Fact (#7), Valiant (#13), San Antonio (#16)

Report Created: Sat 22 October 2022 17:40 GMT+1 (Note: Timing is based on position data)

[] Ranking at each section and finish .:-..- No data available at this section

NA

No data available at this section. No data available





# Doomben QLD Professional Race 6: ROAD TO MAGIC MILLIONS ON SALE NOW Class 3 Plate - 1350m

BRISBANE RACING CLUB

22 October 2022 - 14:33

Track Rating: Soft 7, Weather: Raining, Rail Position: +3m Entire Course

| Section Field |     | 5                  |         |                     |                    | Overall<br>1:21.38<br>(0:10.99) | 1200m<br>1:10.39<br>(0:11.22) | 1000m<br>0:59.17<br>(0:11.62) | 800m<br>0:47.55<br>(0:11.99) | 600m<br>0:35.56<br>(0:11.67) | 400m<br>0:23.89<br>(0:11.61) | Last 600m<br>0:35.56 |                           |
|---------------|-----|--------------------|---------|---------------------|--------------------|---------------------------------|-------------------------------|-------------------------------|------------------------------|------------------------------|------------------------------|----------------------|---------------------------|
| Rank          | TAE | B Horse/Jockey     | Barrier | Top Speed<br>[km/h] | Fastest<br>Section |                                 |                               |                               |                              |                              |                              |                      | Distance<br>Travelled [m] |
| 1             | 12  | ZOUKINA            | 1       | 65.1                | 0:11.32            | 1:21.38 [1]                     | 1:09.91 [5]                   | 0:58.59 [6]                   | 0:46.89 [6]                  | 0:35.00 [7]                  | 0:23.61 [5]                  | 0:35.00              |                           |
|               |     | Les Tilley         |         | 400m                | 1200m              | (0:11.47)                       | (0:11.32)                     | (0:11.70)                     | (0:11.89)                    | (0:11.39)                    | (0:11.33)                    |                      |                           |
| 2             | 8   | BATTLETON          | 9       | 66.0                | 0:11.17            | 1:21.71 [2]                     | 1:10.17 [6]                   | 0:59.00 [5]                   | 0:47.33 [5]                  | 0:35.63 [3]                  | 0:24.04 [2]                  | 0:35.63              | +9                        |
|               |     | Michael Cahill     |         | 1200m               | 1200m              | (0:11.54)                       | (0:11.17)                     | (0:11.67)                     | (0:11.70)                    | (0:11.59)                    | (0:11.48)                    |                      |                           |
| 3             | 4   | HATCHET            | 6       | 65.3                | 0:11.08            | 1:21.94 [3]                     | 1:10.86 [2]                   | 0:59.59 [2]                   | 0:47.87 [2]                  | 0:35.90 [2]                  | 0:24.04 [3]                  | 0:35.90              | +9                        |
|               |     | Angela Jones       |         | 1200m               | Overall            | (0:11.08)                       | (0:11.27)                     | (0:11.72)                     | (0:11.97)                    | (0:11.86)                    | (0:11.47)                    |                      |                           |
| 4             | 6   | STAR GAMBLE        | 14      | 66.8                | 0:11.13            | 1:22.09 [4]                     | 1:10.32 [8]                   | 0:59.19 [7]                   | 0:47.43 [8]                  | 0:35.77 [6]                  | 0:24.00 [7]                  | 0:35.77              | +4                        |
|               |     | James Orman        |         | 1200m               | 1200m              | (0:11.77)                       | (0:11.13)                     | (0:11.76)                     | (0:11.66)                    | (0:11.77)                    | (0:11.34)                    |                      |                           |
| 5             | 11  | A CALL FROM HEAVEN | 2       | 64.9                | 0:11.23            | 1:22.43 [5]                     | 1:11.19 [3]                   | 0:59.96 [4]                   | 0:48.26 [3]                  | 0:36.36 [4]                  | 0:24.70 [3]                  | 0:36.36              | -3                        |
|               |     | Ryan Maloney       |         | 1200m               | 1200m              | (0:11.24)                       | (0:11.23)                     | (0:11.70)                     | (0:11.90)                    | (0:11.66)                    | (0:11.59)                    |                      |                           |
| 6             | 9   | BOWRIDER           | 3       | 67.2                | 0:10.99            | 1:22.45 [6]                     | 1:11.46 [1]                   | 1:00.24 [1]                   | 0:48.62 [1]                  | 0:36.63 [1]                  | 0:24.96 [1]                  | 0:36.63              | +2                        |
|               |     | Larry Cassidy      |         | 1200m               | Overall            | (0:10.99)                       | (0:11.22)                     | (0:11.62)                     | (0:11.99)                    | (0:11.67)                    | (0:11.83)                    |                      |                           |
| 7             | 2   | BRAVE WARRIOR      | 10      | 66.3                | 0:11.31            | 1:22.66 [7]                     | 1:11.01 [7]                   | 0:59.70 [8]                   | 0:48.02 [7]                  | 0:36.16 [8]                  | 0:24.35 [8]                  | 0:36.16              | +3                        |
|               |     | Jaden Lloyd        |         | 1200m               | 1200m              | (0:11.65)                       | (0:11.31)                     | (0:11.68)                     | (0:11.86)                    | (0:11.81)                    | (0:11.64)                    |                      |                           |
| 8             | 5   | ROMAN HEIR         | 4       | 65.5                | 0:11.16            | 1:23.64 [8]                     | 1:12.37 [4]                   | 1:01.21 [3]                   | 0:49.45 [4]                  | 0:37.43 [5]                  | 0:25.53 [6]                  | 0:37.43              | +9                        |
|               |     | Jasmine Cornish    |         | 1200m               | 1200m              | (0:11.27)                       | (0:11.16)                     | (0:11.76)                     | (0:12.02)                    | (0:11.90)                    | (0:12.01)                    |                      |                           |

Scratched: Air Marshal (#1), Geo (#3), Akihiro (#7), Oakfield Storm (#10), Alburq (#13), Fleetwood Maca (#14)

Report Created: Sat 22 October 2022 17:40 GMT+1 (Note: Timing is based on position data)

[] Ranking at each section and finish .:-..- No data available at this section

NA

No data available at this see





# Doomben QLD Professional Race 6: ROAD TO MAGIC MILLIONS ON SALE NOW Class 3 Plate - 1350m



22 October 2022 - 14:33

Track Rating: Soft 7, Weather: Raining, Rail Position: +3m Entire Course

| Section Field |     |                    |         |                     |                    | 200m<br>0:12.28<br>(0:12.28) |         |  | Last 600m<br>0:35.56 |                           |
|---------------|-----|--------------------|---------|---------------------|--------------------|------------------------------|---------|--|----------------------|---------------------------|
| Rank          | TAB | Horse/Jockey       | Barrier | Top Speed<br>[km/h] | Fastest<br>Section |                              | Margin  |  |                      | Distance<br>Travelled [m] |
| 1             | 12  | ZOUKINA            | 1       | 65.1                | 0:11.32            | 0:12.28 [2]                  | 1:21.38 |  | 0:35.00              |                           |
|               |     | Les Tilley         |         | 400m                | 1200m              | (0:12.28)                    |         |  |                      |                           |
| 2             | 8   | BATTLETON          | 9       | 66.0                | 0:11.17            | 0:12.56 [1]                  | 1.93L   |  | 0:35.63              | +9                        |
|               |     | Michael Cahill     |         | 1200m               | 1200m              | (0:12.56)                    |         |  |                      |                           |
| 3             | 4   | HATCHET            | 6       | 65.3                | 0:11.08            | 0:12.57 [3]                  | 3.28L   |  | 0:35.90              | +9                        |
|               |     | Angela Jones       |         | 1200m               | Overall            | (0:12.57)                    |         |  |                      |                           |
| 4             | 6   | STAR GAMBLE        | 14      | 66.8                | 0:11.13            | 0:12.66 [6]                  | 4.16L   |  | 0:35.77              | +4                        |
|               |     | James Orman        |         | 1200m               | 1200m              | (0:12.66)                    |         |  |                      |                           |
| 5             | 11  | A CALL FROM HEAVEN | 2       | 64.9                | 0:11.23            | 0:13.11 [5]                  | 6.18L   |  | 0:36.36              | -3                        |
|               |     | Ryan Maloney       |         | 1200m               | 1200m              | (0:13.11)                    |         |  |                      |                           |
| 6             | 9   | BOWRIDER           | 3       | 67.2                | 0:10.99            | 0:13.13 [4]                  | 6.3L    |  | 0:36.63              | +2                        |
|               |     | Larry Cassidy      |         | 1200m               | Overall            | (0:13.13)                    |         |  |                      |                           |
| 7             | 2   | BRAVE WARRIOR      | 10      | 66.3                | 0:11.31            | 0:12.71 [7]                  | 7.54L   |  | 0:36.16              | +3                        |
|               |     | Jaden Lloyd        |         | 1200m               | 1200m              | (0:12.71)                    |         |  |                      |                           |
| 8             | 5   | ROMAN HEIR         | 4       | 65.5                | 0:11.16            | 0:13.52 [8]                  | 13.28L  |  | 0:37.43              | +9                        |
|               |     | Jasmine Cornish    |         | 1200m               | 1200m              | (0:13.52)                    |         |  |                      |                           |

Scratched: Air Marshal (#1), Geo (#3), Akihiro (#7), Oakfield Storm (#10), Alburq (#13), Fleetwood Maca (#14)

Report Created: Sat 22 October 2022 17:40 GMT+1 (Note: Timing is based on position data)

[] Ranking at each section and finish
:---- No data available at this section

NA

No data available at this section No data available





Race 7: XXXX BENCHMARK 72 Handicap - 2020m

22 October 2022 - 15:18



Track Rating: Soft 7, Weather: Raining, Rail Position: +3m Entire Course

| Sectio<br>Field 1 |     |                                  |         |                        |                         | Overall<br>2:07.02<br>(0:15.30) | 1800m<br>1:51.72<br>(0:11.53) | 1600m<br>1:40.19<br>(0:12.04) | 1400m<br>1:28.15<br>(0:12.64) | 1200m<br>1:15.51<br>(0:12.76) | 1000m<br>1:02.75<br>(0:13.07) | 800m<br>0:49.68<br>(0:12.92)  | Last 600m<br>0:36.76 |                           |
|-------------------|-----|----------------------------------|---------|------------------------|-------------------------|---------------------------------|-------------------------------|-------------------------------|-------------------------------|-------------------------------|-------------------------------|-------------------------------|----------------------|---------------------------|
| Rank              | TAB | Horse/Jockey                     | Barrier | Top Speed<br>[km/h]    | Fastest<br>Section      |                                 |                               |                               |                               |                               |                               |                               |                      | Distance<br>Travelled [m] |
| 1                 | 3   | APPLICATIONS Boris Thornton      | 7       | <b>64.1</b><br>1800m   | <b>0:11.53</b><br>1800m | <b>2:07.02 [1]</b> (0:15.30)    | <b>1:51.72 [1]</b> (0:11.53)  | <b>1:40.19 [1]</b> (0:12.04)  | <b>1:28.15 [1]</b> (0:12.64)  | <b>1:15.51 [1]</b> (0:12.76)  | <b>1:02.75 [1]</b> (0:13.07)  | <b>0:49.68 [1]</b> (0:12.92)  | 0:36.76              |                           |
| 2                 | 12  | <b>ADALISSA</b> Mark Du Plessis  | 14      | <b>64.5</b><br>Overall | <b>0:11.84</b><br>1800m | <b>2:07.59 [2]</b> (0:15.57)    | <b>1:52.02 [3]</b> (0:11.84)  | <b>1:40.18 [4]</b> (0:12.13)  | <b>1:28.05 [4]</b> (0:12.51)  | <b>1:15.54 [4]</b> (0:12.64)  | <b>1:02.90 [4]</b> (0:13.08)  | <b>0:49.82 [4]</b> (0:12.97)  | 0:36.85              | +3                        |
| 3                 | 1   | TAPPY'S ONE Angela Jones         | 6       | <b>65.3</b> 1800m      | <b>0:11.64</b><br>1800m | <b>2:07.66 [3]</b> (0:15.49)    | <b>1:52.17 [2]</b> (0:11.64)  | <b>1:40.53 [3]</b> (0:12.11)  | <b>1:28.42 [3]</b> (0:12.60)  | <b>1:15.82 [3]</b> (0:12.76)  | <b>1:03.06 [3]</b> (0:13.07)  | <b>0:49.99 [3]</b> (0:12.91)  | 0:37.08              | +4                        |
| 4                 | 14  | REFLECTING IMAGE Jasmine Cornish | 20      | <b>63.1</b><br>1800m   | <b>0:11.90</b><br>400m  | <b>2:08.00 [4]</b> (0:16.36)    | <b>1:51.64 [11]</b> (0:11.96) | <b>1:39.68 [11]</b> (0:12.42) | <b>1:27.26 [11]</b> (0:12.44) | <b>1:14.82 [11]</b> (0:12.76) | <b>1:02.06 [11]</b> (0:12.82) | <b>0:49.24 [11]</b> (0:12.57) | 0:36.67              | +6                        |
| 5                 | 15  | SPURIOUS                         | 5       | 63.0                   | 0:11.97                 | 2:08.57 [5]                     | 1:52.74 [6]                   | 1:40.77 [7]                   | 1:28.54 [8]                   | 1:15.95 [8]                   | 1:03.20 [8]                   | 0:50.39 [8]                   | 0:37.64              | +12                       |
|                   |     | Wendy Peel                       |         | Overall                | 1800m                   | (0:15.83)                       | (0:11.97)                     | (0:12.23)                     | (0:12.59)                     | (0:12.75)                     | (0:12.81)                     | (0:12.75)                     |                      |                           |
| 6                 | 2   | STUBAI                           | 4       | 62.9                   | 0:11.75                 | 2:08.59 [6]                     | 1:52.75 [7]                   | 1:41.00 [5]                   | 1:28.85 [5]                   | 1:16.40 [5]                   | 1:03.63 [5]                   | 0:50.58 [6]                   | 0:37.76              | -5                        |
|                   |     | Ryan Maloney                     |         | 1800m                  | 1800m                   | (0:15.84)                       | (0:11.75)                     | (0:12.15)                     | (0:12.45)                     | (0:12.77)                     | (0:13.05)                     | (0:12.82)                     |                      |                           |
| 7                 | 17  | BLAZEN BOOTS                     | 12      | 61.8                   | 0:12.11                 | 2:08.61 [7]                     | 1:52.64 [8]                   | 1:40.53 [10]                  | 1:28.26 [10]                  | 1:15.64 [10]                  | 1:02.92 [10]                  | 0:50.23 [10]                  | 0:37.64              | +7                        |
|                   |     | Larry Cassidy                    |         | 1800m                  | 1800m                   | (0:15.97)                       | (0:12.11)                     | (0:12.27)                     | (0:12.62)                     | (0:12.72)                     | (0:12.69)                     | (0:12.59)                     |                      |                           |
| 8                 | 5   | DARING MAN                       | 11      | 64.1                   | 0:11.62                 | 2:08.65 [8]                     | 1:52.45 [10]                  | 1:40.83 [8]                   | 1:28.68 [7]                   | 1:16.23 [6]                   | 1:03.54 [7]                   | 0:50.54 [7]                   | 0:37.80              | -3                        |
|                   |     | Brodie Loy                       |         | 1800m                  | 1800m                   | (0:16.20)                       | (0:11.62)                     | (0:12.15)                     | (0:12.45)                     | (0:12.69)                     | (0:13.00)                     | (0:12.74)                     |                      |                           |
| 9                 | 4   | CHOCOLATIER                      | 8       | 62.7                   | 0:11.91                 | 2:08.91 [9]                     | 1:52.83 [9]                   | 1:40.92 [9]                   | 1:28.57 [9]                   | 1:16.01 [9]                   | 1:03.41 [9]                   | 0:50.50 [9]                   | 0:37.79              | +5                        |
|                   |     | Stephanie Thornton               |         | Overall                | 1800m                   | (0:16.08)                       | (0:11.91)                     | (0:12.35)                     | (0:12.56)                     | (0:12.60)                     | (0:12.91)                     | (0:12.71)                     |                      |                           |
| 10                | 10  | <b>POPULIST</b> Tiffani Brooker  | 13      | <b>61.3</b><br>Overall | <b>0:12.13</b><br>1400m | <b>2:09.03 [10]</b> (0:16.47)   | <b>1:52.56 [13]</b> (0:12.25) | <b>1:40.31 [14]</b> (0:12.40) | <b>1:27.91 [14]</b> (0:12.13) | <b>1:15.78 [12]</b> (0:12.88) | <b>1:02.90 [13]</b> (0:12.77) | <b>0:50.13 [14]</b> (0:12.57) | 0:37.56              | +13                       |

Scratched: Fighting Commando (#6), Flying Witness (#16), Shopping Wise (#20), Delayed Launch (#22), Chapelis (#19), Call Me Legend (#8), Sacramento Joe (#11), Luvyouanytime (#9)

Report Created: Sat 22 October 2022 17:40 GMT+1 (Note: Timing is based on position data)

[] Ranking at each section and finish .:-..- No data available at this section

NA No data available

SCN Saddle cloth number

DNF Did not finishDNT Did not track



Page 8/22

#### Track Rating: Soft 7, Weather: Raining, Rail Position: +3m Entire Course

| Section     | Overall   | 1800m     | 1600m     | 1400m     | 1200m     | 1000m     | 800m      | Last 600m |
|-------------|-----------|-----------|-----------|-----------|-----------|-----------|-----------|-----------|
| Field Times | 2:07.02   | 1:51.72   | 1:40.19   | 1:28.15   | 1:15.51   | 1:02.75   | 0:49.68   | 0:36.76   |
|             | (0:15.30) | (0:11.53) | (0:12.04) | (0.12.64) | (0:12.76) | (0.13.07) | (0.12.92) |           |

Report Created: Sat 22 October 2022 17:40 GMT+1 (Note: Timing is based on position data)

[] Ranking at each section and finish .:-..- No data available at this section





Race 7: XXXX BENCHMARK 72 Handicap - 2020m

22 October 2022 - 15:18



Track Rating: Soft 7, Weather: Raining, Rail Position: +3m Entire Course

| Section Field |     |                                   |         |                      |                         | Overall<br>2:07.02<br>(0:15.30) | 1800m<br>1:51.72<br>(0:11.53) | 1600m<br>1:40.19<br>(0:12.04) | 1400m<br>1:28.15<br>(0:12.64) | 1200m<br>1:15.51<br>(0:12.76) | 1000m<br>1:02.75<br>(0:13.07) | 800m<br>0:49.68<br>(0:12.92)  | Last 600m<br>0:36.76 |                           |
|---------------|-----|-----------------------------------|---------|----------------------|-------------------------|---------------------------------|-------------------------------|-------------------------------|-------------------------------|-------------------------------|-------------------------------|-------------------------------|----------------------|---------------------------|
| Rank          | TAB | Horse/Jockey                      | Barrier | Top Speed<br>[km/h]  | Fastest<br>Section      |                                 |                               |                               |                               |                               |                               |                               |                      | Distance<br>Travelled [m] |
| 11            | 7   | YANGARI<br>James Orman            | 16      | <b>65.5</b><br>1800m | <b>0:11.46</b><br>1800m | <b>2:09.07 [11]</b> (0:15.62)   | <b>1:53.45 [4]</b> (0:11.46)  | <b>1:41.99 [2]</b> (0:11.96)  | <b>1:30.03 [2]</b> (0:12.60)  | <b>1:17.43 [2]</b> (0:12.72)  | <b>1:04.71 [2]</b> (0:13.02)  | <b>0:51.69 [2]</b> (0:12.96)  | 0:38.73              | +5                        |
| 12            | 21  | MT MORT SHARK<br>Samantha Collett | 17      | <b>64.3</b><br>1800m | <b>0:11.83</b><br>1800m | <b>2:09.14 [12]</b> (0:15.78)   | <b>1:53.36 [5]</b> (0:11.83)  | <b>1:41.53 [6]</b> (0:12.19)  | <b>1:29.34 [6]</b> (0:12.63)  | <b>1:16.71 [7]</b> (0:12.53)  | <b>1:04.18 [6]</b> (0:12.96)  | <b>0:51.22 [5]</b> (0:12.91)  | 0:38.31              | +14                       |
| 13            | 13  | OUR SPIDER                        | 18      | 62.5                 | 0:12.09                 | 2:09.43 [13]                    | 1:52.91 [14]                  | 1:40.82 [13]                  | 1:28.36 [13]                  | 1:16.05 [14]                  | 1:03.24 [14]                  | 0:50.52 [13]                  | 0:37.95              | -1                        |
|               |     | Taylor Marshall                   |         | Overall              | 1800m                   | (0:16.52)                       | (0:12.09)                     | (0:12.46)                     | (0:12.31)                     | (0:12.81)                     | (0:12.72)                     | (0:12.57)                     |                      |                           |
| 14            | 18  | IN YOUR ELEMENT Adin Thompson     | 10      | <b>62.4</b><br>1800m | <b>0:12.03</b><br>1800m | <b>2:19.12 [14]</b> (0:16.44)   | <b>2:02.68 [12]</b> (0:12.03) | <b>1:50.65 [12]</b> (0:12.46) | <b>1:38.19 [12]</b> (0:12.30) | <b>1:25.89 [13]</b> (0:12.71) | <b>1:13.18 [12]</b> (0:12.75) | <b>1:00.43 [12]</b> (0:13.31) | 0:47.12              | -7                        |

Scratched: Fighting Commando (#6), Flying Witness (#16), Shopping Wise (#20), Delayed Launch (#22), Chapelis (#19), Call Me Legend (#8), Sacramento Joe (#11), Luvyouanytime (#9)

Report Created: Sat 22 October 2022 17:40 GMT+1 (Note: Timing is based on position data)

[] Ranking at each section and finish:---- No data available at this sectionNA No data available





Race 7: XXXX BENCHMARK 72 Handicap - 2020m

22 October 2022 - 15:18



Track Rating: Soft 7, Weather: Raining, Rail Position: +3m Entire Course

| Section Field |     |                                  |         |                        |                         | 600m<br>0:36.76<br>(0:12.28)  | 400m<br>0:24.48<br>(0:11.76)  | 200m<br>0:12.72<br>(0:12.72)  |         | Last 600m<br>0:36.76 |                           |
|---------------|-----|----------------------------------|---------|------------------------|-------------------------|-------------------------------|-------------------------------|-------------------------------|---------|----------------------|---------------------------|
| Rank          | TAB | Horse/Jockey                     | Barrier | Top Speed<br>[km/h]    | Fastest<br>Section      |                               |                               |                               | Margin  |                      | Distance<br>Travelled [m] |
| 1             | 3   | APPLICATIONS Boris Thornton      | 7       | <b>64.1</b><br>1800m   | <b>0:11.53</b><br>1800m | <b>0:36.76 [1]</b> (0:12.28)  | <b>0:24.48 [1]</b> (0:11.76)  | <b>0:12.72 [1]</b> (0:12.72)  | 2:07.02 | 0:36.76              |                           |
| 2             | 12  | ADALISSA<br>Mark Du Plessis      | 14      | <b>64.5</b><br>Overall | <b>0:11.84</b><br>1800m | <b>0:36.85 [5]</b> (0:12.39)  | <b>0:24.46 [5]</b> (0:12.08)  | <b>0:12.38 [3]</b> (0:12.38)  | 3.36L   | 0:36.85              | +3                        |
| 3             | 1   | TAPPY'S ONE Angela Jones         | 6       | <b>65.3</b> 1800m      | <b>0:11.64</b><br>1800m | <b>0:37.08 [3]</b> (0:12.47)  | <b>0:24.61 [2]</b> (0:12.07)  | <b>0:12.54 [2]</b> (0:12.54)  | 3.79L   | 0:37.08              | +4                        |
| 4             | 14  | REFLECTING IMAGE Jasmine Cornish | 20      | <b>63.1</b><br>1800m   | <b>0:11.90</b><br>400m  | <b>0:36.67 [11]</b> (0:12.41) | <b>0:24.26 [11]</b> (0:11.90) | <b>0:12.36 [4]</b> (0:12.36)  | 5.79L   | 0:36.67              | +6                        |
| 5             | 15  | SPURIOUS Wendy Peel              | 5       | 63.0<br>Overall        | <b>0:11.97</b><br>1800m | <b>0:37.64 [8]</b> (0:12.52)  | <b>0:25.12 [8]</b> (0:12.17)  | <b>0:12.95 [5]</b> (0:12.95)  | 9.15L   | 0:37.64              | +12                       |
| 6             | 2   | STUBAI<br>Ryan Maloney           | 4       | <b>62.9</b><br>1800m   | <b>0:11.75</b><br>1800m | <b>0:37.76 [4]</b> (0:12.45)  | <b>0:25.31 [4]</b> (0:12.40)  | <b>0:12.91 [6]</b> (0:12.91)  | 9.23L   | 0:37.76              | -5                        |
| 7             | 17  | BLAZEN BOOTS Larry Cassidy       | 12      | <b>61.8</b><br>1800m   | <b>0:12.11</b><br>1800m | <b>0:37.64 [10]</b> (0:12.55) | <b>0:25.09 [10]</b> (0:12.22) | <b>0:12.87 [10]</b> (0:12.87) | 9.38L   | 0:37.64              | +7                        |
| 8             | 5   | DARING MAN<br>Brodie Loy         | 11      | <b>64.1</b><br>1800m   | <b>0:11.62</b><br>1800m | <b>0:37.80 [7]</b> (0:12.46)  | <b>0:25.34 [6]</b> (0:12.34)  | <b>0:13.00 [7]</b> (0:13.00)  | 9.59L   | 0:37.80              | -3                        |
| 9             | 4   | CHOCOLATIER Stephanie Thornton   | 8       | <b>62.7</b><br>Overall | <b>0:11.91</b><br>1800m | <b>0:37.79 [9]</b> (0:12.46)  | <b>0:25.33 [9]</b> (0:12.30)  | <b>0:13.03 [9]</b> (0:13.03)  | 11.14L  | 0:37.79              | +5                        |
| 10            | 10  | •                                | 13      | <b>61.3</b><br>Overall | <b>0:12.13</b><br>1400m | <b>0:37.56 [13]</b> (0:12.59) | <b>0:24.97 [13]</b> (0:12.29) | <b>0:12.68 [13]</b> (0:12.68) | 11.85L  | 0:37.56              | +13                       |

Scratched: Fighting Commando (#6), Flying Witness (#16), Shopping Wise (#20), Delayed Launch (#22), Chapelis (#19), Call Me Legend (#8), Sacramento Joe (#11), Luvyouanytime (#9)

Report Created: Sat 22 October 2022 17:40 GMT+1 (Note: Timing is based on position data)

[] Ranking at each section and finish .:-..- No data available at this section

NA No data available



#### Track Rating: Soft 7, Weather: Raining, Rail Position: +3m Entire Course

| Section     | 600m      | 400m      | 200m      | Last 600m |
|-------------|-----------|-----------|-----------|-----------|
| Field Times | 0:36.76   | 0:24.48   | 0:12.72   | 0:36.76   |
|             | (0:12.28) | (0:11.76) | (0:12.72) |           |

Report Created: Sat 22 October 2022 17:40 GMT+1 (Note: Timing is based on position data)

Ranking at each section and finishNo data available at this section

No data available

NA





Race 7: XXXX BENCHMARK 72 Handicap - 2020m

22 October 2022 - 15:18



Track Rating: Soft 7, Weather: Raining, Rail Position: +3m Entire Course

| Section Field |     |                                |         |                      |                         | 600m<br>0:36.76<br>(0:12.28)  | 400m<br>0:24.48<br>(0:11.76)  | 200m<br>0:12.72<br>(0:12.72)  |        | Last 600m<br>0:36.76 |                           |
|---------------|-----|--------------------------------|---------|----------------------|-------------------------|-------------------------------|-------------------------------|-------------------------------|--------|----------------------|---------------------------|
| Rank          | TAB | Horse/Jockey                   | Barrier | Top Speed<br>[km/h]  | Fastest<br>Section      |                               |                               |                               | Margin |                      | Distance<br>Travelled [m] |
| 11            | 7   | YANGARI<br>James Orman         | 16      | <b>65.5</b><br>1800m | <b>0:11.46</b><br>1800m | <b>0:38.73 [2]</b> (0:12.67)  | <b>0:26.06 [3]</b> (0:12.57)  | <b>0:13.49 [8]</b> (0:13.49)  | 12.1L  | 0:38.73              | +5                        |
| 12            | 21  | MT MORT SHARK Samantha Collett | 17      | <b>64.3</b><br>1800m | <b>0:11.83</b><br>1800m | <b>0:38.31 [6]</b> (0:12.52)  | <b>0:25.79 [7]</b> (0:12.51)  | <b>0:13.28 [11]</b> (0:13.28) | 12.51L | 0:38.31              | +14                       |
| 13            | 13  | OUR SPIDER                     | 18      | 62.5                 | 0:12.09                 | 0:37.95 [12]                  | 0:25.62 [12]                  | 0:13.35 [12]                  | 14.22L | 0:37.95              | -1                        |
|               |     | Taylor Marshall                |         | Overall              | 1800m                   | (0:12.33)                     | (0:12.27)                     | (0:13.35)                     |        |                      |                           |
| 14            | 18  | IN YOUR ELEMENT Adin Thompson  | 10      | <b>62.4</b><br>1800m | <b>0:12.03</b><br>1800m | <b>0:47.12 [14]</b> (0:14.15) | <b>0:32.97 [14]</b> (0:15.36) | <b>0:17.61 [14]</b> (0:17.61) | 71.22L | 0:47.12              | -7                        |

Scratched: Fighting Commando (#6), Flying Witness (#16), Shopping Wise (#20), Delayed Launch (#22), Chapelis (#19), Call Me Legend (#8), Sacramento Joe (#11), Luvyouanytime (#9)

Report Created: Sat 22 October 2022 17:40 GMT+1 (Note: Timing is based on position data)

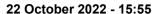
[] Ranking at each section and finish No data available at this section No data available

NA





#### Race 8: NOVA 106.9 Colts, Geldings & Entires Class 6 Plate - 1200m





Track Rating: Soft 7, Weather: Raining, Rail Position: +3m Entire Course

| Section Field |     |                                  |         |                        |                         | Overall<br>1:12.07<br>(0:13.54) | 1000m<br>0:58.53<br>(0:11.18) | 800m<br>0:47.35<br>(0:11.49) | 600m<br>0:35.86<br>(0:11.73) | 400m<br>0:24.13<br>(0:11.65) | 200m<br>0:12.48<br>(0:12.48) |         | Last 600m<br>0:35.86 |                           |
|---------------|-----|----------------------------------|---------|------------------------|-------------------------|---------------------------------|-------------------------------|------------------------------|------------------------------|------------------------------|------------------------------|---------|----------------------|---------------------------|
| Rank          | TAB | Horse/Jockey                     | Barrier | Top Speed<br>[km/h]    | Fastest<br>Section      |                                 |                               |                              |                              |                              |                              | Margin  |                      | Distance<br>Travelled [m] |
| 1             | 4   | PROPER ROGUE Ryan Maloney        | 11      | <b>65.5</b><br>Overall | <b>0:11.30</b><br>400m  | <b>1:12.07 [1]</b> (0:13.87)    | <b>0:58.20 [5]</b> (0:11.41)  | <b>0:46.79 [6]</b> (0:11.48) | <b>0:35.31 [6]</b> (0:11.53) | <b>0:23.78 [5]</b> (0:11.30) | <b>0:12.48 [1]</b> (0:12.48) | 1:12.07 | 0:35.31              |                           |
| 2             | 6   | GREY DEFENCE Jasmine Cornish     | 10      | <b>68.0</b><br>1000m   | <b>0:11.14</b><br>1000m | <b>1:12.21 [2]</b> (0:13.70)    | <b>0:58.51 [2]</b> (0:11.14)  | <b>0:47.37 [2]</b> (0:11.42) | <b>0:35.95 [2]</b> (0:11.68) | <b>0:24.27 [1]</b> (0:11.65) | <b>0:12.62 [1]</b> (0:12.62) | 0.84L   | 0:35.95              | -4                        |
| 3             | 7   | GUNTANTES Adin Thompson          | 14      | <b>66.4</b> 1000m      | <b>0:11.24</b><br>1000m | <b>1:12.45 [3]</b> (0:14.14)    | <b>0:58.31 [7]</b> (0:11.24)  | <b>0:47.07 [7]</b> (0:11.42) | <b>0:35.65 [7]</b> (0:11.67) | <b>0:23.98 [7]</b> (0:11.52) | <b>0:12.46 [4]</b> (0:12.46) | 2.21L   | 0:35.65              | -3                        |
| 4             | 10  | SCOTTISH PRINCE Wendy Peel       | 13      | <b>66.8</b><br>1000m   | <b>0:11.12</b><br>1000m | <b>1:13.06 [4]</b> (0:13.93)    | <b>0:59.13 [6]</b> (0:11.12)  | <b>0:48.01 [3]</b> (0:11.44) | <b>0:36.57 [4]</b> (0:11.73) | <b>0:24.84 [3]</b> (0:11.72) | <b>0:13.12 [3]</b> (0:13.12) | 5.83L   | 0:36.57              | +4                        |
| 5             | 2   | DESERT DREAMER James Orman       | 8       | 65.3<br>Overall        | <b>0:11.24</b><br>1000m | <b>1:13.31 [5]</b> (0:13.85)    | <b>0:59.46 [4]</b> (0:11.24)  | <b>0:48.22 [5]</b> (0:11.40) | <b>0:36.82 [3]</b> (0:11.80) | <b>0:25.02 [5]</b> (0:11.77) | <b>0:13.25 [6]</b> (0:13.25) | 7.3L    | 0:36.82              | -4                        |
| 6             | 14  | MUSCHIALLI<br>Stephanie Thornton | 5       | <b>64.9</b><br>Overall | <b>0:11.34</b><br>1000m | <b>1:13.32 [6]</b> (0:13.72)    | <b>0:59.60 [3]</b> (0:11.34)  | <b>0:48.26 [4]</b> (0:11.48) | <b>0:36.78 [5]</b> (0:11.71) | <b>0:25.07 [4]</b> (0:11.79) | <b>0:13.28 [5]</b> (0:13.28) | 7.35L   | 0:36.78              | -5                        |
| 7             | 13  | HAMLET VON SNITZEL Ben Thompson  | 12      | 66.6<br>Overall        | <b>0:11.18</b><br>1000m | <b>1:14.07 [7]</b> (0:13.54)    | <b>1:00.53 [1]</b> (0:11.18)  | <b>0:49.35 [1]</b> (0:11.49) | <b>0:37.86 [1]</b> (0:11.91) | <b>0:25.95 [2]</b> (0:12.03) | <b>0:13.92 [7]</b> (0:13.92) | 11.74L  | 0:37.86              | -4                        |

Scratched: Classy Jaybee (#5), Irish Playboy (#8), Circularity (#12), Kavak (#9), La Amigo (#3), Acrobatic (#1), Skins (#11)

Report Created: Sat 22 October 2022 17:40 GMT+1 (Note: Timing is based on position data)

[] Ranking at each section and finish .:-..- No data available at this section

NA

No data available at this section No data available





#### Race 9: THIS IS CROSER OPEN Quality Handicap - 1615m

22 October 2022 - 16:43



Track Rating: Soft 7, Weather: Raining, Rail Position: +3m Entire Course

| Sectio<br>Field 1 |     |                 |         |                     |                    | Overall<br>1:39.98<br>(0:15.34) | 1400m<br>1:24.64<br>(0:11.89) | 1200m<br>1:12.75<br>(0:12.04) | 1000m<br>1:00.71<br>(0:12.26) | 800m<br>0:48.45<br>(0:12.21) | 600m<br>0:36.24<br>(0:11.94) | 400m<br>0:24.30<br>(0:11.55) | Last 600m<br>0:36.24 |                           |
|-------------------|-----|-----------------|---------|---------------------|--------------------|---------------------------------|-------------------------------|-------------------------------|-------------------------------|------------------------------|------------------------------|------------------------------|----------------------|---------------------------|
| Rank              | TAB | Horse/Jockey    | Barrier | Top Speed<br>[km/h] | Fastest<br>Section |                                 |                               |                               |                               |                              |                              |                              |                      | Distance<br>Travelled [m] |
| 1                 | 12  | ULYSSES         | 2       | 63.9                | 0:11.55            | 1:39.98 [1]                     | 1:24.64 [1]                   | 1:12.75 [1]                   | 1:00.71 [1]                   | 0:48.45 [1]                  | 0:36.24 [1]                  | 0:24.30 [1]                  | 0:36.24              |                           |
|                   |     | Angela Jones    |         | 400m                | 400m               | (0:15.34)                       | (0:11.89)                     | (0:12.04)                     | (0:12.26)                     | (0:12.21)                    | (0:11.94)                    | (0:11.55)                    |                      |                           |
| 2                 | 4   | STARDOME        | 3       | 63.6                | 0:11.67            | 1:40.17 [2]                     | 1:24.52 [4]                   | 1:12.56 [4]                   | 1:00.43 [4]                   | 0:48.12 [4]                  | 0:35.82 [4]                  | 0:24.01 [4]                  | 0:35.82              | +4                        |
|                   |     | James Orman     |         | 400m                | 400m               | (0:15.65)                       | (0:11.96)                     | (0:12.13)                     | (0:12.31)                     | (0:12.30)                    | (0:11.81)                    | (0:11.67)                    |                      |                           |
| 3                 | 10  | AUSSIE NUGGET   | 10      | 63.8                | 0:11.62            | 1:40.23 [3]                     | 1:24.26 [7]                   | 1:12.45 [6]                   | 1:00.39 [6]                   | 0:48.17 [5]                  | 0:36.01 [5]                  | 0:24.05 [6]                  | 0:36.01              | -2                        |
|                   |     | Ben Thompson    |         | 400m                | 400m               | (0:15.97)                       | (0:11.81)                     | (0:12.06)                     | (0:12.22)                     | (0:12.16)                    | (0:11.96)                    | (0:11.62)                    |                      |                           |
| 4                 | 7   | AT WITZ END     | 6       | 63.2                | 0:11.74            | 1:40.39 [4]                     | 1:24.89 [2]                   | 1:13.10 [2]                   | 1:00.91 [2]                   | 0:48.61 [3]                  | 0:36.36 [3]                  | 0:24.62 [2]                  | 0:36.36              | +0                        |
|                   |     | Michael Cahill  |         | Overall             | 600m               | (0:15.50)                       | (0:11.79)                     | (0:12.19)                     | (0:12.30)                     | (0:12.25)                    | (0:11.74)                    | (0:11.87)                    |                      |                           |
| 5                 | 11  | PHAISTOS        | 12      | 62.0                | 0:11.71            | 1:40.43 [5]                     | 1:24.51 [6]                   | 1:12.39 [7]                   | 1:00.31 [7]                   | 0:47.97 [7]                  | 0:35.79 [7]                  | 0:23.91 [7]                  | 0:35.79              | +4                        |
|                   |     | Luke Tarrant    |         | 400m                | 400m               | (0:15.92)                       | (0:12.12)                     | (0:12.08)                     | (0:12.34)                     | (0:12.18)                    | (0:11.88)                    | (0:11.71)                    |                      |                           |
| 6                 | 5   | HAIL MANHATTAN  | 7       | 61.9                | 0:11.77            | 1:40.47 [6]                     | 1:24.84 [3]                   | 1:13.01 [3]                   | 1:00.92 [3]                   | 0:48.68 [2]                  | 0:36.43 [2]                  | 0:24.50 [3]                  | 0:36.43              | +0                        |
|                   |     | Mark Du Plessis |         | Overall             | 400m               | (0:15.63)                       | (0:11.83)                     | (0:12.09)                     | (0:12.24)                     | (0:12.25)                    | (0:11.93)                    | (0:11.77)                    |                      |                           |
| 7                 | 2   | HASABRO         | 5       | 63.6                | 0:11.78            | 1:40.61 [7]                     | 1:24.80 [5]                   | 1:12.89 [5]                   | 1:00.75 [5]                   | 0:48.50 [6]                  | 0:36.23 [6]                  | 0:24.41 [5]                  | 0:36.23              | +2                        |
|                   |     | Brodie Loy      |         | 400m                | 400m               | (0:15.81)                       | (0:11.91)                     | (0:12.14)                     | (0:12.25)                     | (0:12.27)                    | (0:11.82)                    | (0:11.78)                    |                      |                           |

Scratched: Couldn't Refuse (#8), Ligulate (#3), Purple Sector (#1), Tears Of Love (#6), Way Beyond (#9)

Report Created: Sat 22 October 2022 17:40 GMT+1 (Note: Timing is based on position data)

[] Ranking at each section and finish .:-..- No data available at this section

NA

No data available at this section.

No data available





#### Race 9: THIS IS CROSER OPEN Quality Handicap - 1615m



22 October 2022 - 16:43

Track Rating: Soft 7, Weather: Raining, Rail Position: +3m Entire Course

| Sectio<br>Field 1 | eld Times |                                   |         |                        |                        | 200m<br>0:12.75<br>(0:12.75) |         |  | Last 600m<br>0:36.24 |                           |
|-------------------|-----------|-----------------------------------|---------|------------------------|------------------------|------------------------------|---------|--|----------------------|---------------------------|
| Rank              | TAB       | Horse/Jockey                      | Barrier | Top Speed<br>[km/h]    | Fastest<br>Section     |                              | Margin  |  |                      | Distance<br>Travelled [m] |
| 1                 | 12        | ULYSSES Angela Jones              | 2       | <b>63.9</b><br>400m    | <b>0:11.55</b><br>400m | <b>0:12.75 [1]</b> (0:12.75) | 1:39.98 |  | 0:36.24              |                           |
| 2                 | 4         | STARDOME<br>James Orman           | 3       | <b>63.6</b><br>400m    | <b>0:11.67</b><br>400m | <b>0:12.34 [3]</b> (0:12.34) | 1.17L   |  | 0:35.82              | +4                        |
| 3                 | 10        | AUSSIE NUGGET Ben Thompson        | 10      | <b>63.8</b><br>400m    | <b>0:11.62</b><br>400m | <b>0:12.43 [5]</b> (0:12.43) | 1.47L   |  | 0:36.01              | -2                        |
| 4                 | 7         | AT WITZ END Michael Cahill        | 6       | <b>63.2</b><br>Overall | <b>0:11.74</b><br>600m | <b>0:12.75 [2]</b> (0:12.75) | 2.46L   |  | 0:36.36              | +0                        |
| 5                 | 11        | PHAISTOS Luke Tarrant             | 12      | <b>62.0</b><br>400m    | <b>0:11.71</b><br>400m | <b>0:12.20 [7]</b> (0:12.20) | 2.67L   |  | 0:35.79              | +4                        |
| 6                 | 5         | HAIL MANHATTAN<br>Mark Du Plessis | 7       | <b>61.9</b><br>Overall | <b>0:11.77</b><br>400m | <b>0:12.73 [4]</b> (0:12.73) | 2.88L   |  | 0:36.43              | +0                        |
| 7                 | 2         | HASABRO<br>Brodie Loy             | 5       | <b>63.6</b><br>400m    | <b>0:11.78</b><br>400m | <b>0:12.63 [6]</b> (0:12.63) | 3.72L   |  | 0:36.23              | +2                        |

Scratched: Couldn't Refuse (#8), Ligulate (#3), Purple Sector (#1), Tears Of Love (#6), Way Beyond (#9)

Report Created: Sat 22 October 2022 17:40 GMT+1 (Note: Timing is based on position data)

[] Ranking at each section and finish .:-..- No data available at this section

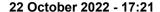
No data available

NA





#### Race 10: SKY RACING BENCHMARK 78 Handicap - 1615m





Track Rating: Soft 7, Weather: Raining, Rail Position: +3m Entire Course

| Section Field |     | i                                  |         |                        |                         | Overall<br>1:40.23<br>(0:14.88) | 1400m<br>1:25.35<br>(0:11.15) | 1200m<br>1:14.20<br>(0:11.77) | 1000m<br>1:02.43<br>(0:12.52) | 800m<br>0:49.91<br>(0:12.55)  | 600m<br>0:37.36<br>(0:12.40)  | 400m<br>0:24.96<br>(0:12.24)  | Last 600m<br>0:37.36 |                           |
|---------------|-----|------------------------------------|---------|------------------------|-------------------------|---------------------------------|-------------------------------|-------------------------------|-------------------------------|-------------------------------|-------------------------------|-------------------------------|----------------------|---------------------------|
| Rank          | TAB | Horse/Jockey                       | Barrier | Top Speed<br>[km/h]    | Fastest<br>Section      |                                 |                               |                               |                               |                               |                               |                               |                      | Distance<br>Travelled [m] |
| 1             | 15  | DRIVE A DEEL Ben Thompson          | 9       | <b>65.3</b><br>Overall | <b>0:11.50</b><br>1400m | <b>1:40.23 [1]</b> (0:15.14)    | <b>1:25.09 [3]</b> (0:11.50)  | <b>1:13.59 [4]</b> (0:11.80)  | <b>1:01.79 [5]</b> (0:12.55)  | <b>0:49.24 [5]</b> (0:12.61)  | <b>0:36.63 [5]</b> (0:12.16)  | <b>0:24.47 [4]</b> (0:11.91)  | 0:36.63              |                           |
| 2             | 13  | ALDERMAN<br>Tiffani Brooker        | 8       | <b>64.8</b><br>1400m   | <b>0:11.33</b><br>1400m | <b>1:40.35 [2]</b> (0:14.88)    | <b>1:25.47 [1]</b> (0:11.33)  | <b>1:14.14 [2]</b> (0:11.82)  | <b>1:02.32 [2]</b> (0:12.43)  | <b>0:49.89 [1]</b> (0:12.64)  | <b>0:37.25 [1]</b> (0:12.34)  | <b>0:24.91 [1]</b> (0:12.07)  | 0:37.25              | +2                        |
| 3             | 2   | SLOW HANDS Stephanie Thornton      | 7       | <b>64.0</b><br>1400m   | <b>0:11.36</b><br>1400m | <b>1:40.70 [3]</b> (0:15.91)    | <b>1:24.79 [9]</b> (0:11.36)  | <b>1:13.43 [9]</b> (0:11.60)  | <b>1:01.83 [10]</b> (0:12.66) | <b>0:49.17 [10]</b> (0:12.57) | <b>0:36.60 [10]</b> (0:12.26) | <b>0:24.34 [11]</b> (0:11.79) | 0:36.60              | -2                        |
| 4             | 18  | FLENSBURG<br>Angela Jones          | 10      | <b>64.6</b><br>1400m   | <b>0:11.31</b><br>1400m | <b>1:40.80 [4]</b> (0:15.94)    | <b>1:24.86 [10]</b> (0:11.31) | <b>1:13.55 [10]</b> (0:11.53) | <b>1:02.02 [9]</b> (0:12.43)  | <b>0:49.59 [9]</b> (0:12.43)  | <b>0:37.16 [7]</b> (0:12.33)  | <b>0:24.83 [7]</b> (0:12.09)  | 0:37.16              | +3                        |
| 5             | 4   | SMIRK James Orman                  | 3       | <b>65.0</b> 1200m      | <b>0:11.41</b><br>1400m | <b>1:40.84 [5]</b> (0:15.37)    | <b>1:25.47 [7]</b> (0:11.41)  | <b>1:14.06 [6]</b> (0:11.75)  | <b>1:02.31 [6]</b> (0:12.51)  | <b>0:49.80 [6]</b> (0:12.50)  | <b>0:37.30 [6]</b> (0:12.34)  | <b>0:24.96 [6]</b> (0:12.13)  | 0:37.30              | -4                        |
| 6             | 12  | SAVVY OAK<br>Mark Du Plessis       | 2       | <b>63.4</b> 1200m      | <b>0:11.42</b><br>1400m | 1:41.20 [6]<br>(0:15.57)        | <b>1:25.63 [8]</b> (0:11.42)  | <b>1:14.21 [8]</b> (0:11.66)  | 1:02.55 [7]<br>(0:12.64)      | <b>0:49.91 [7]</b> (0:12.55)  | <b>0:37.36 [8]</b> (0:12.27)  | <b>0:25.09 [8]</b> (0:12.16)  | 0:37.36              | -5                        |
| 7             | 16  | MAGIC CONQUEROR Taylor Marshall    | 13      | <b>63.5</b> 1200m      | <b>0:11.72</b><br>1400m | <b>1:41.21 [7]</b> (0:15.22)    | <b>1:25.99 [5]</b> (0:11.72)  | <b>1:14.27 [7]</b> (0:11.74)  | <b>1:02.53 [8]</b> (0:12.59)  | <b>0:49.94 [8]</b> (0:12.58)  | <b>0:37.36 [9]</b> (0:12.29)  | <b>0:25.07 [9]</b> (0:12.23)  | 0:37.36              | +3                        |
| 8             | 8   | LEMON DUCHESS  Jasmine Cornish     | 6       | <b>64.9</b><br>1400m   | <b>0:10.93</b><br>1400m | <b>1:41.32 [8]</b> (0:15.10)    | <b>1:26.22 [4]</b> (0:10.93)  | <b>1:15.29 [1]</b> (0:11.77)  | <b>1:03.52 [1]</b> (0:12.52)  | <b>0:51.00 [2]</b> (0:12.55)  | <b>0:38.45 [2]</b> (0:12.40)  | <b>0:26.05 [2]</b> (0:12.41)  | 0:38.45              | -2                        |
| 9             | 11  | ISABELLA'S SPRING Samantha Collett | 11      | <b>63.6</b> 1400m      | <b>0:11.30</b><br>1400m | <b>1:41.36 [9]</b> (0:16.06)    | <b>1:25.30 [11]</b> (0:11.30) | <b>1:14.00 [11]</b> (0:11.54) | <b>1:02.46 [11]</b> (0:12.76) | <b>0:49.70 [11]</b> (0:12.44) | <b>0:37.26 [11]</b> (0:12.21) | <b>0:25.05 [10]</b> (0:12.07) | 0:37.26              | -4                        |
| 10            | 7   | CINQUE TORRI<br>Michael Cahill     | 14      | <b>65.4</b><br>Overall | <b>0:11.39</b><br>1400m | <b>1:41.67 [10]</b> (0:15.00)   | <b>1:26.67 [2]</b> (0:11.39)  | <b>1:15.28 [3]</b> (0:11.79)  | <b>1:03.49 [3]</b> (0:12.55)  | <b>0:50.94 [4]</b> (0:12.63)  | <b>0:38.31 [3]</b> (0:12.32)  | <b>0:25.99 [3]</b> (0:12.30)  | 0:38.31              | +5                        |

Scratched: Moktaffy (#17), Opacity (#1), Linthorpe Lad (#6), Without Revenge (#9), Shopping Esprit (#19), Lasting Kiss (#14), Supergiant (#3), Zoffany's Lad (#10)

Report Created: Sat 22 October 2022 17:40 GMT+1 (Note: Timing is based on position data)

Ranking at each section and finish
No data available at this section

NA No data available

SCN Saddle cloth number

DNF Did not finishDNT Did not track



#### Track Rating: Soft 7, Weather: Raining, Rail Position: +3m Entire Course

| Section     | Overall   | 1400m     | 1200m     | 1000m     | 800m      | 600m      | 400m      | Last 600m |
|-------------|-----------|-----------|-----------|-----------|-----------|-----------|-----------|-----------|
| Field Times | 1:40.23   | 1:25.35   | 1:14.20   | 1:02.43   | 0:49.91   | 0:37.36   | 0:24.96   | 0:37.36   |
|             | (0:14.88) | (0:11.15) | (0:11.77) | (0:12.52) | (0.12.55) | (0.12.40) | (0.12.24) |           |

Report Created: Sat 22 October 2022 17:40 GMT+1 (Note: Timing is based on position data)

[] -:--.--NA Ranking at each section and finish No data available at this section

No data available

SCN

Saddle cloth number

DNF DNT

Did not finish Did not track





#### Race 10: SKY RACING BENCHMARK 78 Handicap - 1615m



22 October 2022 - 17:21

Track Rating: Soft 7, Weather: Raining, Rail Position: +3m Entire Course

|     | Section Field Times |     |                         |         |                     |                         |                               | 1400m<br>1:25.35<br>(0:11.15) | 1200m<br>1:14.20<br>(0:11.77) | 1000m<br>1:02.43<br>(0:12.52) | 800m<br>0:49.91<br>(0:12.55) | 600m<br>0:37.36<br>(0:12.40) | 400m<br>0:24.96<br>(0:12.24) | Last 600m<br>0:37.36 |                           |
|-----|---------------------|-----|-------------------------|---------|---------------------|-------------------------|-------------------------------|-------------------------------|-------------------------------|-------------------------------|------------------------------|------------------------------|------------------------------|----------------------|---------------------------|
| Ran | ık '                | TAB | Horse/Jockey            | Barrier | Top Speed<br>[km/h] | Fastest<br>Section      |                               |                               |                               |                               |                              |                              |                              |                      | Distance<br>Travelled [m] |
| 11  |                     | 5   | WAY BEYOND Luke Tarrant | 1       | <b>63.9</b> 1200m   | <b>0:11.33</b><br>1400m | <b>1:42.30 [11]</b> (0:15.35) | <b>1:26.95 [6]</b> (0:11.33)  | <b>1:15.62 [5]</b> (0:11.62)  | <b>1:04.00 [4]</b> (0:12.42)  | <b>0:51.58 [3]</b> (0:12.74) | <b>0:38.84 [4]</b> (0:12.54) | <b>0:26.30 [5]</b> (0:12.42) | 0:38.84              | -7                        |

Scratched: Moktaffy (#17), Opacity (#1), Linthorpe Lad (#6), Without Revenge (#9), Shopping Esprit (#19), Lasting Kiss (#14), Supergiant (#3), Zoffany's Lad (#10)

Report Created: Sat 22 October 2022 17:40 GMT+1 (Note: Timing is based on position data)



NA

Ranking at each section and finish No data available at this section No data available





#### Race 10: SKY RACING BENCHMARK 78 Handicap - 1615m





Track Rating: Soft 7, Weather: Raining, Rail Position: +3m Entire Course

|      | Section<br>Field Times<br>Rank TAB Horse/Jockey |                                    |         |                        |                         | 200m<br>0:12.72<br>(0:12.72)  |         |  | Last 600m<br>0:37.36 |                           |
|------|---|------------------------------------|---------|------------------------|-------------------------|-------------------------------|---------|--|----------------------|---------------------------|
| Rank | TAI   | B Horse/Jockey                     | Barrier | Top Speed<br>[km/h]    | Fastest<br>Section      |                               | Margin  |  |                      | Distance<br>Travelled [m] |
| 1    | 15  | DRIVE A DEEL Ben Thompson          | 9       | 65.3<br>Overall        | <b>0:11.50</b><br>1400m | <b>0:12.56 [2]</b> (0:12.56)  | 1:40.23 |  | 0:36.63              |                           |
| 2    | 13  | <b>ALDERMAN</b> Tiffani Brooker    | 8       | <b>64.8</b><br>1400m   | <b>0:11.33</b><br>1400m | <b>0:12.84 [1]</b> (0:12.84)  | 0.66L   |  | 0:37.25              | +2                        |
| 3    | 2   | SLOW HANDS Stephanie Thornton      | 7       | <b>64.0</b><br>1400m   | <b>0:11.36</b><br>1400m | <b>0:12.55 [5]</b> (0:12.55)  | 2.76L   |  | 0:36.60              | -2                        |
| 4    | 18  |                                    | 10      | <b>64.6</b><br>1400m   | <b>0:11.31</b><br>1400m | <b>0:12.74 [7]</b> (0:12.74)  | 3.31L   |  | 0:37.16              | +3                        |
| 5    | 4   | SMIRK James Orman                  | 3       | <b>65.0</b> 1200m      | <b>0:11.41</b><br>1400m | <b>0:12.83 [6]</b> (0:12.83)  | 3.54L   |  | 0:37.30              | -4                        |
| 6    | 12  | SAVVY OAK<br>Mark Du Plessis       | 2       | <b>63.4</b><br>1200m   | <b>0:11.42</b><br>1400m | <b>0:12.93 [8]</b> (0:12.93)  | 5.66L   |  | 0:37.36              | -5                        |
| 7    | 16  | MAGIC CONQUEROR Taylor Marshall    | 13      | <b>63.5</b> 1200m      | <b>0:11.72</b><br>1400m | <b>0:12.84 [10]</b> (0:12.84) | 5.74L   |  | 0:37.36              | +3                        |
| 8    | 8   | LEMON DUCHESS  Jasmine Cornish     | 6       | <b>64.9</b><br>1400m   | <b>0:10.93</b><br>1400m | <b>0:13.64 [4]</b> (0:13.64)  | 6.36L   |  | 0:38.45              | -2                        |
| 9    | 11  | ISABELLA'S SPRING Samantha Collett | 11      | <b>63.6</b><br>1400m   | <b>0:11.30</b><br>1400m | <b>0:12.98 [9]</b> (0:12.98)  | 6.62L   |  | 0:37.26              | -4                        |
| 10   | 7   | CINQUE TORRI<br>Michael Cahill     | 14      | <b>65.4</b><br>Overall | <b>0:11.39</b><br>1400m | <b>0:13.69 [3]</b> (0:13.69)  | 8.44L   |  | 0:38.31              | +5                        |

Scratched: Moktaffy (#17), Opacity (#1), Linthorpe Lad (#6), Without Revenge (#9), Shopping Esprit (#19), Lasting Kiss (#14), Supergiant (#3), Zoffany's Lad (#10)

Report Created: Sat 22 October 2022 17:40 GMT+1 (Note: Timing is based on position data)

[] Ranking at each section and finish .:-..- No data available at this section

NA No data available

SCN Saddle cloth number
DNF Did not finish
DNT Did not track



Page 20/22

#### Track Rating: Soft 7, Weather: Raining, Rail Position: +3m Entire Course

 
 Section
 200m
 Last 600m

 Field Times
 0:12.72 (0:12.72)
 0:37.36

Report Created: Sat 22 October 2022 17:40 GMT+1 (Note: Timing is based on position data)

Ranking at each section and finishNo data available at this section

No data available

NA





#### Race 10: SKY RACING BENCHMARK 78 Handicap - 1615m



22 October 2022 - 17:21

Track Rating: Soft 7, Weather: Raining, Rail Position: +3m Entire Course

|   | ectio<br>ield T |     | <b>;</b>                |         | 200m<br>0:12.72<br>(0:12.72) |                         |                               |        |  | Last 600m<br>0:37.36 |                           |  |
|---|-----------------|-----|-------------------------|---------|------------------------------|-------------------------|-------------------------------|--------|--|----------------------|---------------------------|--|
| ı | Rank            | TAE | Horse/Jockey            | Barrier | Top Speed<br>[km/h]          | Fastest<br>Section      |                               | Margin |  |                      | Distance<br>Travelled [m] |  |
|   | 11              | 5   | WAY BEYOND Luke Tarrant | 1       | <b>63.9</b> 1200m            | <b>0:11.33</b><br>1400m | <b>0:13.88 [11]</b> (0:13.88) | 12.15L |  | 0:38.84              | -7                        |  |

Scratched: Moktaffy (#17), Opacity (#1), Linthorpe Lad (#6), Without Revenge (#9), Shopping Esprit (#19), Lasting Kiss (#14), Supergiant (#3), Zoffany's Lad (#10)

Report Created: Sat 22 October 2022 17:40 GMT+1 (Note: Timing is based on position data)



No data available at this section No data available

