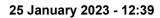


Race 1: RACECOURSE VILLAGE Maiden Handicap - 1650m





Track Rating: Soft 6, Weather: Fine, Rail Position: +8.5 metres Entire Course.

Section Field		s				Overall 1:40.38 (0:17.44)	1400m 1:22.94 (0:12.06)	1200m 1:10.88 (0:11.75)	1000m 0:59.13 (0:12.31)	800m 0:46.82 (0:12.29)	600m 0:34.53 (0:11.69)	400m 0:22.84 (0:11.08)	Last 600m 0:34.53	
Rank	TAB	B Horse/Jockey	Barrier	Top Speed [km/h]	Fastest Section									Distance Travelled [m]
1	2	KUREDER	5	67.3	0:10.95	1:40.38 [1]	1:22.74 [4]	1:10.67 [4]	0:58.71 [3]	0:46.45 [3]	0:34.23 [3]	0:22.54 [2]	0:34.23	
		Ryan Maloney		400m	400m	(0:17.64)	(0:12.07)	(0:11.96)	(0:12.26)	(0:12.22)	(0:11.69)	(0:10.95)		
2	7	ANATINI	1	65.8	0:11.08	1:40.39 [2]	1:22.95 [1]	1:10.89 [1]	0:59.14 [1]	0:46.83 [1]	0:34.54 [1]	0:22.85 [1]	0:34.54	+4
		Ben Thompson		400m	400m	(0:17.44)	(0:12.06)	(0:11.75)	(0:12.31)	(0:12.29)	(0:11.69)	(0:11.08)		
3	6	SUBSTANCE	3	67.0	0:10.99	1:40.48 [3]	1:22.60 [5]	1:10.41 [6]	0:58.43 [6]	0:46.22 [5]	0:34.09 [5]	0:22.45 [4]	0:34.09	+3
		Jaden Lloyd		400m	400m	(0:17.88)	(0:12.19)	(0:11.98)	(0:12.21)	(0:12.13)	(0:11.64)	(0:10.99)		
4	3	RED HOT RUBIX	6	66.4	0:11.06	1:40.61 [4]	1:22.99 [2]	1:11.07 [2]	0:59.25 [2]	0:46.93 [2]	0:34.56 [2]	0:22.74 [3]	0:34.56	+4
		Anthony Allen		400m	400m	(0:17.62)	(0:11.92)	(0:11.82)	(0:12.32)	(0:12.37)	(0:11.82)	(0:11.06)		
5	5	SIGNITA	7	65.9	0:11.07	1:41.09 [5]	1:23.18 [7]	1:11.23 [5]	0:59.11 [5]	0:46.73 [6]	0:34.56 [6]	0:22.90 [6]	0:34.56	+3
		James Orman		400m	400m	(0:17.91)	(0:11.95)	(0:12.12)	(0:12.38)	(0:12.17)	(0:11.66)	(0:11.07)		
6	1	LADY VALENTINE	9	66.4	0:11.09	1:41.42 [6]	1:23.17 [8]	1:11.11 [9]	0:58.96 [8]	0:46.65 [9]	0:34.48 [9]	0:22.72 [9]	0:34.48	+3
		Angela Jones		400m	400m	(0:18.25)	(0:12.06)	(0:12.15)	(0:12.31)	(0:12.17)	(0:11.76)	(0:11.09)		
7	11	SHE SHALL RULE	8	64.7	0:11.26	1:41.84 [7]	1:23.53 [9]	1:11.57 [8]	0:59.35 [9]	0:47.21 [8]	0:35.13 [7]	0:23.39 [7]	0:35.13	+1
		Micheal Hellyer		400m	400m	(0:18.31)	(0:11.96)	(0:12.22)	(0:12.14)	(0:12.08)	(0:11.74)	(0:11.26)		
8	8	NEWMARKET MISS	4	65.0	0:11.28	1:41.94 [8]	1:24.04 [6]	1:11.85 [7]	0:59.72 [7]	0:47.42 [7]	0:35.24 [8]	0:23.35 [8]	0:35.24	+7
		Samantha Collett		400m	400m	(0:17.90)	(0:12.19)	(0:12.13)	(0:12.30)	(0:12.18)	(0:11.89)	(0:11.28)		
9	9	BONNIE VALE	2	62.1	0:11.74	1:43.04 [9]	1:25.42 [3]	1:13.35 [3]	1:01.30 [4]	0:48.99 [4]	0:36.82 [4]	0:24.94 [5]	0:36.82	+4
		Tegan Harrison		400m	400m	(0:17.62)	(0:12.07)	(0:12.05)	(0:12.31)	(0:12.17)	(0:11.88)	(0:11.74)		

Scratched: Capiteel (#4), Queen Luwell (#10)

Report Created: Wed 25 January 2023 18:11 GMT+ (Note: Timing is based on position data)

[] Ranking at each section and finish .:-..- No data available at this section

NA

No data available





Race 1: RACECOURSE VILLAGE Maiden Handicap - 1650m



25 January 2023 - 12:39

Track Rating: Soft 6, Weather: Fine, Rail Position: +8.5 metres Entire Course.

Section Field		S				200m 0:11.76 (0:11.76)			Last 600m 0:34.53	
Rank	TAE	3 Horse/Jockey	Barrier	Top Speed [km/h]	Fastest Section		Margin			Distance Travelled [m]
1	2	KUREDER	5	67.3	0:10.95	0:11.59 [2]	1:40.38		0:34.23	
		Ryan Maloney		400m	400m	(0:11.59)				
2	7	ANATINI	1	65.8	0:11.08	0:11.77 [1]	0.04L		0:34.54	+4
		Ben Thompson		400m	400m	(0:11.77)				
3	6	SUBSTANCE	3	67.0	0:10.99	0:11.46 [4]	0.58L		0:34.09	+3
		Jaden Lloyd		400m	400m	(0:11.46)				
4	3	RED HOT RUBIX	6	66.4	0:11.06	0:11.68 [3]	1.39L		0:34.56	+4
		Anthony Allen		400m	400m	(0:11.68)				
5	5	SIGNITA	7	65.9	0:11.07	0:11.83 [5]	4.21L		0:34.56	+3
		James Orman		400m	400m	(0:11.83)				
6	1	LADY VALENTINE	9	66.4	0:11.09	0:11.63 [7]	6.1L		0:34.48	+3
		Angela Jones		400m	400m	(0:11.63)				
7	11	SHE SHALL RULE	8	64.7	0:11.26	0:12.13 [6]	8.58L		0:35.13	+1
		Micheal Hellyer		400m	400m	(0:12.13)				
8	8	NEWMARKET MISS	4	65.0	0:11.28	0:12.07 [9]	9.16L		0:35.24	+7
		Samantha Collett		400m	400m	(0:12.07)				
9	9	BONNIE VALE	2	62.1	0:11.74	0:13.20 [8]	15.65L		0:36.82	+4
		Tegan Harrison		400m	400m	(0:13.20)				

Scratched: Capiteel (#4), Queen Luwell (#10)

Report Created: Wed 25 January 2023 18:11 GMT+ (Note: Timing is based on position data)

[] Ranking at each section and finish
---- No data available at this section

NA

No data available at this section No data available





Race 2: GIRLS DAY OUT 4 MARCH QTIS Three-Year-Old Maiden Plate - 1200m

25 January 2023 - 13:14



Track Rating: Soft 6, Weather: Fine, Rail Position: +8.5 metres Entire Course.

Section Field		5				Overall 1:09.99 (0:13.07)	1000m 0:56.92 (0:10.52)	800m 0:46.40 (0:11.36)	600m 0:35.04 (0:11.71)	400m 0:23.33 (0:11.56)	200m 0:11.77 (0:11.77)		Last 600m 0:35.04	
Rank	TAE	B Horse/Jockey	Barrier	Top Speed [km/h]	Fastest Section							Margin		Distance Travelled [m]
1	10	LADY MASQUERADE	8	68.7	0:10.75	1:09.99 [1]	0:56.16 [10]	0:45.41 [10]	0:34.12 [10]	0:22.47 [10]	0:11.63 [4]	1:09.99	0:34.12	
		Adin Thompson		1000m	1000m	(0:13.83)	(0:10.75)	(0:11.29)	(0:11.65)	(0:10.84)	(0:11.63)			
2	1	A LOT OF BOOTY	7	69.5	0:10.86	1:10.30 [2]	0:57.13 [4]	0:46.27 [5]	0:34.83 [5]	0:23.14 [6]	0:11.86 [7]	1.83L	0:34.83	-2
		Ryan Maloney		1000m	1000m	(0:13.17)	(0:10.86)	(0:11.44)	(0:11.69)	(0:11.28)	(0:11.86)			
3	14	READY AZZ EVA	6	69.2	0:10.80	1:10.35 [3]	0:56.82 [8]	0:46.02 [7]	0:34.71 [7]	0:23.21 [4]	0:12.03 [2]	2.11L	0:34.71	-2
		Ben Thompson		1000m	1000m	(0:13.53)	(0:10.80)	(0:11.31)	(0:11.50)	(0:11.18)	(0:12.03)			
4	9	BOOMSITA	4	69.8	0:10.65	1:10.48 [4]	0:57.41 [2]	0:46.76 [3]	0:35.37 [3]	0:23.52 [3]	0:12.26 [1]	2.86L	0:35.37	+7
		Andrew Mallyon		1000m	1000m	(0:13.07)	(0:10.65)	(0:11.39)	(0:11.85)	(0:11.26)	(0:12.26)			
5	7	SIR CARTER	9	67.3	0:10.90	1:10.59 [5]	0:57.40 [5]	0:46.50 [6]	0:35.08 [6]	0:23.47 [5]	0:12.17 [5]	3.5L	0:35.08	+1
		Ryan Wiggins		1000m	1000m	(0:13.19)	(0:10.90)	(0:11.42)	(0:11.61)	(0:11.30)	(0:12.17)			
6	8	WORTHY ESSGEE	5	69.3	0:10.81	1:10.94 [6]	0:57.33 [9]	0:46.52 [8]	0:35.25 [8]	0:23.74 [8]	0:12.29 [8]	5.6L	0:35.25	-2
		Jaden Lloyd		1000m	1000m	(0:13.61)	(0:10.81)	(0:11.27)	(0:11.51)	(0:11.45)	(0:12.29)			
7	12	WHITE RIBBON	1	69.1	0:10.54	1:10.98 [7]	0:57.89 [3]	0:47.35 [2]	0:36.03 [2]	0:24.19 [2]	0:12.67 [3]	5.82L	0:36.03	-3
		Angela Jones		Overall	1000m	(0:13.09)	(0:10.54)	(0:11.32)	(0:11.84)	(0:11.52)	(0:12.67)			
8	4	GOLD FLASH	11	68.8	0:10.98	1:11.38 [8]	0:57.92 [7]	0:46.94 [9]	0:35.45 [9]	0:23.86 [9]	0:12.36 [9]	8.19L	0:35.45	+4
		Yvette Lewis		1000m	1000m	(0:13.46)	(0:10.98)	(0:11.49)	(0:11.59)	(0:11.50)	(0:12.36)			
9	13	CANYOUFEELIT	10	67.7	0:10.50	1:11.74 [9]	0:58.65 [1]	0:48.15 [1]	0:36.79 [1]	0:25.08 [1]	0:13.27 [6]	10.26L	0:36.79	-3
		Stephanie Thornton		1000m	1000m	(0:13.09)	(0:10.50)	(0:11.36)	(0:11.71)	(0:11.81)	(0:13.27)			
10	2	CANNON HILL	3	67.6	0:10.57	1:12.70 [10]	0:59.44 [6]	0:48.87 [4]	0:37.59 [4]	0:25.86 [7]	0:13.88 [10]	15.92L	0:37.59	-1
		Larry Cassidy		800m	1000m	(0:13.26)	(0:10.57)	(0:11.28)	(0:11.73)	(0:11.98)	(0:13.88)			

Scratched: Dark Harmony (#3), Make It Flashy (#5), Must (#6), Maid To Fit (#11)

Report Created: Wed 25 January 2023 18:11 GMT+ (Note: Timing is based on position data)

[] Ranking at each section and finish .:-..- No data available at this section

NA No data available





Race 3: CASCADE QTIS Three-Year-Old Maiden Plate - 1200m





Track Rating: Soft 6, Weather: Fine, Rail Position: +8.5 metres Entire Course.

Section Field		5				Overall 1:10.66 (0:13.31)	1000m 0:57.35 (0:11.09)	800m 0:46.26 (0:11.72)	600m 0:34.54 (0:11.62)	400m 0:22.92 (0:11.29)	200m 0:11.63 (0:11.63)		Last 600m 0:34.54	
Rank	TAE	3 Horse/Jockey	Barrier	Top Speed [km/h]	Fastest Section							Margin		Distance Travelled [m]
1	8	APRIL IN AUGUSTA	3	68.0	0:10.99	1:10.66 [1]	0:57.25 [2]	0:46.26 [1]	0:34.52 [1]	0:22.92 [1]	0:11.63 [1]	1:10.66	0:34.52	
		Larry Cassidy		1000m	1000m	(0:13.41)	(0:10.99)	(0:11.74)	(0:11.60)	(0:11.29)	(0:11.63)			
2	2	BETTER BE NORDY	7	68.6	0:11.10	1:10.88 [2]	0:57.19 [6]	0:46.09 [4]	0:34.50 [4]	0:22.94 [4]	0:11.66 [3]	1.33L	0:34.50	-2
		Ben Thompson		1000m	1000m	(0:13.69)	(0:11.10)	(0:11.59)	(0:11.56)	(0:11.28)	(0:11.66)			
3	3	BIG SKY COUNTRY	8	68.0	0:11.09	1:10.92 [3]	0:57.61 [1]	0:46.52 [2]	0:34.80 [2]	0:22.97 [5]	0:11.70 [4]	1.54L	0:34.80	+7
		Ryan Maloney		1000m	1000m	(0:13.31)	(0:11.09)	(0:11.72)	(0:11.83)	(0:11.27)	(0:11.70)			
4	12	YASMEEN	12	68.0	0:11.16	1:10.98 [4]	0:56.88 [9]	0:45.72 [9]	0:34.17 [9]	0:22.64 [9]	0:11.32 [8]	1.96L	0:34.17	+3
		Samantha Collett		1000m	1000m	(0:14.10)	(0:11.16)	(0:11.55)	(0:11.53)	(0:11.32)	(0:11.32)			
5	11	PUREZZA	4	67.0	0:11.19	1:11.03 [5]	0:57.36 [5]	0:46.17 [5]	0:34.62 [5]	0:23.08 [2]	0:11.83 [2]	2.24L	0:34.62	+2
		Georgina Cartwright		1000m	1000m	(0:13.67)	(0:11.19)	(0:11.55)	(0:11.54)	(0:11.25)	(0:11.83)			
6	1	BEAN GROOVY	10	67.9	0:11.11	1:11.31 [6]	0:57.42 [8]	0:46.31 [7]	0:34.70 [8]	0:23.17 [6]	0:11.89 [6]	3.87L	0:34.70	+5
		Kyle Wilson-Taylor		1000m	1000m	(0:13.89)	(0:11.11)	(0:11.61)	(0:11.53)	(0:11.28)	(0:11.89)			
7	6	RUSSIAN SUB	11	67.5	0:11.31	1:11.38 [7]	0:57.69 [7]	0:46.38 [8]	0:34.88 [6]	0:23.19 [8]	0:11.78 [9]	4.26L	0:34.88	+7
		Nathan Evans		1000m	1000m	(0:13.69)	(0:11.31)	(0:11.50)	(0:11.69)	(0:11.41)	(0:11.78)			
8	5	FIT AND PROPER	6	66.6	0:11.22	1:11.49 [8]	0:57.84 [4]	0:46.48 [6]	0:34.84 [7]	0:23.18 [7]	0:11.96 [7]	4.98L	0:34.84	+7
		Boris Thornton		400m	400m	(0:13.65)	(0:11.36)	(0:11.64)	(0:11.66)	(0:11.22)	(0:11.96)			
9	14	PHOSPHER BRONZE	9	66.6	0:11.27	1:11.71 [9]	0:58.21 [3]	0:46.94 [3]	0:35.33 [3]	0:23.76 [3]	0:12.28 [5]	6.29L	0:35.33	+7
		James Orman		400m	1000m	(0:13.50)	(0:11.27)	(0:11.61)	(0:11.57)	(0:11.48)	(0:12.28)			
10	7	WYATT RIVER	1	66.3	0:11.34	1:12.52 [10]	0:58.36 [10]	0:47.02 [10]	0:35.43 [10]	0:23.72 [10]	0:12.21 [10]	11L	0:35.43	+1
		Stephanie Thornton		1000m	1000m	(0:14.16)	(0:11.34)	(0:11.59)	(0:11.71)	(0:11.51)	(0:12.21)			

Scratched: Cranky Harry (#4), Heroic Miss (#9), Lisaili (#10), Belle Of The Bayou (#13)

Report Created: Wed 25 January 2023 18:11 GMT+ (Note: Timing is based on position data)

[] Ranking at each section and finish .:-..- No data available at this section

NA No data available

SCN Saddle cloth number
DNF Did not finish

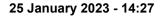
DNT Did not track



Page 4/15



Race 4: SKY RACING Maiden Plate - 1110m





Track Rating: Soft 6, Weather: Fine, Rail Position: +8.5 metres Entire Course.

Section Field		s				Overall 1:04.15 (0:08.52)	1000m 0:55.63 (0:10.50)	800m 0:45.13 (0:10.68)	600m 0:34.45 (0:11.17)	400m 0:23.28 (0:11.58)	200m 0:11.70 (0:11.70)		Last 600m 0:34.45	
Rank	TAE	B Horse/Jockey	Barrier	Top Speed [km/h]	Fastest Section							Margin		Distance Travelled [m]
1	14	RADIANT REMI	8	70.2	0:08.63	1:04.15 [1]	0:55.52 [3]	0:45.01 [5]	0:34.23 [3]	0:22.90 [3]	0:11.63 [2]	1:04.15	0:34.23	
		Angela Jones		1000m	Overall	(0:08.63)	(0:10.51)	(0:10.78)	(0:11.33)	(0:11.27)	(0:11.63)			
2	1	BRONZE DRAGON	4	69.7	0:08.90	1:04.33 [2]	0:55.43 [9]	0:44.98 [7]	0:34.10 [7]	0:22.71 [9]	0:11.64 [3]	1.11L	0:34.10	+0
		Justin Huxtable		1000m	Overall	(0:08.90)	(0:10.45)	(0:10.88)	(0:11.39)	(0:11.07)	(0:11.64)			
3	4	JACKSON ON TIME	16	68.0	0:08.91	1:04.83 [3]	0:55.92 [10]	0:45.03 [10]	0:34.27 [9]	0:23.21 [8]	0:12.07 [4]	4.08L	0:34.27	+5
		Jim Byrne		800m	Overall	(0:08.91)	(0:10.89)	(0:10.76)	(0:11.06)	(0:11.14)	(0:12.07)			
4	11	MAID TO FIT	6	70.6	0:08.69	1:05.03 [4]	0:56.34 [5]	0:45.97 [1]	0:35.33 [1]	0:24.16 [1]	0:12.58 [1]	5.25L	0:35.33	+1
		James Orman		1000m	Overall	(0:08.69)	(0:10.37)	(0:10.64)	(0:11.17)	(0:11.58)	(0:12.58)			
5	12	SERIGALA	3	69.5	0:08.62	1:05.10 [5]	0:56.48 [4]	0:45.98 [6]	0:35.04 [5]	0:23.73 [4]	0:12.38 [5]	5.58L	0:35.04	+1
		Nozi Tomizawa		1000m	Overall	(0:08.62)	(0:10.50)	(0:10.94)	(0:11.31)	(0:11.35)	(0:12.38)			
6	3	HYPERVELOCITY	10	68.7	0:09.23	1:05.16 [6]	0:55.93 [12]	0:44.98 [12]	0:34.39 [11]	0:23.38 [10]	0:12.08 [10]	5.93L	0:34.39	+1
		Kyle Wilson-Taylor		800m	Overall	(0:09.23)	(0:10.95)	(0:10.59)	(0:11.01)	(0:11.30)	(0:12.08)			
7	10	LISAILI	5	68.8	0:08.87	1:05.46 [7]	0:56.59 [7]	0:46.05 [8]	0:35.18 [8]	0:23.95 [6]	0:12.52 [7]	7.77L	0:35.18	+2
		Melea Castle		1000m	Overall	(0:08.87)	(0:10.54)	(0:10.87)	(0:11.23)	(0:11.43)	(0:12.52)			
8	7	MAGURO	12	69.1	0:08.98	1:05.61 [8]	0:56.63 [11]	0:45.55 [11]	0:34.81 [10]	0:23.77 [11]	0:12.54 [9]	8.64L	0:34.81	+7
		Ben Thompson		600m	Overall	(0:08.98)	(0:11.08)	(0:10.74)	(0:11.04)	(0:11.23)	(0:12.54)			
9	2	CAREFUL MISSILE	13	69.8	0:08.62	1:06.08 [9]	0:57.46 [2]	0:46.92 [3]	0:35.88 [6]	0:24.43 [7]	0:12.94 [8]	11.4L	0:35.88	+7
		Georgina Cartwright		1000m	Overall	(0:08.62)	(0:10.54)	(0:11.04)	(0:11.45)	(0:11.49)	(0:12.94)			
10	5	WINDSHADOW	15	69.8	0:08.52	1:06.40 [10]	0:57.88 [1]	0:47.38 [2]	0:36.67 [2]	0:25.44 [2]	0:13.63 [6]	13.23L	0:36.67	+7
		Ryan Maloney		1000m	Overall	(0:08.52)	(0:10.50)	(0:10.71)	(0:11.23)	(0:11.81)	(0:13.63)			

Scratched: A Lot Of Booty (#6), Tereshkova (#13), Bubbles 'N' More (#15), Ready Azz Eva (#16), Phospher Bronze (#17)

Report Created: Wed 25 January 2023 18:11 GMT+ (Note: Timing is based on position data)

[] Ranking at each section and finish .:-..- No data available at this section

NA No data available

SCN Saddle cloth number
DNF Did not finish

DNT Did not track





Race 4: SKY RACING Maiden Plate - 1110m

25 January 2023 - 14:27



Track Rating: Soft 6, Weather: Fine, Rail Position: +8.5 metres Entire Course.

Section Field		5				Overall 1:04.15 (0:08.52)	1000m 0:55.63 (0:10.50)	800m 0:45.13 (0:10.68)	600m 0:34.45 (0:11.17)	400m 0:23.28 (0:11.58)	200m 0:11.70 (0:11.70)		Last 600m 0:34.45	
Rank	TAB	B Horse/Jockey	Barrier	Top Speed [km/h]	Fastest Section							Margin		Distance Travelled [m]
11	8	WHATTA WHITT	1	69.8	0:08.68	1:06.73 [11]	0:58.05 [5]	0:47.58 [4]	0:36.72 [4]	0:25.20 [5]	0:13.17 [11]	15.25L	0:36.72	-2
		Corey Bayliss		1000m	Overall	(0:08.68)	(0:10.47)	(0:10.86)	(0:11.52)	(0:12.03)	(0:13.17)			
12	9	GOODSCENT	7	69.0	0:08.88	1:06.93 [12]	0:58.05 [8]	0:47.16 [9]	0:36.11 [12]	0:25.05 [12]	0:13.14 [12]	16.44L	0:36.11	+1
		Tiffani Brooker		1000m	Overall	(0:08.88)	(0:10.89)	(0:11.05)	(0:11.06)	(0:11.91)	(0:13.14)			

Scratched: A Lot Of Booty (#6), Tereshkova (#13), Bubbles 'N' More (#15), Ready Azz Eva (#16), Phospher Bronze (#17)





NA



Page 6/15



Race 5: THE KEN MONK Class 1 Handicap - 1050m

25 January 2023 - 15:00



Track Rating: Soft 6, Weather: Fine, Rail Position: +8.5 metres Entire Course.

Section Field		5				Overall 1:00.46 (0:05.15)	1000m 0:55.31 (0:10.98)	800m 0:44.33 (0:10.94)	600m 0:33.39 (0:10.99)	400m 0:22.40 (0:10.98)	200m 0:11.42 (0:11.42)		Last 600m 0:33.39	
Rank	TAB	B Horse/Jockey	Barrier	Top Speed [km/h]	Fastest Section							Margin		Distance Travelled [m]
1	1	GROOVIN' THE MOO	2	68.0	0:05.18	1:00.46 [1]	0:55.28 [2]	0:44.17 [2]	0:33.28 [3]	0:22.27 [3]	0:11.40 [1]	1:00.46	0:33.28	
		Georgina Cartwright		800m	Overall	(0:05.18)	(0:11.11)	(0:10.89)	(0:11.01)	(0:10.87)	(0:11.40)			
2	3	NASHIRA	1	69.3	0:05.24	1:00.48 [2]	0:55.24 [3]	0:43.75 [9]	0:32.86 [8]	0:21.82 [9]	0:11.12 [10]	0.08L	0:32.86	-1
		Boris Thornton		400m	Overall	(0:05.24)	(0:11.49)	(0:10.89)	(0:11.04)	(0:10.70)	(0:11.12)			
3	4	BALDASSARE	4	68.0	0:05.29	1:00.57 [3]	0:55.28 [5]	0:44.05 [5]	0:33.18 [4]	0:22.28 [4]	0:11.53 [4]	0.62L	0:33.18	+0
		Ben Thompson		400m	Overall	(0:05.29)	(0:11.23)	(0:10.87)	(0:10.90)	(0:10.75)	(0:11.53)			
4	2	MISHANI SNIPER	13	68.9	0:05.76	1:00.74 [4]	0:54.98 [10]	0:43.65 [11]	0:32.70 [11]	0:21.71 [12]	0:11.04 [11]	1.64L	0:32.70	+2
		Angela Jones		400m	Overall	(0:05.76)	(0:11.33)	(0:10.95)	(0:10.99)	(0:10.67)	(0:11.04)			
5	11	VONZITHER	11	68.8	0:05.45	1:00.74 [5]	0:55.29 [8]	0:43.97 [8]	0:33.04 [9]	0:22.16 [7]	0:11.47 [7]	1.65L	0:33.04	+2
		Stephanie Thornton		400m	Overall	(0:05.45)	(0:11.32)	(0:10.93)	(0:10.88)	(0:10.69)	(0:11.47)			
6	14	CRAZY EYED FRED	5	69.2	0:05.65	1:00.75 [6]	0:55.10 [9]	0:43.74 [10]	0:32.81 [10]	0:21.88 [10]	0:11.30 [9]	1.68L	0:32.81	-1
		Taylor Marshall		400m	Overall	(0:05.65)	(0:11.36)	(0:10.93)	(0:10.93)	(0:10.58)	(0:11.30)			
7	10	CABRINELLA	9	68.5	0:05.35	1:00.99 [7]	0:55.64 [6]	0:44.44 [6]	0:33.45 [6]	0:22.60 [5]	0:11.88 [5]	3.08L	0:33.45	+2
		Samantha Collett		400m	Overall	(0:05.35)	(0:11.20)	(0:10.99)	(0:10.85)	(0:10.72)	(0:11.88)			
8	7	SIGHTSEER	6	69.8	0:05.31	1:01.01 [8]	0:55.70 [4]	0:44.88 [1]	0:33.94 [1]	0:22.89 [1]	0:11.83 [2]	3.23L	0:33.94	+2
		James Orman		1000m	Overall	(0:05.31)	(0:10.82)	(0:10.94)	(0:11.05)	(0:11.06)	(0:11.83)			
9	12	SNEAKY THREE	3	68.1	0:05.15	1:01.05 [9]	0:55.90 [1]	0:44.57 [4]	0:33.55 [5]	0:22.49 [6]	0:11.77 [6]	3.45L	0:33.55	+0
		Kyle Wilson-Taylor		400m	Overall	(0:05.15)	(0:11.33)	(0:11.02)	(0:11.06)	(0:10.72)	(0:11.77)			
10	5	BOODUA ROMANCE	12	69.3	0:05.77	1:01.14 [10]	0:55.37 [11]	0:44.85 [3]	0:34.07 [2]	0:23.08 [2]	0:12.07 [3]	3.96L	0:34.07	-1
		Michael Murphy		800m	Overall	(0:05.77)	(0:10.52)	(0:10.78)	(0:10.99)	(0:11.01)	(0:12.07)			

Scratched: Sooblond (#8), Stuck In A Dream (#9)

Report Created: Wed 25 January 2023 18:11 GMT+ (Note: Timing is based on position data)

[] Ranking at each section and finish No data available at this section

No data available NA

SCN Saddle cloth number DNF Did not finish

DNT Did not track



Page 7/15



Race 5: THE KEN MONK Class 1 Handicap - 1050m

25 January 2023 - 15:00



Track Rating: Soft 6, Weather: Fine, Rail Position: +8.5 metres Entire Course.

Section Field		3				Overall 1:00.46 (0:05.15)	1000m 0:55.31 (0:10.98)	800m 0:44.33 (0:10.94)	600m 0:33.39 (0:10.99)	400m 0:22.40 (0:10.98)	200m 0:11.42 (0:11.42)		Last 600m 0:33.39	
Rank	TAB	B Horse/Jockey	Barrier	Top Speed [km/h]	Fastest Section							Margin		Distance Travelled [m]
11	6	EVER BELLA	8	68.2	0:05.40	1:01.33 [11]	0:55.93 [7]	0:44.56 [7]	0:33.64 [7]	0:22.69 [8]	0:11.86 [8]	5.12L	0:33.64	+4
		Ryan Maloney		400m	Overall	(0:05.40)	(0:11.37)	(0:10.92)	(0:10.95)	(0:10.83)	(0:11.86)			
12	13	BANKROLL BABE	10	68.1	0:05.78	1:01.43 [12]	0:55.65 [12]	0:44.19 [12]	0:33.22 [12]	0:22.48 [11]	0:11.73 [12]	5.71L	0:33.22	-2
		Adin Thompson		400m	Overall	(0:05.78)	(0:11.46)	(0:10.97)	(0:10.74)	(0:10.75)	(0:11.73)			

Scratched: Sooblond (#8), Stuck In A Dream (#9)

Report Created: Wed 25 January 2023 18:11 GMT+ (Note: Timing is based on position data)

[] Ranking at each section and finish:---- No data available at this sectionNA No data available





Race 6: LADBROKES MATES MODE BENCHMARK 68 Handicap - 1650m



25 January 2023 - 15:38

Track Rating: Soft 6, Weather: Fine, Rail Position: +8.5 metres Entire Course.

Section Field		5				Overall 1:38.78 (0:17.21)	1400m 1:21.57 (0:11.64)	1200m 1:09.93 (0:11.64)	1000m 0:58.29 (0:11.93)	800m 0:46.36 (0:11.88)	600m 0:34.48 (0:11.46)	400m 0:23.02 (0:11.21)	Last 600m 0:34.48	
Rank	TAB	B Horse/Jockey	Barrier	Top Speed [km/h]	Fastest Section									Distance Travelled [m]
1	3	TIDAL CREEK	10	65.3	0:11.20	1:38.78 [1]	1:21.57 [1]	1:09.93 [1]	0:58.29 [1]	0:46.36 [1]	0:34.48 [1]	0:23.01 [2]	0:34.48	
		Angela Jones		400m	400m	(0:17.21)	(0:11.64)	(0:11.64)	(0:11.93)	(0:11.88)	(0:11.47)	(0:11.20)		
2	5	BULLOO	11	64.8	0:11.33	1:39.23 [2]	1:21.84 [4]	1:10.31 [2]	0:58.60 [2]	0:46.65 [2]	0:34.81 [2]	0:23.47 [1]	0:34.81	+2
		Justin Huxtable		400m	400m	(0:17.39)	(0:11.53)	(0:11.71)	(0:11.95)	(0:11.84)	(0:11.34)	(0:11.33)		
3	7	SIR WILLIAM BRUCE	2	65.7	0:11.22	1:39.37 [3]	1:21.81 [6]	1:10.01 [6]	0:58.33 [5]	0:46.34 [5]	0:34.58 [5]	0:23.12 [5]	0:34.58	-4
		James Orman		400m	400m	(0:17.56)	(0:11.80)	(0:11.68)	(0:11.99)	(0:11.76)	(0:11.46)	(0:11.22)		
4	6	HE IS	1	65.2	0:11.39	1:39.49 [4]	1:22.17 [3]	1:10.38 [3]	0:58.74 [3]	0:46.79 [3]	0:34.94 [4]	0:23.39 [4]	0:34.94	+0
		Tegan Harrison		400m	400m	(0:17.32)	(0:11.79)	(0:11.64)	(0:11.95)	(0:11.85)	(0:11.55)	(0:11.39)		
5	4	TWO SMOKIN BARRELS	3	64.4	0:11.42	1:40.07 [5]	1:22.56 [5]	1:10.74 [5]	0:59.06 [6]	0:47.02 [6]	0:35.25 [6]	0:23.73 [6]	0:35.25	+2
		Ryan Wiggins		400m	400m	(0:17.51)	(0:11.82)	(0:11.68)	(0:12.04)	(0:11.77)	(0:11.52)	(0:11.42)		
6	1	RHYME TIME	6	65.1	0:11.45	1:40.25 [6]	1:22.94 [2]	1:11.06 [4]	0:59.37 [4]	0:47.43 [4]	0:35.61 [3]	0:24.12 [3]	0:35.61	+1
		Yvette Lewis		400m	400m	(0:17.31)	(0:11.88)	(0:11.69)	(0:11.94)	(0:11.82)	(0:11.49)	(0:11.45)		
7	11	FIRSTLUV	5	65.6	0:11.24	1:40.26 [7]	1:22.42 [7]	1:10.49 [8]	0:58.83 [7]	0:46.93 [7]	0:35.19 [8]	0:23.65 [7]	0:35.19	+0
		Samantha Collett		400m	400m	(0:17.84)	(0:11.93)	(0:11.66)	(0:11.90)	(0:11.74)	(0:11.54)	(0:11.24)		
8	13	SEEFELD	7	65.6	0:11.31	1:40.28 [8]	1:22.35 [8]	1:10.52 [7]	0:58.84 [8]	0:46.91 [8]	0:35.22 [7]	0:23.61 [8]	0:35.22	+0
		Kyle Wilson-Taylor		400m	400m	(0:17.93)	(0:11.83)	(0:11.68)	(0:11.93)	(0:11.69)	(0:11.61)	(0:11.31)		
9	8	TOP BOY	9	63.8	0:11.49	1:40.98 [9]	1:22.96 [9]	1:10.88 [9]	0:59.19 [9]	0:47.36 [9]	0:35.77 [9]	0:24.05 [9]	0:35.77	+1
		Paul Hammersley		400m	400m	(0:18.02)	(0:12.08)	(0:11.69)	(0:11.83)	(0:11.59)	(0:11.72)	(0:11.49)		
10	10	THE LOVE ROCKET	8	63.6	0:11.57	1:41.28 [10]	1:23.11 [10]	1:11.01 [10]	0:59.34 [10]	0:47.44 [10]	0:35.69 [10]	0:24.01 [10]	0:35.69	+1
		Corey Bayliss		1200m	400m	(0:18.17)	(0:12.10)	(0:11.67)	(0:11.90)	(0:11.75)	(0:11.68)	(0:11.57)		

Scratched: Savvy Lad (#2), Danezel (#9), Giveitallali (#12)

Report Created: Wed 25 January 2023 18:11 GMT+ (Note: Timing is based on position data)

[] Ranking at each section and finish .:-..- No data available at this section

NA No data available

SCN Saddle cloth number
DNF Did not finish
DNT Did not track

data processed by TRIPLESDATA

Page 9/15



Race 6: LADBROKES MATES MODE BENCHMARK 68 Handicap - 1650m



25 January 2023 - 15:38

Track Rating: Soft 6, Weather: Fine, Rail Position: +8.5 metres Entire Course.

Section Field						200m 0:11.81 (0:11.81)			Last 600m 0:34.48	
Rank	TAB	Horse/Jockey	Barrier	Top Speed [km/h]	Fastest Section		Margin			Distance Travelled [m]
1	3	TIDAL CREEK	10	65.3	0:11.20	0:11.81 [1]	1:38.78		0:34.48	
		Angela Jones		400m	400m	(0:11.81)				
2	5	BULLOO	11	64.8	0:11.33	0:12.14 [2]	2.71L		0:34.81	+2
		Justin Huxtable		400m	400m	(0:12.14)				
3	7	SIR WILLIAM BRUCE	2	65.7	0:11.22	0:11.90 [3]	3.48L		0:34.58	-4
		James Orman		400m	400m	(0:11.90)				
4	6	HE IS	1	65.2	0:11.39	0:12.00 [5]	4.14L		0:34.94	+0
		Tegan Harrison		400m	400m	(0:12.00)				
5	4	TWO SMOKIN BARRELS	3	64.4	0:11.42	0:12.31 [6]	7.56L		0:35.25	+2
		Ryan Wiggins		400m	400m	(0:12.31)				
6	1	RHYME TIME	6	65.1	0:11.45	0:12.67 [4]	8.71L		0:35.61	+1
		Yvette Lewis		400m	400m	(0:12.67)				
7	11	FIRSTLUV	5	65.6	0:11.24	0:12.41 [7]	8.74L		0:35.19	+0
		Samantha Collett		400m	400m	(0:12.41)				
8	13	SEEFELD	7	65.6	0:11.31	0:12.30 [8]	8.87L		0:35.22	+0
		Kyle Wilson-Taylor		400m	400m	(0:12.30)				
9	8	TOP BOY	9	63.8	0:11.49	0:12.56 [9]	12.9L		0:35.77	+1
		Paul Hammersley		400m	400m	(0:12.56)				
10	10	THE LOVE ROCKET	8	63.6	0:11.57	0:12.44 [10]	14.68L		0:35.69	+1
		Corey Bayliss		1200m	400m	(0:12.44)				

Scratched: Savvy Lad (#2), Danezel (#9), Giveitallali (#12)

Report Created: Wed 25 January 2023 18:11 GMT+ (Note: Timing is based on position data)

[] Ranking at each section and finish
-:---- No data available at this section

NA

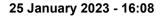
No data available at this section No data available SCN Saddle cloth number
DNF Did not finish
DNT Did not track



Page 10/15



Race 7: XXXX DRY BENCHMARK 70 Handicap - 1200m





Track Rating: Good 4, Weather: Fine, Rail Position: +8.5m Entire Course

Sectio Field 1		S				Overall 1:09.79 (0:13.60)	1000m 0:56.19 (0:11.13)	800m 0:45.06 (0:11.37)	600m 0:33.69 (0:11.36)	400m 0:22.33 (0:10.87)	200m 0:11.46 (0:11.46)		Last 600m 1:09.79	
Rank	TAB	B Horse/Jockey	Barrier	Top Speed [km/h]	Fastest Section						Margin	Margin		Distance Travelled [m]
1	7	MY SNOW QUEEN	6	68.5	0:10.87	1:09.79 [1]	0:56.19 [1]	0:45.06 [1]	0:33.69 [1]	0:22.33 [1]	0:11.46 [1]	1:09.79	0:33.69	
		Ryan Maloney		400m	400m	(0:13.60)	(0:11.13)	(0:11.37)	(0:11.36)	(0:10.87)	(0:11.46)			
2	8	MAGNITUDO Michael Murphy	8	Data was no tracked for		-)	-)	-:	-:	-:	-;,	0.25L	-(,	
3	2	BEAU IDEAL	5	67.4	0:10.83	1:10.26 [3]	0:55.93 [5]	0:44.73 [6]	0:33.67 [5]	0:22.43 [5]	0:11.60 [3]	2.77L	0:33.67	+0
		Georgina Cartwright		400m	400m	(0:14.33)	(0:11.20)	(0:11.06)	(0:11.24)	(0:10.83)	(0:11.60)			
4	11	DIVINE COURAGE Andrew Mallyon	4	Data was no tracked for		-:	-:	-:	-(,	-:	-(,	3.25L	-(,	,-
5	4	CLYDE	1	67.1	0:10.93	1:10.35 [5]	0:56.43 [2]	0:45.30 [3]	0:33.99 [3]	0:22.63 [2]	0:11.70 [2]	3.32L	0:33.99	-4
		Marnu Potgieter		1000m	400m	(0:13.92)	(0:11.13)	(0:11.31)	(0:11.36)	(0:10.93)	(0:11.70)			
6	3	ORLEANS ROCK	2	67.3	0:11.02	1:10.44 [6]	0:56.08 [6]	0:44.93 [5]	0:33.68 [6]	0:22.38 [6]	0:11.36 [6]	3.8L	0:33.68	-1
		Yvette Lewis		400m	400m	(0:14.36)	(0:11.15)	(0:11.25)	(0:11.30)	(0:11.02)	(0:11.36)			
7	5	HE KNOWS	3	67.6	0:11.04	1:10.49 [7]	0:56.28 [4]	0:45.13 [4]	0:33.97 [4]	0:22.66 [4]	0:11.62 [4]	4.1L	0:33.97	-2
		Chris Meehan		400m	400m	(0:14.21)	(0:11.15)	(0:11.16)	(0:11.31)	(0:11.04)	(0:11.62)			
8	6	EXPECTANT Jaden Lloyd	7	Data was no tracked for		-:	-:	-:	-:	-:	-:	5.09L	-:	,-
9	1	VAINLY	11	67.9	0:11.07	1:10.76 [9]	0:56.84 [3]	0:45.77 [2]	0:34.50 [2]	0:23.04 [3]	0:11.92 [5]	5.67L	0:34.50	+4
		Angela Jones		400m	1000m	(0:13.92)	(0:11.07)	(0:11.27)	(0:11.46)	(0:11.12)	(0:11.92)			

Scratched: Lucifer's Reward (#9), Vetta Velocita (#10)

Report Created: Wed 25 January 2023 18:11 GMT+ (Note: Timing is based on position data)

[] Ranking at each section and finish No data available at this section

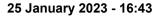
NA

No data available





Race 8: SOUTHS SPORTS CLUB Class 5 Handicap - 1350m





Track Rating: Good 4, Weather: Fine, Rail Position: +8.5 metres Entire Course.

Section Field		;				Overall 1:19.75 (0:11.42)	1200m 1:08.33 (0:10.56)	1000m 0:57.77 (0:11.23)	800m 0:46.54 (0:11.95)	600m 0:34.59 (0:11.69)	400m 0:22.90 (0:11.24)	Last 600m 0:34.59	
Rank	TAB	Horse/Jockey	Barrier	Top Speed [km/h]	Fastest Section								Distance Travelled [m]
1	12	MISS BALTIMORE	9	70.2	0:10.55	1:19.75 [1]	1:08.27 [2]	0:57.72 [2]	0:46.54 [1]	0:34.59 [1]	0:22.90 [1]	0:34.59	
		Angela Jones		1200m	1200m	(0:11.48)	(0:10.55)	(0:11.18)	(0:11.95)	(0:11.69)	(0:11.24)		
2	4	MAGIC CONQUEROR	3	68.5	0:10.74	1:20.00 [2]	1:08.58 [1]	0:57.84 [3]	0:46.53 [3]	0:34.59 [3]	0:22.91 [3]	0:34.59	-1
		Larry Cassidy		1200m	1200m	(0:11.42)	(0:10.74)	(0:11.31)	(0:11.94)	(0:11.68)	(0:11.30)		
3	11	MERIMEE	6	67.5	0:10.85	1:20.00 [3]	1:08.19 [7]	0:57.34 [7]	0:46.02 [7]	0:34.11 [7]	0:22.49 [7]	0:34.11	-2
		Jim Byrne		1200m	1200m	(0:11.81)	(0:10.85)	(0:11.32)	(0:11.91)	(0:11.62)	(0:11.13)		
4	1	VENTURA OCEAN	11	69.6	0:10.45	1:20.14 [4]	1:08.61 [4]	0:58.16 [1]	0:46.79 [2]	0:34.80 [2]	0:23.14 [2]	0:34.80	+2
		Andrew Mallyon		1200m	1200m	(0:11.53)	(0:10.45)	(0:11.37)	(0:11.99)	(0:11.66)	(0:11.30)		
5	8	CAPRI OF TUFFY	5	68.0	0:10.92	1:20.18 [5]	1:08.56 [5]	0:57.64 [6]	0:46.31 [6]	0:34.34 [6]	0:22.81 [6]	0:34.34	+0
		Ben Thompson		1200m	1200m	(0:11.62)	(0:10.92)	(0:11.33)	(0:11.97)	(0:11.53)	(0:11.19)		
6	9	CHOIR BOY	1	68.6	0:10.77	1:20.42 [6]	1:08.72 [6]	0:57.95 [5]	0:46.56 [5]	0:34.69 [5]	0:23.06 [5]	0:34.69	-1
		Samantha Collett		1200m	1200m	(0:11.70)	(0:10.77)	(0:11.39)	(0:11.87)	(0:11.63)	(0:11.26)		
7	3	HOLIDAY DREAMS	8	68.8	0:10.73	1:20.48 [7]	1:08.95 [3]	0:58.22 [4]	0:46.85 [4]	0:34.85 [4]	0:23.19 [4]	0:34.85	+0
		Jaden Lloyd		1200m	1200m	(0:11.53)	(0:10.73)	(0:11.37)	(0:12.00)	(0:11.66)	(0:11.13)		
8	13	SIR PICCOLO	7	68.2	0:10.72	1:20.94 [8]	1:08.78 [8]	0:58.06 [8]	0:46.75 [8]	0:34.91 [8]	0:23.28 [8]	0:34.91	-1
		Stephanie Thornton		1200m	1200m	(0:12.16)	(0:10.72)	(0:11.31)	(0:11.84)	(0:11.63)	(0:11.31)		
9	10	HOPEFUL STAR	10	67.9	0:10.83	1:21.24 [9]	1:09.06 [9]	0:58.23 [9]	0:46.83 [10]	0:34.98 [10]	0:23.18 [10]	0:34.98	+5
		Andrew Spinks		1200m	1200m	(0:12.18)	(0:10.83)	(0:11.40)	(0:11.85)	(0:11.80)	(0:11.13)		
10	5	CONTRITION	13	68.2	0:10.75	1:21.41 [10]	1:09.08 [10]	0:58.33 [10]	0:47.14 [9]	0:35.21 [9]	0:23.48 [9]	0:35.21	+1
		Tiffani Brooker		1200m	1200m	(0:12.33)	(0:10.75)	(0:11.19)	(0:11.93)	(0:11.73)	(0:11.38)		

Scratched: Bundyandcoke (#2), Fighting Magnus (#6), Ready For Anything (#7), Hokahey (#14)

Report Created: Wed 25 January 2023 18:11 GMT+ (Note: Timing is based on position data)

[] Ranking at each section and finish .:-..- No data available at this section

NA No data available

SCN Saddle cloth number
DNF Did not finish
DNT Did not track

data processed by TRIPLESDATA

Page 12/15



Race 8: SOUTHS SPORTS CLUB Class 5 Handicap - 1350m



25 January 2023 - 16:43

Track Rating: Good 4, Weather: Fine, Rail Position: +8.5 metres Entire Course.

 Section
 200m
 Last 600m

 Field Times
 0:11.66 (0:11.66)
 0:34.59

						(0:11.66)				
Rank	TAB	Horse/Jockey	Barrier	Top Speed [km/h]	Fastest Section		Margin			Distance Travelled [m]
1	12	MISS BALTIMORE	9	70.2	0:10.55	0:11.66 [1]	1:19.75		0:34.59	
		Angela Jones		1200m	1200m	(0:11.66)				
2	4	MAGIC CONQUEROR	3	68.5	0:10.74	0:11.61 [3]	1.43L		0:34.59	-1
		Larry Cassidy		1200m	1200m	(0:11.61)				
3	11	MERIMEE	6	67.5	0:10.85	0:11.36 [7]	1.47L		0:34.11	-2
		Jim Byrne		1200m	1200m	(0:11.36)				
4	1	VENTURA OCEAN	11	69.6	0:10.45	0:11.84 [2]	2.25L		0:34.80	+2
		Andrew Mallyon		1200m	1200m	(0:11.84)				
5	8	CAPRI OF TUFFY	5	68.0	0:10.92	0:11.62 [5]	2.49L		0:34.34	+0
		Ben Thompson		1200m	1200m	(0:11.62)				
6	9	CHOIR BOY	1	68.6	0:10.77	0:11.80 [6]	3.93L		0:34.69	-1
		Samantha Collett		1200m	1200m	(0:11.80)				
7	3	HOLIDAY DREAMS	8	68.8	0:10.73	0:12.06 [4]	4.24L		0:34.85	+0
		Jaden Lloyd		1200m	1200m	(0:12.06)				
8	13	SIR PICCOLO	7	68.2	0:10.72	0:11.97 [8]	6.99L		0:34.91	-1
		Stephanie Thornton		1200m	1200m	(0:11.97)				
9	10	HOPEFUL STAR	10	67.9	0:10.83	0:12.05 [9]	8.74L		0:34.98	+5
		Andrew Spinks		1200m	1200m	(0:12.05)				
10	5	CONTRITION	13	68.2	0:10.75	0:12.10 [10]	9.75L		0:35.21	+1
		Tiffani Brooker		1200m	1200m	(0:12.10)				

Scratched: Bundyandcoke (#2), Fighting Magnus (#6), Ready For Anything (#7), Hokahey (#14)

Report Created: Wed 25 January 2023 18:11 GMT+ (Note: Timing is based on position data)

[] Ranking at each section and finish .:-..- No data available at this section

NA No data available

SCN Saddle cloth number
DNF Did not finish
DNT Did not track



Page 13/15



Race 9: BRC MEMBERSHIP PLUS BENCHMARK 65 Handicap - 1350m



25 January 2023 - 17:24

Track Rating: Good 4, Weather: Fine, Rail Position: +8.5 metres Entire Course.

Section Field		5				Overall 1:19.64 (0:11.79)	1200m 1:07.85 (0:10.81)	1000m 0:57.04 (0:11.18)	800m 0:45.86 (0:11.48)	600m 0:34.38 (0:11.35)	400m 0:23.03 (0:11.21)	Last 600m 0:34.38	
Rank	TAB	B Horse/Jockey	Barrier	Top Speed [km/h]	Fastest Section								Distance Travelled [m]
1	8	HOKAHEY	8	67.5	0:10.82	1:19.64 [1]	1:07.36 [9]	0:56.20 [9]	0:44.91 [9]	0:33.47 [9]	0:22.20 [7]	0:33.47	
		Samantha Collett		400m	400m	(0:12.28)	(0:11.16)	(0:11.29)	(0:11.44)	(0:11.27)	(0:10.82)		
2	3	PRIME ASSET	4	67.3	0:10.81	1:19.69 [2]	1:07.90 [1]	0:57.09 [1]	0:45.91 [1]	0:34.43 [1]	0:23.08 [1]	0:34.43	+0
		Ryan Wiggins		1200m	1200m	(0:11.79)	(0:10.81)	(0:11.18)	(0:11.48)	(0:11.35)	(0:11.21)		
3	2	READY FOR ANYTHING	2	65.9	0:11.09	1:20.04 [3]	1:08.13 [3]	0:57.03 [4]	0:45.80 [3]	0:34.36 [3]	0:23.11 [3]	0:34.36	+0
		Andrew Mallyon		1000m	400m	(0:11.91)	(0:11.10)	(0:11.23)	(0:11.44)	(0:11.25)	(0:11.09)		
4	7	SEDUCTION QUEEN	6	66.3	0:11.09	1:20.38 [4]	1:08.17 [8]	0:57.08 [7]	0:45.83 [7]	0:34.38 [7]	0:23.06 [5]	0:34.38	+0
		Boris Thornton		400m	1200m	(0:12.21)	(0:11.09)	(0:11.25)	(0:11.45)	(0:11.32)	(0:11.20)		
5	11	MASTER RED	14	66.7	0:10.99	1:20.42 [5]	1:08.43 [4]	0:57.44 [3]	0:46.18 [4]	0:34.68 [4]	0:23.28 [4]	0:34.68	+1
		Larry Cassidy		1200m	1200m	(0:11.99)	(0:10.99)	(0:11.26)	(0:11.50)	(0:11.40)	(0:11.11)		
6	4	APPLE TART	7	67.7	0:10.88	1:20.58 [6]	1:08.71 [2]	0:57.83 [2]	0:46.55 [2]	0:35.04 [2]	0:23.58 [2]	0:35.04	+0
		Angela Jones		1200m	1200m	(0:11.87)	(0:10.88)	(0:11.28)	(0:11.51)	(0:11.46)	(0:11.30)		
7	15	OKALANI	5	65.8	0:11.16	1:20.64 [7]	1:08.55 [5]	0:57.39 [6]	0:46.12 [6]	0:34.66 [6]	0:23.33 [6]	0:34.66	+0
		Ben Thompson		400m	1200m	(0:12.09)	(0:11.16)	(0:11.27)	(0:11.46)	(0:11.33)	(0:11.17)		
8	13	SHAGONAROCK	9	66.4	0:11.04	1:20.87 [8]	1:08.67 [6]	0:57.63 [5]	0:46.37 [5]	0:34.89 [5]	0:23.30 [8]	0:34.89	+3
		Elione Chaves		1200m	1200m	(0:12.20)	(0:11.04)	(0:11.26)	(0:11.48)	(0:11.59)	(0:11.20)		
9	14	ROSATO	13	67.3	0:11.12	1:20.90 [9]	1:08.71 [7]	0:57.58 [8]	0:46.29 [8]	0:34.77 [8]	0:23.28 [9]	0:34.77	+3
		Jim Byrne		1200m	400m	(0:12.19)	(0:11.13)	(0:11.29)	(0:11.52)	(0:11.49)	(0:11.12)		

Scratched: Brocky (#1), Chilliwack (#5), Merseyside (#6), Roman Heir (#9), Surf Sonic (#10), Firstluv (#12)

Report Created: Wed 25 January 2023 18:11 GMT+ (Note: Timing is based on position data)

[] Ranking at each section and finish .:-..- No data available at this section

No data available at t

NA





Race 9: BRC MEMBERSHIP PLUS BENCHMARK 65 Handicap - 1350m



25 January 2023 - 17:24

Track Rating: Good 4, Weather: Fine, Rail Position: +8.5 metres Entire Course.

Section	200m	Last 600m
Field Times	0:11.82	0:34.38
	(0:11.82)	

Rank	TAB	Horse/Jockey	Barrier	Top Speed [km/h]	Fastest Section		Margin		Distance Travelled [m]
1	8	HOKAHEY	8	67.5	0:10.82	0:11.38 [5]	1:19.64	0:33.47	
		Samantha Collett		400m	400m	(0:11.38)			
2	3	PRIME ASSET	4	67.3	0:10.81	0:11.87 [1]	0.28L	0:34.43	+0
		Ryan Wiggins		1200m	1200m	(0:11.87)			
3	2	READY FOR ANYTHING	2	65.9	0:11.09	0:12.02 [2]	2.35L	0:34.36	+0
		Andrew Mallyon		1000m	400m	(0:12.02)			
4	7	SEDUCTION QUEEN	6	66.3	0:11.09	0:11.86 [7]	4.37L	0:34.38	+0
		Boris Thornton		400m	1200m	(0:11.86)			
5	11	MASTER RED	14	66.7	0:10.99	0:12.17 [4]	4.58L	0:34.68	+1
		Larry Cassidy		1200m	1200m	(0:12.17)			
6	4	APPLE TART	7	67.7	0:10.88	0:12.28 [3]	5.51L	0:35.04	+0
		Angela Jones		1200m	1200m	(0:12.28)			
7	15	OKALANI	5	65.8	0:11.16	0:12.16 [6]	5.88L	0:34.66	+0
		Ben Thompson		400m	1200m	(0:12.16)			
8	13	SHAGONAROCK	9	66.4	0:11.04	0:12.10 [8]	7.26L	0:34.89	+3
		Elione Chaves		1200m	1200m	(0:12.10)			
9	14	ROSATO	13	67.3	0:11.12	0:12.16 [9]	7.42L	0:34.77	+3
		Jim Byrne		1200m	400m	(0:12.16)			

Scratched: Brocky (#1), Chilliwack (#5), Merseyside (#6), Roman Heir (#9), Surf Sonic (#10), Firstluv (#12)

Report Created: Wed 25 January 2023 18:11 GMT+ (Note: Timing is based on position data)

[] Ranking at each section and finish .:-..- No data available at this section

NA

No data available at this sectio No data available

