

Race 1: MEKKAFEST 19 AUGUST QTIS Two-Year-Old Fillies Maiden Plate - 1200m

28 June 2023 - 12:33



Track Rating: Good 4, Weather: Fine, Rail Position: +8m Entire Course

Section Field		s				Overall 1:12.00 (0:13.55)	1000m 0:58.45 (0:11.33)	800m 0:47.12 (0:11.43)	600m 0:35.69 (0:11.64)	400m 0:24.05 (0:11.65)	200m 0:12.40 (0:12.40)		Last 600m 0:35.69	
Rank	TAE	B Horse/Jockey	Barrier	Top Speed [km/h]	Fastest Section							Margin		Distance Travelled [m]
1	6	UTOPIAN WINE	3	66.1	0:11.14	1:12.00 [1]	0:57.83 [4]	0:46.69 [4]	0:35.27 [4]	0:23.82 [2]	0:12.37 [2]	1:12.00	0:35.27	
		Ryan Maloney		1000m	1000m	(0:14.17)	(0:11.14)	(0:11.42)	(0:11.45)	(0:11.45)	(0:12.37)			
2	2	DENOTE	5	66.1	0:11.31	1:12.10 [2]	0:57.73 [6]	0:46.42 [6]	0:34.93 [6]	0:23.54 [5]	0:12.20 [3]	0.58L	0:34.93	-4
		James Orman		1000m	1000m	(0:14.37)	(0:11.31)	(0:11.49)	(0:11.39)	(0:11.34)	(0:12.20)			
3	3	ELLE MAGIC	1	65.7	0:11.33	1:12.28 [3]	0:58.73 [1]	0:47.40 [1]	0:35.97 [1]	0:24.33 [1]	0:12.68 [1]	1.66L	0:35.97	-2
		Tegan Harrison		Overall	1000m	(0:13.55)	(0:11.33)	(0:11.43)	(0:11.64)	(0:11.65)	(0:12.68)			
4	1	ARISTELLA	2	65.9	0:11.30	1:12.53 [4]	0:58.83 [2]	0:47.53 [2]	0:36.03 [2]	0:24.21 [3]	0:12.63 [4]	3.08L	0:36.03	+7
		Angela Jones		1000m	1000m	(0:13.70)	(0:11.30)	(0:11.50)	(0:11.82)	(0:11.58)	(0:12.63)			
5	5	STILETTOS	4	67.7	0:11.14	1:13.99 [5]	0:59.85 [3]	0:48.71 [3]	0:37.29 [3]	0:25.51 [4]	0:13.46 [5]	11.69L	0:37.29	+6
		Samantha Collett		1000m	1000m	(0:14.14)	(0:11.14)	(0:11.42)	(0:11.78)	(0:12.05)	(0:13.46)			
6	4	POW NOW	6	66.1	0:11.32	1:14.32 [6]	1:00.02 [5]	0:48.67 [5]	0:37.35 [5]	0:25.61 [6]	0:13.40 [6]	13.6L	0:37.35	+2
		Michael Cahill		1000m	800m	(0:14.30)	(0:11.35)	(0:11.32)	(0:11.74)	(0:12.21)	(0:13.40)			

Scratched: Wassa (#7)

Report Created: Wed 28 June 2023 17:10 GMT+10 (Note: Timing is based on position data)

[] Ranking at each section and finish No data available at this section

No data available

NA

DNF DNT





Race 2: MOUNT FRANKLIN QTIS Two-Year-Old Colts and Geldings Maiden Plate - 1200m

28 June 2023 - 13:09



Track Rating: Good 4, Weather: Fine, Rail Position: +8m Entire Course

mes					Overall 1:11.68 (0:13.58)	1000m 0:58.10 (0:11.77)	800m 0:46.33 (0:11.78)	600m 0:34.55 (0:11.49)	400m 0:23.06 (0:11.13)	200m 0:11.93 (0:11.93)		Last 600m 0:34.55	
TAB	Horse/Jockey	Barrier	Top Speed [km/h]	Fastest Section							Margin		Distance Travelled [m]
7	TOWN CRIER	5	66.8	0:11.03	1:11.68 [1]	0:58.06 [2]	0:46.15 [2]	0:34.31 [2]	0:22.96 [2]	0:11.93 [1]	1:11.68	0:34.31	
	Boris Thornton		400m	400m	(0:13.62)	(0:11.91)	(0:11.84)	(0:11.35)	(0:11.03)	(0:11.93)			
5	PAYLINE	2	67.4	0:10.99	1:11.82 [2]	0:57.96 [3]	0:46.01 [4]	0:34.22 [4]	0:22.84 [4]	0:11.85 [2]	0.83L	0:34.22	-1
	Damien Thornton		400m	400m	(0:13.86)	(0:11.95)	(0:11.79)	(0:11.38)	(0:10.99)	(0:11.85)			
3	MORE TROUBLE	7	67.4	0:11.01	1:12.34 [3]	0:58.12 [7]	0:46.16 [7]	0:34.22 [6]	0:23.21 [5]	0:12.06 [5]	3.89L	0:34.22	+0
	Ben Thompson		600m	600m	(0:14.22)	(0:11.96)	(0:11.94)	(0:11.01)	(0:11.15)	(0:12.06)			
4	MY SPY	3	65.4	0:11.47	1:12.52 [4]	0:58.94 [1]	0:47.17 [1]	0:35.39 [1]	0:23.90 [1]	0:12.43 [4]	4.93L	0:35.39	-4
	Ryan Maloney		Overall	400m	(0:13.58)	(0:11.77)	(0:11.78)	(0:11.49)	(0:11.47)	(0:12.43)			
6	REGGAE FIRE	1	65.6	0:11.26	1:13.04 [5]	0:59.15 [4]	0:47.34 [3]	0:35.55 [3]	0:24.24 [3]	0:12.98 [3]	7.97L	0:35.55	-7
	James Orman		400m	400m	(0:13.89)	(0:11.81)	(0:11.79)	(0:11.31)	(0:11.26)	(0:12.98)			
1	AUTUMN SONG	6	65.1	0:11.31	1:13.37 [6]	0:59.18 [5]	0:47.40 [5]	0:35.38 [5]	0:24.07 [6]	0:12.58 [6]	9.91L	0:35.38	+1
	Samantha Collett		600m	600m	(0:14.19)	(0:11.78)	(0:12.02)	(0:11.31)	(0:11.49)	(0:12.58)			
2	CLUBHOUSE	4	64.7	0:11.31	1:13.46 [7]	0:59.27 [6]	0:47.39 [6]	0:35.33 [7]	0:24.02 [7]	0:12.54 [7]	10.45L	0:35.33	-3
	Michael Cahill		600m	600m	(0:14.19)	(0:11.88)	(0:12.06)	(0:11.31)	(0:11.48)	(0:12.54)			
	TAB 7 5 3 4 6	TAB Horse/Jockey 7 TOWN CRIER Boris Thornton 5 PAYLINE Damien Thornton 3 MORE TROUBLE Ben Thompson 4 MY SPY Ryan Maloney 6 REGGAE FIRE James Orman 1 AUTUMN SONG Samantha Collett 2 CLUBHOUSE	TAB Horse/Jockey Barrier 7 TOWN CRIER 5 Boris Thornton 5 PAYLINE 2 Damien Thornton 3 MORE TROUBLE 7 Ben Thompson 4 MY SPY 3 Ryan Maloney 6 REGGAE FIRE 1 James Orman 1 AUTUMN SONG 6 Samantha Collett 2 CLUBHOUSE 4	TAB Horse/Jockey Barrier Top Speed [km/h] 7 TOWN CRIER 5 66.8 Boris Thornton 400m 5 PAYLINE Damien Thornton 2 67.4 Ben Thompson 600m 4 MY SPY Ryan Maloney 3 65.4 Coverall 6 REGGAE FIRE Dames Orman 1 65.6 James Orman 400m 1 AUTUMN SONG Samantha Collett 6 65.1 2 CLUBHOUSE 4 64.7	TAB Horse/Jockey Barrier [km/h] Top Speed [km/h] Fastest Section 7 TOWN CRIER 5 66.8 0:11.03 Boris Thornton 400m 400m 5 PAYLINE Damien Thornton 2 67.4 0:10.99 Damien Thornton 400m 400m 3 MORE TROUBLE 7 67.4 0:11.01 Ben Thompson 600m 600m 4 MY SPY 3 65.4 0:11.47 Ryan Maloney Overall 400m 6 REGGAE FIRE 1 65.6 0:11.26 James Orman 400m 400m 1 AUTUMN SONG 6 65.1 0:11.31 Samantha Collett 600m 600m 2 CLUBHOUSE 4 64.7 0:11.31	TAB Horse/Jockey Barrier Top Speed [km/h] Fastest Section 7 TOWN CRIER 5 66.8 0:11.03 1:11.68 [1] Boris Thornton 400m 400m (0:13.62) 5 PAYLINE 2 67.4 0:10.99 1:11.82 [2] Damien Thornton 400m 400m (0:13.86) 3 MORE TROUBLE 7 67.4 0:11.01 1:12.34 [3] Ben Thompson 600m 600m (0:14.22) 4 MY SPY 3 65.4 0:11.47 1:12.52 [4] Ryan Maloney Overall 400m (0:13.58) 6 REGGAE FIRE 1 65.6 0:11.26 1:13.04 [5] James Orman 400m 400m (0:13.89) 1 AUTUMN SONG 6 65.1 0:11.31 1:13.37 [6] Samantha Collett 600m 600m (0:14.19) 2 CLUBHOUSE 4 64.7 0:11.31 1:13.46 [7]	TAB Horse/Jockey Barrier Top Speed Fastest Section	TAB Horse/Jockey Barrier Top Speed [km/h] Fastest Section TOWN CRIER 5 66.8 0:11.03 1:11.68 [1] 0:58.06 [2] 0:46.15 [2] Boris Thornton 400m 400m (0:13.62) (0:11.91) (0:11.84) 5 PAYLINE 2 67.4 0:10.99 1:11.82 [2] 0:57.96 [3] 0:46.01 [4] Damien Thornton 400m 400m (0:13.86) (0:11.95) (0:11.79) 3 MORE TROUBLE 7 67.4 0:11.01 1:12.34 [3] 0:58.12 [7] 0:46.16 [7] Ben Thompson 600m 600m (0:14.22) (0:11.96) (0:11.94) 4 MY SPY 3 65.4 0:11.47 1:12.52 [4] 0:58.94 [1] 0:47.17 [1] Ryan Maloney Overall 400m (0:13.58) (0:11.77) (0:11.78) 6 REGGAE FIRE 1 65.6 0:11.26 1:13.04 [5] 0:59.15 [4] 0:47.34 [3] James Orman 400m 400m (0:13.89) (0:11.81) (0:11.79) 1 AUTUMN SONG 6 65.1 0:11.31 1:13.37 [6] 0:59.18 [5] 0:47.40 [5] Samantha Collett 600m 600m (0:14.19) (0:11.78) (0:12.02) 2 CLUBHOUSE 4 64.7 0:11.31 1:13.46 [7] 0:59.27 [6] 0:47.39 [6]	TAB Horse/Jockey Barrier Top Speed Fastest Section TOWN CRIER 5 66.8 0:11.03 1:11.68 1] 0:58.06 2] 0:46.15 2] 0:34.31 2]	Table Top Speed Fastest Section Top Speed Fastest Section Town Crier Town	Table Horse/Jockey Barrier Top Speed Fastest F	Table	

Report Created: Wed 28 June 2023 17:10 GMT+10 (Note: Timing is based on position data)



Ranking at each section and finish No data available at this section

No data available

SCN Saddle cloth number

DNF Di

Did not finish Did not track





Race 3: XXXX DRY QTIS Three-Year-Old Maiden Plate - 1600m





Track Rating: Good 4, Weather: Fine, Rail Position: +8m Entire Course

Section Field		3				Overall 1:38.78 (0:13.86)	1400m 1:24.92 (0:11.36)	1200m 1:13.56 (0:12.01)	1000m 1:01.55 (0:12.87)	800m 0:48.68 (0:12.62)	600m 0:36.06 (0:12.20)	400m 0:23.86 (0:11.62)	Last 600m 0:36.06	
Rank	TAB	B Horse/Jockey	Barrier	Top Speed [km/h]	Fastest Section									Distance Travelled [m]
1	1	CYGNET RIVER	10	64.7	0:11.46	1:38.78 [1]	1:24.31 [10]	1:12.66 [9]	1:00.60 [9]	0:47.74 [9]	0:35.38 [9]	0:23.46 [7]	0:35.38	
		Damien Thornton		400m	400m	(0:14.47)	(0:11.65)	(0:12.06)	(0:12.86)	(0:12.36)	(0:11.92)	(0:11.46)		
2	4	FINE AND RARE	6	65.0	0:11.36	1:38.83 [2]	1:24.97 [1]	1:13.61 [1]	1:01.60 [1]	0:48.73 [1]	0:36.11 [1]	0:23.91 [1]	0:36.11	-6
		Michael Murphy		1400m	1400m	(0:13.86)	(0:11.36)	(0:12.01)	(0:12.87)	(0:12.62)	(0:12.20)	(0:11.62)		
3	11	GURU CLASS	5	64.3	0:11.52	1:38.88 [3]	1:24.89 [2]	1:13.35 [3]	1:01.21 [3]	0:48.25 [4]	0:35.70 [4]	0:23.76 [3]	0:35.70	-1
		Corey Bayliss		1400m	400m	(0:13.99)	(0:11.54)	(0:12.14)	(0:12.96)	(0:12.55)	(0:11.94)	(0:11.52)		
4	5	NAPA VALLEY	13	66.3	0:11.28	1:39.01 [4]	1:25.01 [3]	1:13.73 [2]	1:01.69 [2]	0:48.85 [2]	0:36.20 [2]	0:24.08 [2]	0:36.20	+1
		Andrew Mallyon		1400m	1400m	(0:14.00)	(0:11.28)	(0:12.04)	(0:12.84)	(0:12.65)	(0:12.12)	(0:11.63)		
5	8	AHOY	3	63.0	0:11.64	1:39.12 [5]	1:25.12 [4]	1:13.44 [4]	1:01.41 [4]	0:48.68 [3]	0:36.10 [3]	0:23.98 [4]	0:36.10	-8
		Mark Du Plessis		400m	400m	(0:14.00)	(0:11.68)	(0:12.03)	(0:12.73)	(0:12.58)	(0:12.12)	(0:11.64)		
6	15	SMOOTH TORQUE	7	63.7	0:11.47	1:39.17 [6]	1:24.92 [8]	1:13.23 [8]	1:01.07 [8]	0:48.03 [10]	0:35.83 [8]	0:23.86 [6]	0:35.83	-3
		Martin Harley		400m	400m	(0:14.25)	(0:11.69)	(0:12.16)	(0:13.04)	(0:12.20)	(0:11.97)	(0:11.47)		
7	14	SIGNITA	12	64.6	0:11.47	1:39.18 [7]	1:24.62 [12]	1:13.00 [11]	1:00.88 [11]	0:47.94 [13]	0:35.59 [11]	0:23.63 [10]	0:35.59	-2
		Kyle Wilson-Taylor		Overall	400m	(0:14.56)	(0:11.62)	(0:12.12)	(0:12.94)	(0:12.35)	(0:11.96)	(0:11.47)		
8	13	QUEENSWAY	9	64.4	0:11.48	1:39.27 [8]	1:25.08 [7]	1:13.52 [5]	1:01.54 [5]	0:48.52 [6]	0:35.95 [7]	0:24.01 [5]	0:35.95	+5
		Angela Jones		600m	400m	(0:14.19)	(0:11.56)	(0:11.98)	(0:13.02)	(0:12.57)	(0:11.94)	(0:11.48)		
9	7	WHIZ BY	8	63.9	0:11.66	1:39.33 [9]	1:25.23 [5]	1:13.47 [7]	1:01.32 [7]	0:48.51 [7]	0:36.10 [5]	0:24.01 [8]	0:36.10	-3
		Justin Huxtable		Overall	400m	(0:14.10)	(0:11.76)	(0:12.15)	(0:12.81)	(0:12.41)	(0:12.09)	(0:11.66)		
10	12	LADY MATILDA	2	62.9	0:11.61	1:39.49 [10]	1:25.00 [11]	1:13.02 [12]	1:01.10 [13]	0:48.28 [11]	0:35.80 [12]	0:23.94 [11]	0:35.80	+2
		Samantha Collett		400m	400m	(0:14.49)	(0:11.98)	(0:11.92)	(0:12.82)	(0:12.48)	(0:11.86)	(0:11.61)		

Scratched: Sir Randolph (#6), Cavalla Bella (#9), Deferential (#2)

Report Created: Wed 28 June 2023 17:10 GMT+10 (Note: Timing is based on position data)

[] Ranking at each section and finish .:-..- No data available at this section

NA No data available

SCN Saddle cloth number
DNF Did not finish

DNT Did not track





Race 3: XXXX DRY QTIS Three-Year-Old Maiden Plate - 1600m



28 June 2023 - 13:43

Track Rating: Good 4, Weather: Fine, Rail Position: +8m Entire Course

Section Field		5				Overall 1:38.78 (0:13.86)	1400m 1:24.92 (0:11.36)	1200m 1:13.56 (0:12.01)	1000m 1:01.55 (0:12.87)	800m 0:48.68 (0:12.62)	600m 0:36.06 (0:12.20)	400m 0:23.86 (0:11.62)	Last 600m 0:36.06	
Rank	TAE	B Horse/Jockey	Barrier	Top Speed [km/h]	Fastest Section									Distance Travelled [m]
11	10	FRIJOLES	15	64.1	0:11.65	1:39.57 [11]	1:24.68 [13]	1:13.03 [13]	1:01.19 [12]	0:48.35 [12]	0:35.87 [13]	0:23.93 [13]	0:35.87	-5
		Melea Castle		1400m	1400m	(0:14.89)	(0:11.65)	(0:11.84)	(0:12.84)	(0:12.48)	(0:11.94)	(0:11.65)		
12	3	EASILY AMUSED	4	62.8	0:11.68	1:39.72 [12]	1:25.55 [6]	1:13.87 [6]	1:01.79 [6]	0:49.01 [5]	0:36.46 [6]	0:24.34 [9]	0:36.46	-7
		Jake Bayliss		400m	1400m	(0:14.17)	(0:11.68)	(0:12.08)	(0:12.78)	(0:12.55)	(0:12.12)	(0:11.68)		
13	16	BRAMBLE BAY	1	62.2	0:11.76	1:40.95 [13]	1:26.55 [9]	1:14.79 [10]	1:02.70 [10]	0:49.94 [8]	0:37.55 [10]	0:25.33 [12]	0:37.55	-8
		Luke Tarrant		1400m	1400m	(0:14.40)	(0:11.76)	(0:12.09)	(0:12.76)	(0:12.39)	(0:12.22)	(0:12.02)		

Scratched: Sir Randolph (#6), Cavalla Bella (#9), Deferential (#2)



[] Ranking at each section and finish

No data available

NA

No data available at this section

Report Created: Wed 28 June 2023 17:10 GMT+10 (Note: Timing is based on position data)

SCN

Saddle cloth number

DNF Did not finishDNT Did not track





Race 3: XXXX DRY QTIS Three-Year-Old Maiden Plate - 1600m



28 June 2023 - 13:43

Track Rating: Good 4, Weather: Fine, Rail Position: +8m Entire Course

Section	200m	Last 600m
Field Times	0:12.24	0:36.06
	(0:12.24)	

						,			
Rank	TAB	Horse/Jockey	Barrier	Top Speed [km/h]	Fastest Section		Margin		Distance Travelled [m]
1	1	CYGNET RIVER	10	64.7	0:11.46	0:12.00 [6]	1:38.78	0:35.38	
		Damien Thornton		400m	400m	(0:12.00)			
2	4	FINE AND RARE	6	65.0	0:11.36	0:12.29 [1]	0.26L	0:36.11	-6
		Michael Murphy		1400m	1400m	(0:12.29)			
3	11	GURU CLASS	5	64.3	0:11.52	0:12.24 [3]	0.55L	0:35.70	-1
		Corey Bayliss		1400m	400m	(0:12.24)			
4	5	NAPA VALLEY	13	66.3	0:11.28	0:12.45 [2]	1.35L	0:36.20	+1
		Andrew Mallyon		1400m	1400m	(0:12.45)			
5	8	AHOY	3	63.0	0:11.64	0:12.34 [5]	1.99L	0:36.10	-8
		Mark Du Plessis		400m	400m	(0:12.34)			
6	15	SMOOTH TORQUE	7	63.7	0:11.47	0:12.39 [6]	2.28L	0:35.83	-3
		Martin Harley		400m	400m	(0:12.39)			
7	14	SIGNITA	12	64.6	0:11.47	0:12.16 [9]	2.3L	0:35.59	-2
		Kyle Wilson-Taylor		Overall	400m	(0:12.16)			
8	13	QUEENSWAY	9	64.4	0:11.48	0:12.53 [4]	2.83L	0:35.95	+5
		Angela Jones		600m	400m	(0:12.53)			
9	7	WHIZ BY	8	63.9	0:11.66	0:12.35 [8]	3.19L	0:36.10	-3
		Justin Huxtable		Overall	400m	(0:12.35)			
10	12	LADY MATILDA	2	62.9	0:11.61	0:12.33 [11]	4.14L	0:35.80	+2
		Samantha Collett		400m	400m	(0:12.33)			

Scratched: Sir Randolph (#6), Cavalla Bella (#9), Deferential (#2)

Report Created: Wed 28 June 2023 17:10 GMT+10 (Note: Timing is based on position data)

[] Ranking at each section and finish .:-..- No data available at this section

NA

No data available at this sect
No data available

SCN Saddle cloth number
DNF Did not finish
DNT Did not track



Page 5/19



Race 3: XXXX DRY QTIS Three-Year-Old Maiden Plate - 1600m



28 June 2023 - 13:43

Track Rating: Good 4, Weather: Fine, Rail Position: +8m Entire Course

Section Field		5				200m 0:12.24 (0:12.24)			Last 600m 0:36.06	
Rank	TAE	3 Horse/Jockey	Barrier	Top Speed [km/h]	Fastest Section		Margin			Distance Travelled [m]
11	10	FRIJOLES	15	64.1	0:11.65	0:12.28 [12]	4.65L		0:35.87	-5
		Melea Castle		1400m	1400m	(0:12.28)				
12	3	EASILY AMUSED	4	62.8	0:11.68	0:12.66 [10]	5.52L		0:36.46	-7
		Jake Bayliss		400m	1400m	(0:12.66)				
13	16	BRAMBLE BAY	1	62.2	0:11.76	0:13.31 [13]	12.74L		0:37.55	-8
		Luke Tarrant		1400m	1400m	(0:13.31)				

Scratched: Sir Randolph (#6), Cavalla Bella (#9), Deferential (#2)

Report Created: Wed 28 June 2023 17:10 GMT+10 (Note: Timing is based on position data)

[] Ranking at each section and finish:---- No data available at this sectionNA No data available





Race 4: SKY RACING QTIS BENCHMARK 72 Handicap - 2212m





Track Rating: Good 4, Weather: Fine, Rail Position: +8m Entire Course

Sectio Field 1						Overall 2:21.80 (0:17.63)	2000m 2:04.17 (0:12.88)	1800m 1:51.29 (0:13.18)	1600m 1:38.11 (0:12.38)	1400m 1:25.73 (0:11.94)	1200m 1:13.79 (0:12.44)	1000m 1:01.35 (0:12.76)	Last 600m 0:36.45	
Rank	TAB	Horse/Jockey	Barrier	Top Speed [km/h]	Fastest Section									Distance Travelled [m]
1	4	INUWASHI	3	63.5	0:11.70	2:21.80 [1]	2:02.71 [9]	1:50.00 [9]	1:36.85 [9]	1:24.61 [8]	1:12.82 [8]	1:00.47 [8]	0:35.96	
		Ben Thompson		600m	600m	(0:19.09)	(0:12.71)	(0:13.15)	(0:12.24)	(0:11.79)	(0:12.35)	(0:12.46)		
2	5	CHERNAK	7	64.5	0:11.36	2:21.92 [2]	2:03.22 [8]	1:50.43 [8]	1:37.29 [8]	1:24.56 [9]	1:12.59 [9]	1:00.19 [9]	0:35.59	-3
		James Orman		600m	400m	(0:18.70)	(0:12.79)	(0:13.14)	(0:12.73)	(0:11.97)	(0:12.40)	(0:12.46)		
3	6	GLEN MASSEY	1	62.1	0:11.72	2:22.00 [3]	2:04.04 [3]	1:51.20 [3]	1:38.04 [3]	1:25.36 [5]	1:13.45 [5]	1:01.05 [5]	0:36.14	-13
		Luke Tarrant		400m	600m	(0:17.96)	(0:12.84)	(0:13.16)	(0:12.68)	(0:11.91)	(0:12.40)	(0:12.68)		
4	3	MASTER MARKO	5	62.7	0:11.77	2:22.01 [4]	2:04.38 [1]	1:51.50 [1]	1:38.32 [1]	1:25.86 [2]	1:13.77 [3]	1:01.37 [3]	0:36.39	-10
		Jaden Lloyd		400m	600m	(0:17.63)	(0:12.88)	(0:13.18)	(0:12.46)	(0:12.09)	(0:12.40)	(0:12.75)		
5	2	GO MILLO	9	62.5	0:11.71	2:22.10 [5]	2:03.61 [6]	1:50.65 [7]	1:37.54 [7]	1:25.26 [6]	1:13.39 [6]	1:01.02 [6]	0:36.17	-2
		Larry Cassidy		600m	600m	(0:18.49)	(0:12.96)	(0:13.11)	(0:12.28)	(0:11.87)	(0:12.37)	(0:12.62)		
6	8	ADALISSA	4	63.1	0:11.80	2:22.17 [6]	2:04.36 [2]	1:51.59 [2]	1:38.42 [2]	1:25.83 [4]	1:13.75 [4]	1:01.35 [4]	0:36.46	-12
		Mark Du Plessis		600m	600m	(0:17.81)	(0:12.77)	(0:13.17)	(0:12.59)	(0:12.08)	(0:12.40)	(0:12.73)		
7	9	COLLECTION POINT	2	62.0	0:11.88	2:22.89 [7]	2:04.47 [5]	1:51.76 [5]	1:38.77 [5]	1:26.82 [1]	1:14.88 [1]	1:02.44 [1]	0:37.54	-14
		Damien Thornton		1600m	600m	(0:18.42)	(0:12.71)	(0:12.99)	(0:11.95)	(0:11.94)	(0:12.44)	(0:12.76)		
8	1	PEPPER'S GHOST	8	63.3	0:11.91	2:23.88 [8]	2:05.77 [4]	1:52.95 [4]	1:39.82 [4]	1:27.64 [3]	1:15.70 [2]	1:03.36 [2]	0:38.40	-3
		Jake Bayliss		1600m	600m	(0:18.11)	(0:12.82)	(0:13.13)	(0:12.18)	(0:11.94)	(0:12.34)	(0:12.73)		
9	7	REFLECTING IMAGE	6	61.9	0:11.87	2:42.21 [9]	2:23.56 [7]	2:11.01 [6]	1:57.92 [6]	1:45.22 [7]	1:33.35 [7]	1:20.95 [7]	0:55.10	-9
		Samantha Collett		1400m	1400m	(0:18.65)	(0:12.55)	(0:13.09)	(0:12.70)	(0:11.87)	(0:12.40)	(0:12.68)		

Report Created: Wed 28 June 2023 17:10 GMT+10 (Note: Timing is based on position data)

[] Ranking at each section and finish
---- No data available at this section

NA

No data available at this section No data available





Race 4: SKY RACING QTIS BENCHMARK 72 Handicap - 2212m



28 June 2023 - 14:19

Track Rating: Good 4, Weather: Fine, Rail Position: +8m Entire Course

Section Field						800m 0:48.59 (0:12.14)	600m 0:36.45 (0:11.88)	400m 0:24.57 (0:12.05)	200m 0:12.52 (0:12.52)		Last 600m 0:36.45	
Rank	TAB	Horse/Jockey	Barrier	Top Speed [km/h]	Fastest Section					Margin		Distance Travelled [m]
1	4	INUWASHI	3	63.5	0:11.70	0:48.01 [7]	0:35.96 [5]	0:24.26 [5]	0:12.51 [2]	2:21.80	0:35.96	
		Ben Thompson		600m	600m	(0:12.05)	(0:11.70)	(0:11.75)	(0:12.51)			
2	5	CHERNAK	7	64.5	0:11.36	0:47.73 [9]	0:35.59 [8]	0:24.00 [8]	0:12.64 [1]	0.71L	0:35.59	-3
		James Orman		600m	400m	(0:12.14)	(0:11.59)	(0:11.36)	(0:12.64)			
3	6	GLEN MASSEY	1	62.1	0:11.72	0:48.37 [5]	0:36.14 [6]	0:24.42 [6]	0:12.53 [5]	1.17L	0:36.14	-13
		Luke Tarrant		400m	600m	(0:12.23)	(0:11.72)	(0:11.89)	(0:12.53)			
4	3	MASTER MARKO	5	62.7	0:11.77	0:48.62 [3]	0:36.39 [3]	0:24.62 [3]	0:12.66 [3]	1.22L	0:36.39	-10
		Jaden Lloyd		400m	600m	(0:12.23)	(0:11.77)	(0:11.96)	(0:12.66)			
5	2	GO MILLO	9	62.5	0:11.71	0:48.40 [6]	0:36.17 [7]	0:24.46 [7]	0:12.56 [7]	1.79L	0:36.17	-2
		Larry Cassidy		600m	600m	(0:12.23)	(0:11.71)	(0:11.90)	(0:12.56)			
6	8	ADALISSA	4	63.1	0:11.80	0:48.62 [4]	0:36.46 [4]	0:24.66 [4]	0:12.70 [4]	2.17L	0:36.46	-12
		Mark Du Plessis		600m	600m	(0:12.16)	(0:11.80)	(0:11.96)	(0:12.70)			
7	9	COLLECTION POINT	2	62.0	0:11.88	0:49.68 [1]	0:37.54 [1]	0:25.66 [1]	0:13.41 [6]	6.38L	0:37.54	-14
		Damien Thornton		1600m	600m	(0:12.14)	(0:11.88)	(0:12.25)	(0:13.41)			
8	1	PEPPER'S GHOST	8	63.3	0:11.91	0:50.63 [2]	0:38.40 [2]	0:26.49 [2]	0:14.19 [8]	12.22L	0:38.40	-3
		Jake Bayliss		1600m	600m	(0:12.23)	(0:11.91)	(0:12.30)	(0:14.19)			
9	7	REFLECTING IMAGE	6	61.9	0:11.87	1:08.27 [8]	0:55.10 [9]	0:40.16 [9]	0:22.23 [9]	120.07L	0:55.10	-9
		Samantha Collett		1400m	1400m	(0:13.17)	(0:14.94)	(0:17.93)	(0:22.23)			

Report Created: Wed 28 June 2023 17:10 GMT+10 (Note: Timing is based on position data)

[] Ranking at each section and finish

NA

No data available at this section No data available





Race 5: BRC MEMBERSHIP ON SALE NOW BENCHMARK 70 Handicap - 1000m

28 June 2023 - 14:53



Track Rating: Good 4, Weather: Fine, Rail Position: +8m Entire Course

Section Field						Overall 0:57.96 (0:13.49)	800m 0:44.47 (0:10.83)	600m 0:33.64 (0:11.01)	400m 0:22.63 (0:10.94)	200m 0:11.69 (0:11.69)		Last 600m 0:33.64	
Rank	TAB	Horse/Jockey	Barrier	Top Speed [km/h]	Fastest Section						Margin		Distance Travelled [m]
1	9	READY FOR ANYTHING	5	68.3	0:10.79	0:57.96 [1]	0:44.01 [7]	0:33.12 [7]	0:22.29 [7]	0:11.50 [8]	0:57.96	0:33.12	
		Ben Thompson		400m	400m	(0:13.95)	(0:10.89)	(0:10.83)	(0:10.79)	(0:11.50)			
2	3	PARK AVENUE	4	67.8	0:10.77	0:58.16 [2]	0:44.49 [3]	0:33.57 [5]	0:22.64 [6]	0:11.87 [2]	1.17L	0:33.57	+2
		Ryan Maloney		400m	400m	(0:13.67)	(0:10.92)	(0:10.93)	(0:10.77)	(0:11.87)			
3	8	POWER BOOM	10	68.9	0:10.64	0:58.18 [3]	0:44.11 [8]	0:33.20 [8]	0:22.38 [8]	0:11.74 [7]	1.32L	0:33.20	+4
		Damien Thornton		400m	400m	(0:14.07)	(0:10.91)	(0:10.82)	(0:10.64)	(0:11.74)			
4	4	BEPPE	1	68.0	0:10.83	0:58.33 [4]	0:44.61 [6]	0:33.77 [4]	0:22.89 [4]	0:12.06 [1]	2.17L	0:33.77	-3
		Martin Harley		400m	400m	(0:13.72)	(0:10.84)	(0:10.88)	(0:10.83)	(0:12.06)			
5	7	KNOCKKNEE	6	68.2	0:10.85	0:58.38 [5]	0:44.66 [5]	0:33.79 [6]	0:22.94 [5]	0:12.07 [3]	2.49L	0:33.79	+1
		Justin Huxtable		400m	600m	(0:13.72)	(0:10.87)	(0:10.85)	(0:10.87)	(0:12.07)			
6	11	SHADOW OF TIME	7	68.9	0:10.68	0:58.42 [6]	0:44.16 [9]	0:33.28 [9]	0:22.32 [10]	0:11.64 [10]	2.7L	0:33.28	+4
		Boris Thornton		800m	400m	(0:14.26)	(0:10.88)	(0:10.96)	(0:10.68)	(0:11.64)			
7	6	ROLL UP	2	68.9	0:10.79	0:58.65 [7]	0:44.39 [10]	0:33.45 [10]	0:22.66 [9]	0:11.87 [9]	4.04L	0:33.45	-2
		James Orman		400m	600m	(0:14.26)	(0:10.94)	(0:10.79)	(0:10.79)	(0:11.87)			
8	2	RIGEL STAR	8	68.1	0:10.82	0:58.69 [8]	0:45.19 [2]	0:34.37 [1]	0:23.36 [1]	0:12.25 [5]	4.33L	0:34.37	+3
		Andrew Mallyon		Overall	800m	(0:13.50)	(0:10.82)	(0:11.01)	(0:11.11)	(0:12.25)			
9	10	BARONESSA	3	68.1	0:10.88	0:58.77 [9]	0:45.28 [1]	0:34.40 [2]	0:23.43 [2]	0:12.33 [6]	4.8L	0:34.40	+0
		Samantha Collett		800m	800m	(0:13.49)	(0:10.88)	(0:10.97)	(0:11.10)	(0:12.33)			
10	1	BROKEN HERO	9	69.4	0:10.75	0:58.89 [10]	0:45.22 [3]	0:34.47 [3]	0:23.51 [3]	0:12.46 [4]	5.46L	0:34.47	+3
		Minonette Kennedy		800m	800m	(0:13.67)	(0:10.75)	(0:10.96)	(0:11.05)	(0:12.46)			

Scratched: Never Say Nay (#5)

NA

Report Created: Wed 28 June 2023 17:10 GMT+10 (Note: Timing is based on position data)

[] Ranking at each section and finish
No data available at this section

No data available at this section No data available SCN Saddle cloth number
DNF Did not finish
DNT Did not track



Page 9/19



Race 6: LADBROKES ODDS SURGE Maiden Plate - 1400m





Track Rating: Good 4, Weather: Fine, Rail Position: +8m Entire Course

Section Field						Overall 1:24.54 (0:13.57)	1200m 1:10.97 (0:11.12)	1000m 0:59.85 (0:11.84)	800m 0:48.01 (0:11.99)	600m 0:36.02 (0:12.13)	400m 0:23.89 (0:11.72)	Last 600m 0:36.02	
Rank	TAB	Horse/Jockey	Barrier	Top Speed [km/h]	Fastest Section								Distance Travelled [m]
1	13	OCEAN ZAR	14	64.9	0:11.27	1:24.54 [1]	1:09.74 [13]	0:58.39 [12]	0:46.79 [12]	0:35.07 [10]	0:23.42 [8]	0:35.07	
		Ben Thompson		1200m	400m	(0:14.80)	(0:11.35)	(0:11.60)	(0:11.72)	(0:11.65)	(0:11.27)		
2	9	KOKONOTSU	5	65.1	0:11.30	1:24.75 [2]	1:11.00 [3]	0:59.70 [4]	0:47.87 [4]	0:35.83 [4]	0:23.87 [3]	0:35.83	-3
		Ryan Maloney		Overall	1200m	(0:13.75)	(0:11.30)	(0:11.83)	(0:12.04)	(0:11.96)	(0:11.49)		
3	7	DEFERENTIAL	9	65.8	0:11.28	1:24.85 [3]	1:10.35 [10]	0:59.07 [10]	0:47.22 [11]	0:35.33 [11]	0:23.62 [9]	0:35.33	-1
		Boris Thornton		400m	1200m	(0:14.50)	(0:11.28)	(0:11.85)	(0:11.89)	(0:11.71)	(0:11.30)		
4	5	AMMAND	11	65.4	0:11.40	1:24.87 [4]	1:10.86 [5]	0:59.46 [5]	0:47.74 [5]	0:35.78 [5]	0:23.76 [7]	0:35.78	-6
		Martin Harley		Overall	1200m	(0:14.01)	(0:11.40)	(0:11.72)	(0:11.96)	(0:12.02)	(0:11.51)		
5	3	COUNTER COMMAND	15	65.4	0:11.32	1:24.99 [5]	1:10.88 [6]	0:59.56 [6]	0:47.70 [6]	0:35.86 [7]	0:23.89 [6]	0:35.86	-3
		Justin Huxtable		Overall	1200m	(0:14.11)	(0:11.32)	(0:11.86)	(0:11.84)	(0:11.97)	(0:11.55)		
6	12	ECHO HUNTER	6	65.1	0:11.38	1:25.07 [6]	1:10.84 [8]	0:59.46 [8]	0:47.64 [8]	0:35.65 [8]	0:23.83 [10]	0:35.65	-12
		Jaden Lloyd		1200m	1200m	(0:14.23)	(0:11.38)	(0:11.82)	(0:11.99)	(0:11.82)	(0:11.60)		
7	10	KIND WISH	10	64.9	0:11.34	1:25.07 [7]	1:10.87 [7]	0:59.53 [7]	0:47.62 [9]	0:35.64 [9]	0:23.75 [11]	0:35.64	+2
		Larry Cassidy		Overall	1200m	(0:14.20)	(0:11.34)	(0:11.91)	(0:11.98)	(0:11.89)	(0:11.44)		
8	4	HAPPISBURGH	12	66.0	0:11.28	1:25.13 [8]	1:10.72 [9]	0:59.44 [9]	0:47.81 [7]	0:36.00 [6]	0:24.12 [5]	0:36.00	+5
		Kyle Wilson-Taylor		1200m	1200m	(0:14.41)	(0:11.28)	(0:11.63)	(0:11.81)	(0:11.88)	(0:11.61)		
9	18	LOVE TONIGHT	4	66.4	0:11.11	1:25.14 [9]	1:11.31 [4]	1:00.20 [3]	0:48.39 [3]	0:36.37 [3]	0:24.31 [2]	0:36.37	-7
		Angela Jones		Overall	1200m	(0:13.83)	(0:11.11)	(0:11.81)	(0:12.02)	(0:12.06)	(0:11.76)		
10	16	JESTER STATEMENT	1	65.4	0:11.27	1:25.53 [10]	1:11.01 [11]	0:59.74 [11]	0:48.03 [10]	0:35.96 [12]	0:24.15 [13]	0:35.96	-6
		Jason Taylor		1200m	1200m	(0:14.52)	(0:11.27)	(0:11.71)	(0:12.07)	(0:11.81)	(0:11.61)		

Scratched: Caerus (#1), Brand New (#6), Peony Surprise (#14), Smooth Torque (#15), Fine And Rare (#8)

Report Created: Wed 28 June 2023 17:10 GMT+10 (Note: Timing is based on position data)

[] Ranking at each section and finish No data available at this section

No data available NA

SCN Saddle cloth number DNF Did not finish

DNT Did not track



Page 10/19



Race 6: LADBROKES ODDS SURGE Maiden Plate - 1400m



28 June 2023 - 15:29

Track Rating: Good 4, Weather: Fine, Rail Position: +8m Entire Course

Section Field		s				Overall 1:24.54 (0:13.57)	1200m 1:10.97 (0:11.12)	1000m 0:59.85 (0:11.84)	800m 0:48.01 (0:11.99)	600m 0:36.02 (0:12.13)	400m 0:23.89 (0:11.72)	Last 600m 0:36.02	
Rank	TAB	Horse/Jockey	Barrier	Top Speed [km/h]	Fastest Section								Distance Travelled [m]
11	11	PUCCINI DREAM	8	65.1	0:11.42	1:25.67 [11]	1:10.91 [12]	0:59.49 [13]	0:47.72 [13]	0:35.99 [13]	0:24.29 [12]	0:35.99	-3
		Samantha Collett		1200m	1200m	(0:14.76)	(0:11.42)	(0:11.77)	(0:11.73)	(0:11.70)	(0:11.75)		
12	17	MILTON ROAD	2	66.1	0:11.12	1:25.96 [12]	1:12.39 [1]	1:01.27 [1]	0:49.43 [1]	0:37.44 [1]	0:25.31 [1]	0:37.44	-6
		Damien Thornton		1200m	1200m	(0:13.57)	(0:11.12)	(0:11.84)	(0:11.99)	(0:12.13)	(0:11.85)		
13	2	CAREFUL MISSILE	7	66.3	0:11.19	1:27.18 [13]	1:13.48 [2]	1:02.29 [2]	0:50.51 [2]	0:38.47 [2]	0:26.27 [4]	0:38.47	-4
		Georgina Cartwright		Overall	1200m	(0:13.70)	(0:11.19)	(0:11.78)	(0:12.04)	(0:12.20)	(0:12.21)		

Scratched: Caerus (#1), Brand New (#6), Peony Surprise (#14), Smooth Torque (#15), Fine And Rare (#8)







Race 6: LADBROKES ODDS SURGE Maiden Plate - 1400m



28 June 2023 - 15:29

Track Rating: Good 4, Weather: Fine, Rail Position: +8m Entire Course

 Section
 200m
 Last 600m

 Field Times
 0:12.17
 0:36.02

 (0:12.17)
 0:36.02

						(0112111)			
Rank	TAB	Horse/Jockey	Barrier	Top Speed [km/h]	Fastest Section		Margin		Distance Travelled [m]
1	13	OCEAN ZAR	14	64.9	0:11.27	0:12.15 [2]	1:24.54	0:35.07	
		Ben Thompson		1200m	400m	(0:12.15)			
2	9	KOKONOTSU	5	65.1	0:11.30	0:12.38 [1]	1.22L	0:35.83	-3
		Ryan Maloney		Overall	1200m	(0:12.38)			
3	7	DEFERENTIAL	9	65.8	0:11.28	0:12.32 [4]	1.86L	0:35.33	-1
		Boris Thornton		400m	1200m	(0:12.32)			
4	5	AMMAND	11	65.4	0:11.40	0:12.25 [6]	1.92L	0:35.78	-6
		Martin Harley		Overall	1200m	(0:12.25)			
5	3	COUNTER COMMAND	15	65.4	0:11.32	0:12.34 [8]	2.64L	0:35.86	-3
		Justin Huxtable		Overall	1200m	(0:12.34)			
6	12	ECHO HUNTER	6	65.1	0:11.38	0:12.23 [10]	3.11L	0:35.65	-12
		Jaden Lloyd		1200m	1200m	(0:12.23)			
7	10	KIND WISH	10	64.9	0:11.34	0:12.31 [9]	3.14L	0:35.64	+2
		Larry Cassidy		Overall	1200m	(0:12.31)			
8	4	HAPPISBURGH	12	66.0	0:11.28	0:12.51 [7]	3.46L	0:36.00	+5
		Kyle Wilson-Taylor		1200m	1200m	(0:12.51)			
9	18	LOVE TONIGHT	4	66.4	0:11.11	0:12.55 [5]	3.52L	0:36.37	-7
		Angela Jones		Overall	1200m	(0:12.55)			
10	16	JESTER STATEMENT	1	65.4	0:11.27	0:12.54 [11]	5.86L	0:35.96	-6
		Jason Taylor		1200m	1200m	(0:12.54)			

Scratched: Caerus (#1), Brand New (#6), Peony Surprise (#14), Smooth Torque (#15), Fine And Rare (#8)

Report Created: Wed 28 June 2023 17:10 GMT+10 (Note: Timing is based on position data)

[] Ranking at each section and finish .:-..- No data available at this section

NA No data available





Race 6: LADBROKES ODDS SURGE Maiden Plate - 1400m



28 June 2023 - 15:29

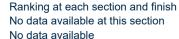
Track Rating: Good 4, Weather: Fine, Rail Position: +8m Entire Course

Section Field		s				200m 0:12.17 (0:12.17)			Last 600m 0:36.02	
Rank	TAI	3 Horse/Jockey	Barrier	Top Speed [km/h]	Fastest Section		Margin			Distance Travelled [m]
11	11	PUCCINI DREAM	8	65.1	0:11.42	0:12.54 [13]	6.65L		0:35.99	-3
		Samantha Collett		1200m	1200m	(0:12.54)				
12	17	MILTON ROAD	2	66.1	0:11.12	0:13.46 [3]	8.36L		0:37.44	-6
		Damien Thornton		1200m	1200m	(0:13.46)				
13	2	CAREFUL MISSILE	7	66.3	0:11.19	0:14.06 [12]	15.56L		0:38.47	-4
		Georgina Cartwright		Overall	1200m	(0:14.06)				

Scratched: Caerus (#1), Brand New (#6), Peony Surprise (#14), Smooth Torque (#15), Fine And Rare (#8)











Race 7: RACECOURSE VILLAGE BENCHMARK 68 Handicap - 1400m



28 June 2023 - 16:05

Track Rating: Good 4, Weather: Fine, Rail Position: +8m Entire Course

Section Field		5				Overall 1:23.96 (0:13.57)	1200m 1:10.39 (0:10.83)	1000m 0:59.56 (0:11.68)	800m 0:47.88 (0:11.87)	600m 0:36.01 (0:11.61)	400m 0:24.40 (0:11.80)	Last 600m 0:36.01	
Rank	TAB	B Horse/Jockey	Barrier	Top Speed [km/h]	Fastest Section								Distance Travelled [m]
1	5	TITANIUM	14	67.0	0:11.04	1:23.96 [1]	1:09.17 [15]	0:58.13 [14]	0:46.64 [14]	0:34.79 [14]	0:23.36 [13]	0:34.79	
		Justin Huxtable		400m	1200m	(0:14.79)	(0:11.04)	(0:11.49)	(0:11.85)	(0:11.43)	(0:11.11)		
2	11	WHITEWATER	4	67.1	0:10.88	1:24.07 [2]	1:10.22 [5]	0:59.34 [3]	0:47.71 [3]	0:35.84 [3]	0:24.28 [3]	0:35.84	+5
		Kyle Wilson-Taylor		1200m	1200m	(0:13.85)	(0:10.88)	(0:11.63)	(0:11.87)	(0:11.56)	(0:11.57)		
3	18	CHARLIE'S CASE	5	66.9	0:10.98	1:24.13 [3]	1:10.07 [7]	0:59.09 [6]	0:47.54 [5]	0:35.60 [6]	0:24.01 [4]	0:35.60	+7
		Taylor Marshall		1200m	1200m	(0:14.06)	(0:10.98)	(0:11.55)	(0:11.94)	(0:11.59)	(0:11.55)		
4	12	CONFESSED	15	66.9	0:11.10	1:24.37 [4]	1:09.76 [13]	0:58.66 [13]	0:47.33 [11]	0:35.41 [12]	0:24.01 [9]	0:35.41	+4
		Andrew Mallyon		1200m	1200m	(0:14.61)	(0:11.10)	(0:11.33)	(0:11.92)	(0:11.40)	(0:11.47)		
5	14	MIO SORRENTO	10	66.3	0:11.07	1:24.44 [5]	1:10.28 [9]	0:59.21 [9]	0:47.60 [10]	0:35.72 [8]	0:23.97 [10]	0:35.72	+9
		Tiffani Brooker		1200m	1200m	(0:14.16)	(0:11.07)	(0:11.61)	(0:11.88)	(0:11.75)	(0:11.49)		
6	2	MICRO	11	66.5	0:11.03	1:24.47 [6]	1:10.13 [10]	0:59.10 [10]	0:47.68 [8]	0:35.74 [9]	0:24.15 [8]	0:35.74	+4
		Les Tilley		1200m	1200m	(0:14.34)	(0:11.03)	(0:11.42)	(0:11.94)	(0:11.59)	(0:11.50)		
7	7	MAGIC IN ME	12	69.4	0:10.83	1:24.51 [7]	1:10.94 [1]	1:00.11 [1]	0:48.43 [1]	0:36.56 [1]	0:24.83 [2]	0:36.56	+4
		Melea Castle		1200m	1200m	(0:13.57)	(0:10.83)	(0:11.68)	(0:11.87)	(0:11.73)	(0:11.95)		
8	9	BRENTWOOD	19	66.2	0:11.26	1:24.61 [8]	1:10.77 [4]	0:59.51 [7]	0:47.90 [7]	0:35.97 [7]	0:24.30 [7]	0:35.97	+6
		James Orman		Overall	1200m	(0:13.84)	(0:11.26)	(0:11.61)	(0:11.93)	(0:11.67)	(0:11.49)		
9	4	TORBRECK	6	67.9	0:10.87	1:24.76 [9]	1:11.09 [2]	1:00.22 [2]	0:48.57 [2]	0:36.78 [2]	0:25.20 [1]	0:36.78	+2
		Gary Geran		1200m	1200m	(0:13.67)	(0:10.87)	(0:11.65)	(0:11.79)	(0:11.58)	(0:12.03)		
10	1	GALIFIANAKIS	13	65.3	0:11.21	1:24.79 [10]	1:10.38 [12]	0:59.17 [12]	0:47.69 [13]	0:35.84 [11]	0:24.13 [14]	0:35.84	+9
		Angela Jones		1200m	1200m	(0:14.41)	(0:11.21)	(0:11.48)	(0:11.85)	(0:11.71)	(0:11.60)		

Scratched: Bandit (#6), Daring Belle (#17), Satashi (#19), Demon Delivera (#20), Steinbrenner (#10)

Report Created: Wed 28 June 2023 17:10 GMT+10 (Note: Timing is based on position data)

[] Ranking at each section and finish .:-..- No data available at this section

NA No data available

SCN Saddle cloth number
DNF Did not finish
DNT Did not track



Page 14/19



Race 7: RACECOURSE VILLAGE BENCHMARK 68 Handicap - 1400m



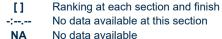
28 June 2023 - 16:05

Track Rating: Good 4, Weather: Fine, Rail Position: +8m Entire Course

Sectio Field T						Overall 1:23.96 (0:13.57)	1200m 1:10.39 (0:10.83)	1000m 0:59.56 (0:11.68)	800m 0:47.88 (0:11.87)	600m 0:36.01 (0:11.61)	400m 0:24.40 (0:11.80)	Last 600m 0:36.01	
Rank	TAB	Horse/Jockey	Barrier	Top Speed [km/h]	Fastest Section								Distance Travelled [m]
11	3	SAVVY LAD	20	65.0	0:11.27	1:25.14 [11]	1:10.47 [14]	0:59.20 [15]	0:47.74 [15]	0:35.94 [15]	0:24.34 [15]	0:35.94	+6
		Boris Thornton		1000m	1200m	(0:14.67)	(0:11.27)	(0:11.46)	(0:11.80)	(0:11.60)	(0:11.63)		
12	15	INVINSIBLE TEARS	3	67.4	0:10.99	1:25.22 [12]	1:10.81 [11]	0:59.82 [11]	0:48.16 [12]	0:36.23 [13]	0:24.62 [12]	0:36.23	+1
		Tegan Harrison		1200m	1200m	(0:14.41)	(0:10.99)	(0:11.66)	(0:11.93)	(0:11.61)	(0:11.53)		
13	13	EXPRESSO LOVE	9	67.7	0:11.02	1:25.35 [13]	1:11.45 [6]	1:00.43 [5]	0:48.72 [6]	0:36.93 [5]	0:25.11 [6]	0:36.93	+5
		Minonette Kennedy		1200m	1200m	(0:13.90)	(0:11.02)	(0:11.71)	(0:11.79)	(0:11.82)	(0:11.97)		
14	8	SHOW OF STARS	2	66.3	0:11.00	1:25.60 [14]	1:11.49 [8]	1:00.49 [8]	0:48.76 [9]	0:36.85 [10]	0:25.05 [11]	0:36.85	+1
		Jaden Lloyd		1200m	1200m	(0:14.11)	(0:11.00)	(0:11.73)	(0:11.91)	(0:11.80)	(0:11.85)		
15	16	BUSHIDO	1	66.0	0:11.11	1:25.82 [15]	1:12.05 [3]	1:00.94 [4]	0:49.34 [4]	0:37.43 [4]	0:25.63 [5]	0:37.43	+0
		Michael Cahill		1200m	1200m	(0:13.77)	(0:11.11)	(0:11.60)	(0:11.91)	(0:11.80)	(0:12.13)		

Scratched: Bandit (#6), Daring Belle (#17), Satashi (#19), Demon Delivera (#20), Steinbrenner (#10)





SCN Saddle cloth number

DNF Did not finishDNT Did not track





Race 7: RACECOURSE VILLAGE BENCHMARK 68 Handicap - 1400m



28 June 2023 - 16:05

Track Rating: Good 4, Weather: Fine, Rail Position: +8m Entire Course

Section	200m	Last 600m
Field Times	0:12.60	0:36.01
	(0:12.60)	

						(0112100)			
Rank	TAB	Horse/Jockey	Barrier	Top Speed [km/h]	Fastest Section		Margin		Distance Travelled [m]
1	5	TITANIUM	14	67.0	0:11.04	0:12.25 [5]	1:23.96	0:34.79	
		Justin Huxtable		400m	1200m	(0:12.25)			
2	11	WHITEWATER	4	67.1	0:10.88	0:12.71 [1]	0.66L	0:35.84	+5
		Kyle Wilson-Taylor		1200m	1200m	(0:12.71)			
3	18	CHARLIE'S CASE	5	66.9	0:10.98	0:12.46 [4]	1.01L	0:35.60	+7
		Taylor Marshall		1200m	1200m	(0:12.46)			
4	12	CONFESSED	15	66.9	0:11.10	0:12.54 [8]	2.46L	0:35.41	+4
		Andrew Mallyon		1200m	1200m	(0:12.54)			
5	14	MIO SORRENTO	10	66.3	0:11.07	0:12.48 [9]	2.87L	0:35.72	+9
		Tiffani Brooker		1200m	1200m	(0:12.48)			
6	2	MICRO	11	66.5	0:11.03	0:12.65 [7]	3.05L	0:35.74	+4
		Les Tilley		1200m	1200m	(0:12.65)			
7	7	MAGIC IN ME	12	69.4	0:10.83	0:12.88 [3]	3.27L	0:36.56	+4
		Melea Castle		1200m	1200m	(0:12.88)			
8	9	BRENTWOOD	19	66.2	0:11.26	0:12.81 [6]	3.83L	0:35.97	+6
		James Orman		Overall	1200m	(0:12.81)			
9	4	TORBRECK	6	67.9	0:10.87	0:13.17 [2]	4.75L	0:36.78	+2
		Gary Geran		1200m	1200m	(0:13.17)			
10	1	GALIFIANAKIS	13	65.3	0:11.21	0:12.53 [12]	4.9L	0:35.84	+9
		Angela Jones		1200m	1200m	(0:12.53)			

Scratched: Bandit (#6), Daring Belle (#17), Satashi (#19), Demon Delivera (#20), Steinbrenner (#10)

Report Created: Wed 28 June 2023 17:10 GMT+10 (Note: Timing is based on position data)

[] Ranking at each section and finish .:-..- No data available at this section

NA No data available

SCN Saddle cloth number
DNF Did not finish
DNT Did not track



Page 16/19



13 EXPRESSO LOVE

8 SHOW OF STARS

Jaden Lloyd

Michael Cahill

16 BUSHIDO

Minonette Kennedy

Section

14

15

Eagle Farm QLD Professional

Race 7: RACECOURSE VILLAGE BENCHMARK 68 Handicap - 1400m



Last 600m

0:36.93

0:36.85

0:37.43

+5

+1

+0

28 June 2023 - 16:05

Track Rating: Good 4, Weather: Fine, Rail Position: +8m Entire Course

200m

0:13.14 [11]

(0:13.14)

0:13.20 [14]

(0:13.20)

0:13.50 [13]

(0:13.50)

0:11.02

1200m

0:11.00

1200m

0:11.11

1200m

67.7

1200m

66.3

1200m

66.0

1200m

	Section						200111		Last oodiii	
Field Times							0:12.60 (0:12.60)		0:36.01	
	Rank	TAB	Horse/Jockey	Barrier	Top Speed [km/h]	Fastest Section		Margin		Distance Travelled [m]
	11	3	SAVVY LAD	20	65.0	0:11.27	0:12.71 [15]	6.95L	0:35.94	+6
			Boris Thornton		1000m	1200m	(0:12.71)			
	12	15	INVINSIBLE TEARS	3	67.4	0:10.99	0:13.09 [10]	7.41L	0:36.23	+1
			Tegan Harrison		1200m	1200m	(0:13.09)			

8.18L

9.65L

10.97L

Scratched: Bandit (#6), Daring Belle (#17), Satashi (#19), Demon Delivera (#20), Steinbrenner (#10)

9

2

1

Report Created: Wed 28 June 2023 17:10 GMT+10 (Note: Timing is based on position data)

[] Ranking at each section and finish:---- No data available at this sectionNA No data available





Race 8: GALLOPERS SPORTS CLUB Class 1 Plate - 1200m





Track Rating: Good 4, Weather: Fine, Rail Position: +8m Entire Course

Section Field		5				Overall 1:11.32 (0:13.23)	1000m 0:58.09 (0:11.02)	800m 0:47.07 (0:11.68)	600m 0:35.39 (0:11.66)	400m 0:23.73 (0:11.58)	200m 0:12.15 (0:12.15)		Last 600m 0:35.39	
Rank	TAB	Horse/Jockey	Barrier	Top Speed [km/h]	Fastest Section							Margin		Distance Travelled [m]
1	6	FREEDOM RALLY	10	68.0	0:11.16	1:11.32 [1]	0:57.79 [4]	0:46.54 [5]	0:34.89 [5]	0:23.31 [6]	0:12.15 [1]	1:11.32	0:34.89	
		James Orman		Overall	400m	(0:13.53)	(0:11.25)	(0:11.65)	(0:11.58)	(0:11.16)	(0:12.15)			
2	2	MERITABLE	5	67.5	0:11.01	1:11.67 [2]	0:57.69 [9]	0:46.68 [9]	0:35.07 [9]	0:23.56 [8]	0:12.33 [4]	2.09L	0:35.07	+6
		Ryan Maloney		1000m	1000m	(0:13.98)	(0:11.01)	(0:11.61)	(0:11.51)	(0:11.23)	(0:12.33)			
3	18	BALTRAY	6	66.7	0:11.02	1:11.70 [3]	0:57.46 [11]	0:46.44 [11]	0:35.06 [10]	0:23.50 [10]	0:12.18 [7]	2.26L	0:35.06	-5
		Melea Castle		1000m	1000m	(0:14.24)	(0:11.02)	(0:11.38)	(0:11.56)	(0:11.32)	(0:12.18)			
4	9	SPACESHIP	15	68.0	0:11.33	1:11.73 [4]	0:58.46 [3]	0:47.13 [3]	0:35.52 [3]	0:23.84 [3]	0:12.48 [2]	2.43L	0:35.52	+7
		Mark Du Plessis		Overall	1000m	(0:13.27)	(0:11.33)	(0:11.61)	(0:11.68)	(0:11.36)	(0:12.48)			
5	12	ISRAELITE BAY	14	67.8	0:11.10	1:11.76 [5]	0:57.70 [10]	0:46.60 [10]	0:35.04 [11]	0:23.44 [11]	0:12.22 [9]	2.6L	0:35.04	+2
		Ben Thompson		1000m	1000m	(0:14.06)	(0:11.10)	(0:11.56)	(0:11.60)	(0:11.22)	(0:12.22)			
6	1	LANDSBOROUGH LAD	1	68.2	0:11.07	1:11.82 [6]	0:58.57 [2]	0:47.50 [2]	0:35.89 [2]	0:24.23 [1]	0:12.50 [3]	2.93L	0:35.89	-2
		Martin Harley		Overall	1000m	(0:13.25)	(0:11.07)	(0:11.61)	(0:11.66)	(0:11.73)	(0:12.50)			
7	20	ZI WIN	16	68.7	0:11.05	1:11.83 [7]	0:58.08 [7]	0:47.03 [6]	0:35.31 [6]	0:23.70 [9]	0:12.38 [6]	3.03L	0:35.31	+7
		Justin Huxtable		1000m	1000m	(0:13.75)	(0:11.05)	(0:11.72)	(0:11.61)	(0:11.32)	(0:12.38)			
8	5	DARK HARMONY	4	66.8	0:11.16	1:11.98 [8]	0:58.19 [8]	0:47.03 [8]	0:35.41 [8]	0:24.03 [4]	0:12.54 [5]	3.86L	0:35.41	+0
		Kyle Wilson-Taylor		Overall	1000m	(0:13.79)	(0:11.16)	(0:11.62)	(0:11.38)	(0:11.49)	(0:12.54)			
9	16	SUGARPIEHONEYBUNCH	7	66.8	0:11.20	1:12.10 [9]	0:58.40 [6]	0:47.20 [7]	0:35.57 [7]	0:24.00 [7]	0:12.57 [8]	4.59L	0:35.57	+0
		Damien Thornton		Overall	1000m	(0:13.70)	(0:11.20)	(0:11.63)	(0:11.57)	(0:11.43)	(0:12.57)			
10	14	HURI BLACK	2	68.4	0:11.05	1:12.46 [10]	0:58.84 [5]	0:47.79 [4]	0:36.12 [4]	0:24.46 [5]	0:12.81 [10]	6.69L	0:36.12	-3
		Les Tilley		Overall	1000m	(0:13.62)	(0:11.05)	(0:11.67)	(0:11.66)	(0:11.65)	(0:12.81)			

Scratched: Sukiche (#21), Bauhinia Rock (#4), Motion Legend (#8), Award Me (#11), Money Bear (#19), Press Estate (#22), Zoocupola (#3), Thelwell (#10), D'esprit (#17), Fire Love (#13), Saweetie (#15)

Report Created: Wed 28 June 2023 17:10 GMT+10 (Note: Timing is based on position data)

[] Ranking at each section and finish .:-..- No data available at this section

NA No data available

SCN Saddle cloth number
DNF Did not finish

DNT Did not track



Page 18/19



Race 8: GALLOPERS SPORTS CLUB Class 1 Plate - 1200m



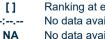
28 June 2023 - 16:38

Track Rating: Good 4, Weather: Fine, Rail Position: +8m Entire Course

Section Field Times					Overall 1:11.32 (0:13.23)	1000m 0:58.09 (0:11.02)	800m 0:47.07 (0:11.68)	600m 0:35.39 (0:11.66)	400m 0:23.73 (0:11.58)	200m 0:12.15 (0:12.15)		Last 600m 0:35.39		
Rank	TAB	Horse/Jockey	Barrier	Top Speed [km/h]	Fastest Section							Margin		Distance Travelled [m]
11	7	GREYLANDER	3	69.4	0:11.02	1:13.53 [11]	1:00.30 [1]	0:49.28 [1]	0:37.60 [1]	0:25.72 [2]	0:13.66 [11]	13.02L	0:37.60	+4
		Angela Jones		Overall	1000m	(0:13.23)	(0:11.02)	(0:11.68)	(0:11.88)	(0:12.06)	(0:13.66)			

Scratched: Sukiche (#21), Bauhinia Rock (#4), Motion Legend (#8), Award Me (#11), Money Bear (#19), Press Estate (#22), Zoocupola (#3), Thelwell (#10), D'esprit (#17), Fire Love (#13), Saweetie (#15)

Report Created: Wed 28 June 2023 17:10 GMT+10 (Note: Timing is based on position data)



Ranking at each section and finish No data available at this section No data available

