

#### Race 1: ARC PROJECTS Maiden Handicap - 1800m

25 October 2023 - 12:43



Track Rating: Good 4, Weather: Fine, Rail Position: +10m Entire

Section Field						Overall 1:50.26 (0:14.06)	1600m 1:36.20 (0:11.54)	1400m 1:24.66 (0:12.23)	1200m 1:12.43 (0:12.36)	1000m 1:00.07 (0:12.43)	800m 0:47.64 (0:12.26)	600m 0:35.38 (0:11.74)	Last 600m 0:35.38	
Rank	TAB	Horse/Jockey	Barrier	Top Speed [km/h]	Fastest Section									Distance Travelled [m]
1	1	KAPAKIRI	11	65.6	0:11.12	1:50.26 [1]	1:35.58 [8]	1:23.76 [9]	1:11.40 [10]	0:58.87 [9]	0:46.54 [9]	0:34.51 [10]	0:34.51	
		James Orman		400m	400m	(0:14.68)	(0:11.82)	(0:12.36)	(0:12.53)	(0:12.33)	(0:12.03)	(0:11.47)		
2	11	DUMA	8	64.3	0:11.54	1:50.73 [2]	1:36.67 [1]	1:25.13 [1]	1:12.90 [1]	1:00.54 [1]	0:48.11 [1]	0:35.84 [2]	0:35.84	-1
		Cejay Graham		1600m	1600m	(0:14.06)	(0:11.54)	(0:12.23)	(0:12.36)	(0:12.43)	(0:12.27)	(0:11.73)		
3	4	UNITED FRONT	4	63.6	0:11.58	1:50.81 [3]	1:36.71 [2]	1:25.08 [2]	1:12.71 [3]	1:00.30 [3]	0:47.88 [3]	0:35.69 [3]	0:35.69	-8
		Martin Harley		400m	400m	(0:14.10)	(0:11.63)	(0:12.37)	(0:12.41)	(0:12.42)	(0:12.19)	(0:11.71)		
4	7	A DIME APPROACH	7	63.4	0:11.56	1:50.97 [4]	1:36.39 [5]	1:24.83 [6]	1:13.08 [2]	1:00.75 [2]	0:48.26 [2]	0:36.09 [1]	0:36.09	-1
		Georgina Cartwright		1600m	1600m	(0:14.58)	(0:11.56)	(0:11.75)	(0:12.33)	(0:12.49)	(0:12.17)	(0:11.89)		
5	2	DEFERENTIAL	5	64.0	0:11.48	1:51.12 [5]	1:36.34 [9]	1:24.75 [8]	1:12.52 [7]	0:59.95 [7]	0:47.56 [8]	0:35.50 [8]	0:35.50	+0
		Blake Spriggs		400m	400m	(0:14.78)	(0:11.59)	(0:12.23)	(0:12.57)	(0:12.39)	(0:12.06)	(0:11.56)		
6	12	PAPAL MISS	2	62.8	0:11.73	1:51.40 [6]	1:37.09 [3]	1:25.36 [4]	1:13.03 [5]	1:00.62 [5]	0:48.26 [5]	0:36.08 [5]	0:36.08	-6
		Mark Du Plessis		1600m	1600m	(0:14.31)	(0:11.73)	(0:12.33)	(0:12.41)	(0:12.36)	(0:12.18)	(0:11.77)		
7	6	VICTORY ROLL	3	63.4	0:11.54	1:51.72 [7]	1:37.13 [6]	1:25.59 [5]	1:13.27 [6]	1:00.88 [6]	0:48.45 [6]	0:36.20 [6]	0:36.20	-2
		Ben Thompson		1600m	1600m	(0:14.59)	(0:11.54)	(0:12.32)	(0:12.39)	(0:12.43)	(0:12.25)	(0:11.95)		
8	3	CRIMSON REWARD	1	62.7	0:11.76	1:52.06 [8]	1:37.45 [7]	1:25.69 [7]	1:13.38 [8]	1:00.77 [8]	0:48.53 [7]	0:36.54 [7]	0:36.54	-9
		Michael Murphy		1600m	1600m	(0:14.61)	(0:11.76)	(0:12.31)	(0:12.61)	(0:12.24)	(0:11.99)	(0:11.91)		
9	9	NO DOUBLE DIPPING	12	63.1	0:11.62	1:52.47 [9]	1:37.40 [11]	1:25.78 [11]	1:13.39 [11]	1:00.81 [11]	0:48.74 [10]	0:36.73 [9]	0:36.73	-10
		Casey Waddell		1600m	1600m	(0:15.07)	(0:11.62)	(0:12.39)	(0:12.58)	(0:12.07)	(0:12.01)	(0:12.10)		
10	10	ROYLYN LASS	10	63.9	0:11.66	1:52.66 [10]	1:37.80 [10]	1:26.09 [10]	1:13.81 [9]	1:01.20 [10]	0:48.88 [11]	0:36.66 [11]	0:36.66	+6
		Damien Thornton		600m	600m	(0:14.86)	(0:11.71)	(0:12.28)	(0:12.61)	(0:12.32)	(0:12.22)	(0:11.66)		

Scratched: Space Journey (#5)

NA

Report Created: Wed 25 October 2023 17:34 GMT+ (Note: Timing is based on position data)

[] Ranking at each section and finish .:-..- No data available at this section

No data available

SCN Saddle cloth number
DNF Did not finish

DNF Did not finish

DNT Did not track



Page 1/15



#### Race 1: ARC PROJECTS Maiden Handicap - 1800m

25 October 2023 - 12:43



Track Rating: Good 4, Weather: Fine, Rail Position: +10m Entire

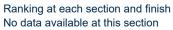
Section Field Time	s				Overall 1:50.26 (0:14.06)	1600m 1:36.20 (0:11.54)	1400m 1:24.66 (0:12.23)	1200m 1:12.43 (0:12.36)	1000m 1:00.07 (0:12.43)	800m 0:47.64 (0:12.26)	600m 0:35.38 (0:11.74)	Last 600m 0:35.38	
Rank TA	B Horse/Jockey	Barrier	Top Speed [km/h]	Fastest Section									Distance Travelled [m]
11 8	EXTREME STATE	6	63.7	0:11.61	1:52.89 [11]	1:38.49 [4]	1:26.88 [3]	1:14.59 [4]	1:02.26 [4]	0:49.89 [4]	0:37.62 [4]	0:37.62	-5
	Jake Bayliss		1600m	1600m	(0:14.40)	(0:11.61)	(0:12.29)	(0:12.33)	(0:12.37)	(0:12.27)	(0:12.13)		

Scratched: Space Journey (#5)









Report Created: Wed 25 October 2023 17:34 GMT+ (Note: Timing is based on position data)



#### Race 1: ARC PROJECTS Maiden Handicap - 1800m

25 October 2023 - 12:43



Track Rating: Good 4, Weather: Fine, Rail Position: +10m Entire

Section	400m	200m	Last 600m
Field Times	0:23.64	0:11.93	0:35.38
	(0:11.71)	(0:11.93)	

Rank	TAB	B Horse/Jockey	Barrier	Top Speed [km/h]	Fastest Section			Margin		Distance Travelled [m]
1	1	KAPAKIRI	11	65.6	0:11.12	0:23.04 [6]	0:11.92 [2]	1:50.26	0:34.51	
		James Orman		400m	400m	(0:11.12)	(0:11.92)			
2	11	DUMA	8	64.3	0:11.54	0:24.11 [1]	0:12.40 [1]	2.77L	0:35.84	-1
		Cejay Graham		1600m	1600m	(0:11.71)	(0:12.40)			
3	4	UNITED FRONT	4	63.6	0:11.58	0:23.98 [3]	0:12.40 [3]	3.28L	0:35.69	-8
		Martin Harley		400m	400m	(0:11.58)	(0:12.40)			
4	7	A DIME APPROACH	7	63.4	0:11.56	0:24.20 [2]	0:12.36 [4]	4.19L	0:36.09	-1
		Georgina Cartwright		1600m	1600m	(0:11.84)	(0:12.36)			
5	2	DEFERENTIAL	5	64.0	0:11.48	0:23.94 [5]	0:12.46 [5]	5.08L	0:35.50	+0
		Blake Spriggs		400m	400m	(0:11.48)	(0:12.46)			
6	12	PAPAL MISS	2	62.8	0:11.73	0:24.31 [4]	0:12.56 [6]	6.75L	0:36.08	-6
		Mark Du Plessis		1600m	1600m	(0:11.75)	(0:12.56)			
7	6	VICTORY ROLL	3	63.4	0:11.54	0:24.25 [9]	0:12.40 [8]	8.59L	0:36.20	-2
		Ben Thompson		1600m	1600m	(0:11.85)	(0:12.40)			
8	3	CRIMSON REWARD	1	62.7	0:11.76	0:24.63 [8]	0:12.81 [7]	10.6L	0:36.54	-9
		Michael Murphy		1600m	1600m	(0:11.82)	(0:12.81)			
9	9	NO DOUBLE DIPPING	12	63.1	0:11.62	0:24.63 [11]	0:12.55 [11]	13.01L	0:36.73	-10
		Casey Waddell		1600m	1600m	(0:12.08)	(0:12.55)			
10	10	ROYLYN LASS	10	63.9	0:11.66	0:25.00 [10]	0:12.98 [10]	14.12L	0:36.66	+6
		Damien Thornton		600m	600m	(0:12.02)	(0:12.98)			

Scratched: Space Journey (#5)

Report Created: Wed 25 October 2023 17:34 GMT+ (Note: Timing is based on position data)

[] Ranking at each section and finish .:--.- No data available at this section

NA No data available





#### Race 1: ARC PROJECTS Maiden Handicap - 1800m

25 October 2023 - 12:43



Track Rating: Good 4, Weather: Fine, Rail Position: +10m Entire

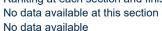
Section		400m	200m	Last 600m
Field Times		0:23.64 (0:11.71)	0:11.93 (0:11.93)	0:35.38
Rank TAB Horse/Jockey	Barrier Top Speed Fastest		Margin	Distance

		,		[km/h]	Section			9		Travelled [m]
11	8	EXTREME STATE	6	63.7	0:11.61	0:25.49 [7]	0:13.31 [9]	15.51L	0:37.62	-5
		Jake Bayliss		1600m	1600m	(0.12 18)	(0:13.31)			

Scratched: Space Journey (#5)

Report Created: Wed 25 October 2023 17:34 GMT+ (Note: Timing is based on position data)









#### Race 2: STEAMATIC RATIINGS BAND 0 - 65 Handicap - 1000m

25 October 2023 - 13:18



Track Rating: Good 4, Weather: Fine, Rail Position: +10m Entire

Section Field		ş				Overall 0:57.46 (0:13.11)	800m 0:44.35 (0:10.64)	600m 0:33.71 (0:10.71)	400m 0:23.00 (0:11.00)	200m 0:12.00 (0:12.00)		Last 600m 0:33.71	
Rank	TAB	Horse/Jockey	Barrier	Top Speed [km/h]	Fastest Section						Margin		Distance Travelled [m]
1	1	I AM FEARLESS	4	69.2	0:10.64	0:57.46 [1]	0:44.35 [1]	0:33.71 [1]	0:23.00 [1]	0:12.00 [1]	0:57.46	0:33.71	
		Karl Zechner		800m	800m	(0:13.11)	(0:10.64)	(0:10.71)	(0:11.00)	(0:12.00)			
2	7	SOOBLOND	3	69.9	0:10.53	0:57.68 [2]	0:43.97 [4]	0:33.44 [3]	0:22.69 [3]	0:11.77 [3]	1.26L	0:33.44	-1
		Cejay Graham		600m	800m	(0:13.71)	(0:10.53)	(0:10.75)	(0:10.92)	(0:11.77)			
3	3	GOOMERI	1	69.0	0:10.68	0:57.73 [3]	0:44.32 [2]	0:33.64 [2]	0:22.87 [2]	0:11.99 [2]	1.6L	0:33.64	+0
		Martin Harley		800m	800m	(0:13.41)	(0:10.68)	(0:10.77)	(0:10.88)	(0:11.99)			
4	6	SUPER ZAMBONI	5	69.4	0:10.68	0:57.85 [4]	0:44.16 [3]	0:33.48 [4]	0:22.72 [4]	0:11.93 [4]	2.27L	0:33.48	-3
		Dale Smith		800m	800m	(0:13.69)	(0:10.68)	(0:10.76)	(0:10.79)	(0:11.93)			
5	2	ORACOLO	7	70.1	0:10.58	0:58.12 [5]	0:44.05 [7]	0:33.26 [7]	0:22.68 [6]	0:11.93 [6]	3.86L	0:33.26	-3
		Les Tilley		600m	600m	(0:14.07)	(0:10.79)	(0:10.58)	(0:10.75)	(0:11.93)			
6	8	BOLD RANSOM	6	70.7	0:10.62	0:58.15 [6]	0:44.38 [5]	0:33.63 [5]	0:23.01 [5]	0:12.12 [5]	4.06L	0:33.63	+2
		Sean Cormack		600m	600m	(0:13.77)	(0:10.75)	(0:10.62)	(0:10.89)	(0:12.12)			
7	5	BIRMINGHAM	8	69.1	0:10.76	0:58.88 [7]	0:44.93 [6]	0:34.17 [6]	0:23.33 [7]	0:12.21 [7]	8.34L	0:34.17	+4
		Jim Byrne		800m	800m	(0:13.95)	(0:10.76)	(0:10.84)	(0:11.12)	(0:12.21)			

Scratched: Six Sides (#4)

NA

Report Created: Wed 25 October 2023 17:34 GMT+ (Note: Timing is based on position data)

[] Ranking at each section and finish No data available at this section No data available





#### Race 3: BAY BUILDING GROUP Maiden Plate - 1000m





Track Rating: Good 4, Weather: Fine, Rail Position: +10m Entire

Section Field						Overall 0:57.13 (0:13.30)	800m 0:43.83 (0:10.52)	600m 0:33.31 (0:10.82)	400m 0:22.49 (0:10.74)	200m 0:11.75 (0:11.75)		Last 600m 0:33.31	
Rank	TAB	Horse/Jockey	Barrier	Top Speed [km/h]	Fastest Section						Margin		Distance Travelled [m]
1	6	TYCOON MISTRESS	4	70.3	0:10.52	0:57.13 [1]	0:43.83 [1]	0:33.31 [1]	0:22.49 [1]	0:11.75 [1]	0:57.13	0:33.31	
		James Orman		Overall	800m	(0:13.30)	(0:10.52)	(0:10.82)	(0:10.74)	(0:11.75)			
2	8	IMPENDOR	7	69.4	0:10.59	0:57.59 [2]	0:43.68 [9]	0:33.05 [9]	0:22.46 [8]	0:11.56 [7]	2.69L	0:33.05	+2
		Martin Harley		600m	600m	(0:13.91)	(0:10.63)	(0:10.59)	(0:10.90)	(0:11.56)			
3	9	JONNY DA WOLF	9	69.8	0:10.59	0:57.61 [3]	0:44.10 [5]	0:33.51 [4]	0:22.83 [4]	0:11.81 [2]	2.82L	0:33.51	+6
		Georgina Cartwright		800m	800m	(0:13.51)	(0:10.59)	(0:10.68)	(0:11.02)	(0:11.81)			
4	3	<b>EVER SO CLEVER</b>	11	69.1	0:10.68	0:57.91 [4]	0:44.19 [7]	0:33.39 [8]	0:22.71 [9]	0:11.88 [6]	4.6L	0:33.39	+7
		Ben Thompson		600m	600m	(0:13.72)	(0:10.80)	(0:10.68)	(0:10.83)	(0:11.88)			
5	11	MARGOT'S BULLSEYE	3	68.9	0:10.71	0:58.00 [5]	0:44.55 [4]	0:33.84 [5]	0:23.12 [5]	0:11.93 [8]	5.12L	0:33.84	+2
		Damien Thornton		Overall	800m	(0:13.45)	(0:10.71)	(0:10.72)	(0:11.19)	(0:11.93)			
6	7	BEAULINE	2	69.5	0:10.55	0:58.00 [6]	0:44.27 [8]	0:33.72 [7]	0:23.08 [7]	0:11.75 [9]	5.15L	0:33.72	+0
		Cejay Graham		800m	800m	(0:13.73)	(0:10.55)	(0:10.64)	(0:11.33)	(0:11.75)			
7	5	PROLIFIC MELODY	5	69.5	0:10.66	0:58.20 [7]	0:44.60 [6]	0:33.94 [6]	0:23.28 [6]	0:12.24 [4]	6.31L	0:33.94	+4
		Mark Du Plessis		600m	800m	(0:13.60)	(0:10.66)	(0:10.66)	(0:11.04)	(0:12.24)			
8	12	SHE'S A FERRARI	1	69.3	0:10.57	0:58.25 [8]	0:44.86 [3]	0:34.29 [3]	0:23.60 [2]	0:12.34 [3]	6.6L	0:34.29	+2
		Samantha Collett		800m	800m	(0:13.39)	(0:10.57)	(0:10.69)	(0:11.26)	(0:12.34)			
9	1	CONFIRM NOR DENY	6	70.2	0:10.52	0:58.35 [9]	0:44.98 [2]	0:34.46 [2]	0:23.67 [3]	0:12.37 [5]	7.16L	0:34.46	+5
		Melea Castle		800m	800m	(0:13.37)	(0:10.52)	(0:10.79)	(0:11.30)	(0:12.37)			
10	2	ALABAMA GOLD	12	68.8	0:10.73	0:58.86 [10]	0:44.89 [10]	0:34.16 [10]	0:23.36 [10]	0:12.25 [10]	10.21L	0:34.16	+6
		Andrew Spinks		600m	800m	(0:13.97)	(0:10.73)	(0:10.80)	(0:11.11)	(0:12.25)			

Scratched: Inspired Dream (#4), Targeted (#10), Deer Hunter (#13)

Report Created: Wed 25 October 2023 17:34 GMT+ (Note: Timing is based on position data)

[] Ranking at each section and finish No data available at this section

No data available NA

SCN Saddle cloth number DNF Did not finish Did not track

DNT

Page 6/15



## Race 4: JOHNS LYNG GROUP QTIS Three-Year-Old BENCHMARK 65 Handicap - 1400m

25 October 2023 - 14:30



Track Rating: Good 4, Weather: Fine, Rail Position: +10m Entire

Section Field						Overall 1:24.19 (0:14.30)	1200m 1:09.89 (0:11.78)	1000m 0:58.11 (0:11.99)	800m 0:46.12 (0:11.63)	600m 0:34.49 (0:11.10)	400m 0:23.39 (0:11.22)	Last 600m 0:34.49	
Rank	TAB	Horse/Jockey	Barrier	Top Speed [km/h]	Fastest Section								Distance Travelled [m]
1	3	BANDASHA	2	67.7	0:10.90	1:24.19 [1]	1:09.43 [4]	0:57.59 [4]	0:45.68 [4]	0:34.04 [4]	0:22.82 [5]	0:34.04	
		James Orman		400m	400m	(0:14.76)	(0:11.84)	(0:11.91)	(0:11.64)	(0:11.22)	(0:10.90)		
2	6	WINSOME STAR	7	68.3	0:10.89	1:24.21 [2]	1:09.25 [5]	0:57.55 [5]	0:45.68 [5]	0:33.94 [6]	0:22.86 [4]	0:33.94	+1
		Samantha Collett		400m	400m	(0:14.96)	(0:11.70)	(0:11.87)	(0:11.74)	(0:11.08)	(0:10.89)		
3	8	SHOWDRA	4	66.2	0:11.14	1:24.39 [3]	1:09.42 [6]	0:57.64 [6]	0:45.71 [6]	0:34.16 [5]	0:23.02 [5]	0:34.16	+3
		Taylor Marshall		600m	600m	(0:14.97)	(0:11.78)	(0:11.93)	(0:11.55)	(0:11.14)	(0:11.14)		
4	4	SHE MINE	3	67.2	0:11.16	1:24.51 [4]	1:10.21 [2]	0:58.43 [2]	0:46.44 [2]	0:34.73 [2]	0:23.57 [2]	0:34.73	+3
		Martin Harley		600m	600m	(0:14.30)	(0:11.78)	(0:11.99)	(0:11.71)	(0:11.16)	(0:11.25)		
5	1	BOOMING LAD	6	65.7	0:11.10	1:24.53 [5]	1:10.23 [1]	0:58.45 [1]	0:46.46 [1]	0:34.83 [1]	0:23.73 [1]	0:34.83	-4
		Ben Thompson		600m	600m	(0:14.30)	(0:11.78)	(0:11.99)	(0:11.63)	(0:11.10)	(0:11.22)		
6	5	HEADLEY GRANGE	8	67.4	0:10.97	1:24.64 [6]	1:09.45 [7]	0:57.71 [7]	0:45.78 [7]	0:34.21 [7]	0:23.24 [7]	0:34.21	+2
		Michael Cahill		600m	600m	(0:15.19)	(0:11.74)	(0:11.93)	(0:11.57)	(0:10.97)	(0:11.03)		
7	2	TOP FUN	1	65.2	0:11.18	1:24.77 [7]	1:10.02 [3]	0:58.38 [3]	0:46.40 [3]	0:34.80 [3]	0:23.62 [3]	0:34.80	-1
		Cejay Graham		600m	600m	(0:14.75)	(0:11.64)	(0:11.98)	(0:11.60)	(0:11.18)	(0:11.23)		

Scratched: Sparkle Motion (#7)

Report Created: Wed 25 October 2023 17:34 GMT+ (Note: Timing is based on position data)

[] Ranking at each section and finish
-:---- No data available at this section

No data available

NA

DNF Did not finish
DNT Did not track

Saddle cloth number

SCN



Page 7/15



# Race 4: JOHNS LYNG GROUP QTIS Three-Year-Old BENCHMARK 65 Handicap - 1400m

25 October 2023 - 14:30



Track Rating: Good 4, Weather: Fine, Rail Position: +10m Entire

Section	200m	Last 600m
Field Times	0:12.17	0:34.49
	(0:12.17)	

Rank	TAB	Horse/Jockey	Barrier	Top Speed [km/h]	Fastest Section		Margin			Distance Travelled [m]
1	3	BANDASHA	2	67.7	0:10.90	0:11.92 [4]	1:24.19		0:34.04	
		James Orman		400m	400m	(0:11.92)				
2	6	WINSOME STAR	7	68.3	0:10.89	0:11.97 [3]	0.14L		0:33.94	+1
		Samantha Collett		400m	400m	(0:11.97)				
3	8	SHOWDRA	4	66.2	0:11.14	0:11.88 [7]	1.2L		0:34.16	+3
		Taylor Marshall		600m	600m	(0:11.88)				
4	4	SHE MINE	3	67.2	0:11.16	0:12.32 [2]	1.89L		0:34.73	+3
		Martin Harley		600m	600m	(0:12.32)				
5	1	BOOMING LAD	6	65.7	0:11.10	0:12.51 [1]	2.01L		0:34.83	-4
		Ben Thompson		600m	600m	(0:12.51)				
6	5	HEADLEY GRANGE	8	67.4	0:10.97	0:12.21 [6]	2.68L		0:34.21	+2
		Michael Cahill		600m	600m	(0:12.21)				
7	2	TOP FUN	1	65.2	0:11.18	0:12.39 [5]	3.47L		0:34.80	-1
		Cejay Graham		600m	600m	(0:12.39)				

Scratched: Sparkle Motion (#7)

Report Created: Wed 25 October 2023 17:34 GMT+ (Note: Timing is based on position data)

[] Ranking at each section and finish-:--- No data available at this sectionNo data available





#### Race 5: MORSE BUILDING CONSULTANCY Class 4 Handicap - 1400m



25 October 2023 - 15:10

Track Rating: Good 4, Weather: Fine, Rail Position: +10m Entire

Sectio Field 1		5				Overall 1:23.68 (0:14.19)	1200m 1:09.49 (0:11.34)	1000m 0:58.15 (0:11.79)	800m 0:46.36 (0:11.67)	600m 0:34.69 (0:11.54)	400m 0:23.15 (0:11.25)	Last 600m 0:34.69	
Rank	TAB	B Horse/Jockey	Barrier	Top Speed [km/h]	Fastest Section								Distance Travelled [m]
1	4	LAUNCH PAD	7	65.2	0:11.25	1:23.68 [1]	1:09.49 [1]	0:58.15 [1]	0:46.36 [1]	0:34.69 [1]	0:23.15 [1]	0:34.69	
		Angela Jones		1200m	400m	(0:14.19)	(0:11.34)	(0:11.79)	(0:11.67)	(0:11.54)	(0:11.25)		
2	8	REDENTE CHOICE	3	67.3	0:11.00	1:23.79 [2]	1:09.21 [4]	0:57.75 [4]	0:45.92 [5]	0:34.23 [5]	0:22.83 [6]	0:34.23	+3
		Jake Bayliss		400m	400m	(0:14.58)	(0:11.46)	(0:11.83)	(0:11.69)	(0:11.40)	(0:11.00)		
3	3	FINSCEAL	1	65.9	0:11.06	1:23.86 [3]	1:08.99 [6]	0:57.57 [6]	0:45.87 [6]	0:34.27 [6]	0:22.98 [5]	0:34.27	+4
		Robbie Dolan		400m	400m	(0:14.87)	(0:11.42)	(0:11.70)	(0:11.60)	(0:11.29)	(0:11.06)		
4	2	TRANQUIL BAY	5	64.9	0:11.25	1:23.90 [4]	1:09.62 [2]	0:58.17 [2]	0:46.35 [3]	0:34.65 [2]	0:23.13 [3]	0:34.65	+0
		Ben Thompson		400m	400m	(0:14.28)	(0:11.45)	(0:11.82)	(0:11.70)	(0:11.52)	(0:11.25)		
5	5	SILVER WARRIOR	6	65.6	0:11.20	1:24.18 [5]	1:09.81 [3]	0:58.42 [3]	0:46.68 [2]	0:34.89 [3]	0:23.36 [4]	0:34.89	+2
		Andrew Mallyon		1200m	400m	(0:14.37)	(0:11.39)	(0:11.74)	(0:11.79)	(0:11.53)	(0:11.20)		
6	7	SELLING SUNSET	2	65.6	0:11.23	1:24.34 [6]	1:09.50 [5]	0:58.14 [5]	0:46.58 [4]	0:34.98 [4]	0:23.57 [2]	0:34.98	+3
		Rikki Jamieson		1200m	400m	(0:14.84)	(0:11.36)	(0:11.56)	(0:11.60)	(0:11.41)	(0:11.23)		

Scratched: Inspiration (#9), Original Glaze (#6), Tavis Town (#1)





NA



#### Race 5: MORSE BUILDING CONSULTANCY Class 4 Handicap - 1400m



25 October 2023 - 15:10

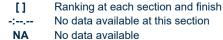
Track Rating: Good 4, Weather: Fine, Rail Position: +10m Entire

Section	200m	Last 600m
Field Times	0:11.90	0:34.69
	(0:11.90)	

Rank	TAB	Horse/Jockey	Barrier	Top Speed [km/h]	Fastest Section		Margin		Distance Travelled [m]
1	4	LAUNCH PAD	7	65.2	0:11.25	0:11.90 [1]	1:23.68	0:34.69	
		Angela Jones		1200m	400m	(0:11.90)			
2	8	REDENTE CHOICE	3	67.3	0:11.00	0:11.83 [3]	0.64L	0:34.23	+3
		Jake Bayliss		400m	400m	(0:11.83)			
3	3	FINSCEAL	1	65.9	0:11.06	0:11.92 [2]	1.06L	0:34.27	+4
		Robbie Dolan		400m	400m	(0:11.92)			
4	2	TRANQUIL BAY	5	64.9	0:11.25	0:11.88 [6]	1.25L	0:34.65	+0
		Ben Thompson		400m	400m	(0:11.88)			
5	5	SILVER WARRIOR	6	65.6	0:11.20	0:12.16 [5]	2.89L	0:34.89	+2
		Andrew Mallyon		1200m	400m	(0:12.16)			
6	7	SELLING SUNSET	2	65.6	0:11.23	0:12.34 [4]	3.84L	0:34.98	+3
		Rikki Jamieson		1200m	400m	(0:12.34)			

Scratched: Inspiration (#9), Original Glaze (#6), Tavis Town (#1)









#### Race 6: PIRCSA Class 1 Handicap - 1200m

25 October 2023 - 15:50



Track Rating: Good 4, Weather: Fine, Rail Position: +10m Entire

Section Field		5				Overall 1:11.24 (0:13.60)	1000m 0:57.64 (0:10.98)	800m 0:46.66 (0:11.38)	600m 0:35.28 (0:11.80)	400m 0:23.48 (0:11.39)	200m 0:12.09 (0:12.09)		Last 600m 0:35.28	
Rank	TAB	B Horse/Jockey	Barrier	Top Speed [km/h]	Fastest Section							Margin		Distance Travelled [m]
1	2	ORIENT'S SECRET	7	67.3	0:11.00	1:11.24 [1]	0:57.07 [10]	0:46.07 [9]	0:34.69 [9]	0:22.97 [9]	0:11.69 [7]	1:11.25	0:34.69	
		Martin Harley		1000m	1000m	(0:14.17)	(0:11.00)	(0:11.38)	(0:11.72)	(0:11.28)	(0:11.69)			
2	8	HELIKEDEMPRETTY	9	66.9	0:11.11	1:11.33 [2]	0:57.49 [4]	0:46.38 [7]	0:34.92 [8]	0:23.44 [3]	0:12.18 [1]	0.44L	0:34.92	+10
		Robbie Dolan		1000m	1000m	(0:13.84)	(0:11.11)	(0:11.46)	(0:11.48)	(0:11.26)	(0:12.18)			
3	1	A LOT OF BOOTY	4	68.2	0:10.94	1:11.35 [3]	0:57.40 [7]	0:46.46 [5]	0:35.15 [4]	0:23.42 [5]	0:12.06 [3]	0.63L	0:35.15	+2
		James Orman		1000m	1000m	(0:13.95)	(0:10.94)	(0:11.31)	(0:11.73)	(0:11.36)	(0:12.06)			
4	7	SET TO SHINE	5	67.4	0:11.23	1:11.40 [4]	0:57.80 [1]	0:46.57 [3]	0:35.01 [6]	0:23.21 [8]	0:11.88 [6]	0.92L	0:35.01	+7
		Angela Jones		Overall	1000m	(0:13.60)	(0:11.23)	(0:11.56)	(0:11.80)	(0:11.33)	(0:11.88)			
5	9	SHORE TO HAPPEN	1	67.9	0:11.02	1:11.44 [5]	0:57.58 [5]	0:46.56 [4]	0:35.29 [3]	0:23.52 [4]	0:12.02 [4]	1.06L	0:35.29	-1
		Jag Guthmann-Chester		Overall	1000m	(0:13.86)	(0:11.02)	(0:11.27)	(0:11.77)	(0:11.50)	(0:12.02)			
6	4	DEALING'S DONE	2	67.1	0:10.97	1:11.58 [6]	0:57.64 [6]	0:46.67 [6]	0:35.29 [5]	0:23.53 [6]	0:12.13 [5]	1.94L	0:35.29	+3
		Samantha Collett		1000m	1000m	(0:13.94)	(0:10.97)	(0:11.38)	(0:11.76)	(0:11.40)	(0:12.13)			
7	5	VICTORIA ROC	10	66.8	0:11.18	1:11.60 [7]	0:57.64 [8]	0:46.36 [10]	0:35.00 [10]	0:23.21 [10]	0:12.03 [8]	2.07L	0:35.00	+3
		Boris Thornton		1000m	400m	(0:13.96)	(0:11.28)	(0:11.36)	(0:11.79)	(0:11.18)	(0:12.03)			
8	6	PARIS AVENUE	6	67.2	0:11.01	1:11.74 [8]	0:57.75 [9]	0:46.74 [8]	0:35.34 [7]	0:23.62 [7]	0:12.10 [10]	2.87L	0:35.34	+1
		Andrew Mallyon		1000m	1000m	(0:13.99)	(0:11.01)	(0:11.40)	(0:11.72)	(0:11.52)	(0:12.10)			
9	10	RUM REVOLUTION	8	67.5	0:11.07	1:11.92 [9]	0:58.23 [2]	0:47.16 [2]	0:35.78 [2]	0:24.07 [2]	0:12.67 [2]	3.92L	0:35.78	+9
		Ben Thompson		1000m	1000m	(0:13.69)	(0:11.07)	(0:11.38)	(0:11.71)	(0:11.40)	(0:12.67)			
10	11	EARLSTON	3	68.4	0:10.80	1:12.32 [10]	0:58.54 [3]	0:47.74 [1]	0:36.36 [1]	0:24.56 [1]	0:12.73 [9]	6.29L	0:36.36	+1
		Melea Castle		1000m	1000m	(0:13.78)	(0:10.80)	(0:11.38)	(0:11.80)	(0:11.83)	(0:12.73)			

Scratched: Sir Carter (#3)

NA

Report Created: Wed 25 October 2023 17:34 GMT+ (Note: Timing is based on position data)

[] Ranking at each section and finish No data available at this section

No data available

SCN Saddle cloth number DNF Did not finish Did not track

DNT

Page 11/15



#### Race 7: PATTERSONS BUILD GROUP Class 1 Handicap - 1200m





Track Rating: Good 4, Weather: Fine, Rail Position: +10m Entire

Section Field		s				Overall 1:11.35 (0:14.18)	1000m 0:57.17 (0:11.73)	800m 0:45.44 (0:11.72)	600m 0:33.72 (0:11.20)	400m 0:22.52 (0:10.87)	200m 0:11.65 (0:11.65)		Last 600m 0:33.72	
Rank	TAE	B Horse/Jockey	Barrier	Top Speed [km/h]	Fastest Section							Margin		Distance Travelled [m]
1	9	JUMP'N FLY	7	66.7	0:10.87	1:11.35 [1]	0:57.17 [1]	0:45.44 [1]	0:33.72 [1]	0:22.52 [2]	0:11.65 [1]	1:11.35	0:33.72	
		Angela Jones		400m	400m	(0:14.18)	(0:11.73)	(0:11.72)	(0:11.20)	(0:10.87)	(0:11.65)			
2	8	JOVITA	4	67.2	0:10.88	1:11.45 [2]	0:57.14 [2]	0:45.45 [2]	0:33.75 [2]	0:22.62 [1]	0:11.74 [2]	0.57L	0:33.75	+2
		Taylor Marshall		400m	400m	(0:14.31)	(0:11.69)	(0:11.70)	(0:11.13)	(0:10.88)	(0:11.74)			
3	4	THE LIONS' GATE	1	67.5	0:10.79	1:11.59 [3]	0:57.05 [5]	0:45.20 [5]	0:33.57 [5]	0:22.44 [5]	0:11.65 [4]	1.44L	0:33.57	-1
		Martin Harley		400m	400m	(0:14.54)	(0:11.85)	(0:11.63)	(0:11.13)	(0:10.79)	(0:11.65)			
4	1	WARBY	11	68.6	0:10.62	1:11.64 [4]	0:56.40 [11]	0:44.70 [11]	0:33.16 [11]	0:22.02 [11]	0:11.40 [8]	1.73L	0:33.16	+4
		James Orman		400m	400m	(0:15.24)	(0:11.70)	(0:11.54)	(0:11.14)	(0:10.62)	(0:11.40)			
5	2	BRASCO	2	67.8	0:10.80	1:11.65 [5]	0:56.95 [6]	0:45.09 [7]	0:33.45 [7]	0:22.33 [7]	0:11.53 [6]	1.8L	0:33.45	+2
		Jake Bayliss		400m	400m	(0:14.70)	(0:11.86)	(0:11.64)	(0:11.12)	(0:10.80)	(0:11.53)			
6	3	DARK CHILL	9	67.1	0:10.82	1:11.66 [6]	0:56.65 [10]	0:44.95 [9]	0:33.41 [8]	0:22.30 [8]	0:11.48 [7]	1.81L	0:33.41	+4
		Ben Thompson		400m	400m	(0:15.01)	(0:11.70)	(0:11.54)	(0:11.11)	(0:10.82)	(0:11.48)			
7	11	IT'SMEMARIO	3	67.3	0:10.89	1:11.92 [7]	0:57.22 [7]	0:45.43 [6]	0:33.66 [9]	0:22.45 [10]	0:11.56 [10]	3.37L	0:33.66	+2
		Gary Geran		400m	400m	(0:14.70)	(0:11.79)	(0:11.77)	(0:11.21)	(0:10.89)	(0:11.56)			
8	5	OUR RED PLANET	10	67.0	0:10.99	1:11.94 [8]	0:57.42 [4]	0:45.64 [4]	0:34.12 [3]	0:23.04 [3]	0:12.05 [3]	3.46L	0:34.12	+8
		Cejay Graham		600m	400m	(0:14.52)	(0:11.78)	(0:11.52)	(0:11.08)	(0:10.99)	(0:12.05)			
9	6	EASY COMPANY	6	67.5	0:10.91	1:11.96 [9]	0:57.48 [3]	0:45.69 [3]	0:34.02 [4]	0:22.83 [4]	0:11.92 [5]	3.62L	0:34.02	+5
		Justin Huxtable		400m	400m	(0:14.48)	(0:11.79)	(0:11.67)	(0:11.19)	(0:10.91)	(0:11.92)			
10	10	SILVER ONYX	5	66.3	0:11.01	1:12.41 [10]	0:57.64 [8]	0:45.82 [8]	0:34.30 [6]	0:23.10 [6]	0:12.09 [9]	6.27L	0:34.30	+3
		Damien Thornton		400m	400m	(0:14.77)	(0:11.82)	(0:11.52)	(0:11.20)	(0:11.01)	(0:12.09)			

Report Created: Wed 25 October 2023 17:34 GMT+ (Note: Timing is based on position data)

[] Ranking at each section and finish .:-..- No data available at this section

NA No data available





#### Race 7: PATTERSONS BUILD GROUP Class 1 Handicap - 1200m



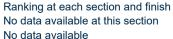
25 October 2023 - 16:30

Track Rating: Good 4, Weather: Fine, Rail Position: +10m Entire

	tion d Tir	nes					Overall 1:11.35 (0:14.18)	1000m 0:57.17 (0:11.73)	800m 0:45.44 (0:11.72)	600m 0:33.72 (0:11.20)	400m 0:22.52 (0:10.87)	200m 0:11.65 (0:11.65)		Last 600m 0:33.72	
Raı	nk T	AB	Horse/Jockey	Barrier	Top Speed [km/h]	Fastest Section							Margin		Distance Travelled [m]
11		7	SPILLIFY	8	66.8	0:11.09	1:13.00 [11]	0:58.00 [9]	0:46.21 [10]	0:34.68 [10]	0:23.59 [9]	0:12.40 [11]	9.72L	0:34.68	+6
			Kirk Matheson		600m	600m	(0:15.00)	(0:11.79)	(0:11.53)	(0:11.09)	(0:11.19)	(0:12.40)			











#### Race 8: LADBROKE IT! BENCHMARK 70 Handicap - 1800m

25 October 2023 - 17:10



Track Rating: Good 4, Weather: Fine, Rail Position: +10m Entire

Section Field		5				Overall 1:49.99 (0:14.24)	1600m 1:35.75 (0:12.37)	1400m 1:23.38 (0:12.19)	1200m 1:11.19 (0:11.57)	1000m 0:59.62 (0:11.92)	800m 0:47.70 (0:11.53)	600m 0:36.17 (0:11.57)	Last 600m 0:36.17	
Rank	TAB	Horse/Jockey	Barrier	Top Speed [km/h]	Fastest Section									Distance Travelled [m]
1	6	NOBLE CAT	3	64.2	0:11.40	1:49.99 [1]	1:35.03 [7]	1:22.71 [7]	1:10.48 [7]	0:58.62 [6]	0:46.74 [6]	0:35.11 [6]	0:35.11	
		Martin Harley		600m	600m	(0:14.96)	(0:12.32)	(0:12.23)	(0:11.86)	(0:11.88)	(0:11.63)	(0:11.40)		
2	2	MONTABOT	7	66.0	0:11.27	1:50.00 [2]	1:34.93 [8]	1:22.68 [8]	1:10.46 [8]	0:58.41 [9]	0:46.39 [9]	0:34.80 [9]	0:34.80	+3
		Ben Thompson		400m	400m	(0:15.07)	(0:12.25)	(0:12.22)	(0:12.05)	(0:12.02)	(0:11.59)	(0:11.33)		
3	13	HOSTAGE OF WAR	5	64.1	0:11.53	1:50.06 [3]	1:35.82 [1]	1:23.45 [1]	1:11.26 [1]	0:59.69 [1]	0:47.77 [1]	0:36.24 [1]	0:36.24	-3
		Melea Castle		1200m	800m	(0:14.24)	(0:12.37)	(0:12.19)	(0:11.57)	(0:11.92)	(0:11.53)	(0:11.57)		
4	8	RAGING POLE	2	64.1	0:11.50	1:50.07 [4]	1:35.34 [4]	1:23.12 [4]	1:10.97 [4]	0:59.24 [3]	0:47.29 [3]	0:35.79 [2]	0:35.79	-5
		Angela Jones		400m	800m	(0:14.73)	(0:12.22)	(0:12.15)	(0:11.73)	(0:11.95)	(0:11.50)	(0:11.60)		
5	12	HIGHLAND CATHEDRAL	6	65.1	0:11.42	1:50.27 [5]	1:35.82 [2]	1:23.46 [2]	1:11.27 [3]	0:59.43 [4]	0:47.27 [4]	0:35.62 [4]	0:35.62	+11
		Damien Thornton		400m	400m	(0:14.45)	(0:12.36)	(0:12.19)	(0:11.84)	(0:12.16)	(0:11.65)	(0:11.49)		
6	3	LUCKY EXCHANGE	12	64.4	0:11.35	1:50.28 [6]	1:35.00 [9]	1:22.70 [9]	1:10.50 [9]	0:58.70 [8]	0:46.83 [8]	0:35.26 [7]	0:35.26	-1
		Les Tilley		800m	600m	(0:15.28)	(0:12.30)	(0:12.20)	(0:11.80)	(0:11.87)	(0:11.57)	(0:11.35)		
7	5	MIGHTY WILLIE	4	64.9	0:11.44	1:50.49 [7]	1:35.70 [5]	1:23.30 [5]	1:11.18 [5]	0:59.36 [5]	0:47.27 [5]	0:35.64 [5]	0:35.64	+2
		James Orman		600m	600m	(0:14.79)	(0:12.40)	(0:12.12)	(0:11.82)	(0:12.09)	(0:11.63)	(0:11.44)		
8	9	ROSE OF DUPORTH	9	65.5	0:11.42	1:50.66 [8]	1:35.70 [6]	1:23.38 [6]	1:11.18 [6]	0:59.26 [7]	0:47.29 [7]	0:35.60 [8]	0:35.60	+9
		Robbie Dolan		600m	600m	(0:14.96)	(0:12.32)	(0:12.20)	(0:11.92)	(0:11.97)	(0:11.69)	(0:11.42)		
9	4	SVINDAL	8	63.8	0:11.66	1:51.70 [9]	1:37.09 [3]	1:24.83 [3]	1:12.85 [2]	1:01.19 [2]	0:49.07 [2]	0:37.38 [3]	0:37.38	+4
		Michael Cahill		1200m	1200m	(0:14.61)	(0:12.26)	(0:11.98)	(0:11.66)	(0:12.12)	(0:11.69)	(0:11.77)		

Scratched: Security Advisor (#10), Intuition (#1), Bedford Square (#11), Dhakuri (#7)

Report Created: Wed 25 October 2023 17:34 GMT+ (Note: Timing is based on position data)

[] Ranking at each section and finish .:-..- No data available at this section

NA

No data available at this se





#### Race 8: LADBROKE IT! BENCHMARK 70 Handicap - 1800m





Track Rating: Good 4, Weather: Fine, Rail Position: +10m Entire

Section Field						400m 0:24.60 (0:11.97)	200m 0:12.63 (0:12.63)		Last 600m 0:36.17	1
Rank	TAB	Horse/Jockey	Barrier	Top Speed [km/h]	Fastest Section			Margin		Distance Travelled [m]
1	6	NOBLE CAT	3	64.2	0:11.40	0:23.71 [5]	0:12.26 [4]	1:49.99	0:35.11	
		Martin Harley		600m	600m	(0:11.45)	(0:12.26)			
2	2	MONTABOT	7	66.0	0:11.27	0:23.47 [9]	0:12.20 [5]	0.08L	0:34.80	+3
		Ben Thompson		400m	400m	(0:11.27)	(0:12.20)			
3	13	HOSTAGE OF WAR	5	64.1	0:11.53	0:24.67 [1]	0:12.70 [1]	0.41L	0:36.24	-3
		Melea Castle		1200m	800m	(0:11.97)	(0:12.70)			
4	8	RAGING POLE	2	64.1	0:11.50	0:24.19 [2]	0:12.66 [2]	0.5L	0:35.79	-5
		Angela Jones		400m	800m	(0:11.53)	(0:12.66)			
5	12	HIGHLAND CATHEDRAL	6	65.1	0:11.42	0:24.13 [4]	0:12.71 [3]	1.66L	0:35.62	+11
		Damien Thornton		400m	400m	(0:11.42)	(0:12.71)			
6	3	LUCKY EXCHANGE	12	64.4	0:11.35	0:23.91 [7]	0:12.31 [8]	1.74L	0:35.26	-1
		Les Tilley		800m	600m	(0:11.60)	(0:12.31)			
7	5	MIGHTY WILLIE	4	64.9	0:11.44	0:24.20 [6]	0:12.67 [6]	2.94L	0:35.64	+2
		James Orman		600m	600m	(0:11.53)	(0:12.67)			
8	9	ROSE OF DUPORTH	9	65.5	0:11.42	0:24.18 [8]	0:12.76 [7]	3.93L	0:35.60	+9
		Robbie Dolan		600m	600m	(0:11.42)	(0:12.76)			
9	4	SVINDAL	8	63.8	0:11.66	0:25.61 [3]	0:13.57 [9]	10.08L	0:37.38	+4
		Michael Cahill		1200m	1200m	(0:12.04)	(0:13.57)			

Scratched: Security Advisor (#10), Intuition (#1), Bedford Square (#11), Dhakuri (#7)

Report Created: Wed 25 October 2023 17:34 GMT+ (Note: Timing is based on position data)

[] Ranking at each section and finish .:-..- No data available at this section

NA

No data available at this se No data available

