

Race 1: CHANNEL 7 BENCHMARK 78 Handicap - 2400m





Track Rating: Good 4, Weather: Fine, Rail Position: True

Section Field		;				Overall 2:29.94 (0:13.92)	2200m 2:16.02 (0:11.24)	2000m 2:04.78 (0:11.63)	1800m 1:53.15 (0:12.52)	1600m 1:40.63 (0:12.92)	1400m 1:27.71 (0:12.93)	1200m 1:14.78 (0:13.03)	Last 600m 0:00.00	
Rank	TAB	Horse/Jockey	Barrier	Top Speed [km/h]	Fastest Section									Distance Travelled [m]
1	4	KUREDER	3	63.9	0:11.51	2:29.94 [1]	2:15.80 [5]	2:04.29 [6]	1:52.45 [5]	1:40.17 [4]	1:27.34 [3]	1:14.49 [3]	0:35.91	
		James Orman		2200m	2200m	(0:14.14)	(0:11.51)	(0:11.84)	(0:12.28)	(0:12.83)	(0:12.85)	(0:13.00)		
2	2	OSTERMEIER	7	64.3	0:11.56	2:29.95 [2]	2:14.92 [9]	2:03.13 [10]	1:51.34 [9]	1:39.31 [9]	1:26.51 [9]	1:13.46 [9]	0:35.70	+4
		Cejay Graham		400m	600m	(0:15.03)	(0:11.79)	(0:11.79)	(0:12.03)	(0:12.80)	(0:13.05)	(0:13.03)		
3	9	BEDFORD SQUARE Damien Thornton	9	Data was no tracked for		-:	-:	-:	-:	-:	-:	-:	-:,	,-
4	3	I AM THE EMPIRE	2	64.1	0:11.36	2:30.29 [4]	2:16.37 [1]	2:05.01 [3]	1:53.39 [2]	1:40.98 [1]	1:28.06 [1]	1:15.13 [1]	0:36.52	+1
		Bailey Wheeler		2200m	2200m	(0:13.92)	(0:11.36)	(0:11.62)	(0:12.41)	(0:12.92)	(0:12.93)	(0:13.03)		
5	8	OSAKA MISS	5	63.9	0:11.46	2:30.85 [5]	2:16.67 [6]	2:05.21 [5]	1:53.07 [6]	1:40.54 [6]	1:27.74 [6]	1:14.91 [6]	0:36.53	+1
		Kyle Wilson-Taylor		2200m	2200m	(0:14.18)	(0:11.46)	(0:12.14)	(0:12.53)	(0:12.80)	(0:12.83)	(0:12.97)		
6	1	TAPPY'S LAD Todd Banks	8	Data was no tracked for		-:	-:	-:	-:	-:	-(,	-:	-:	,-
7	7	IRIDESSA	1	63.3	0:11.55	2:31.00 [7]	2:16.55 [7]	2:05.00 [7]	1:53.04 [7]	1:40.62 [8]	1:27.79 [7]	1:14.93 [7]	0:36.56	+4
		Trudy Thornton		2200m	2200m	(0:14.45)	(0:11.55)	(0:11.96)	(0:12.42)	(0:12.83)	(0:12.86)	(0:12.96)		
8	5	BADER	4	63.4	0:11.54	2:31.01 [8]	2:16.51 [8]	2:04.97 [8]	1:53.02 [8]	1:40.64 [7]	1:27.67 [8]	1:14.74 [8]	0:36.45	+7
		Luke Tarrant		2200m	2200m	(0:14.50)	(0:11.54)	(0:11.95)	(0:12.38)	(0:12.97)	(0:12.93)	(0:12.97)		
9	11	CLASSIC DEEL	6	64.9	0:11.36	2:31.01 [9]	2:17.01 [3]	2:05.65 [4]	1:53.67 [4]	1:41.01 [5]	1:28.02 [5]	1:15.16 [5]	0:36.81	+15
		Samantha Collett		Overall	2200m	(0:14.00)	(0:11.36)	(0:11.98)	(0:12.66)	(0:12.99)	(0:12.86)	(0:12.98)		
10	10	DRAKE PASSAGE	10	65.4	0:11.25	2:32.64 [10]	2:18.67 [2]	2:07.42 [2]	1:55.61 [3]	1:42.99 [3]	1:29.97 [4]	1:16.97 [4]	0:38.56	+8
		Ben Thompson		2200m	2200m	(0:13.97)	(0:11.25)	(0:11.81)	(0:12.62)	(0:13.02)	(0:13.00)	(0:13.05)		

Report Created: Sat 9 December 2023 18:24 GMT+ (Note: Timing is based on position data)

[] Ranking at each section and finish .:-..- No data available at this section

NA

No data available at this sectio No data available





Race 1: CHANNEL 7 BENCHMARK 78 Handicap - 2400m



09 December 2023 - 12:04

Track Rating: Good 4, Weather: Fine, Rail Position: True

	ction ld Tir						Overall 2:29.94 (0:13.92)	2200m 2:16.02 (0:11.24)	2000m 2:04.78 (0:11.63)	1800m 1:53.15 (0:12.52)	1600m 1:40.63 (0:12.92)	1400m 1:27.71 (0:12.93)	1200m 1:14.78 (0:13.03)	Last 600m 0:00.00	
Ra	nk 1	ГАВ	Horse/Jockey	Barrier	Top Speed [km/h]	Fastest Section									Distance Travelled [m]
1	1	6	CASSOWARY	11	66.3	0:11.12	2:35.23 [11]	2:21.19 [4]	2:10.07 [1]	1:58.44 [1]	1:45.85 [2]	1:32.88 [2]	1:19.92 [2]	0:41.18	+8
			Nozi Tomizawa		2200m	2200m	(0:14.04)	(0:11.12)	(0:11.63)	(0:12.59)	(0:12.97)	(0:12.96)	(0:12.99)		





Ranking at each section and finish No data available at this section No data available

SCN Saddle cloth number DNF Did not finish DNT

Did not track





Race 1: CHANNEL 7 BENCHMARK 78 Handicap - 2400m





Track Rating: Good 4, Weather: Fine, Rail Position: True

Section Field		;				1000m 1:01.75 (0:12.81)	800m 0:48.94 (0:12.77)	600m 0:36.17 (0:12.00)	400m 0:24.17 (0:11.61)	200m 0:12.56 (0:12.56)		Last 600m 0:00.00	
Rank	TAB	Horse/Jockey	Barrier	Top Speed [km/h]	Fastest Section					Margin	Margin		Distance Travelled [m]
1	4	KUREDER	3	63.9	0:11.51	1:01.49 [3]	0:48.59 [3]	0:35.91 [2]	0:24.15 [2]	0:12.56 [1]	2:29.94	0:35.91	
		James Orman		2200m	2200m	(0:12.90)	(0:12.68)	(0:11.76)	(0:11.59)	(0:12.56)			
2	2	OSTERMEIER	7	64.3	0:11.56	1:00.43 [9]	0:47.81 [9]	0:35.70 [6]	0:24.14 [3]	0:12.54 [3]	0.02L	0:35.70	+4
		Cejay Graham		400m	600m	(0:12.62)	(0:12.11)	(0:11.56)	(0:11.60)	(0:12.54)			
3	9	BEDFORD SQUARE Damien Thornton	9	Data was no tracked for		-:	-:	-:	-:	-:	0.52L	-:	
4	3	I AM THE EMPIRE	2	64.1	0:11.36	1:02.10 [1]	0:49.29 [1]	0:36.52 [1]	0:24.52 [1]	0:12.90 [2]	2.03L	0:36.52	+1
		Bailey Wheeler		2200m	2200m	(0:12.81)	(0:12.77)	(0:12.00)	(0:11.62)	(0:12.90)			
5	8	OSAKA MISS	5	63.9	0:11.46	1:01.94 [6]	0:49.10 [6]	0:36.53 [7]	0:24.64 [5]	0:12.77 [5]	5.35L	0:36.53	+1
		Kyle Wilson-Taylor		2200m	2200m	(0:12.84)	(0:12.57)	(0:11.89)	(0:11.87)	(0:12.77)			
6	1	TAPPY'S LAD Todd Banks	8	Data was no tracked for		-:	-:	-:	-:	-:	5.86L	-:	
7	7	IRIDESSA	1	63.3	0:11.55	1:01.97 [7]	0:49.22 [7]	0:36.56 [9]	0:24.51 [6]	0:12.67 [6]	6.23L	0:36.56	+4
		Trudy Thornton		2200m	2200m	(0:12.75)	(0:12.66)	(0:12.05)	(0:11.84)	(0:12.67)			
8	5	BADER	4	63.4	0:11.54	1:01.77 [8]	0:49.07 [8]	0:36.45 [10]	0:24.31 [9]	0:12.43 [8]	6.29L	0:36.45	+7
		Luke Tarrant		2200m	2200m	(0:12.70)	(0:12.62)	(0:12.14)	(0:11.88)	(0:12.43)			
9	11	CLASSIC DEEL	6	64.9	0:11.36	1:02.18 [5]	0:49.38 [5]	0:36.81 [5]	0:24.51 [7]	0:12.63 [7]	6.3L	0:36.81	+15
		Samantha Collett		Overall	2200m	(0:12.80)	(0:12.57)	(0:12.30)	(0:11.88)	(0:12.63)			
10	10	DRAKE PASSAGE	10	65.4	0:11.25	1:03.92 [4]	0:51.06 [4]	0:38.56 [4]	0:26.08 [8]	0:13.65 [9]	15.87L	0:38.56	+8
		Ben Thompson		2200m	2200m	(0:12.86)	(0:12.50)	(0:12.48)	(0:12.43)	(0:13.65)			

Report Created: Sat 9 December 2023 18:24 GMT+ (Note: Timing is based on position data)

[] Ranking at each section and finish No data available at this section

NA

No data available





Race 1: CHANNEL 7 BENCHMARK 78 Handicap - 2400m



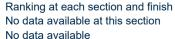
09 December 2023 - 12:04

Track Rating: Good 4, Weather: Fine, Rail Position: True

Sec Fiel							1000m 1:01.75 (0:12.81)	800m 0:48.94 (0:12.77)	600m 0:36.17 (0:12.00)	400m 0:24.17 (0:11.61)	200m 0:12.56 (0:12.56)		Last 600m 0:00.00	
Ran	nk 1	ГАВ	Horse/Jockey	Barrier	Top Speed [km/h]	Fastest Section						Margin		Distance Travelled [m]
11		6	CASSOWARY	11	66.3	0:11.12	1:06.93 [2]	0:54.07 [2]	0:41.18 [3]	0:28.30 [10]	0:14.85 [10]	31.07L	0:41.18	+8
			Nozi Tomizawa		2200m	2200m	(0:12.86)	(0:12.89)	(0:12.88)	(0:13.45)	(0:14.85)			











Race 2: XXXX RQ SUMMER PROVINCIAL SERIES (FINAL) NO METRO WINS LAST 2 YEARS HANDICAP - 1300m

09 December 2023 - 12:39



Track Rating: Good 4, Weather: Fine, Rail Position: True

Section Field		s				Overall 1:16.53 (0:07.54)	1200m 1:08.99 (0:10.84)	1000m 0:58.15 (0:11.12)	800m 0:47.03 (0:11.83)	600m 0:35.20 (0:11.74)	400m 0:23.46 (0:11.36)	Last 600m 0:35.20	
Rank	TAE	B Horse/Jockey	Barrier	Top Speed [km/h]	Fastest Section								Distance Travelled [m]
1	4	WILLINGA FREEFALL	9	67.8	0:07.69	1:16.53 [1]	1:08.84 [6]	0:57.87 [4]	0:46.76 [4]	0:34.82 [4]	0:23.15 [4]	0:34.82	
		Andrew Mallyon		1000m	Overall	(0:07.69)	(0:10.97)	(0:11.11)	(0:11.94)	(0:11.67)	(0:11.23)		
2	1	BEAUX RUMBLE	4	67.0	0:07.54	1:16.82 [2]	1:09.28 [1]	0:58.33 [2]	0:47.14 [3]	0:35.34 [3]	0:23.73 [2]	0:35.34	-3
		Ryan Maloney		1200m	Overall	(0:07.54)	(0:10.95)	(0:11.19)	(0:11.80)	(0:11.61)	(0:11.34)		
3	5	THE CULLINAN	6	66.2	0:07.91	1:16.87 [3]	1:08.96 [9]	0:57.92 [9]	0:46.51 [8]	0:34.86 [8]	0:23.36 [7]	0:34.86	-1
		Luke Tarrant		1200m	Overall	(0:07.91)	(0:11.04)	(0:11.41)	(0:11.65)	(0:11.50)	(0:11.28)		
4	3	WINSTON SMURFHILL	3	66.3	0:07.67	1:17.01 [4]	1:09.34 [5]	0:58.30 [6]	0:46.93 [7]	0:35.04 [7]	0:23.49 [8]	0:35.04	-1
		Robbie Dolan		1200m	Overall	(0:07.67)	(0:11.04)	(0:11.37)	(0:11.89)	(0:11.55)	(0:11.25)		
5	12	PREPOTENT	10	65.1	0:08.05	1:17.10 [5]	1:09.05 [10]	0:57.75 [10]	0:46.35 [10]	0:34.67 [10]	0:23.09 [10]	0:34.67	-2
		Kyle Wilson-Taylor		1000m	Overall	(0:08.05)	(0:11.30)	(0:11.40)	(0:11.68)	(0:11.58)	(0:11.25)		
6	14	MISS TAMBO	13	67.5	0:08.17	1:17.14 [6]	1:08.97 [11]	0:57.56 [11]	0:46.29 [12]	0:34.69 [11]	0:23.11 [11]	0:34.69	-9
		Ben Thompson		400m	Overall	(0:08.17)	(0:11.41)	(0:11.27)	(0:11.60)	(0:11.58)	(0:10.99)		
7	16	ALFA LILY	7	67.1	0:07.76	1:17.22 [7]	1:09.46 [7]	0:58.52 [5]	0:47.21 [6]	0:35.45 [5]	0:23.80 [5]	0:35.45	-2
		Samantha Collett		1200m	Overall	(0:07.76)	(0:10.94)	(0:11.31)	(0:11.76)	(0:11.65)	(0:11.50)		
8	15	VONZITHER	12	68.8	0:07.60	1:17.34 [8]	1:09.74 [2]	0:58.96 [1]	0:47.84 [1]	0:36.01 [1]	0:24.27 [1]	0:36.01	-2
		Mark Du Plessis		1200m	Overall	(0:07.60)	(0:10.78)	(0:11.12)	(0:11.83)	(0:11.74)	(0:11.67)		
9	2	QUACKERY	5	66.7	0:07.90	1:17.48 [9]	1:09.58 [8]	0:58.54 [8]	0:47.12 [9]	0:35.42 [9]	0:23.68 [9]	0:35.42	+0
		Nozi Tomizawa		1200m	Overall	(0:07.90)	(0:11.04)	(0:11.42)	(0:11.70)	(0:11.74)	(0:11.24)		
10	7	BOOM COURT	1	67.0	0:07.64	1:17.69 [10]	1:10.05 [3]	0:58.96 [7]	0:47.74 [5]	0:35.86 [6]	0:24.19 [6]	0:35.86	-6
		Taylor Marshall		1200m	Overall	(0:07.64)	(0:11.09)	(0:11.22)	(0:11.88)	(0:11.67)	(0:11.45)		

Scratched: Guts 'N' Glory (#9), Money Man (#10), Ultimate Outcome (#13), Parachuter (#11)

Report Created: Sat 9 December 2023 18:24 GMT+ (Note: Timing is based on position data)

[] Ranking at each section and finish .:-..- No data available at this section

NA No data available

SCN Saddle cloth number
DNF Did not finish
DNT Did not track



Page 5/29



Race 2: XXXX RQ SUMMER PROVINCIAL SERIES (FINAL) NO METRO WINS LAST 2 YEARS HANDICAP - 1300m

09 December 2023 - 12:39



Track Rating: Good 4, Weather: Fine, Rail Position: True

Section Field		5				Overall 1:16.53 (0:07.54)	1200m 1:08.99 (0:10.84)	1000m 0:58.15 (0:11.12)	800m 0:47.03 (0:11.83)	600m 0:35.20 (0:11.74)	400m 0:23.46 (0:11.36)	Last 600m 0:35.20	
Rank	TAE	3 Horse/Jockey	Barrier	Top Speed [km/h]	Fastest Section								Distance Travelled [m]
11	6	YOUR TOO GOOD	8	68.2	0:07.65	1:18.02 [11]	1:10.37 [4]	0:59.48 [3]	0:48.37 [2]	0:36.69 [1]	0:24.77 [3]	0:36.69	-3
		James Orman		1200m	Overall	(0:07.65)	(0:10.89)	(0:11.11)	(0:11.68)	(0:11.92)	(0:11.59)		
12	8	BUNDYANDCOKE	11	66.6	0:08.33	1:18.25 [12]	1:09.92 [12]	0:58.63 [12]	0:47.44 [11]	0:35.71 [12]	0:24.02 [12]	0:35.71	+4
		Jason Taylor		1000m	Overall	(0:08.33)	(0:11.29)	(0:11.19)	(0:11.73)	(0:11.69)	(0:11.40)		

Scratched: Guts 'N' Glory (#9), Money Man (#10), Ultimate Outcome (#13), Parachuter (#11)

Report Created: Sat 9 December 2023 18:24 GMT+ (Note: Timing is based on position data)



Ranking at each section and finish No data available at this section No data available





Race 2: XXXX RQ SUMMER PROVINCIAL SERIES (FINAL) NO METRO WINS LAST 2 YEARS HANDICAP - 1300m

09 December 2023 - 12:39



Track Rating: Good 4, Weather: Fine, Rail Position: True

 Section
 200m
 Last 600m

 Field Times
 0:12.10 (0:12.10)
 0:35.20

Rank	TAB	Horse/Jockey	Barrier	Top Speed [km/h]	Fastest Section		Margin		Distance Travelled [m]
1	4	WILLINGA FREEFALL	9	67.8	0:07.69	0:11.92 [2]	1:16.53	0:34.	82
		Andrew Mallyon		1000m	Overall	(0:11.92)			
2	1	BEAUX RUMBLE	4	67.0	0:07.54	0:12.39 [1]	1.69L	0:35.	34 -3
		Ryan Maloney		1200m	Overall	(0:12.39)			
3	5	THE CULLINAN	6	66.2	0:07.91	0:12.08 [5]	1.97L	0:34.	86 -1
		Luke Tarrant		1200m	Overall	(0:12.08)			
4	3	WINSTON SMURFHILL	3	66.3	0:07.67	0:12.24 [4]	2.84L	0:35.	04 -1
		Robbie Dolan		1200m	Overall	(0:12.24)			
5	12	PREPOTENT	10	65.1	0:08.05	0:11.84 [11]	3.36L	0:34.	67 -2
		Kyle Wilson-Taylor		1000m	Overall	(0:11.84)			
6	14	MISS TAMBO	13	67.5	0:08.17	0:12.12 [9]	3.61L	0:34.	69 -9
		Ben Thompson		400m	Overall	(0:12.12)			
7	16	ALFA LILY	7	67.1	0:07.76	0:12.30 [7]	4.07L	0:35.	45 -2
		Samantha Collett		1200m	Overall	(0:12.30)			
8	15	VONZITHER	12	68.8	0:07.60	0:12.60 [3]	4.74L	0:36.	01 -2
		Mark Du Plessis		1200m	Overall	(0:12.60)			
9	2	QUACKERY	5	66.7	0:07.90	0:12.44 [10]	5.59L	0:35.	42 +0
		Nozi Tomizawa		1200m	Overall	(0:12.44)			
10	7	BOOM COURT	1	67.0	0:07.64	0:12.74 [8]	6.82L	0:35.	86 -6
		Taylor Marshall		1200m	Overall	(0:12.74)			

Scratched: Guts 'N' Glory (#9), Money Man (#10), Ultimate Outcome (#13), Parachuter (#11)

Report Created: Sat 9 December 2023 18:24 GMT+ (Note: Timing is based on position data)

[] Ranking at each section and finish .:-..- No data available at this section

NA No data available

SCN Saddle cloth number
DNF Did not finish
DNT Did not track



Page 7/29



Race 2: XXXX RQ SUMMER PROVINCIAL SERIES (FINAL) NO METRO WINS LAST 2 YEARS HANDICAP - 1300m

09 December 2023 - 12:39



Track Rating: Good 4, Weather: Fine, Rail Position: True

 Section
 200m
 Last 600m

 Field Times
 0:12.10 (0:12.10)
 0:35.20

						(**************************************				
Rank	TAE	3 Horse/Jockey	Barrier	Top Speed [km/h]	Fastest Section		Margin			Distance Travelled [m]
11	6	YOUR TOO GOOD	8	68.2	0:07.65	0:13.18 [6]	8.78L		0:36.69	-3
		James Orman		1200m	Overall	(0:13.18)				
12	8	BUNDYANDCOKE	11	66.6	0:08.33	0:12.62 [12]	10.13L		0:35.71	+4
		Jason Taylor		1000m	Overall	(0:12.62)				

Scratched: Guts 'N' Glory (#9), Money Man (#10), Ultimate Outcome (#13), Parachuter (#11)

Report Created: Sat 9 December 2023 18:24 GMT+ (Note: Timing is based on position data)

[] Ranking at each section and finish:---- No data available at this sectionNA No data available





Race 3: EUREKA STUD PHELAN READY - 1000m





Track Rating: Good 4, Weather: Fine, Rail Position: True

Section Field		5				Overall 0:59.20 (0:13.91)	800m 0:45.29 (0:10.84)	600m 0:34.45 (0:11.11)	400m 0:23.34 (0:11.20)	200m 0:12.14 (0:12.14)		Last 600m 0:34.45	
Rank	TAB	B Horse/Jockey	Barrier	Top Speed [km/h]	Fastest Section						Margin		Distance avelled [m]
1	5	BEAU DAZZLER	1	66.8	0:10.95	0:59.20 [1]	0:45.18 [2]	0:34.23 [3]	0:23.12 [3]	0:11.95 [3]	0:59.20	0:34.23	
		Robbie Dolan		800m	800m	(0:14.02)	(0:10.95)	(0:11.11)	(0:11.17)	(0:11.95)			
2	2	MISHANI EXPLORER	3	68.0	0:10.84	0:59.31 [2]	0:45.40 [1]	0:34.56 [1]	0:23.45 [1]	0:12.25 [1]	0.63L	0:34.56	-1
		Samantha Collett		800m	800m	(0:13.91)	(0:10.84)	(0:11.11)	(0:11.20)	(0:12.25)			
3	7	BUTWEDID	4	70.1	0:10.70	0:59.34 [3]	0:45.29 [3]	0:34.59 [2]	0:23.47 [2]	0:12.28 [2]	0.84L	0:34.59	-4
		Damien Thornton		Overall	800m	(0:14.05)	(0:10.70)	(0:11.12)	(0:11.19)	(0:12.28)			
4	4	MISHANI HERCULES	2	67.9	0:10.86	0:59.59 [4]	0:45.46 [4]	0:34.60 [4]	0:23.51 [4]	0:12.32 [4]	2.27L	0:34.60	+2
		Ben Thompson		800m	800m	(0:14.13)	(0:10.86)	(0:11.09)	(0:11.19)	(0:12.32)			

Scratched: Spywire (#1), Boomroux (#3), Invading Jilly (#6)

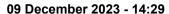
Report Created: Sat 9 December 2023 18:24 GMT+ (Note: Timing is based on position data)

[] Ranking at each section and finish:---- No data available at this sectionNA No data available





Race 5: MAGIC MILLIONS QTIS Three-Year-Old Handicap - 1400m





Track Rating: Good 4, Weather: Fine, Rail Position: True

Section Field		;				Overall 1:23.74 (0:13.51)	1200m 1:10.23 (0:10.91)	1000m 0:59.32 (0:11.66)	800m 0:47.66 (0:12.10)	600m 0:35.56 (0:11.61)	400m 0:23.95 (0:11.45)	Last 600m 0:35.56	
Rank	TAB	Horse/Jockey	Barrier	Top Speed [km/h]	Fastest Section								Distance Travelled [m]
1	3	WEIGALL TIGER	3	67.0	0:11.08	1:23.74 [1]	1:10.16 [3]	0:59.08 [4]	0:47.30 [4]	0:35.42 [4]	0:23.95 [1]	0:35.42	
		Cejay Graham		Overall	1200m	(0:13.58)	(0:11.08)	(0:11.78)	(0:11.88)	(0:11.47)	(0:11.45)		
2	16	EXOTIQUE MISS	4	67.2	0:10.86	1:23.93 [2]	1:10.22 [4]	0:59.36 [3]	0:47.61 [3]	0:35.62 [3]	0:23.89 [3]	0:35.62	+1
		Mark Du Plessis		1200m	1200m	(0:13.71)	(0:10.86)	(0:11.75)	(0:11.99)	(0:11.73)	(0:11.46)		
3	2	TRIFLING	2	67.1	0:10.93	1:24.01 [3]	1:09.97 [11]	0:59.04 [8]	0:47.31 [7]	0:35.33 [6]	0:23.65 [7]	0:35.33	+2
		Michael Rodd		1200m	1200m	(0:14.04)	(0:10.93)	(0:11.73)	(0:11.98)	(0:11.68)	(0:11.44)		
4	5	VICTORY WIN	11	66.0	0:11.21	1:24.29 [4]	1:10.17 [12]	0:58.96 [13]	0:47.19 [13]	0:35.18 [13]	0:23.62 [10]	0:35.18	-2
		Bailey Wheeler		Overall	1200m	(0:14.12)	(0:11.21)	(0:11.77)	(0:12.01)	(0:11.56)	(0:11.21)		
5	13	COOL MUSIC	15	67.2	0:10.98	1:24.33 [5]	1:10.02 [13]	0:59.04 [12]	0:47.38 [9]	0:35.40 [9]	0:23.79 [9]	0:35.40	+1
		Luke Tarrant		Overall	1200m	(0:14.31)	(0:10.98)	(0:11.66)	(0:11.98)	(0:11.61)	(0:11.40)		
6	11	THE INFLICTOR	9	67.5	0:11.12	1:24.36 [6]	1:10.33 [10]	0:59.21 [10]	0:47.41 [10]	0:35.32 [10]	0:23.61 [12]	0:35.32	+3
		Melea Castle		Overall	1200m	(0:14.03)	(0:11.12)	(0:11.80)	(0:12.09)	(0:11.71)	(0:11.39)		
7	12	BETTERLETMEDANCE	5	66.4	0:11.11	1:24.53 [7]	1:10.72 [6]	0:59.61 [6]	0:47.84 [6]	0:35.83 [7]	0:24.22 [5]	0:35.83	+3
		Kyle Wilson-Taylor		1200m	1200m	(0:13.81)	(0:11.11)	(0:11.77)	(0:12.01)	(0:11.61)	(0:11.62)		
8	15	SOUL LADY	8	66.1	0:11.26	1:24.53 [8]	1:10.50 [9]	0:59.24 [11]	0:47.45 [12]	0:35.43 [12]	0:23.85 [11]	0:35.43	+6
		Damien Thornton		600m	1200m	(0:14.03)	(0:11.26)	(0:11.79)	(0:12.02)	(0:11.58)	(0:11.45)		
9	8	SPICY LEGEND	10	67.5	0:10.93	1:24.55 [9]	1:11.02 [2]	1:00.09 [2]	0:48.35 [2]	0:36.36 [2]	0:24.73 [2]	0:36.36	+0
		Jag Guthmann-Chester		Overall	1200m	(0:13.53)	(0:10.93)	(0:11.74)	(0:11.99)	(0:11.63)	(0:11.79)		
10	9	MASTERPLAN	13	66.9	0:11.10	1:25.08 [10]	1:11.13 [8]	1:00.03 [9]	0:48.09 [11]	0:35.99 [11]	0:24.29 [13]	0:35.99	+13
		Sean Cormack		400m	1200m	(0:13.95)	(0:11.10)	(0:11.94)	(0:12.10)	(0:11.70)	(0:11.35)		

Scratched: What A Weekend (#10), She Mine (#7), Golden Decade (#4)

Report Created: Sat 9 December 2023 18:24 GMT+ (Note: Timing is based on position data)

[] Ranking at each section and finish .:-..- No data available at this section

NA No data available

SCN Saddle cloth number
DNF Did not finish

DNT Did not track



Page 10/29



Race 5: MAGIC MILLIONS QTIS Three-Year-Old Handicap - 1400m



09 December 2023 - 14:29

Track Rating: Good 4, Weather: Fine, Rail Position: True

Section Field		6				Overall 1:23.74 (0:13.51)	1200m 1:10.23 (0:10.91)	1000m 0:59.32 (0:11.66)	800m 0:47.66 (0:12.10)	600m 0:35.56 (0:11.61)	400m 0:23.95 (0:11.45)	Last 600m 0:35.56	
Rank	TAB	3 Horse/Jockey	Barrier	Top Speed [km/h]	Fastest Section								Distance Travelled [m]
11	6	BLACK MINTO	1	67.5	0:10.91	1:25.13 [11]	1:11.62 [1]	1:00.71 [1]	0:49.05 [1]	0:36.95 [1]	0:25.04 [4]	0:36.95	+1
		Martin Harley		1200m	1200m	(0:13.51)	(0:10.91)	(0:11.66)	(0:12.10)	(0:11.91)	(0:11.99)		
12	14	JACK'S BOOM	6	66.9	0:11.11	1:25.19 [12]	1:11.41 [5]	1:00.30 [5]	0:48.53 [5]	0:36.51 [5]	0:24.88 [5]	0:36.51	+5
		Angela Jones		1200m	1200m	(0:13.78)	(0:11.11)	(0:11.77)	(0:12.02)	(0:11.63)	(0:11.93)		
13	1	BEAUTANTES	7	66.9	0:11.02	1:25.65 [13]	1:11.71 [7]	1:00.69 [7]	0:48.94 [8]	0:36.81 [8]	0:25.13 [8]	0:36.81	+7
		Ben Thompson		1200m	1200m	(0:13.94)	(0:11.02)	(0:11.75)	(0:12.13)	(0:11.68)	(0:11.82)		

Scratched: What A Weekend (#10), She Mine (#7), Golden Decade (#4)

Report Created: Sat 9 December 2023 18:24 GMT+ (Note: Timing is based on position data)

[] Ranking at each section and finish:---- No data available at this sectionNo data available





Race 5: MAGIC MILLIONS QTIS Three-Year-Old Handicap - 1400m



09 December 2023 - 14:29

Track Rating: Good 4, Weather: Fine, Rail Position: True

Section	200m	Last 600m
Field Times	0:12.50	0:35.56
	(0:12.50)	

Rank 1 2		WEIGALL TIGER Cejay Graham EXOTIQUE MISS Mark Du Plessis	3	Top Speed [km/h] 67.0 Overall	Fastest Section 0:11.08	0:12.50 [1]	Margin		Distance Travelled [m]
	16	Cejay Graham EXOTIQUE MISS			0:11.08	0.12 50 [1]			
2		EXOTIQUE MISS	4	Overall		0.12.00 [1]	1:23.74	0:35.42	
2					1200m	(0:12.50)			
	2	Mark Du Plassis	4	67.2	0:10.86	0:12.43 [2]	1.15L	0:35.62	+1
	2	Walk Du l 163313		1200m	1200m	(0:12.43)			
3	_	TRIFLING	2	67.1	0:10.93	0:12.21 [4]	1.63L	0:35.33	+2
		Michael Rodd		1200m	1200m	(0:12.21)			
4	5	VICTORY WIN	11	66.0	0:11.21	0:12.41 [5]	3.25L	0:35.18	-2
		Bailey Wheeler		Overall	1200m	(0:12.41)			
5	13	COOL MUSIC	15	67.2	0:10.98	0:12.39 [7]	3.47L	0:35.40	+1
		Luke Tarrant		Overall	1200m	(0:12.39)			
6	11	THE INFLICTOR	9	67.5	0:11.12	0:12.22 [10]	3.67L	0:35.32	+3
		Melea Castle		Overall	1200m	(0:12.22)			
7	12	BETTERLETMEDANCE	5	66.4	0:11.11	0:12.60 [6]	4.63L	0:35.83	+3
		Kyle Wilson-Taylor		1200m	1200m	(0:12.60)			
8	15	SOUL LADY	8	66.1	0:11.26	0:12.40 [9]	4.64L	0:35.43	+6
		Damien Thornton		600m	1200m	(0:12.40)			
9	8	SPICY LEGEND	10	67.5	0:10.93	0:12.94 [3]	4.77L	0:36.36	+0
		Jag Guthmann-Chester		Overall	1200m	(0:12.94)			
10	9	MASTERPLAN	13	66.9	0:11.10	0:12.94 [11]	7.9L	0:35.99	+13
		Sean Cormack		400m	1200m	(0:12.94)			

Scratched: What A Weekend (#10), She Mine (#7), Golden Decade (#4)

Report Created: Sat 9 December 2023 18:24 GMT+ (Note: Timing is based on position data)

[] Ranking at each section and finish
---- No data available at this section

NA

No data available at this section No data available SCN Saddle cloth number
DNF Did not finish
DNT Did not track



Page 12/29



Race 5: MAGIC MILLIONS QTIS Three-Year-Old Handicap - 1400m



09 December 2023 - 14:29

Track Rating: Good 4, Weather: Fine, Rail Position: True

Sec Fiel		n imes	3				200m 0:12.50 (0:12.50)			ast 600m 0:35.56	
Rar	ık	TAB	B Horse/Jockey	Barrier	Top Speed [km/h]	Fastest Section		Margin			Distance Travelled [m]
11		6	BLACK MINTO	1	67.5	0:10.91	0:13.05 [8]	8.2L	(0:36.95	+1
			Martin Harley		1200m	1200m	(0:13.05)				
12		14	JACK'S BOOM	6	66.9	0:11.11	0:12.95 [12]	8.56L	(0:36.51	+5
			Angela Jones		1200m	1200m	(0:12.95)				
13	1	1	BEAUTANTES	7	66.9	0:11.02	0:13.31 [13]	11.27L	(0:36.81	+7
			Ben Thompson		1200m	1200m	(0:13.31)				

Scratched: What A Weekend (#10), She Mine (#7), Golden Decade (#4)

Report Created: Sat 9 December 2023 18:24 GMT+ (Note: Timing is based on position data)

[] Ranking at each section and finish:---- No data available at this sectionNA No data available





Race 6: SKY RACING BRIBIE HANDICAP - 1000m





Track Rating: Good 4, Weather: Fine, Rail Position: True

Section Field		;				Overall 0:56.62 (0:12.35)	800m 0:44.27 (0:10.39)	600m 0:33.88 (0:10.87)	400m 0:23.01 (0:10.99)	200m 0:12.02 (0:12.02)		Last 600m 0:00.00	
Rank	TAB	Horse/Jockey	Barrier	Top Speed [km/h]	Fastest Section					Margin	Margin		Distance Travelled [m]
1	6	ALL THAT PIZZAZZ	9	71.8	0:10.58	0:56.62 [1]	0:43.79 [7]	0:33.20 [8]	0:22.62 [6]	0:11.96 [3]	0:56.62	0:33.20	
		Ben Thompson		800m	600m	(0:12.83)	(0:10.59)	(0:10.58)	(0:10.66)	(0:11.96)			
2	3	RUBIQUITOUS	11	71.6	0:10.42	0:56.81 [2]	0:44.12 [5]	0:33.70 [4]	0:23.02 [3]	0:12.16 [2]	1.11L	0:33.70	+0
		Kyle Wilson-Taylor		800m	800m	(0:12.69)	(0:10.42)	(0:10.68)	(0:10.86)	(0:12.16)			
3	2	SHOOTING FOR GOLD	2	71.7	0:10.48	0:56.86 [3]	0:43.84 [9]	0:33.36 [9]	0:22.55 [9]	0:11.90 [7]	1.39L	0:33.36	-2
		Justin Huxtable		800m	800m	(0:13.02)	(0:10.48)	(0:10.81)	(0:10.65)	(0:11.90)			
4	7	EF TROOP	8	72.0	0:10.45	0:56.99 [4]	0:43.83 [10]	0:33.38 [10]	0:22.68 [10]	0:11.93 [10]	2.17L	0:33.38	-3
		Damien Thornton		800m	800m	(0:13.16)	(0:10.45)	(0:10.70)	(0:10.75)	(0:11.93)			
5	12	RALPHIE	12	Data was no		-:	-:	-:	-:	-:	2.57L	-),	
		Sean Cormack		tracked for	this horse								
6	8	OSAMU	13	71.3	0:10.51	0:57.07 [6]	0:44.56 [2]	0:34.05 [2]	0:23.31 [2]	0:12.35 [4]	2.65L	0:34.05	+4
		Robbie Dolan		800m	800m	(0:12.51)	(0:10.51)	(0:10.74)	(0:10.96)	(0:12.35)			
7	9	SITUATION ROOM	4	71.0	0:10.42	0:57.09 [7]	0:44.45 [3]	0:34.03 [3]	0:23.25 [4]	0:12.22 [5]	2.71L	0:34.03	-6
		Angela Jones		800m	800m	(0:12.64)	(0:10.42)	(0:10.78)	(0:11.03)	(0:12.22)			
8	10	STEADY READY	5	71.5	0:10.53	0:57.09 [8]	0:44.45 [4]	0:33.92 [5]	0:23.03 [8]	0:12.06 [9]	2.73L	0:33.92	-2
		Cejay Graham		Overall	800m	(0:12.64)	(0:10.53)	(0:10.89)	(0:10.97)	(0:12.06)			
9	1	PRINCE OF BOOM	14	72.0	0:10.52	0:57.15 [9]	0:44.41 [6]	0:33.89 [6]	0:23.20 [5]	0:12.27 [6]	3.09L	0:33.89	+4
		Michael Rodd		800m	800m	(0:12.74)	(0:10.52)	(0:10.69)	(0:10.93)	(0:12.27)			
10	11	FLAMING CONQUEST	3	69.8	0:10.39	0:57.21 [10]	0:44.86 [1]	0:34.47 [1]	0:23.60 [1]	0:12.61 [1]	3.43L	0:34.47	-1
		Georgina Cartwright		600m	800m	(0:12.35)	(0:10.39)	(0:10.87)	(0:10.99)	(0:12.61)			

Scratched: Amity Gal (#14), Jemeldi (#13)

Report Created: Sat 9 December 2023 18:24 GMT+ (Note: Timing is based on position data)

[] Ranking at each section and finish .:-..- No data available at this section

No data available

NA

SCN Saddle cloth number
DNF Did not finish

DNF Did not finishDNT Did not track



Page 14/29



Race 6: SKY RACING BRIBIE HANDICAP - 1000m





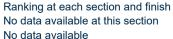
Track Rating: Good 4, Weather: Fine, Rail Position: True

Section Field		s				Overall 0:56.62 (0:12.35)	800m 0:44.27 (0:10.39)	600m 0:33.88 (0:10.87)	400m 0:23.01 (0:10.99)	200m 0:12.02 (0:12.02)		Last 600m 0:00.00	
Rank	TA	B Horse/Jockey	Barrier	Top Speed [km/h]	Fastest Section						Margin		Distance Travelled [m]
11	5	MABEL	1	71.3	0:10.54	0:57.32 [11]	0:44.45 [8]	0:33.91 [7]	0:23.31 [7]	0:12.32 [8]	4.07L	0:33.91	-4
		Samantha Collett		Overall	800m	(0:12.87)	(0:10.54)	(0:10.60)	(0:10.99)	(0:12.32)			
12	4	SMART IMAGE	7	70.6	0:10.27	0:57.35 [12]	0:43.87 [11]	0:33.60 [11]	0:22.91 [11]	0:12.17 [11]	4.24L	0:33.60	-9
		Mark Du Plessis		800m	800m	(0:13.48)	(0:10.27)	(0:10.69)	(0:10.74)	(0:12.17)			

Scratched: Amity Gal (#14), Jemeldi (#13)











Race 7: LADBROKES JUST NOW - 1300m

09 December 2023 - 15:49



Track Rating: Good 4, Weather: Fine, Rail Position: True

Section Field		;				Overall 1:16.03 (0:07.63)	1200m 1:08.40 (0:10.55)	1000m 0:57.85 (0:11.05)	800m 0:46.80 (0:11.49)	600m 0:35.31 (0:11.60)	400m 0:23.71 (0:11.56)	Last 600m 0:35.31	
Rank	TAB	Horse/Jockey	Barrier	Top Speed [km/h]	Fastest Section								Distance Travelled [m]
1	12	CHATTY LADY	3	66.3	0:07.81	1:16.03 [1]	1:08.22 [7]	0:57.24 [7]	0:46.09 [6]	0:34.60 [6]	0:23.35 [5]	0:34.60	
		Kyle Wilson-Taylor		1200m	Overall	(0:07.81)	(0:10.98)	(0:11.15)	(0:11.49)	(0:11.25)	(0:11.22)		
2	4	ESSONNE	4	67.4	0:08.08	1:16.15 [2]	1:08.07 [8]	0:57.04 [9]	0:45.88 [9]	0:34.48 [8]	0:23.24 [8]	0:34.48	-3
		Angela Jones		1200m	Overall	(0:08.08)	(0:11.03)	(0:11.16)	(0:11.40)	(0:11.24)	(0:11.25)		
3	3	BETTER GET SET	6	67.7	0:07.71	1:16.16 [3]	1:08.45 [5]	0:57.48 [6]	0:46.15 [7]	0:34.58 [7]	0:23.28 [6]	0:34.58	+7
		Ben Thompson		1200m	Overall	(0:07.71)	(0:10.97)	(0:11.33)	(0:11.57)	(0:11.30)	(0:11.13)		
4	2	EXTREMIST	15	71.4	0:07.68	1:16.33 [4]	1:08.65 [4]	0:58.15 [1]	0:47.10 [1]	0:35.61 [1]	0:24.01 [1]	0:35.61	+7
		Robbie Dolan		1200m	Overall	(0:07.68)	(0:10.50)	(0:11.05)	(0:11.49)	(0:11.60)	(0:11.56)		
5	1	STARTANTES	14	68.1	0:08.39	1:16.41 [5]	1:08.02 [11]	0:56.98 [11]	0:45.77 [11]	0:34.24 [11]	0:23.15 [10]	0:34.24	+6
		Martin Harley		400m	Overall	(0:08.39)	(0:11.04)	(0:11.21)	(0:11.53)	(0:11.09)	(0:10.89)		
6	5	GLORIOUS RUBY	2	68.8	0:07.65	1:17.06 [6]	1:09.41 [3]	0:58.75 [3]	0:47.53 [2]	0:36.19 [2]	0:24.69 [2]	0:36.19	-1
		Marnu Potgieter		1200m	Overall	(0:07.65)	(0:10.66)	(0:11.22)	(0:11.34)	(0:11.50)	(0:11.61)		
7	13	PER INAWAY	10	70.4	0:07.64	1:17.27 [7]	1:09.63 [2]	0:58.99 [2]	0:47.60 [3]	0:36.06 [3]	0:24.61 [4]	0:36.06	+10
		Jim Byrne		1200m	Overall	(0:07.64)	(0:10.64)	(0:11.39)	(0:11.54)	(0:11.45)	(0:11.50)		
8	8	LA SOEUR	1	67.8	0:07.63	1:17.29 [8]	1:09.66 [1]	0:58.80 [4]	0:47.55 [4]	0:36.02 [5]	0:24.66 [3]	0:36.02	+3
		Sean Cormack		1200m	Overall	(0:07.63)	(0:10.86)	(0:11.25)	(0:11.53)	(0:11.36)	(0:11.63)		
9	7	DEEP ROUGE	11	68.4	0:08.09	1:17.61 [9]	1:09.52 [9]	0:58.66 [8]	0:47.35 [8]	0:35.85 [9]	0:24.49 [9]	0:35.85	+9
		Damien Thornton		1200m	Overall	(0:08.09)	(0:10.86)	(0:11.31)	(0:11.50)	(0:11.36)	(0:11.31)		
10	10	DUCHESS BREE	5	68.3	0:08.28	1:18.22 [10]	1:09.94 [10]	0:59.01 [10]	0:47.65 [10]	0:36.20 [10]	0:24.89 [11]	0:36.20	+5
		Melea Castle		1200m	Overall	(0:08.28)	(0:10.93)	(0:11.36)	(0:11.45)	(0:11.31)	(0:11.76)		

Scratched: She Mine (#9), Lady Shotgun (#14), Stroll (#6), Midnight In Tokyo (#15)

Report Created: Sat 9 December 2023 18:24 GMT+ (Note: Timing is based on position data)

[] Ranking at each section and finish .:-..- No data available at this section

NA No data available

SCN Saddle cloth number
DNF Did not finish
DNT Did not track



Page 16/29



Race 7: LADBROKES JUST NOW - 1300m

09 December 2023 - 15:49



Track Rating: Good 4, Weather: Fine, Rail Position: True

	tion ld Tim	nes					Overall 1:16.03 (0:07.63)	1200m 1:08.40 (0:10.55)	1000m 0:57.85 (0:11.05)	800m 0:46.80 (0:11.49)	600m 0:35.31 (0:11.60)	400m 0:23.71 (0:11.56)	Last 600m 0:35.31	
Ra	nk T	AB	Horse/Jockey	Barrier	Top Speed [km/h]	Fastest Section								Distance Travelled [m]
1	1 1	11	SAKURA GIRL	7	69.0	0:07.77	1:18.95 [11]	1:11.18 [6]	1:00.41 [5]	0:49.11 [5]	0:37.72 [4]	0:26.05 [7]	0:37.72	+5
			Samantha Collett		1200m	Overall	(0:07.77)	(0:10.77)	(0:11.30)	(0:11.39)	(0:11.67)	(0:12.11)		

Scratched: She Mine (#9), Lady Shotgun (#14), Stroll (#6), Midnight In Tokyo (#15)



Page 17/29

NA



Race 7: LADBROKES JUST NOW - 1300m

09 December 2023 - 15:49



Track Rating: Good 4, Weather: Fine, Rail Position: True

 Section
 200m
 Last 600m

 Field Times
 0:12.15 (0:12.15)
 0:35.31

						(-			
Rank	TAB	Horse/Jockey	Barrier	Top Speed [km/h]	Fastest Section		Margin		Distance Travelled [m]
1	12	CHATTY LADY	3	66.3	0:07.81	0:12.13 [2]	1:16.03	0:34.60	
		Kyle Wilson-Taylor		1200m	Overall	(0:12.13)			
2	4	ESSONNE	4	67.4	0:08.08	0:11.99 [7]	0.7L	0:34.48	-3
		Angela Jones		1200m	Overall	(0:11.99)			
3	3	BETTER GET SET	6	67.7	0:07.71	0:12.15 [4]	0.75L	0:34.58	+7
		Ben Thompson		1200m	Overall	(0:12.15)			
4	2	EXTREMIST	15	71.4	0:07.68	0:12.45 [1]	1.74L	0:35.61	+7
		Robbie Dolan		1200m	Overall	(0:12.45)			
5	1	STARTANTES	14	68.1	0:08.39	0:12.26 [5]	2.21L	0:34.24	+6
		Martin Harley		400m	Overall	(0:12.26)			
6	5	GLORIOUS RUBY	2	68.8	0:07.65	0:13.08 [3]	6.03L	0:36.19	-1
		Marnu Potgieter		1200m	Overall	(0:13.08)			
7	13	PER INAWAY	10	70.4	0:07.64	0:13.11 [6]	7.29L	0:36.06	+10
		Jim Byrne		1200m	Overall	(0:13.11)			
8	8	LA SOEUR	1	67.8	0:07.63	0:13.03 [8]	7.41L	0:36.02	+3
		Sean Cormack		1200m	Overall	(0:13.03)			
9	7	DEEP ROUGE	11	68.4	0:08.09	0:13.18 [9]	9.27L	0:35.85	+9
		Damien Thornton		1200m	Overall	(0:13.18)			
10	10	DUCHESS BREE	5	68.3	0:08.28	0:13.13 [11]	12.84L	0:36.20	+5
		Melea Castle		1200m	Overall	(0:13.13)			

Scratched: She Mine (#9), Lady Shotgun (#14), Stroll (#6), Midnight In Tokyo (#15)

Report Created: Sat 9 December 2023 18:24 GMT+ (Note: Timing is based on position data)

[] Ranking at each section and finish

NA

No data available at this section
No data available

SCN Saddle cloth number
DNF Did not finish
DNT Did not track



Page 18/29



Race 7: LADBROKES JUST NOW - 1300m

09 December 2023 - 15:49



Track Rating: Good 4, Weather: Fine, Rail Position: True

Section 200m Last 600m **Field Times** 0:12.15 0:35.31 (0:12.15)

Rar	ık '	TAB	Horse/Jockey	Barrier	Top Speed [km/h]	Fastest Section		Margin		Distance Travelled [m]	ı
11		11	SAKURA GIRL	7	69.0	0:07.77	0:13.94 [10]	17.18L	0:37.72	+5	
			Samantha Collett		1200m	Overall	(0:13.94)				

Scratched: She Mine (#9), Lady Shotgun (#14), Stroll (#6), Midnight In Tokyo (#15)



Ranking at each section and finish No data available at this section

SCN DNF





Race 8: THE STAR GATEWAY - 1400m

09 December 2023 - 16:30



Track Rating: Good 4, Weather: Fine, Rail Position: True

Section Field		3				Overall 1:22.56 (0:13.50)	1200m 1:09.06 (0:10.70)	1000m 0:58.36 (0:11.32)	800m 0:47.04 (0:11.70)	600m 0:35.34 (0:11.71)	400m 0:23.63 (0:11.71)	Last 600m 0:35.34	
Rank	TAB	Horse/Jockey	Barrier	Top Speed [km/h]	Fastest Section								Distance Travelled [m]
1	6	DREAM HOUR	6	67.3	0:10.91	1:22.56 [1]	1:08.57 [10]	0:57.51 [11]	0:45.91 [11]	0:34.32 [11]	0:22.70 [10]	0:34.32	
		Andrew Mallyon		400m	400m	(0:13.99)	(0:11.06)	(0:11.60)	(0:11.59)	(0:11.62)	(0:10.91)		
2	15	MIDNIGHT IN TOKYO	7	67.3	0:10.93	1:22.96 [2]	1:09.32 [5]	0:58.39 [5]	0:46.75 [6]	0:34.97 [7]	0:23.39 [5]	0:34.97	+3
		Bailey Wheeler		1200m	1200m	(0:13.64)	(0:10.93)	(0:11.64)	(0:11.78)	(0:11.58)	(0:11.07)		
3	8	WARBY	9	68.7	0:10.95	1:23.06 [3]	1:08.74 [13]	0:57.48 [14]	0:45.98 [15]	0:34.20 [15]	0:22.73 [14]	0:34.20	+7
		Robbie Dolan		400m	400m	(0:14.32)	(0:11.26)	(0:11.50)	(0:11.78)	(0:11.47)	(0:10.95)		
4	5	FREEDOM RALLY	10	69.7	0:10.65	1:23.08 [4]	1:09.50 [4]	0:58.85 [3]	0:47.29 [3]	0:35.49 [3]	0:23.70 [3]	0:35.49	+1
		James Orman		1200m	1200m	(0:13.58)	(0:10.65)	(0:11.56)	(0:11.80)	(0:11.79)	(0:11.45)		
5	11	DEER TRAIL	3	67.3	0:10.99	1:23.09 [5]	1:09.33 [7]	0:58.34 [8]	0:46.71 [8]	0:34.91 [10]	0:23.29 [9]	0:34.91	+6
		Justin Huxtable		1200m	1200m	(0:13.76)	(0:10.99)	(0:11.63)	(0:11.80)	(0:11.62)	(0:11.20)		
6	13	EKATERINA	16	67.3	0:10.98	1:23.09 [6]	1:08.70 [14]	0:57.72 [13]	0:46.22 [13]	0:34.41 [14]	0:23.00 [12]	0:34.41	+0
		Martin Harley		1200m	1200m	(0:14.39)	(0:10.98)	(0:11.50)	(0:11.81)	(0:11.41)	(0:11.06)		
7	1	THE VOWELS	12	67.3	0:10.90	1:23.16 [7]	1:09.39 [8]	0:58.49 [6]	0:46.92 [7]	0:35.28 [6]	0:23.63 [4]	0:35.28	+6
		Cejay Graham		1200m	1200m	(0:13.77)	(0:10.90)	(0:11.57)	(0:11.64)	(0:11.65)	(0:11.28)		
8	3	STANDING ORDER	5	68.8	0:10.70	1:23.17 [8]	1:09.66 [2]	0:58.96 [2]	0:47.65 [1]	0:35.95 [1]	0:24.24 [1]	0:35.95	-1
		Ben Thompson		1200m	1200m	(0:13.51)	(0:10.70)	(0:11.31)	(0:11.70)	(0:11.71)	(0:11.72)		
9	9	EPICUS	11	66.6	0:10.94	1:23.53 [9]	1:09.58 [9]	0:58.64 [9]	0:47.02 [10]	0:35.45 [8]	0:23.75 [8]	0:35.45	+6
		Taylor Marshall		Overall	1200m	(0:13.95)	(0:10.94)	(0:11.62)	(0:11.57)	(0:11.70)	(0:11.27)		
10	12	HOUSTON ROCKET	2	66.5	0:10.97	1:23.82 [10]	1:09.79 [11]	0:58.82 [10]	0:47.36 [9]	0:35.70 [9]	0:23.93 [11]	0:35.70	+1
		Kyle Wilson-Taylor		1200m	1200m	(0:14.03)	(0:10.97)	(0:11.46)	(0:11.66)	(0:11.77)	(0:11.51)		

Scratched: Ultimate Outcome (#17), Flashing Steel (#2), Sakura Girl (#14)

Report Created: Sat 9 December 2023 18:24 GMT+ (Note: Timing is based on position data)

[] Ranking at each section and finish No data available at this section

No data available NA

SCN Saddle cloth number DNF Did not finish

DNT Did not track



Page 20/29



Race 8: THE STAR GATEWAY - 1400m

09 December 2023 - 16:30



Track Rating: Good 4, Weather: Fine, Rail Position: True

Section Field						Overall 1:22.56 (0:13.50)	1200m 1:09.06 (0:10.70)	1000m 0:58.36 (0:11.32)	800m 0:47.04 (0:11.70)	600m 0:35.34 (0:11.71)	400m 0:23.63 (0:11.71)	Last 600m 0:35.34	
Rank	TAB	Horse/Jockey	Barrier	Top Speed [km/h]	Fastest Section								Distance Travelled [m]
11	10	JOHN RAMBO	4	66.1	0:11.15	1:23.87 [11]	1:09.80 [12]	0:58.65 [12]	0:47.08 [12]	0:35.29 [12]	0:23.70 [13]	0:35.29	+4
		Ryan Maloney		1200m	1200m	(0:14.07)	(0:11.15)	(0:11.57)	(0:11.79)	(0:11.59)	(0:11.38)		
12	7	COCOBREW EXPRESS	13	68.4	0:10.70	1:23.91 [12]	1:10.41 [1]	0:59.71 [1]	0:48.36 [2]	0:36.68 [2]	0:24.88 [2]	0:36.68	+6
		Dale Smith		1200m	1200m	(0:13.50)	(0:10.70)	(0:11.35)	(0:11.68)	(0:11.80)	(0:11.94)		
13	16	SUNSET SOIREE	18	68.2	0:10.80	1:24.26 [13]	1:09.40 [15]	0:58.60 [15]	0:47.29 [14]	0:35.59 [13]	0:23.90 [15]	0:35.59	+3
		Angela Jones		1200m	1200m	(0:14.86)	(0:10.80)	(0:11.31)	(0:11.70)	(0:11.69)	(0:11.48)		
14	4	COUNT DA BEANS	1	66.4	0:11.00	1:24.30 [14]	1:10.56 [6]	0:59.56 [7]	0:48.11 [5]	0:36.47 [5]	0:24.65 [6]	0:36.47	-1
		Damien Thornton		Overall	1200m	(0:13.74)	(0:11.00)	(0:11.45)	(0:11.64)	(0:11.82)	(0:11.71)		
15	18	SEVENTIES HIT	15	68.9	0:10.81	1:25.42 [15]	1:11.89 [3]	1:01.08 [4]	0:49.47 [4]	0:37.79 [4]	0:25.76 [7]	0:37.79	+8
		Jag Guthmann-Chester		1200m	1200m	(0:13.53)	(0:10.81)	(0:11.61)	(0:11.68)	(0:12.03)	(0:12.12)		

Scratched: Ultimate Outcome (#17), Flashing Steel (#2), Sakura Girl (#14)



Page 21/29

NA



Race 8: THE STAR GATEWAY - 1400m

09 December 2023 - 16:30



Track Rating: Good 4, Weather: Fine, Rail Position: True

 Section
 200m
 Last 600m

 Field Times
 0:11.92 (0:11.92)
 0:35.34

Rank	TAB	Horse/Jockey	Barrier	Top Speed [km/h]	Fastest Section		Margin		Distance Travelled [m]
1	6	DREAM HOUR	6	67.3	0:10.91	0:11.79 [3]	1:22.56	0:34.32	
		Andrew Mallyon		400m	400m	(0:11.79)			
2	15	MIDNIGHT IN TOKYO	7	67.3	0:10.93	0:12.32 [1]	2.36L	0:34.97	+3
		Bailey Wheeler		1200m	1200m	(0:12.32)			
3	8	WARBY	9	68.7	0:10.95	0:11.78 [10]	2.91L	0:34.20	+7
		Robbie Dolan		400m	400m	(0:11.78)			
4	5	FREEDOM RALLY	10	69.7	0:10.65	0:12.25 [5]	3.06L	0:35.49	+1
		James Orman		1200m	1200m	(0:12.25)			
5	11	DEER TRAIL	3	67.3	0:10.99	0:12.09 [7]	3.09L	0:34.91	+6
		Justin Huxtable		1200m	1200m	(0:12.09)			
6	13	EKATERINA	16	67.3	0:10.98	0:11.94 [9]	3.1L	0:34.41	+0
		Martin Harley		1200m	1200m	(0:11.94)			
7	1	THE VOWELS	12	67.3	0:10.90	0:12.35 [4]	3.5L	0:35.28	+6
		Cejay Graham		1200m	1200m	(0:12.35)			
8	3	STANDING ORDER	5	68.8	0:10.70	0:12.52 [2]	3.58L	0:35.95	-1
		Ben Thompson		1200m	1200m	(0:12.52)			
9	9	EPICUS	11	66.6	0:10.94	0:12.48 [8]	5.67L	0:35.45	+6
		Taylor Marshall		Overall	1200m	(0:12.48)			
10	12	HOUSTON ROCKET	2	66.5	0:10.97	0:12.42 [12]	7.4L	0:35.70	+1
		Kyle Wilson-Taylor		1200m	1200m	(0:12.42)			

Scratched: Ultimate Outcome (#17), Flashing Steel (#2), Sakura Girl (#14)

Report Created: Sat 9 December 2023 18:24 GMT+ (Note: Timing is based on position data)

[] Ranking at each section and finish
---- No data available at this section

NA

No data available at this section No data available SCN Saddle cloth number
DNF Did not finish
DNT Did not track



Page 22/29



Race 8: THE STAR GATEWAY - 1400m

09 December 2023 - 16:30



Track Rating: Good 4, Weather: Fine, Rail Position: True

Section	200m	Last 600m
Field Times	0:11.92	0:35.34
	(0:11.92)	

Rank	TAB	Horse/Jockey	Barrier	Top Speed [km/h]	Fastest Section		Margin		Distance Travelled [m]
11	10	JOHN RAMBO	4	66.1	0:11.15	0:12.32 [13]	7.68L	0:35.29	+4
		Ryan Maloney		1200m	1200m	(0:12.32)			
12	7	COCOBREW EXPRESS	13	68.4	0:10.70	0:12.94 [6]	7.91L	0:36.68	+6
		Dale Smith		1200m	1200m	(0:12.94)			
13	16	SUNSET SOIREE	18	68.2	0:10.80	0:12.42 [15]	9.99L	0:35.59	+3
		Angela Jones		1200m	1200m	(0:12.42)			
14	4	COUNT DA BEANS	1	66.4	0:11.00	0:12.94 [11]	10.22L	0:36.47	-1
		Damien Thornton		Overall	1200m	(0:12.94)			
15	18	SEVENTIES HIT	15	68.9	0:10.81	0:13.64 [14]	16.79L	0:37.79	+8
		Jag Guthmann-Chester		1200m	1200m	(0:13.64)			

Scratched: Ultimate Outcome (#17), Flashing Steel (#2), Sakura Girl (#14)



Report Created: Sat 9 December 2023 18:24 GMT+ (Note: Timing is based on position data)

[] NA

Ranking at each section and finish No data available at this section

No data available

SCN

Saddle cloth number

DNF

Did not finish DNT Did not track





Race 9: GEMLIFE DIAMOND DASH BENCHMARK 80 Handicap - 1200m



09 December 2023 - 17:11

Track Rating: Good 4, Weather: Fine, Rail Position: True

Section Field		5				Overall 1:10.99 (0:13.50)	1000m 0:57.49 (0:11.45)	800m 0:46.04 (0:11.27)	600m 0:34.77 (0:11.56)	400m 0:23.21 (0:11.26)	200m 0:11.95 (0:11.95)		Last 600m 0:34.77	
Rank	TAB	B Horse/Jockey	Barrier	Top Speed [km/h]	Fastest Section							Margin		Distance Travelled [m]
1	9	SAILOR'S SECRET	19	67.2	0:11.03	1:10.99 [1]	0:57.49 [1]	0:46.04 [1]	0:34.55 [2]	0:22.98 [3]	0:11.95 [2]	1:10.99	0:34.55	
		Cejay Graham		400m	400m	(0:13.50)	(0:11.45)	(0:11.49)	(0:11.57)	(0:11.03)	(0:11.95)			
2	1	GO WANDJI	12	68.7	0:10.62	1:11.11 [2]	0:56.80 [12]	0:45.09 [12]	0:33.76 [11]	0:22.38 [10]	0:11.76 [6]	0.73L	0:33.76	-1
		Jake Molloy		400m	400m	(0:14.31)	(0:11.71)	(0:11.33)	(0:11.38)	(0:10.62)	(0:11.76)			
3	8	RENOUF	9	68.6	0:11.20	1:11.15 [3]	0:57.38 [5]	0:46.18 [2]	0:34.93 [1]	0:23.37 [1]	0:12.10 [3]	0.92L	0:34.93	+5
		Jaden Lloyd		1000m	1000m	(0:13.77)	(0:11.20)	(0:11.25)	(0:11.56)	(0:11.27)	(0:12.10)			
4	17	HELLUVA BARTY	1	67.5	0:10.89	1:11.22 [4]	0:57.30 [6]	0:45.63 [7]	0:34.12 [7]	0:22.84 [6]	0:11.95 [5]	1.33L	0:34.12	-4
		Justin Huxtable		400m	400m	(0:13.92)	(0:11.67)	(0:11.51)	(0:11.28)	(0:10.89)	(0:11.95)			
5	18	HOLLYWOOD NORTH	6	66.7	0:10.91	1:11.25 [5]	0:57.16 [9]	0:45.44 [9]	0:34.09 [8]	0:22.72 [9]	0:11.81 [9]	1.53L	0:34.09	+1
		Michael Rodd		400m	400m	(0:14.09)	(0:11.72)	(0:11.35)	(0:11.37)	(0:10.91)	(0:11.81)			
6	6	DR WHY NOT	3	65.7	0:11.15	1:11.32 [6]	0:57.65 [3]	0:46.14 [4]	0:34.64 [4]	0:23.24 [4]	0:12.09 [4]	1.96L	0:34.64	-1
		Michael Murphy		800m	400m	(0:13.67)	(0:11.51)	(0:11.50)	(0:11.40)	(0:11.15)	(0:12.09)			
7	16	STROLL	11	66.9	0:10.92	1:11.35 [7]	0:57.15 [11]	0:45.47 [10]	0:34.07 [9]	0:22.86 [7]	0:11.94 [8]	2.13L	0:34.07	-6
		Boris Thornton		400m	400m	(0:14.20)	(0:11.68)	(0:11.40)	(0:11.21)	(0:10.92)	(0:11.94)			
8	12	OUR MAGNUS	2	66.4	0:11.09	1:11.40 [8]	0:57.41 [7]	0:45.87 [6]	0:34.42 [6]	0:22.91 [8]	0:11.82 [10]	2.42L	0:34.42	+2
		Damien Thornton		400m	400m	(0:13.99)	(0:11.54)	(0:11.45)	(0:11.51)	(0:11.09)	(0:11.82)			
9	10	SELF INDULGENT	13	65.9	0:11.06	1:11.41 [9]	0:57.86 [2]	0:46.34 [3]	0:34.85 [3]	0:23.43 [2]	0:12.37 [1]	2.45L	0:34.85	+1
		Ryan Maloney		400m	400m	(0:13.55)	(0:11.52)	(0:11.49)	(0:11.42)	(0:11.06)	(0:12.37)			
10	14	DELEXO	4	66.2	0:11.06	1:11.58 [10]	0:57.83 [4]	0:46.23 [5]	0:34.73 [5]	0:23.27 [5]	0:12.21 [7]	3.49L	0:34.73	+3
		Taylor Marshall		400m	400m	(0:13.75)	(0:11.60)	(0:11.50)	(0:11.46)	(0:11.06)	(0:12.21)			

Scratched: Per Inaway (#11), Ralphie (#7), Glorious Ruby (#15), Starvirgo (#2), Chatty Lady (#3), Beaux Rumble (#5)

Report Created: Sat 9 December 2023 18:24 GMT+ (Note: Timing is based on position data)

[] Ranking at each section and finish .:-..- No data available at this section

NA No data available





Race 9: GEMLIFE DIAMOND DASH BENCHMARK 80 Handicap - 1200m



09 December 2023 - 17:11

Track Rating: Good 4, Weather: Fine, Rail Position: True

Section Field		5				Overall 1:10.99 (0:13.50)	1000m 0:57.49 (0:11.45)	800m 0:46.04 (0:11.27)	600m 0:34.77 (0:11.56)	400m 0:23.21 (0:11.26)	200m 0:11.95 (0:11.95)		Last 600m 0:34.77	
Rank	TAE	B Horse/Jockey	Barrier	Top Speed [km/h]	Fastest Section							Margin		Distance Travelled [m]
11	19	PACIFIC ATLANTIC	10	66.8	0:11.04	1:11.61 [11]	0:57.51 [10]	0:45.65 [11]	0:34.13 [12]	0:22.70 [12]	0:11.66 [13]	3.66L	0:34.13	+7
		Bailey Wheeler		400m	400m	(0:14.10)	(0:11.86)	(0:11.52)	(0:11.43)	(0:11.04)	(0:11.66)			
12	13	TITANIUM	14	67.7	0:10.90	1:11.73 [12]	0:57.20 [13]	0:45.60 [13]	0:34.18 [13]	0:22.79 [13]	0:11.89 [12]	4.32L	0:34.18	-6
		Robbie Dolan		400m	400m	(0:14.53)	(0:11.60)	(0:11.42)	(0:11.39)	(0:10.90)	(0:11.89)			
13	4	GOGOL	7	66.9	0:10.98	1:11.97 [13]	0:57.92 [8]	0:46.31 [8]	0:34.68 [10]	0:23.22 [11]	0:12.24 [11]	5.79L	0:34.68	+6
		Sean Cormack		400m	400m	(0:14.05)	(0:11.61)	(0:11.63)	(0:11.46)	(0:10.98)	(0:12.24)			

Scratched: Per Inaway (#11), Ralphie (#7), Glorious Ruby (#15), Starvirgo (#2), Chatty Lady (#3), Beaux Rumble (#5)





Ranking at each section and finish No data available at this section No data available





Race 10: BRC MEMBERSHIP PLUS BENCHMARK 70 Handicap - 1500m



09 December 2023 - 17:44

Track Rating: Good 4, Weather: Fine, Rail Position: True

Section Field		:				Overall 1:30.15 (0:08.42)	1400m 1:21.73 (0:10.70)	1200m 1:11.03 (0:10.89)	1000m 1:00.14 (0:11.45)	800m 0:48.69 (0:12.02)	600m 0:36.67 (0:12.37)	400m 0:24.30 (0:11.75)	Last 600m 0:36.67	
Rank	TAB	B Horse/Jockey	Barrier	Top Speed [km/h]	Fastest Section									Distance Travelled [m]
1	23	BRAVE MASO	6	67.6	0:08.51	1:30.15 [1]	1:21.64 [4]	1:10.60 [7]	0:59.56 [6]	0:48.04 [6]	0:36.22 [6]	0:24.22 [4]	0:36.22	
		Bailey Wheeler		1400m	Overall	(0:08.51)	(0:11.04)	(0:11.04)	(0:11.52)	(0:11.82)	(0:12.00)	(0:11.72)		
2	12	BULLION BOY	9	67.9	0:08.43	1:30.16 [2]	1:21.73 [2]	1:10.77 [4]	0:59.66 [5]	0:48.24 [4]	0:36.40 [4]	0:24.27 [3]	0:36.40	-3
		Michael Murphy		1400m	Overall	(0:08.43)	(0:10.96)	(0:11.11)	(0:11.42)	(0:11.84)	(0:12.13)	(0:11.77)		
3	9	NO GOING BACK	4	68.1	0:08.43	1:30.22 [3]	1:21.79 [3]	1:10.72 [6]	0:59.50 [7]	0:47.99 [7]	0:36.17 [7]	0:24.16 [6]	0:36.17	-4
		Justin Huxtable		1400m	Overall	(0:08.43)	(0:11.07)	(0:11.22)	(0:11.51)	(0:11.82)	(0:12.01)	(0:11.54)		
4	18	TUHINGA	7	66.6	0:08.53	1:30.29 [4]	1:21.76 [6]	1:10.57 [8]	0:59.41 [8]	0:47.86 [9]	0:36.15 [9]	0:24.19 [7]	0:36.15	-4
		Jaden Lloyd		1200m	Overall	(0:08.53)	(0:11.19)	(0:11.16)	(0:11.55)	(0:11.71)	(0:11.96)	(0:11.71)		
5	21	COLLEAGUES	8	65.1	0:08.75	1:30.33 [5]	1:21.58 [11]	1:10.09 [12]	0:58.76 [12]	0:47.24 [12]	0:35.72 [12]	0:23.89 [12]	0:35.72	+2
		Ryan Maloney		1400m	Overall	(0:08.75)	(0:11.49)	(0:11.33)	(0:11.52)	(0:11.52)	(0:11.83)	(0:11.57)		
6	5	EVOCATOR	1	67.3	0:08.71	1:30.33 [6]	1:21.62 [10]	1:10.60 [9]	0:59.35 [9]	0:47.99 [8]	0:36.20 [8]	0:24.18 [9]	0:36.20	-5
		Martin Harley		1400m	Overall	(0:08.71)	(0:11.02)	(0:11.25)	(0:11.36)	(0:11.79)	(0:12.02)	(0:11.78)		
7	6	KORUTO	3	65.3	0:08.83	1:30.56 [7]	1:21.73 [12]	1:10.27 [13]	0:58.99 [13]	0:47.37 [13]	0:35.83 [13]	0:24.10 [13]	0:35.83	+0
		Jake Molloy		1400m	Overall	(0:08.83)	(0:11.46)	(0:11.28)	(0:11.62)	(0:11.54)	(0:11.73)	(0:11.72)		
8	16	ARTS OBJECT	10	70.0	0:08.61	1:30.64 [8]	1:22.03 [9]	1:11.41 [2]	1:00.44 [3]	0:48.88 [3]	0:36.92 [3]	0:24.79 [1]	0:36.92	+2
		Angela Jones		1400m	Overall	(0:08.61)	(0:10.62)	(0:10.97)	(0:11.56)	(0:11.96)	(0:12.13)	(0:11.98)		
9	17	GUTS 'N' GLORY	2	65.0	0:08.60	1:30.78 [9]	1:22.18 [8]	1:10.75 [10]	0:59.45 [10]	0:47.95 [11]	0:36.37 [11]	0:24.50 [11]	0:36.37	+3
		Michael Rodd		1400m	Overall	(0:08.60)	(0:11.43)	(0:11.30)	(0:11.50)	(0:11.58)	(0:11.87)	(0:11.81)		
10	24	MARTEDI	12	66.0	0:08.88	1:30.90 [10]	1:22.02 [13]	1:10.80 [11]	0:59.56 [11]	0:48.15 [10]	0:36.68 [10]	0:24.73 [10]	0:36.68	+0
		Sean Cormack		1400m	Overall	(0:08.88)	(0:11.22)	(0:11.24)	(0:11.41)	(0:11.47)	(0:11.95)	(0:11.89)		

Scratched: Sacred Mission (#19), Moktaffy (#20), Chasing Jackley (#4), Kaiberry (#1), Deep Tempest (#10), Ain't He Grand (#11), Fleur Du Monde (#15), Launch Pad (#7), Blakmax (#8)

Report Created: Sat 9 December 2023 18:24 GMT+ (Note: Timing is based on position data)

[] Ranking at each section and finish .:-..- No data available at this section

NA No data available

SCN Saddle cloth number
DNF Did not finish
DNT Did not track



Page 26/29



Race 10: BRC MEMBERSHIP PLUS BENCHMARK 70 Handicap - 1500m



09 December 2023 - 17:44

Track Rating: Good 4, Weather: Fine, Rail Position: True

Section Field		5				Overall 1:30.15 (0:08.42)	1400m 1:21.73 (0:10.70)	1200m 1:11.03 (0:10.89)	1000m 1:00.14 (0:11.45)	800m 0:48.69 (0:12.02)	600m 0:36.67 (0:12.37)	400m 0:24.30 (0:11.75)	Last 600m 0:36.67	
Rank	TAB	B Horse/Jockey	Barrier	Top Speed [km/h]	Fastest Section									Distance Travelled [m]
11	13	SEMAPHORE GIRL	18	64.2	0:09.06	1:31.04 [11]	1:21.98 [14]	1:10.44 [14]	0:59.12 [14]	0:47.63 [14]	0:36.17 [14]	0:24.47 [14]	0:36.17	+0
		Mark Du Plessis		1400m	Overall	(0:09.06)	(0:11.54)	(0:11.32)	(0:11.49)	(0:11.46)	(0:11.70)	(0:11.79)		
12	14	TYRESA	15	65.2	0:09.23	1:31.86 [12]	1:22.63 [15]	1:11.03 [15]	0:59.78 [15]	0:48.28 [15]	0:36.98 [15]	0:25.14 [15]	0:36.98	+4
		Cejay Graham		800m	Overall	(0:09.23)	(0:11.60)	(0:11.25)	(0:11.50)	(0:11.30)	(0:11.84)	(0:12.00)		
13	2	CLYDE	11	67.1	0:08.42	1:31.97 [13]	1:23.55 [1]	1:12.52 [5]	1:01.51 [4]	0:49.89 [5]	0:38.06 [5]	0:25.98 [5]	0:38.06	+3
		Marnu Potgieter		1400m	Overall	(0:08.42)	(0:11.03)	(0:11.01)	(0:11.62)	(0:11.83)	(0:12.08)	(0:12.40)		
14	22	STAR SEEKER	20	69.7	0:08.56	1:32.87 [14]	1:24.31 [7]	1:13.61 [3]	1:02.79 [2]	0:51.34 [2]	0:39.38 [2]	0:26.99 [2]	0:39.38	+2
		Samantha Collett		1400m	Overall	(0:08.56)	(0:10.70)	(0:10.82)	(0:11.45)	(0:11.96)	(0:12.39)	(0:12.55)		
15	3	DUKE OF BUCKINGHAM	13	70.3	0:08.53	1:36.05 [15]	1:27.52 [5]	1:16.93 [1]	1:06.04 [1]	0:54.59 [1]	0:42.57 [1]	0:29.91 [8]	0:42.57	-6
		Melea Castle		1400m	Overall	(0:08.53)	(0:10.59)	(0:10.89)	(0:11.45)	(0:12.02)	(0:12.66)	(0:13.69)		

Scratched: Sacred Mission (#19), Moktaffy (#20), Chasing Jackley (#4), Kaiberry (#1), Deep Tempest (#10), Ain't He Grand (#11), Fleur Du Monde (#15), Launch Pad (#7), Blakmax (#8)

Report Created: Sat 9 December 2023 18:24 GMT+ (Note: Timing is based on position data)

[] Ranking at each section and finish:---- No data available at this sectionNo data available





9 NO GOING BACK

Section

Eagle Farm QLD Professional

Race 10: BRC MEMBERSHIP PLUS BENCHMARK 70 Handicap - 1500m



Last 600m

0:36.17

0:36.68

09 December 2023 - 17:44

Track Rating: Good 4, Weather: Fine, Rail Position: True

Fiel	Field Times					0:12.55 (0:12.55)				
Raı	nk T	AB Horse/Jockey	Barrier	Top Speed [km/h]	Fastest Section		Margin			Distance Travelled [m]
1		23 BRAVE MASO	6	67.6	0:08.51	0:12.50 [2]	1:30.15		0:36.22	
		Bailey Wheeler		1400m	Overall	(0:12.50)				
2		12 BULLION BOY	9	67.9	0:08.43	0:12.50 [3]	0.08L		0:36.40	-3
		Michael Murphy		1400m	Overall	(0:12.50)				

0.42L

200m

0:12.62 [1]

0:08.43

0:08.88

Overall

•		NO COMO BACK					• • • • • • • • • • • • • • • • • • • •			
		Justin Huxtable		1400m	Overall	(0:12.62)				
4	18	TUHINGA	7	66.6	0:08.53	0:12.48 [4]	0.82L	0	:36.15	-4
		Jaden Lloyd		1200m	Overall	(0:12.48)				
5	21	COLLEAGUES	8	65.1	0:08.75	0:12.32 [7]	1.08L	0	:35.72	+2
		Ryan Maloney		1400m	Overall	(0:12.32)				
6	5	EVOCATOR	1	67.3	0:08.71	0:12.40 [6]	1.1L	0	:36.20	-5
		Martin Harley		1400m	Overall	(0:12.40)				
7	6	KORUTO	3	65.3	0:08.83	0:12.38 [10]	2.46L	0	:35.83	+0
		Jake Molloy		1400m	Overall	(0:12.38)				
8	16	ARTS OBJECT	10	70.0	0:08.61	0:12.81 [5]	2.9L	0	:36.92	+2
		Angela Jones		1400m	Overall	(0:12.81)				
9	17	GUTS 'N' GLORY	2	65.0	0:08.60	0:12.69 [9]	3.72L	0	:36.37	+3
		Michael Rodd		1400m	Overall	(0:12.69)				

Scratched: Sacred Mission (#19), Moktaffy (#20), Chasing Jackley (#4), Kaiberry (#1), Deep Tempest (#10), Ain't He Grand (#11), Fleur Du Monde (#15), Launch Pad (#7), Blakmax (#8)

4.44L

0:12.84 [8]

(0:12.84)

Report Created: Sat 9 December 2023 18:24 GMT+ (Note: Timing is based on position data)

12

66.0

1400m

[] Ranking at each section and finish .:-..- No data available at this section

NA No data available

24 MARTEDI

Sean Cormack

10

SCN Saddle cloth number
DNF Did not finish
DNT Did not track



Page 28/29

+0



22 STAR SEEKER

Melea Castle

Samantha Collett

3 DUKE OF BUCKINGHAM

Section

14

15

Eagle Farm QLD Professional

Race 10: BRC MEMBERSHIP PLUS BENCHMARK 70 Handicap - 1500m



Last 600m

0:39.38

0:42.57

+2

09 December 2023 - 17:44

Track Rating: Good 4, Weather: Fine, Rail Position: True

Field	eld Times					0:12.55 (0:12.55)				
Rank	ТАВ	Horse/Jockey	Barrier	Top Speed [km/h]	Fastest Section	, ,	Margin			Distance Travelled [m]
11	13	SEMAPHORE GIRL	18	64.2	0:09.06	0:12.68 [11]	5.24L		0:36.17	+0
		Mark Du Plessis		1400m	Overall	(0:12.68)				
12	14	TYRESA	15	65.2	0:09.23	0:13.14 [14]	10.11L		0:36.98	+4
		Cejay Graham		800m	Overall	(0:13.14)				
13	2	CLYDE	11	67.1	0:08.42	0:13.58 [12]	10.76L		0:38.06	+3
		Marnu Potgieter		1400m	Overall	(0:13.58)				

16.02L

34.71L

Scratched: Sacred Mission (#19), Moktaffy (#20), Chasing Jackley (#4), Kaiberry (#1), Deep Tempest (#10), Ain't He Grand (#11), Fleur Du Monde (#15), Launch Pad (#7), Blakmax (#8)

200m

0:14.44 [13]

(0:14.44)

0:16.22 [15]

(0:16.22)

Report Created: Sat 9 December 2023 18:24 GMT+ (Note: Timing is based on position data)

69.7

1400m

70.3

1400m

20

13

0:08.56

Overall

0:08.53

Overall

[] Ranking at each section and finish:---- No data available at this sectionNo data available

