

Race 1: GIRLS DAY OUT ON SALE NOW QTIS Two-Year-Old Maiden Plate - 1110m

17 January 2024 - 13:40



Track Rating: Soft 7, Weather: Overcast, Rail Position: +7.5 Entire

Section Field		3				Overall 1:06.82 (0:08.62)	1000m 0:58.20 (0:10.71)	800m 0:47.49 (0:11.21)	600m 0:36.28 (0:11.55)	400m 0:24.73 (0:11.71)	200m 0:13.02 (0:13.02)		Last 600m 0:36.28	
Rank	TAB	B Horse/Jockey	Barrier	Top Speed [km/h]	Fastest Section							Margin		Distance Travelled [m]
1	4	TIGER TIE	2	68.1	0:08.62	1:06.82 [1]	0:58.20 [1]	0:47.49 [1]	0:36.28 [1]	0:24.73 [1]	0:13.02 [1]	1:06.82	0:36.28	
		Tahlia Fenlon		1000m	Overall	(0:08.62)	(0:10.71)	(0:11.21)	(0:11.55)	(0:11.71)	(0:13.02)			
2	6	LADY BOSSA NOVA	1	67.5	0:08.63	1:07.06 [2]	0:58.43 [2]	0:47.52 [4]	0:36.33 [3]	0:24.69 [3]	0:12.84 [3]	1.4L	0:36.33	+2
		Kenji Yoshida		1000m	Overall	(0:08.63)	(0:10.91)	(0:11.19)	(0:11.64)	(0:11.85)	(0:12.84)			
3	1	DUE CALZINI	6	67.7	0:09.03	1:07.33 [3]	0:58.30 [7]	0:47.40 [6]	0:35.85 [7]	0:24.18 [7]	0:12.45 [6]	2.99L	0:35.85	+3
		Ben Thompson		1000m	Overall	(0:09.03)	(0:10.90)	(0:11.55)	(0:11.67)	(0:11.73)	(0:12.45)			
4	7	MISHY	8	69.3	0:08.73	1:07.41 [4]	0:58.68 [4]	0:48.05 [2]	0:36.83 [2]	0:25.14 [2]	0:13.40 [2]	3.49L	0:36.83	+5
		Jake Bayliss		1000m	Overall	(0:08.73)	(0:10.63)	(0:11.22)	(0:11.69)	(0:11.74)	(0:13.40)			
5	8	SHINING SPIRIT	4	66.0	0:08.80	1:07.43 [5]	0:58.63 [5]	0:47.60 [5]	0:36.17 [6]	0:24.59 [5]	0:12.65 [4]	3.57L	0:36.17	+3
		Luke Tarrant		1000m	Overall	(0:08.80)	(0:11.03)	(0:11.43)	(0:11.58)	(0:11.94)	(0:12.65)			
6	3	MISHANI REACTOR	9	66.2	0:08.83	1:07.98 [6]	0:59.15 [6]	0:48.01 [7]	0:36.74 [5]	0:24.99 [6]	0:13.20 [5]	6.84L	0:36.74	+3
		Samantha Collett		1000m	Overall	(0:08.83)	(0:11.14)	(0:11.27)	(0:11.75)	(0:11.79)	(0:13.20)			
7	9	SWEET CANDY	7	67.6	0:08.70	1:08.33 [7]	0:59.63 [3]	0:48.82 [3]	0:37.53 [4]	0:25.67 [4]	0:13.37 [7]	8.86L	0:37.53	+1
		Cejay Graham		1000m	Overall	(0:08.70)	(0:10.81)	(0:11.29)	(0:11.86)	(0:12.30)	(0:13.37)			

Scratched: Mishani I Am (#2), Dreamdrop (#5)

Report Created: Wed 17 January 2024 18:20 GMT+ (Note: Timing is based on position data)

[] Ranking at each section and finish No data available at this section No data available

NA





Race 2: BECOME A BRC MEMBER Colts, Geldings and Entires Class 1 Handicap - 1200m

17 January 2024 - 14:13



Track Rating: Soft 7, Weather: Overcast, Rail Position: +7.5 Entire

Section Field		s				Overall 1:11.33 (0:13.99)	1000m 0:57.34 (0:11.66)	800m 0:45.68 (0:11.84)	600m 0:33.84 (0:11.23)	400m 0:22.61 (0:11.01)	200m 0:11.60 (0:11.60)		Last 600m 0:33.84	
Rank	TAE	3 Horse/Jockey	Barrier	Top Speed [km/h]	Fastest Section							Margin		Distance Travelled [m]
1	2	BELVEDERE BOYS	8	68.6	0:10.70	1:11.33 [1]	0:56.85 [6]	0:45.02 [6]	0:33.20 [6]	0:21.95 [6]	0:11.25 [4]	1:11.33	0:33.20	
		James Orman		200m	400m	(0:14.48)	(0:11.83)	(0:11.82)	(0:11.25)	(0:10.70)	(0:11.25)			
2	9	ONE IN ALL	6	66.6	0:11.01	1:11.57 [2]	0:57.52 [2]	0:45.92 [1]	0:34.08 [1]	0:22.85 [1]	0:11.84 [1]	1.44L	0:34.08	+0
		Ben Thompson		400m	400m	(0:14.05)	(0:11.60)	(0:11.84)	(0:11.23)	(0:11.01)	(0:11.84)			
3	1	BOOM COURT	3	67.1	0:10.95	1:11.61 [3]	0:57.62 [1]	0:45.92 [2]	0:34.12 [2]	0:22.77 [2]	0:11.82 [2]	1.64L	0:34.12	-6
		Ryan Wiggins		400m	400m	(0:13.99)	(0:11.70)	(0:11.80)	(0:11.35)	(0:10.95)	(0:11.82)			
4	8	HOLY TROJAN	1	66.6	0:11.01	1:11.89 [4]	0:57.81 [3]	0:46.02 [3]	0:34.18 [3]	0:22.81 [4]	0:11.80 [5]	3.28L	0:34.18	-2
		Casey Waddell		400m	400m	(0:14.08)	(0:11.79)	(0:11.84)	(0:11.37)	(0:11.01)	(0:11.80)			
5	3	ALAKAI SWAMP	5	67.2	0:11.03	1:11.93 [5]	0:57.61 [5]	0:45.81 [5]	0:33.95 [5]	0:22.67 [5]	0:11.64 [6]	3.52L	0:33.95	-3
		Jag Guthmann-Chester		400m	400m	(0:14.32)	(0:11.80)	(0:11.86)	(0:11.28)	(0:11.03)	(0:11.64)			
6	4	DARK TANGENT	4	68.1	0:10.74	1:12.02 [6]	0:57.34 [8]	0:45.53 [7]	0:33.68 [8]	0:22.42 [8]	0:11.68 [7]	4.1L	0:33.68	-3
		Martin Harley		400m	400m	(0:14.68)	(0:11.81)	(0:11.85)	(0:11.26)	(0:10.74)	(0:11.68)			
7	10	SUKICHE	2	66.4	0:11.06	1:12.09 [7]	0:57.86 [4]	0:46.16 [4]	0:34.38 [3]	0:23.08 [3]	0:12.02 [3]	4.46L	0:34.38	-1
		Samantha Collett		400m	400m	(0:14.23)	(0:11.70)	(0:11.78)	(0:11.30)	(0:11.06)	(0:12.02)			
8	5	FIERY RING	10	68.0	0:10.93	1:12.41 [8]	0:57.93 [7]	0:45.84 [8]	0:34.08 [7]	0:22.92 [7]	0:11.99 [8]	6.38L	0:34.08	+1
		Cejay Graham		400m	400m	(0:14.48)	(0:12.09)	(0:11.76)	(0:11.16)	(0:10.93)	(0:11.99)			

Scratched: Bronze Dragon (#7), Kintamani (#6)

Report Created: Wed 17 January 2024 18:20 GMT+ (Note: Timing is based on position data)

[] Ranking at each section and finish .:-..- No data available at this section

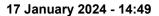
NA

No data available at this secti No data available





Race 3: SKY RACING Fillies and Mares Class 1 Handicap - 1200m





Track Rating: Soft 7, Weather: Overcast, Rail Position: +7.5 Entire

Section Field		3				Overall 1:11.49 (0:13.46)	1000m 0:58.03 (0:11.57)	800m 0:46.46 (0:12.15)	600m 0:34.31 (0:11.69)	400m 0:22.62 (0:10.91)	200m 0:11.71 (0:11.71)		Last 600m 0:34.31	
Rank	TAB	Horse/Jockey	Barrier	Top Speed [km/h]	Fastest Section							Margin		Distance Travelled [m]
1	2	LENNIC	11	67.1	0:10.91	1:11.49 [1]	0:58.03 [1]	0:46.46 [1]	0:34.31 [2]	0:22.62 [1]	0:11.71 [1]	1:11.49	0:34.31	
		Boris Thornton		Overall	400m	(0:13.46)	(0:11.57)	(0:12.15)	(0:11.69)	(0:10.91)	(0:11.71)			
2	9	SNOW BOUM	6	67.7	0:10.97	1:11.60 [2]	0:57.99 [2]	0:46.51 [2]	0:34.42 [1]	0:22.60 [2]	0:11.63 [2]	0.67L	0:34.42	+5
		Ryan Maloney		400m	400m	(0:13.61)	(0:11.48)	(0:12.09)	(0:11.82)	(0:10.97)	(0:11.63)			
3	1	OCEAN ZAR	9	68.0	0:10.89	1:11.87 [3]	0:57.38 [9]	0:45.89 [9]	0:33.78 [10]	0:22.22 [10]	0:11.33 [10]	2.25L	0:33.78	+5
		Ben Thompson		400m	400m	(0:14.49)	(0:11.49)	(0:12.11)	(0:11.56)	(0:10.89)	(0:11.33)			
4	3	PETERSHAM	4	68.1	0:10.89	1:11.93 [4]	0:57.67 [7]	0:46.12 [8]	0:34.03 [8]	0:22.35 [8]	0:11.46 [8]	2.61L	0:34.03	+6
		James Orman		400m	400m	(0:14.26)	(0:11.55)	(0:12.09)	(0:11.68)	(0:10.89)	(0:11.46)			
5	12	SHOT OUT	3	66.3	0:11.11	1:11.95 [5]	0:58.24 [3]	0:46.75 [3]	0:34.70 [3]	0:22.82 [3]	0:11.71 [4]	2.7L	0:34.70	+2
		Jag Guthmann-Chester		1000m	400m	(0:13.71)	(0:11.49)	(0:12.05)	(0:11.88)	(0:11.11)	(0:11.71)			
6	14	DUCHESS BREE	2	66.2	0:11.08	1:12.04 [6]	0:57.97 [6]	0:46.47 [6]	0:34.32 [7]	0:22.68 [6]	0:11.60 [7]	3.23L	0:34.32	+5
		Melea Castle		400m	400m	(0:14.07)	(0:11.50)	(0:12.15)	(0:11.64)	(0:11.08)	(0:11.60)			
7	8	GLEEFILLY	1	66.8	0:10.97	1:12.14 [7]	0:58.27 [5]	0:46.80 [5]	0:34.73 [5]	0:22.93 [5]	0:11.96 [3]	3.83L	0:34.73	+5
		Mark Du Plessis		400m	400m	(0:13.87)	(0:11.47)	(0:12.07)	(0:11.80)	(0:10.97)	(0:11.96)			
8	13	CLASSIQUE GAL	10	66.5	0:10.99	1:12.25 [8]	0:57.94 [8]	0:46.55 [7]	0:34.58 [6]	0:22.81 [7]	0:11.82 [6]	4.5L	0:34.58	+2
		Samantha Collett		400m	400m	(0:14.31)	(0:11.39)	(0:11.97)	(0:11.77)	(0:10.99)	(0:11.82)			
9	11	MARLEEDOONE	14	67.0	0:10.90	1:12.46 [9]	0:57.80 [10]	0:46.41 [10]	0:34.41 [9]	0:22.86 [9]	0:11.96 [9]	5.7L	0:34.41	-2
		Andrew Mallyon		400m	400m	(0:14.66)	(0:11.39)	(0:12.00)	(0:11.55)	(0:10.90)	(0:11.96)			
10	10	FIRE LOVE	7	66.3	0:11.21	1:12.48 [10]	0:58.75 [4]	0:47.16 [4]	0:35.10 [4]	0:23.29 [4]	0:12.08 [5]	5.82L	0:35.10	+5
		Casey Waddell		Overall	400m	(0:13.73)	(0:11.59)	(0:12.06)	(0:11.81)	(0:11.21)	(0:12.08)			

Scratched: Sooblond (#7), Duly Elected (#4), She's A Rogue (#5), Deep Clean (#6)

Report Created: Wed 17 January 2024 18:20 GMT+ (Note: Timing is based on position data)

[] Ranking at each section and finish .:-..- No data available at this section

NA No data available

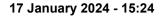
SCN Saddle cloth number
DNF Did not finish

DNT Did not track





Race 4: CASCADE Maiden Plate - 1350m





Track Rating: Soft 7, Weather: Overcast, Rail Position: +7.5 Entire

Section Field						Overall 1:21.23 (0:11.01)	1200m 1:10.22 (0:10.76)	1000m 0:59.46 (0:11.56)	800m 0:47.90 (0:12.38)	600m 0:35.52 (0:11.85)	400m 0:23.67 (0:11.57)	Last 600m 0:35.52	
Rank	TAB	Horse/Jockey	Barrier	Top Speed [km/h]	Fastest Section								Distance Travelled [m]
1	3	CAPTAIN FENKEL	1	67.1	0:10.84	1:21.23 [1]	1:10.08 [4]	0:59.24 [4]	0:47.67 [4]	0:35.32 [3]	0:23.42 [4]	0:35.32	
		James Orman		1200m	1200m	(0:11.15)	(0:10.84)	(0:11.57)	(0:12.35)	(0:11.90)	(0:11.32)		
2	13	DEEP DAWN	15	67.4	0:10.81	1:21.84 [2]	1:10.78 [2]	0:59.97 [3]	0:48.46 [2]	0:36.13 [1]	0:24.19 [2]	0:36.13	+3
		Angela Jones		1200m	1200m	(0:11.06)	(0:10.81)	(0:11.51)	(0:12.33)	(0:11.94)	(0:11.56)		
3	10	FIDDLER ONTHE ROOF	2	67.2	0:10.85	1:21.88 [3]	1:10.42 [7]	0:59.57 [6]	0:48.08 [6]	0:35.84 [6]	0:24.06 [5]	0:35.84	+0
		Karl Zechner		1200m	1200m	(0:11.46)	(0:10.85)	(0:11.49)	(0:12.24)	(0:11.78)	(0:11.66)		
4	14	HATASU	16	66.5	0:11.03	1:21.94 [4]	1:10.16 [10]	0:59.13 [10]	0:47.59 [10]	0:35.56 [9]	0:23.79 [8]	0:35.56	+4
		Mark Du Plessis		1200m	1200m	(0:11.78)	(0:11.03)	(0:11.54)	(0:12.03)	(0:11.77)	(0:11.40)		
5	5	MERCHANT FLYER	9	65.2	0:11.15	1:21.96 [5]	1:10.52 [6]	0:59.37 [8]	0:48.00 [7]	0:35.94 [5]	0:24.11 [7]	0:35.94	+7
		Boris Thornton		1000m	1200m	(0:11.44)	(0:11.15)	(0:11.37)	(0:12.06)	(0:11.83)	(0:11.58)		
6	11	GURU CLASS	14	67.2	0:10.76	1:22.00 [6]	1:10.99 [1]	1:00.23 [1]	0:48.67 [1]	0:36.25 [2]	0:24.44 [1]	0:36.25	-2
		Corey Bayliss		1200m	1200m	(0:11.01)	(0:10.76)	(0:11.56)	(0:12.42)	(0:11.81)	(0:11.65)		
7	15	MISS FARSTAR	12	66.3	0:10.98	1:22.05 [7]	1:10.35 [9]	0:59.37 [9]	0:47.95 [8]	0:35.67 [10]	0:23.81 [10]	0:35.67	+0
		Samantha Collett		1200m	1200m	(0:11.70)	(0:10.98)	(0:11.42)	(0:12.28)	(0:11.86)	(0:11.60)		
8	2	SIR LEONIDAS	8	68.2	0:10.72	1:22.32 [8]	1:11.19 [3]	1:00.47 [2]	0:48.81 [3]	0:36.36 [4]	0:24.51 [3]	0:36.36	+8
		Adin Thompson		1200m	1200m	(0:11.13)	(0:10.72)	(0:11.66)	(0:12.45)	(0:11.85)	(0:11.73)		
9	12	VOCALS	5	68.6	0:10.83	1:22.97 [9]	1:11.60 [5]	1:00.77 [5]	0:49.28 [5]	0:36.92 [7]	0:25.12 [6]	0:36.92	+3
		Jag Guthmann-Chester		1200m	1200m	(0:11.37)	(0:10.83)	(0:11.49)	(0:12.36)	(0:11.80)	(0:11.82)		
10	16	COSMIC IMAGE	4	66.6	0:10.97	1:23.23 [10]	1:11.68 [8]	1:00.71 [7]	0:49.13 [8]	0:36.89 [8]	0:24.99 [9]	0:36.89	+2
		Michael Cahill		1200m	1200m	(0:11.55)	(0:10.97)	(0:11.58)	(0:12.24)	(0:11.90)	(0:11.88)		

Scratched: Fine And Rare (#1), Mystic Mac (#6), Prairie Legend (#8), Crusader Razor (#4), Zinotar (#9), Payline (#7)

Report Created: Wed 17 January 2024 18:20 GMT+ (Note: Timing is based on position data)

[] Ranking at each section and finish .:-..- No data available at this section

NA No data available


SCN Saddle cloth number

DNF Did not finishDNT Did not track





Race 4: CASCADE Maiden Plate - 1350m





Track Rating: Soft 7, Weather: Overcast, Rail Position: +7.5 Entire

 Section
 200m
 Last 600m

 Field Times
 0:12.10 (0:12.10)
 0:35.52

						(0112110)			
Rank	TAB	B Horse/Jockey	Barrier	Top Speed [km/h]	Fastest Section		Margin		Distance Travelled [n
1	3	CAPTAIN FENKEL	1	67.1	0:10.84	0:12.10 [1]	1:21.23	0:35.32	
		James Orman		1200m	1200m	(0:12.10)			
2	13	DEEP DAWN	15	67.4	0:10.81	0:12.63 [3]	3.58L	0:36.13	+3
		Angela Jones		1200m	1200m	(0:12.63)			
3	10	FIDDLER ONTHE ROOF	2	67.2	0:10.85	0:12.40 [5]	3.81L	0:35.84	+0
		Karl Zechner		1200m	1200m	(0:12.40)			
4	14	HATASU	16	66.5	0:11.03	0:12.39 [7]	4.18L	0:35.56	+4
		Mark Du Plessis		1200m	1200m	(0:12.39)			
5	5	MERCHANT FLYER	9	65.2	0:11.15	0:12.53 [4]	4.28L	0:35.94	+7
		Boris Thornton		1000m	1200m	(0:12.53)			
6	11	GURU CLASS	14	67.2	0:10.76	0:12.79 [2]	4.53L	0:36.25	-2
		Corey Bayliss		1200m	1200m	(0:12.79)			
7	15	MISS FARSTAR	12	66.3	0:10.98	0:12.21 [9]	4.8L	0:35.67	+0
		Samantha Collett		1200m	1200m	(0:12.21)			
8	2	SIR LEONIDAS	8	68.2	0:10.72	0:12.78 [6]	6.4L	0:36.36	+8
		Adin Thompson		1200m	1200m	(0:12.78)			
9	12	VOCALS	5	68.6	0:10.83	0:13.30 [8]	10.2L	0:36.92	+3
		Jag Guthmann-Chester		1200m	1200m	(0:13.30)			
10	16	COSMIC IMAGE	4	66.6	0:10.97	0:13.11 [10]	11.74L	0:36.89	+2
		Michael Cahill		1200m	1200m	(0:13.11)			

Scratched: Fine And Rare (#1), Mystic Mac (#6), Prairie Legend (#8), Crusader Razor (#4), Zinotar (#9), Payline (#7)

Report Created: Wed 17 January 2024 18:20 GMT+ (Note: Timing is based on position data)

[] Ranking at each section and finish .:-..- No data available at this section

NA No data available at till

SCN Saddle cloth number
DNF Did not finish
DNT Did not track



Page 5/17



Race 5: RUSSIAN CAMELOT 1ST YEARLINGS ON OFFER @WIDDEN

Maiden Plate - 1650m 17 January 2024 - 15:59



Track Rating: Soft 7, Weather: Overcast, Rail Position: +7.5 Entire

Section Field		5				Overall 1:42.36 (0:16.47)	1400m 1:25.89 (0:11.05)	1200m 1:14.84 (0:11.46)	1000m 1:03.38 (0:12.09)	800m 0:51.29 (0:12.67)	600m 0:38.62 (0:12.98)	400m 0:25.64 (0:12.85)	Last 600m 0:38.62	
Rank	TAB	Horse/Jockey	Barrier	Top Speed [km/h]	Fastest Section									Distance Travelled [m]
1	11	GRANDCOEUR	1	65.2	0:11.30	1:42.36 [1]	1:25.34 [6]	1:14.04 [5]	1:02.55 [5]	0:50.56 [5]	0:38.08 [5]	0:25.37 [3]	0:38.08	
		Mark Du Plessis		Overall	1400m	(0:17.02)	(0:11.30)	(0:11.49)	(0:11.99)	(0:12.48)	(0:12.71)	(0:12.61)		
2	2	ELROY	18	64.8	0:11.45	1:42.42 [2]	1:24.71 [12]	1:13.26 [12]	1:01.75 [12]	0:49.82 [12]	0:37.41 [12]	0:24.98 [10]	0:37.41	-1
		Taylor Marshall		Overall	1400m	(0:17.71)	(0:11.45)	(0:11.51)	(0:11.93)	(0:12.41)	(0:12.43)	(0:12.29)		
3	4	IL TORO D'ORO	2	64.8	0:11.47	1:42.46 [3]	1:25.34 [7]	1:13.84 [7]	1:02.37 [8]	0:50.37 [9]	0:37.78 [9]	0:25.09 [9]	0:37.78	+6
		Michael Rodd		Overall	1200m	(0:17.12)	(0:11.50)	(0:11.47)	(0:12.00)	(0:12.59)	(0:12.69)	(0:12.33)		
4	6	PICADOR	6	66.5	0:11.49	1:42.48 [4]	1:25.58 [5]	1:14.09 [6]	1:02.60 [6]	0:50.60 [6]	0:38.07 [6]	0:25.25 [7]	0:38.07	+5
		Jake Molloy		Overall	1400m	(0:16.90)	(0:11.49)	(0:11.49)	(0:12.00)	(0:12.53)	(0:12.82)	(0:12.34)		
5	9	SHARMAN PETE	8	65.5	0:11.40	1:42.63 [5]	1:25.37 [9]	1:13.71 [10]	1:02.31 [10]	0:50.31 [11]	0:37.72 [11]	0:25.08 [11]	0:37.72	+7
		Boris Thornton		Overall	1200m	(0:17.26)	(0:11.66)	(0:11.40)	(0:12.00)	(0:12.59)	(0:12.64)	(0:12.27)		
6	1	AMERICAN PHIREBALL	13	63.9	0:11.41	1:42.77 [6]	1:25.20 [11]	1:13.79 [11]	1:02.38 [11]	0:50.46 [10]	0:38.03 [10]	0:25.42 [8]	0:38.03	-1
		Martin Harley		1200m	1400m	(0:17.57)	(0:11.41)	(0:11.41)	(0:11.92)	(0:12.43)	(0:12.61)	(0:12.64)		
7	3	HEREDITARY	3	65.4	0:11.40	1:43.14 [7]	1:25.85 [10]	1:14.45 [9]	1:03.01 [9]	0:51.07 [8]	0:38.51 [7]	0:25.92 [6]	0:38.51	-4
		Ben Thompson		Overall	1400m	(0:17.29)	(0:11.40)	(0:11.44)	(0:11.94)	(0:12.56)	(0:12.59)	(0:12.65)		
8	8	AUTUMN SONG	12	66.1	0:11.33	1:43.37 [8]	1:26.59 [4]	1:15.26 [4]	1:03.83 [4]	0:51.81 [4]	0:39.20 [4]	0:26.26 [5]	0:39.20	-1
		James Orman		Overall	1400m	(0:16.78)	(0:11.33)	(0:11.43)	(0:12.02)	(0:12.61)	(0:12.94)	(0:12.77)		
9	5	ITALIAN AWARD	11	66.9	0:11.20	1:43.47 [9]	1:26.88 [2]	1:15.68 [3]	1:04.16 [3]	0:52.07 [3]	0:39.46 [2]	0:26.59 [2]	0:39.46	+1
		Michael Cahill		Overall	1400m	(0:16.59)	(0:11.20)	(0:11.52)	(0:12.09)	(0:12.61)	(0:12.87)	(0:12.74)		
10	13	PRIDE AN' JOY	10	68.4	0:11.42	1:44.53 [10]	1:27.29 [8]	1:15.87 [8]	1:04.44 [7]	0:52.47 [7]	0:39.87 [8]	0:26.84 [12]	0:39.87	+10
		Michael Murphy		Overall	1400m	(0:17.24)	(0:11.42)	(0:11.43)	(0:11.97)	(0:12.60)	(0:13.03)	(0:13.03)		

Scratched: Doni Tondo (#16), Wassa (#17), Star Of Peru (#7), Catch Cries (#10), Rhodes (#15), Guernsey (#18), Everclear (#19)

Report Created: Wed 17 January 2024 18:20 GMT+ (Note: Timing is based on position data)

[] Ranking at each section and finish .:-..- No data available at this section

NA No data available

SCN Saddle cloth number
DNF Did not finish

DNT Did not track



Page 6/17



Race 5: RUSSIAN CAMELOT 1ST YEARLINGS ON OFFER @WIDDEN Maiden Plate - 1650m

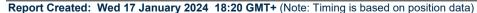
17 January 2024 - 15:59



Track Rating: Soft 7, Weather: Overcast, Rail Position: +7.5 Entire

Section Field		s				Overall 1:42.36 (0:16.47)	1400m 1:25.89 (0:11.05)	1200m 1:14.84 (0:11.46)	1000m 1:03.38 (0:12.09)	800m 0:51.29 (0:12.67)	600m 0:38.62 (0:12.98)	400m 0:25.64 (0:12.85)	Last 600m 0:38.62	
Rank	TAE	3 Horse/Jockey	Barrier	Top Speed [km/h]	Fastest Section									Distance Travelled [m]
11	12	PEONY SURPRISE	14	67.7	0:11.05	1:44.78 [11]	1:28.31 [1]	1:17.26 [1]	1:05.80 [1]	0:53.71 [1]	0:41.04 [1]	0:28.06 [1]	0:41.04	+4
		Ryan Maloney		Overall	1400m	(0:16.47)	(0:11.05)	(0:11.46)	(0:12.09)	(0:12.67)	(0:12.98)	(0:13.15)		
12	14	WINUSA STAR	15	68.5	0:11.00	1:45.85 [12]	1:29.09 [3]	1:18.09 [2]	1:06.62 [2]	0:54.52 [2]	0:41.82 [3]	0:28.75 [4]	0:41.82	+6
		Cejay Graham		Overall	1400m	(0:16.76)	(0:11.00)	(0:11.47)	(0:12.10)	(0:12.70)	(0:13.07)	(0:13.62)		

Scratched: Doni Tondo (#16), Wassa (#17), Star Of Peru (#7), Catch Cries (#10), Rhodes (#15), Guernsey (#18), Everclear (#19)









Race 5: RUSSIAN CAMELOT 1ST YEARLINGS ON OFFER @WIDDEN

Maiden Plate - 1650m

17 January 2024 - 15:59



Track Rating: Soft 7, Weather: Overcast, Rail Position: +7.5 Entire

 Section
 200m
 Last 600m

 Field Times
 0:12.79 (0:12.79)
 0:38.62

Rank	TAE	B Horse/Jockey	Barrier	Top Speed [km/h]	Fastest Section		Margin		Distance Travelled [m]
1	11	GRANDCOEUR	1	65.2	0:11.30	0:12.76 [2]	1:42.36	0:38.08	
		Mark Du Plessis		Overall	1400m	(0:12.76)			
2	2	ELROY	18	64.8	0:11.45	0:12.69 [5]	0.35L	0:37.41	-1
		Taylor Marshall		Overall	1400m	(0:12.69)			
3	4	IL TORO D'ORO	2	64.8	0:11.47	0:12.76 [4]	0.58L	0:37.78	+6
		Michael Rodd		Overall	1200m	(0:12.76)			
4	6	PICADOR	6	66.5	0:11.49	0:12.91 [1]	0.72L	0:38.07	+5
		Jake Molloy		Overall	1400m	(0:12.91)			
5	9	SHARMAN PETE	8	65.5	0:11.40	0:12.81 [6]	1.57L	0:37.72	+7
		Boris Thornton		Overall	1200m	(0:12.81)			
6	1	AMERICAN PHIREBALL	13	63.9	0:11.41	0:12.78 [10]	2.41L	0:38.03	-1
		Martin Harley		1200m	1400m	(0:12.78)			
7	3	HEREDITARY	3	65.4	0:11.40	0:13.27 [8]	4.62L	0:38.51	-4
		Ben Thompson		Overall	1400m	(0:13.27)			
8	8	AUTUMN SONG	12	66.1	0:11.33	0:13.49 [9]	5.92L	0:39.20	-1
		James Orman		Overall	1400m	(0:13.49)			
9	5	ITALIAN AWARD	11	66.9	0:11.20	0:13.85 [3]	6.52L	0:39.46	+1
		Michael Cahill		Overall	1400m	(0:13.85)			
10	13	PRIDE AN' JOY	10	68.4	0:11.42	0:13.81 [12]	12.76L	0:39.87	+10
		Michael Murphy		Overall	1400m	(0:13.81)			

Scratched: Doni Tondo (#16), Wassa (#17), Star Of Peru (#7), Catch Cries (#10), Rhodes (#15), Guernsey (#18), Everclear (#19)

Report Created: Wed 17 January 2024 18:20 GMT+ (Note: Timing is based on position data)

[] Ranking at each section and finish .:-..- No data available at this section

NA No data available





Race 5: RUSSIAN CAMELOT 1ST YEARLINGS ON OFFER @WIDDEN Maiden Plate - 1650m

17 January 2024 - 15:59



Track Rating: Soft 7, Weather: Overcast, Rail Position: +7.5 Entire

 Section
 200m
 Last 600m

 Field Times
 0:12.79
 0:38.62

 (0:12.79)
 0:42.79)

						(0.12.70)				
Rank	TAB	B Horse/Jockey	Barrier	Top Speed [km/h]	Fastest Section		Margin			Distance Travelled [m]
11	12	PEONY SURPRISE	14	67.7	0:11.05	0:14.91 [7]	14.26L		0:41.04	+4
		Ryan Maloney		Overall	1400m	(0:14.91)				
12	14	WINUSA STAR	15	68.5	0:11.00	0:15.13 [11]	20.53L		0:41.82	+6
		Cejay Graham		Overall	1400m	(0:15.13)				

Scratched: Doni Tondo (#16), Wassa (#17), Star Of Peru (#7), Catch Cries (#10), Rhodes (#15), Guernsey (#18), Everclear (#19)

Report Created: Wed 17 January 2024 18:20 GMT+ (Note: Timing is based on position data)



Ranking at each section and finish No data available at this section No data available





Race 6: XXXX GOLD BENCHMARK 68 Handicap - 1650m

17 January 2024 - 16:35



Track Rating: Soft 7, Weather: Overcast, Rail Position: +7.5 Entire

Section Field		:				Overall 1:42.02 (0:17.23)	1400m 1:24.79 (0:11.97)	1200m 1:12.82 (0:11.98)	1000m 1:00.84 (0:12.58)	800m 0:48.26 (0:12.65)	600m 0:35.61 (0:12.03)	400m 0:23.58 (0:11.42)	Last 600m 0:35.61	
Rank	TAB	Horse/Jockey	Barrier	Top Speed [km/h]	Fastest Section									Distance Travelled [m]
1	4	TUHINGA	7	65.2	0:11.29	1:42.02 [1]	1:24.47 [4]	1:12.64 [3]	1:00.62 [3]	0:47.98 [3]	0:35.39 [3]	0:23.32 [3]	0:35.39	
		Georgina Cartwright		400m	400m	(0:17.55)	(0:11.83)	(0:12.02)	(0:12.64)	(0:12.59)	(0:12.07)	(0:11.29)		
2	5	VENDIDIT	13	63.9	0:11.42	1:42.07 [2]	1:24.79 [2]	1:12.86 [2]	1:00.88 [2]	0:48.23 [2]	0:35.59 [2]	0:23.63 [1]	0:35.59	+0
		Boris Thornton		400m	400m	(0:17.28)	(0:11.93)	(0:11.98)	(0:12.65)	(0:12.64)	(0:11.96)	(0:11.42)		
3	1	PATMOS ISLAND	1	63.7	0:11.42	1:42.07 [3]	1:24.84 [1]	1:12.87 [1]	1:00.89 [1]	0:48.31 [1]	0:35.66 [1]	0:23.59 [2]	0:35.66	-5
		Melea Castle		400m	400m	(0:17.23)	(0:11.97)	(0:11.98)	(0:12.58)	(0:12.65)	(0:12.07)	(0:11.42)		
4	7	DIACO	11	65.5	0:11.25	1:42.33 [4]	1:24.72 [6]	1:12.50 [6]	1:00.54 [6]	0:47.92 [5]	0:35.33 [5]	0:23.51 [4]	0:35.33	+4
		Ben Thompson		400m	400m	(0:17.61)	(0:12.22)	(0:11.96)	(0:12.62)	(0:12.59)	(0:11.82)	(0:11.25)		
5	9	JUBAI PRIDE	6	64.8	0:11.34	1:42.48 [5]	1:24.54 [9]	1:12.53 [7]	1:00.41 [7]	0:47.68 [7]	0:35.22 [7]	0:23.36 [7]	0:35.22	-1
		Cejay Graham		400m	400m	(0:17.94)	(0:12.01)	(0:12.12)	(0:12.73)	(0:12.46)	(0:11.86)	(0:11.34)		
6	13	TOOLATEMATE	12	65.0	0:11.26	1:42.52 [6]	1:24.83 [7]	1:12.45 [8]	1:00.16 [10]	0:47.38 [10]	0:34.88 [9]	0:23.21 [9]	0:34.88	+2
		Michael Rodd		400m	400m	(0:17.69)	(0:12.38)	(0:12.29)	(0:12.78)	(0:12.50)	(0:11.67)	(0:11.26)		
7	8	FLYING ROTHE	5	63.5	0:11.51	1:42.71 [7]	1:25.35 [3]	1:13.06 [4]	1:01.12 [4]	0:48.47 [4]	0:35.85 [4]	0:23.87 [5]	0:35.85	+2
		Martin Harley		400m	400m	(0:17.36)	(0:12.29)	(0:11.94)	(0:12.65)	(0:12.62)	(0:11.98)	(0:11.51)		
8	10	WESTERN SPRINGS	3	64.8	0:11.34	1:42.87 [8]	1:25.32 [5]	1:13.20 [5]	1:01.08 [5]	0:48.44 [6]	0:35.86 [6]	0:23.91 [6]	0:35.86	-5
		Jake Bayliss		400m	400m	(0:17.55)	(0:12.12)	(0:12.12)	(0:12.64)	(0:12.58)	(0:11.95)	(0:11.34)		
9	6	SEMAPHORE GIRL	4	63.9	0:11.40	1:43.06 [9]	1:24.74 [10]	1:12.77 [10]	1:00.75 [9]	0:47.96 [9]	0:35.39 [10]	0:23.41 [10]	0:35.39	-8
		Jake Molloy		400m	400m	(0:18.32)	(0:11.97)	(0:12.02)	(0:12.79)	(0:12.57)	(0:11.98)	(0:11.40)		
10	12	LEITZEL	9	63.1	0:11.75	1:44.42 [10]	1:26.50 [8]	1:14.30 [9]	1:02.35 [8]	0:49.58 [8]	0:37.10 [8]	0:25.20 [8]	0:37.10	+3
		Mark Du Plessis		1200m	400m	(0:17.92)	(0:12.20)	(0:11.95)	(0:12.77)	(0:12.48)	(0:11.90)	(0:11.75)		

Scratched: Moktaffy (#3), Kinetic (#11), Just A Jedi (#2)

Report Created: Wed 17 January 2024 18:20 GMT+ (Note: Timing is based on position data)

[] Ranking at each section and finish .:-..- No data available at this section

NA No data available

SCN Saddle cloth number
DNF Did not finish

DNT

Did not finish data processor



Page 10/17



Race 6: XXXX GOLD BENCHMARK 68 Handicap - 1650m

17 January 2024 - 16:35



Track Rating: Soft 7, Weather: Overcast, Rail Position: +7.5 Entire

 Section
 200m
 Last 600m

 Field Times
 0:12.16 (0:12.16)
 0:35.61

						,			
Rank	TAB	B Horse/Jockey	Barrier	Top Speed [km/h]	Fastest Section		Margin		Distance Travelled [m]
1	4	TUHINGA	7	65.2	0:11.29	0:12.03 [3]	1:42.02	0:35.39	
		Georgina Cartwright		400m	400m	(0:12.03)			
2	5	VENDIDIT	13	63.9	0:11.42	0:12.21 [1]	0.34L	0:35.59	+0
		Boris Thornton		400m	400m	(0:12.21)			
3	1	PATMOS ISLAND	1	63.7	0:11.42	0:12.17 [2]	0.34L	0:35.66	-5
		Melea Castle		400m	400m	(0:12.17)			
4	7	DIACO	11	65.5	0:11.25	0:12.26 [4]	1.84L	0:35.33	+4
		Ben Thompson		400m	400m	(0:12.26)			
5	9	JUBAI PRIDE	6	64.8	0:11.34	0:12.02 [7]	2.75L	0:35.22	-1
		Cejay Graham		400m	400m	(0:12.02)			
6	13	TOOLATEMATE	12	65.0	0:11.26	0:11.95 [8]	2.96L	0:34.88	+2
		Michael Rodd		400m	400m	(0:11.95)			
7	8	FLYING ROTHE	5	63.5	0:11.51	0:12.36 [6]	4.07L	0:35.85	+2
		Martin Harley		400m	400m	(0:12.36)			
8	10	WESTERN SPRINGS	3	64.8	0:11.34	0:12.57 [5]	5.01L	0:35.86	-5
		Jake Bayliss		400m	400m	(0:12.57)			
9	6	SEMAPHORE GIRL	4	63.9	0:11.40	0:12.01 [10]	6.16L	0:35.39	-8
		Jake Molloy		400m	400m	(0:12.01)			
10	12	LEITZEL	9	63.1	0:11.75	0:13.45 [9]	14.14L	0:37.10	+3
		Mark Du Plessis		1200m	400m	(0:13.45)			

Scratched: Moktaffy (#3), Kinetic (#11), Just A Jedi (#2)

Report Created: Wed 17 January 2024 18:20 GMT+ (Note: Timing is based on position data)

[] Ranking at each section and finish .:-..- No data available at this section

NA

No data available at this secti No data available SCN Saddle cloth number
DNF Did not finish
DNT Did not track



Page 11/17



Race 7: LADBROKES HUB BENCHMARK 65 Handicap - 1350m



17 January 2024 - 17:11

Track Rating: Soft 7, Weather: Overcast, Rail Position: +7.5 Entire

Section Field		S				Overall 1:20.79 (0:11.02)	1200m 1:09.77 (0:11.15)	1000m 0:58.62 (0:11.58)	800m 0:47.04 (0:11.84)	600m 0:35.20 (0:11.66)	400m 0:23.54 (0:11.58)	Last 600m 0:35.20	
Rank	TAB	Horse/Jockey	Barrier	Top Speed [km/h]	Fastest Section								Distance Travelled [m]
1	4	GRANITE PRINCE	3	65.9	0:11.14	1:20.79 [1]	1:09.61 [2]	0:58.47 [2]	0:46.85 [2]	0:35.06 [2]	0:23.36 [2]	0:35.06	
		Ryan Maloney		1200m	1200m	(0:11.18)	(0:11.14)	(0:11.62)	(0:11.79)	(0:11.70)	(0:11.40)		
2	10	O'MISS BEHAVING	7	64.7	0:11.25	1:21.50 [2]	1:09.87 [7]	0:58.45 [7]	0:46.76 [8]	0:34.96 [8]	0:23.26 [8]	0:34.96	-2
		James Orman		400m	400m	(0:11.63)	(0:11.42)	(0:11.69)	(0:11.80)	(0:11.70)	(0:11.25)		
3	9	WHISTLING SPIRIT	2	64.6	0:11.23	1:21.53 [3]	1:10.30 [4]	0:59.01 [4]	0:47.35 [4]	0:35.52 [4]	0:23.88 [4]	0:35.52	-2
		Michael Cahill		1200m	Overall	(0:11.23)	(0:11.29)	(0:11.66)	(0:11.83)	(0:11.64)	(0:11.48)		
4	7	DESTINY'S REPUBLIC	12	65.2	0:11.02	1:21.57 [4]	1:10.55 [1]	0:59.40 [1]	0:47.82 [1]	0:35.98 [1]	0:24.32 [1]	0:35.98	-5
		Jake Molloy		1200m	Overall	(0:11.02)	(0:11.15)	(0:11.58)	(0:11.84)	(0:11.66)	(0:11.73)		
5	6	TARPS	9	65.9	0:11.20	1:21.68 [5]	1:10.47 [3]	0:59.27 [3]	0:47.53 [3]	0:35.69 [3]	0:24.05 [3]	0:35.69	+0
		Yvette Lewis		1200m	1200m	(0:11.21)	(0:11.20)	(0:11.74)	(0:11.84)	(0:11.64)	(0:11.54)		
6	12	REEANON	4	64.8	0:11.34	1:21.84 [6]	1:10.35 [6]	0:59.01 [6]	0:47.30 [6]	0:35.56 [6]	0:23.92 [6]	0:35.56	+0
		Martin Harley		1200m	1200m	(0:11.49)	(0:11.34)	(0:11.71)	(0:11.74)	(0:11.64)	(0:11.44)		
7	1	BANDIT	14	64.9	0:11.35	1:21.93 [7]	1:10.21 [8]	0:58.82 [8]	0:47.26 [7]	0:35.45 [7]	0:23.72 [7]	0:35.45	+3
		Tahlia Fenlon		400m	400m	(0:11.72)	(0:11.39)	(0:11.56)	(0:11.81)	(0:11.73)	(0:11.35)		
8	13	DEEP CLEAN	5	64.8	0:11.28	1:22.11 [8]	1:10.68 [5]	0:59.40 [5]	0:47.68 [5]	0:35.88 [5]	0:24.21 [5]	0:35.88	+1
		Ben Thompson		1200m	1200m	(0:11.43)	(0:11.28)	(0:11.72)	(0:11.80)	(0:11.67)	(0:11.56)		

Scratched: Nickelback (#5), Kinetic (#8), Winston Blue (#15), Hadouken (#3), Commodus (#2), Roconono (#11), Zakiyya (#14)

Report Created: Wed 17 January 2024 18:20 GMT+ (Note: Timing is based on position data)

[] Ranking at each section and finish .:-..- No data available at this section

NA

No data available at this s





Race 7: LADBROKES HUB BENCHMARK 65 Handicap - 1350m



17 January 2024 - 17:11

Track Rating: Soft 7, Weather: Overcast, Rail Position: +7.5 Entire

 Section
 200m
 Last 600m

 Field Times
 0:11.96 (0:11.96)
 0:35.20

Rank	TAB	Horse/Jockey	Barrier	Top Speed [km/h]	Fastest Section		Margin		Distance Travelled [m]
1	4	GRANITE PRINCE	3	65.9	0:11.14	0:11.96 [1]	1:20.79	0:35	.06
		Ryan Maloney		1200m	1200m	(0:11.96)			
2	10	O'MISS BEHAVING	7	64.7	0:11.25	0:12.01 [7]	4.16L	0:34	.96 -2
		James Orman		400m	400m	(0:12.01)			
3	9	WHISTLING SPIRIT	2	64.6	0:11.23	0:12.40 [3]	4.33L	0:35	.52 -2
		Michael Cahill		1200m	Overall	(0:12.40)			
4	7	DESTINY'S REPUBLIC	12	65.2	0:11.02	0:12.59 [2]	4.54L	0:35	.98 -5
		Jake Molloy		1200m	Overall	(0:12.59)			
5	6	TARPS	9	65.9	0:11.20	0:12.51 [4]	5.24L	0:35	.69 +0
		Yvette Lewis		1200m	1200m	(0:12.51)			
6	12	REEANON	4	64.8	0:11.34	0:12.48 [5]	6.16L	0:35	.56 +0
		Martin Harley		1200m	1200m	(0:12.48)			
7	1	BANDIT	14	64.9	0:11.35	0:12.37 [8]	6.69L	0:35	.45 +3
		Tahlia Fenlon		400m	400m	(0:12.37)			
8	13	DEEP CLEAN	5	64.8	0:11.28	0:12.65 [6]	7.74L	0:35	.88 +1
		Ben Thompson		1200m	1200m	(0:12.65)			

Scratched: Nickelback (#5), Kinetic (#8), Winston Blue (#15), Hadouken (#3), Commodus (#2), Roconono (#11), Zakiyya (#14)

Report Created: Wed 17 January 2024 18:20 GMT+ (Note: Timing is based on position data)

[] Ranking at each section and finish .:-..- No data available at this section

NA

No data available at this section No data available





Race 8: GALLOPERS SPORTS CLUB BENCHMARK 65 Handicap - 2050m



17 January 2024 - 17:46

Track Rating: Soft 7, Weather: Overcast, Rail Position: +7.5 Entire

Section Field Times						Overall 2:07.90 (0:16.73)	1800m 1:51.17 (0:11.55)	1600m 1:39.62 (0:12.14)	1400m 1:27.48 (0:12.43)	1200m 1:15.05 (0:12.37)	1000m 1:02.68 (0:12.78)	800m 0:49.90 (0:12.89)	Last 600m 0:37.01	
Rank	TAE	B Horse/Jockey	Barrier	Top Speed [km/h]	Fastest Section									Distance Travelled [m]
1	13	ARTFUL GIRL	18	64.9	0:11.74	2:07.90 [1]	1:50.19 [10]	1:38.45 [10]	1:26.35 [10]	1:13.88 [10]	1:01.70 [10]	0:48.90 [11]	0:36.22	
		Martin Harley		Overall	1800m	(0:17.71)	(0:11.74)	(0:12.10)	(0:12.47)	(0:12.18)	(0:12.80)	(0:12.68)		
2	3	DEMARCAY	1	65.2	0:11.61	2:08.23 [2]	1:51.20 [6]	1:39.59 [5]	1:27.46 [5]	1:15.22 [4]	1:02.85 [3]	0:50.05 [3]	0:37.12	-1
		James Orman		Overall	1800m	(0:17.03)	(0:11.61)	(0:12.13)	(0:12.24)	(0:12.37)	(0:12.80)	(0:12.93)		
3	1	UNCOMMON VALOUR	13	64.2	0:11.74	2:08.67 [3]	1:50.65 [12]	1:38.91 [11]	1:26.86 [11]	1:14.46 [12]	1:02.25 [11]	0:49.80 [10]	0:36.92	+7
		Tahlia Fenlon		Overall	1800m	(0:18.02)	(0:11.74)	(0:12.05)	(0:12.40)	(0:12.21)	(0:12.45)	(0:12.88)		
4	6	KNEZE	2	64.6	0:11.78	2:09.09 [4]	1:51.97 [7]	1:40.19 [7]	1:28.04 [8]	1:15.58 [8]	1:03.28 [8]	0:50.49 [8]	0:37.59	+1
		Paul Hamblin		Overall	1800m	(0:17.12)	(0:11.78)	(0:12.15)	(0:12.46)	(0:12.30)	(0:12.79)	(0:12.90)		
5	16	JERONIMOS	10	63.0	0:11.96	2:09.52 [5]	1:51.70 [11]	1:39.74 [12]	1:27.50 [12]	1:15.48 [11]	1:03.07 [12]	0:50.40 [12]	0:37.51	-3
		Michael Rodd		Overall	1800m	(0:17.82)	(0:11.96)	(0:12.24)	(0:12.02)	(0:12.41)	(0:12.67)	(0:12.89)		
6	18	KINGSTAR BULLET	5	64.9	0:11.71	2:09.65 [6]	1:52.42 [9]	1:40.71 [8]	1:28.60 [7]	1:16.27 [7]	1:03.96 [7]	0:51.16 [6]	0:38.34	+7
		Sean Cormack		Overall	1800m	(0:17.23)	(0:11.71)	(0:12.11)	(0:12.33)	(0:12.31)	(0:12.80)	(0:12.82)		
7	15	NIPPA'S NIGHTCAP	9	64.3	0:11.83	2:09.77 [7]	1:52.55 [8]	1:40.72 [9]	1:28.47 [9]	1:16.05 [9]	1:03.82 [9]	0:50.99 [9]	0:38.02	+9
		Jake Bayliss		Overall	1800m	(0:17.22)	(0:11.83)	(0:12.25)	(0:12.42)	(0:12.23)	(0:12.83)	(0:12.97)		
8	14	STAR SEEKER	3	66.0	0:11.55	2:10.02 [8]	1:53.29 [1]	1:41.74 [1]	1:29.60 [1]	1:17.17 [1]	1:04.80 [1]	0:52.02 [1]	0:39.13	+2
		Rikki Jamieson		Overall	1800m	(0:16.73)	(0:11.55)	(0:12.14)	(0:12.43)	(0:12.37)	(0:12.78)	(0:12.89)		
9	7	VAN GOGH	8	66.5	0:11.62	2:10.64 [9]	1:53.70 [4]	1:42.08 [4]	1:30.07 [3]	1:17.67 [3]	1:05.36 [2]	0:52.55 [2]	0:39.52	+8
		Melea Castle		Overall	1800m	(0:16.94)	(0:11.62)	(0:12.01)	(0:12.40)	(0:12.31)	(0:12.81)	(0:13.03)		
10	12	SHEZADANDI	6	65.7	0:11.73	2:10.71 [10]	1:53.76 [5]	1:42.03 [6]	1:29.93 [6]	1:17.49 [6]	1:05.18 [5]	0:52.46 [4]	0:39.51	+4
		Andrew Mallyon		Overall	1800m	(0:16.95)	(0:11.73)	(0:12.10)	(0:12.44)	(0:12.31)	(0:12.72)	(0:12.95)		

Scratched: Yangari (#2), Royal Rift (#4), Twice On Sunday (#8), Amalgamation (#9), Delorme (#19), Irish Exchange (#17), Harold The Great (#5)

Report Created: Wed 17 January 2024 18:20 GMT+ (Note: Timing is based on position data)

[] Ranking at each section and finish .:-..- No data available at this section

NA No data available





Race 8: GALLOPERS SPORTS CLUB BENCHMARK 65 Handicap - 2050m

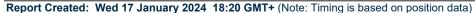


17 January 2024 - 17:46

Track Rating: Soft 7, Weather: Overcast, Rail Position: +7.5 Entire

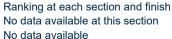
Section Field Times						Overall 2:07.90 (0:16.73)	1800m 1:51.17 (0:11.55)	1600m 1:39.62 (0:12.14)	1400m 1:27.48 (0:12.43)	1200m 1:15.05 (0:12.37)	1000m 1:02.68 (0:12.78)	800m 0:49.90 (0:12.89)	Last 600m 0:37.01	
Rank	TAE	B Horse/Jockey	Barrier	Top Speed [km/h]	Fastest Section									Distance Travelled [m]
11	11	GOOGAZ	19	65.9	0:11.70	2:12.57 [11]	1:55.73 [3]	1:44.03 [2]	1:31.93 [4]	1:19.43 [5]	1:07.03 [6]	0:54.07 [7]	0:40.98	+15
		Angela Jones		Overall	1800m	(0:16.84)	(0:11.70)	(0:12.10)	(0:12.50)	(0:12.40)	(0:12.96)	(0:13.09)		
12	10	FOXY FRAULIEN	11	66.8	0:11.72	2:16.94 [12]	2:00.11 [2]	1:48.39 [3]	1:36.40 [2]	1:23.99 [2]	1:11.55 [4]	0:58.67 [5]	0:45.36	+11
		Casey Waddell		Overall	1800m	(0:16.83)	(0:11.72)	(0:11.99)	(0:12.41)	(0:12.44)	(0:12.88)	(0:13.31)		

Scratched: Yangari (#2), Royal Rift (#4), Twice On Sunday (#8), Amalgamation (#9), Delorme (#19), Irish Exchange (#17), Harold The Great (#5)





NA







Race 8: GALLOPERS SPORTS CLUB BENCHMARK 65 Handicap - 2050m



17 January 2024 - 17:46

Track Rating: Soft 7, Weather: Overcast, Rail Position: +7.5 Entire

Section Field		5				600m 0:37.01 (0:12.63)	400m 0:24.38 (0:12.14)	200m 0:12.24 (0:12.24)		ast 600m 0:37.01	
Rank	TAB	B Horse/Jockey	Barrier	Top Speed [km/h]	Fastest Section				Margin		Distance Travelled [m]
1	13	ARTFUL GIRL	18	64.9	0:11.74	0:36.22 [9]	0:24.18 [3]	0:12.21 [2]	2:07.90	0:36.22	
		Martin Harley		Overall	1800m	(0:12.04)	(0:11.97)	(0:12.21)			
2	3	DEMARCAY	1	65.2	0:11.61	0:37.12 [2]	0:24.69 [2]	0:12.57 [1]	1.93L	0:37.12	-1
		James Orman		Overall	1800m	(0:12.43)	(0:12.12)	(0:12.57)			
3	1	UNCOMMON VALOUR	13	64.2	0:11.74	0:36.92 [10]	0:24.28 [8]	0:12.42 [4]	4.51L	0:36.92	+7
		Tahlia Fenlon		Overall	1800m	(0:12.64)	(0:11.86)	(0:12.42)			
4	6	KNEZE	2	64.6	0:11.78	0:37.59 [6]	0:24.84 [7]	0:12.74 [5]	6.97L	0:37.59	+1
		Paul Hamblin		Overall	1800m	(0:12.75)	(0:12.10)	(0:12.74)			
5	16	JERONIMOS	10	63.0	0:11.96	0:37.51 [12]	0:25.04 [10]	0:12.96 [7]	9.54L	0:37.51	-3
		Michael Rodd		Overall	1800m	(0:12.47)	(0:12.08)	(0:12.96)			
6	18	KINGSTAR BULLET	5	64.9	0:11.71	0:38.34 [5]	0:25.58 [6]	0:13.24 [6]	10.31L	0:38.34	+7
		Sean Cormack		Overall	1800m	(0:12.76)	(0:12.34)	(0:13.24)			
7	15	NIPPA'S NIGHTCAP	9	64.3	0:11.83	0:38.02 [11]	0:25.25 [11]	0:13.06 [9]	11.01L	0:38.02	+9
		Jake Bayliss		Overall	1800m	(0:12.77)	(0:12.19)	(0:13.06)			
8	14	STAR SEEKER	3	66.0	0:11.55	0:39.13 [1]	0:26.50 [1]	0:13.78 [3]	12.46L	0:39.13	+2
		Rikki Jamieson		Overall	1800m	(0:12.63)	(0:12.72)	(0:13.78)			
9	7	VAN GOGH	8	66.5	0:11.62	0:39.52 [3]	0:26.81 [4]	0:13.91 [10]	16.12L	0:39.52	+8
		Melea Castle		Overall	1800m	(0:12.71)	(0:12.90)	(0:13.91)			
10	12	SHEZADANDI	6	65.7	0:11.73	0:39.51 [4]	0:26.83 [5]	0:14.01 [8]	16.55L	0:39.51	+4
		Andrew Mallyon		Overall	1800m	(0:12.68)	(0:12.82)	(0:14.01)			

Scratched: Yangari (#2), Royal Rift (#4), Twice On Sunday (#8), Amalgamation (#9), Delorme (#19), Irish Exchange (#17), Harold The Great (#5)

Report Created: Wed 17 January 2024 18:20 GMT+ (Note: Timing is based on position data)

Ranking at each section and finish
No data available at this section

NA No data available





Race 8: GALLOPERS SPORTS CLUB BENCHMARK 65 Handicap - 2050m



17 January 2024 - 17:46

Track Rating: Soft 7, Weather: Overcast, Rail Position: +7.5 Entire

Section Field		s				600m 0:37.01 (0:12.63)	400m 0:24.38 (0:12.14)	200m 0:12.24 (0:12.24)		Last 600m 0:37.01	
Rank	TAE	3 Horse/Jockey	Barrier	Top Speed [km/h]	Fastest Section				Margin		Distance Travelled [m]
11	11	GOOGAZ	19	65.9	0:11.70	0:40.98 [8]	0:28.10 [9]	0:15.11 [11]	27.47L	0:40.98	+15
		Angela Jones		Overall	1800m	(0:12.88)	(0:12.99)	(0:15.11)			
12	10	FOXY FRAULIEN	11	66.8	0:11.72	0:45.36 [7]	0:31.56 [12]	0:16.92 [12]	53.17L	0:45.36	+11
		Casey Waddell		Overall	1800m	(0:13.80)	(0:14.64)	(0:16.92)			

Scratched: Yangari (#2), Royal Rift (#4), Twice On Sunday (#8), Amalgamation (#9), Delorme (#19), Irish Exchange (#17), Harold The Great (#5)

Report Created: Wed 17 January 2024 18:20 GMT+ (Note: Timing is based on position data)

[] -:--.--NA Ranking at each section and finish No data available at this section No data available

