

# Race 1: GIRLS DAY OUT ON SALE NOW QTIS Three-Year-Old **BENCHMARK 68 Handicap - 1200m**

01 February 2024 - 12:55



Track Rating: Soft 7, Weather: Fine, Rail Position: +11m Entire

Section Field		5				Overall 1:11.02 (0:13.00)	1000m 0:58.02 (0:10.73)	800m 0:47.29 (0:11.19)	600m 0:36.10 (0:11.58)	400m 0:24.52 (0:11.64)	200m 0:12.88 (0:12.88)		Last 600m 0:36.10	
Rank	TAB	B Horse/Jockey	Barrier	Top Speed [km/h]	Fastest Section							Margin		Distance Travelled [m]
1	6	MISS SHA BLUE	7	67.5	0:10.98	1:11.02 [1]	0:57.81 [5]	0:46.83 [5]	0:35.77 [5]	0:24.24 [4]	0:12.61 [3]	1:11.02	0:35.77	
		Mark Du Plessis		Overall	1000m	(0:13.21)	(0:10.98)	(0:11.06)	(0:11.53)	(0:11.63)	(0:12.61)			
2	1	FEMME FATALE	8	68.7	0:10.74	1:11.04 [2]	0:58.04 [1]	0:47.30 [2]	0:36.12 [1]	0:24.54 [1]	0:12.90 [1]	0.12L	0:36.12	+0
		Cejay Graham		Overall	1000m	(0:13.00)	(0:10.74)	(0:11.18)	(0:11.58)	(0:11.64)	(0:12.90)			
3	7	REVITUP CHARLIE	2	68.8	0:10.94	1:11.09 [3]	0:57.57 [6]	0:46.63 [6]	0:35.52 [6]	0:24.07 [6]	0:12.54 [4]	0.41L	0:35.52	-3
		Karl Zechner		1000m	1000m	(0:13.52)	(0:10.94)	(0:11.11)	(0:11.45)	(0:11.53)	(0:12.54)			
4	5	BUTT HEADS	1	70.4	0:10.66	1:11.73 [4]	0:58.53 [4]	0:47.87 [3]	0:36.74 [3]	0:25.15 [3]	0:13.33 [2]	4.14L	0:36.74	-2
		Ben Thompson		1000m	1000m	(0:13.20)	(0:10.66)	(0:11.13)	(0:11.59)	(0:11.82)	(0:13.33)			
5	2	MASTERPLAN	3	69.5	0:10.81	1:12.24 [5]	0:59.12 [3]	0:48.31 [4]	0:37.06 [4]	0:25.39 [5]	0:13.49 [6]	7.15L	0:37.06	+2
		Michael Cahill		1000m	1000m	(0:13.12)	(0:10.81)	(0:11.25)	(0:11.67)	(0:11.90)	(0:13.49)			
6	3	RISKY INVESTMENT	6	68.4	0:10.73	1:12.64 [6]	0:58.85 [7]	0:48.12 [7]	0:37.06 [7]	0:25.36 [7]	0:13.44 [7]	9.49L	0:37.06	+3
		Samantha Collett		Overall	1000m	(0:13.79)	(0:10.73)	(0:11.06)	(0:11.70)	(0:11.92)	(0:13.44)			
7	4	SER JOH	4	70.5	0:10.62	1:12.83 [7]	0:59.72 [2]	0:49.10 [1]	0:37.86 [2]	0:26.31 [2]	0:14.27 [5]	10.61L	0:37.86	+0
		Martin Harley		1000m	1000m	(0:13.11)	(0:10.62)	(0:11.24)	(0:11.55)	(0:12.04)	(0:14.27)			

Scratched: Native Beauty (#8)

Report Created: Thu 1 February 2024 17:18 GMT+ (Note: Timing is based on position data)

[] NA

Ranking at each section and finish No data available at this section

No data available

DNF DNT

SCN Saddle cloth number Did not finish Did not track





### Race 2: STRADBROKE SEASON ON SALE NOW Maiden Plate - 1050m



01 February 2024 - 13:29

Track Rating: Soft 7, Weather: Fine, Rail Position: +11m Entire

Section Field		3				Overall 1:01.35 (0:05.17)	1000m 0:56.18 (0:11.20)	800m 0:44.98 (0:11.10)	600m 0:33.88 (0:11.40)	400m 0:22.48 (0:10.82)	200m 0:11.66 (0:11.66)		Last 600m 0:33.88	
Rank	TAB	Horse/Jockey	Barrier	Top Speed [km/h]	Fastest Section							Margin		Distance Travelled [m]
1	13	ANTONITO	3	67.6	0:05.17	1:01.35 [1]	0:56.18 [1]	0:44.98 [1]	0:33.88 [1]	0:22.48 [1]	0:11.66 [1]	1:01.35	0:33.88	
		Ben Thompson		400m	Overall	(0:05.17)	(0:11.20)	(0:11.10)	(0:11.40)	(0:10.82)	(0:11.66)			
2	15	CAXTON LASS	10	67.6	0:05.54	1:01.49 [2]	0:55.95 [8]	0:44.49 [7]	0:33.41 [6]	0:22.05 [6]	0:11.27 [5]	0.8L	0:33.41	+1
		Martin Harley		200m	Overall	(0:05.54)	(0:11.46)	(0:11.08)	(0:11.36)	(0:10.78)	(0:11.27)			
3	6	ARISPHERE	5	68.2	0:05.67	1:01.69 [3]	0:56.02 [9]	0:44.69 [8]	0:33.52 [7]	0:22.20 [7]	0:11.19 [6]	2L	0:33.52	+2
		Robbie Dolan		200m	Overall	(0:05.67)	(0:11.33)	(0:11.17)	(0:11.32)	(0:11.01)	(0:11.19)			
4	7	SO IT BEGINS	2	66.7	0:05.19	1:01.98 [4]	0:56.79 [2]	0:45.39 [3]	0:34.22 [3]	0:22.88 [3]	0:11.89 [3]	3.69L	0:34.22	+1
		Karl Zechner		400m	Overall	(0:05.19)	(0:11.40)	(0:11.17)	(0:11.34)	(0:10.99)	(0:11.89)			
5	2	LA PETITE MAISON	8	67.0	0:05.23	1:02.03 [5]	0:56.80 [5]	0:45.62 [2]	0:34.48 [2]	0:23.01 [2]	0:12.03 [2]	3.98L	0:34.48	+5
		James Orman		1000m	Overall	(0:05.23)	(0:11.18)	(0:11.14)	(0:11.47)	(0:10.98)	(0:12.03)			
6	3	PINKUS	4	67.2	0:05.21	1:02.12 [6]	0:56.91 [3]	0:45.50 [4]	0:34.23 [4]	0:22.87 [4]	0:11.94 [4]	4.53L	0:34.23	+4
		Kyle Wilson-Taylor		400m	Overall	(0:05.21)	(0:11.41)	(0:11.27)	(0:11.36)	(0:10.93)	(0:11.94)			
7	16	INTRECCIATO	12	65.3	0:05.23	1:02.34 [7]	0:57.11 [4]	0:45.58 [5]	0:34.16 [8]	0:22.90 [5]	0:11.71 [8]	5.83L	0:34.16	+3
		Melea Castle		1000m	Overall	(0:05.23)	(0:11.53)	(0:11.42)	(0:11.26)	(0:11.19)	(0:11.71)			
8	9	READY AND LUCKY	6	66.7	0:05.43	1:02.37 [8]	0:56.94 [7]	0:45.29 [9]	0:34.03 [9]	0:22.69 [9]	0:11.77 [7]	5.98L	0:34.03	+3
		Cejay Graham		400m	Overall	(0:05.43)	(0:11.65)	(0:11.26)	(0:11.34)	(0:10.92)	(0:11.77)			
9	11	STARSPANGLE PLANET	14	66.6	0:05.36	1:04.77 [9]	0:59.41 [6]	0:47.81 [6]	0:36.73 [5]	0:25.19 [8]	0:13.26 [9]	20.1L	0:36.73	+7
		Noriyuki Masuda		1000m	Overall	(0:05.36)	(0:11.60)	(0:11.08)	(0:11.54)	(0:11.93)	(0:13.26)			

Scratched: Win And Tonic (#5), Energized (#1), Towers Hill (#4), Time To Launch (#8), Termagant (#10), Viganotto (#12), Apatat (#14)

Report Created: Thu 1 February 2024 17:18 GMT+ (Note: Timing is based on position data)

[] Ranking at each section and finish .:-..- No data available at this section

NA No data available

SCN Saddle cloth number
DNF Did not finish
DNT Did not track





## Race 3: SKY RACING BENCHMARK 68 Handicap - 1660m

01 February 2024 - 14:03



Track Rating: Soft 7, Weather: Fine, Rail Position: +11m Entire

Section Field		s				Overall 1:40.92 (0:18.00)	1400m 1:22.92 (0:11.91)	1200m 1:11.01 (0:11.81)	1000m 0:59.20 (0:11.64)	800m 0:47.56 (0:12.12)	600m 0:35.44 (0:12.04)	400m 0:23.40 (0:11.56)	Last 600m 0:35.44	
Rank	TAE	B Horse/Jockey	Barrier	Top Speed [km/h]	Fastest Section									Distance Travelled [m]
1	8	WHISKY DREAM	1	65.6	0:11.14	1:40.92 [1]	1:22.92 [1]	1:10.75 [4]	0:58.75 [4]	0:46.72 [4]	0:34.58 [4]	0:22.98 [4]	0:34.58	
		Cejay Graham		400m	400m	(0:18.00)	(0:12.17)	(0:12.00)	(0:12.03)	(0:12.14)	(0:11.60)	(0:11.14)		
2	5	A BIG CHANCE	6	66.4	0:11.14	1:41.39 [2]	1:22.83 [7]	1:10.81 [7]	0:58.76 [7]	0:46.72 [8]	0:34.62 [9]	0:22.91 [9]	0:34.62	-2
		Robbie Dolan		400m	400m	(0:18.56)	(0:12.02)	(0:12.05)	(0:12.04)	(0:12.10)	(0:11.71)	(0:11.14)		
3	3	LE HEROS	2	66.0	0:11.50	1:41.67 [3]	1:23.26 [6]	1:11.76 [1]	0:59.94 [2]	0:48.31 [1]	0:36.19 [1]	0:24.15 [1]	0:36.19	+8
		Casey Waddell		1000m	1400m	(0:18.41)	(0:11.50)	(0:11.82)	(0:11.63)	(0:12.12)	(0:12.04)	(0:11.57)		
4	6	IRISH SALLY	9	65.0	0:11.20	1:41.73 [4]	1:22.89 [9]	1:10.97 [8]	0:58.98 [8]	0:47.11 [7]	0:34.98 [7]	0:23.36 [7]	0:34.98	-2
		Karl Zechner		400m	400m	(0:18.84)	(0:11.92)	(0:11.99)	(0:11.87)	(0:12.13)	(0:11.62)	(0:11.20)		
5	9	ТОВА	4	65.1	0:11.35	1:41.90 [5]	1:23.81 [3]	1:11.61 [5]	0:59.70 [5]	0:47.60 [5]	0:35.55 [5]	0:23.87 [5]	0:35.55	+2
		Kyle Wilson-Taylor		400m	400m	(0:18.09)	(0:12.20)	(0:11.91)	(0:12.10)	(0:12.05)	(0:11.68)	(0:11.35)		
6	1	PATMOS ISLAND	5	63.8	0:11.52	1:41.91 [6]	1:23.80 [4]	1:11.88 [2]	1:00.02 [3]	0:47.93 [3]	0:35.86 [3]	0:24.01 [3]	0:35.86	+0
		Marnu Potgieter		400m	400m	(0:18.11)	(0:11.92)	(0:11.86)	(0:12.09)	(0:12.07)	(0:11.85)	(0:11.52)		
7	4	MOKTAFFY	3	63.6	0:11.55	1:42.03 [7]	1:23.68 [5]	1:11.48 [6]	0:59.51 [6]	0:47.55 [6]	0:35.45 [6]	0:23.86 [6]	0:35.45	-3
		James Orman		400m	400m	(0:18.35)	(0:12.20)	(0:11.97)	(0:11.96)	(0:12.10)	(0:11.59)	(0:11.55)		
8	7	PRICKLY POPPY	8	65.3	0:11.38	1:42.05 [8]	1:23.29 [8]	1:11.23 [9]	0:59.26 [9]	0:47.36 [9]	0:35.28 [8]	0:23.59 [8]	0:35.28	+4
		Martin Harley		400m	400m	(0:18.76)	(0:12.06)	(0:11.97)	(0:11.90)	(0:12.08)	(0:11.69)	(0:11.38)		
9	2	THE CATCH	7	64.3	0:11.67	1:43.13 [9]	1:25.05 [2]	1:13.08 [3]	1:01.41 [1]	0:49.48 [2]	0:37.40 [2]	0:25.46 [2]	0:37.40	+1
		Justin Huxtable		1200m	1200m	(0:18.08)	(0:11.97)	(0:11.67)	(0:11.93)	(0:12.08)	(0:11.94)	(0:11.84)		

Report Created: Thu 1 February 2024 17:18 GMT+ (Note: Timing is based on position data)

[] Ra

NA

Ranking at each section and finish No data available at this section

No data available

SCN Saddle cloth number

DNF Did not finish

DNF Did not finish
DNT Did not track





### Race 3: SKY RACING BENCHMARK 68 Handicap - 1660m



01 February 2024 - 14:03

Track Rating: Soft 7, Weather: Fine, Rail Position: +11m Entire

Section 200m Last 600m **Field Times** 0:11.84 0:35.44 (0:11.84)

						,			
Rank	TAB	Horse/Jockey	Barrier	Top Speed [km/h]	Fastest Section		Margin		Distance Travelled [m]
1	8	WHISKY DREAM	1	65.6	0:11.14	0:11.84 [1]	1:40.92	0:34.58	
		Cejay Graham		400m	400m	(0:11.84)			
2	5	A BIG CHANCE	6	66.4	0:11.14	0:11.77 [7]	2.8L	0:34.62	-2
		Robbie Dolan		400m	400m	(0:11.77)			
3	3	LE HEROS	2	66.0	0:11.50	0:12.58 [2]	4.4L	0:36.19	+8
		Casey Waddell		1000m	1400m	(0:12.58)			
4	6	IRISH SALLY	9	65.0	0:11.20	0:12.16 [6]	4.8L	0:34.98	-2
		Karl Zechner		400m	400m	(0:12.16)			
5	9	ТОВА	4	65.1	0:11.35	0:12.52 [3]	5.76L	0:35.55	+2
		Kyle Wilson-Taylor		400m	400m	(0:12.52)			
6	1	PATMOS ISLAND	5	63.8	0:11.52	0:12.49 [4]	5.83L	0:35.86	+0
		Marnu Potgieter		400m	400m	(0:12.49)			
7	4	MOKTAFFY	3	63.6	0:11.55	0:12.31 [8]	6.54L	0:35.45	-3
		James Orman		400m	400m	(0:12.31)			
8	7	PRICKLY POPPY	8	65.3	0:11.38	0:12.21 [9]	6.68L	0:35.28	+4
		Martin Harley		400m	400m	(0:12.21)			
9	2	THE CATCH	7	64.3	0:11.67	0:13.62 [5]	12.99L	0:37.40	+1
		Justin Huxtable		1200m	1200m	(0:13.62)			

Report Created: Thu 1 February 2024 17:18 GMT+ (Note: Timing is based on position data)

[] Ranking at each section and finish No data available at this section

NA

No data available

SCN Saddle cloth number DNF Did not finish DNT Did not track





Race 4: CASCADE Class 4 Handicap - 1200m

01 February 2024 - 14:45



Track Rating: Soft 7, Weather: Fine, Rail Position: +11m Entire

Section Field		5				Overall 1:10.93 (0:13.46)	1000m 0:57.47 (0:10.84)	800m 0:46.63 (0:11.53)	600m 0:35.10 (0:11.60)	400m 0:23.50 (0:11.41)	200m 0:12.09 (0:12.09)		Last 600m 0:35.10	
Rank	TAB	B Horse/Jockey	Barrier	Top Speed [km/h]	Fastest Section							Margin		Distance Travelled [m]
1	4	MAJORELLE	1	67.6	0:10.87	1:10.93 [1]	0:57.37 [2]	0:46.50 [2]	0:34.98 [2]	0:23.50 [1]	0:12.09 [1]	1:10.93	0:34.98	
		Robbie Dolan		Overall	1000m	(0:13.56)	(0:10.87)	(0:11.52)	(0:11.48)	(0:11.41)	(0:12.09)			
2	2	PRIME ASSET	2	67.7	0:10.97	1:11.09 [2]	0:57.52 [3]	0:46.55 [3]	0:35.05 [3]	0:23.52 [3]	0:12.04 [2]	0.96L	0:35.05	+3
		Ben Thompson		1000m	1000m	(0:13.57)	(0:10.97)	(0:11.50)	(0:11.53)	(0:11.48)	(0:12.04)			
3	7	MENARI MAGIC	7	67.6	0:11.26	1:11.36 [3]	0:57.74 [5]	0:46.48 [5]	0:35.05 [5]	0:23.61 [5]	0:12.16 [4]	2.54L	0:35.05	+5
		Georgina Cartwright		Overall	1000m	(0:13.62)	(0:11.26)	(0:11.43)	(0:11.44)	(0:11.45)	(0:12.16)			
4	1	PLUNDERING	8	69.5	0:10.84	1:11.87 [4]	0:58.41 [1]	0:47.57 [1]	0:36.04 [1]	0:24.41 [2]	0:12.79 [3]	5.51L	0:36.04	+5
		Cejay Graham		Overall	1000m	(0:13.46)	(0:10.84)	(0:11.53)	(0:11.63)	(0:11.62)	(0:12.79)			
4	9	UNCLE BUD	3	66.6	0:11.03	1:11.87 [4]	0:58.25 [4]	0:47.22 [4]	0:35.81 [4]	0:24.25 [4]	0:12.65 [5]	5.51L	0:35.81	+3
		Mark Du Plessis		1000m	1000m	(0:13.62)	(0:11.03)	(0:11.41)	(0:11.56)	(0:11.60)	(0:12.65)			

Scratched: Sabalenka (#5), Lady Falvelon (#6), Gaius (#3), Fairway Choice (#8)





NA

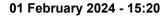
Ranking at each section and finish No data available at this section No data available

SCN Saddle cloth number DNF Did not finish DNT Did not track





#### Race 5: SOUTHS SPORTS CLUB Maiden Plate - 1350m





Track Rating: Soft 7, Weather: Fine, Rail Position: +11m Entire

Section Field		<b>S</b>				Overall 1:21.11 (0:11.09)	1200m 1:10.02 (0:10.94)	1000m 0:59.08 (0:12.00)	800m 0:47.08 (0:12.20)	600m 0:34.88 (0:11.80)	400m 0:23.08 (0:11.36)	Last 600m 0:34.88	
Rank	TAB	B Horse/Jockey	Barrier	Top Speed [km/h]	Fastest Section								Distance Travelled [m]
1	5	JUNGLE PRINCE	7	65.9	0:11.07	1:21.11 [1]	1:09.73 [4]	0:58.66 [4]	0:46.71 [3]	0:34.54 [4]	0:22.79 [2]	0:34.54	
		James Orman		1200m	1200m	(0:11.38)	(0:11.07)	(0:11.95)	(0:12.17)	(0:11.75)	(0:11.07)		
2	8	BLISS MISS	4	64.7	0:11.26	1:21.71 [2]	1:10.24 [5]	0:58.98 [6]	0:47.13 [6]	0:34.95 [6]	0:23.16 [5]	0:34.95	+1
		Samantha Collett		1200m	1200m	(0:11.47)	(0:11.26)	(0:11.85)	(0:12.18)	(0:11.79)	(0:11.27)		
3	2	ELROY	1	66.6	0:11.08	1:21.80 [3]	1:10.25 [6]	0:58.75 [9]	0:46.89 [8]	0:34.69 [8]	0:22.99 [8]	0:34.69	-1
		Taylor Marshall		400m	400m	(0:11.55)	(0:11.50)	(0:11.86)	(0:12.20)	(0:11.70)	(0:11.08)		
4	1	DISCOVER	13	66.2	0:11.08	1:21.82 [4]	1:10.01 [9]	0:58.78 [8]	0:46.89 [9]	0:34.64 [9]	0:22.91 [9]	0:34.64	+4
		Mark Du Plessis		400m	400m	(0:11.81)	(0:11.23)	(0:11.89)	(0:12.25)	(0:11.73)	(0:11.08)		
5	12	MOSZUR	10	67.1	0:11.08	1:21.85 [5]	1:10.26 [8]	0:59.18 [5]	0:47.36 [5]	0:35.27 [5]	0:23.32 [4]	0:35.27	+2
		Ben Thompson		1200m	1200m	(0:11.59)	(0:11.08)	(0:11.82)	(0:12.09)	(0:11.95)	(0:11.32)		
6	15	SHEKINAH	14	66.4	0:11.06	1:21.85 [6]	1:09.94 [10]	0:58.51 [10]	0:46.65 [10]	0:34.57 [10]	0:22.91 [10]	0:34.57	+4
		Martin Harley		400m	400m	(0:11.91)	(0:11.43)	(0:11.86)	(0:12.08)	(0:11.66)	(0:11.06)		
7	9	CAESAR CAKE	9	64.9	0:11.24	1:22.50 [7]	1:10.92 [7]	0:59.68 [7]	0:47.86 [7]	0:35.57 [7]	0:23.69 [7]	0:35.57	+5
		Robbie Dolan		1200m	1200m	(0:11.58)	(0:11.24)	(0:11.82)	(0:12.29)	(0:11.88)	(0:11.54)		
8	11	PEONY SURPRISE	2	66.8	0:10.93	1:22.52 [8]	1:11.42 [2]	1:00.49 [1]	0:48.49 [1]	0:36.29 [1]	0:24.49 [1]	0:36.29	+0
		Jim Byrne		1200m	1200m	(0:11.10)	(0:10.93)	(0:12.00)	(0:12.20)	(0:11.80)	(0:11.63)		
9	14	SUMMER READY	3	65.7	0:11.09	1:23.29 [9]	1:12.20 [1]	1:01.02 [2]	0:49.02 [2]	0:36.88 [2]	0:24.79 [3]	0:36.88	+3
		Michael Cahill		1200m	Overall	(0:11.09)	(0:11.18)	(0:12.00)	(0:12.14)	(0:12.09)	(0:11.89)		
10	7	ON THE TIGHTROPE	8	66.6	0:11.06	1:26.70 [10]	1:15.40 [3]	1:04.34 [3]	0:52.29 [4]	0:40.13 [3]	0:27.99 [6]	0:40.13	+6
		Kyle Wilson-Taylor		1200m	1200m	(0:11.30)	(0:11.06)	(0:12.05)	(0:12.16)	(0:12.14)	(0:12.23)		

Scratched: Chayse'n' The King (#10), Ride For Luck (#13), Autumn Song (#3), Kenshin Maru (#6), Crusader Razor (#4)

Report Created: Thu 1 February 2024 17:18 GMT+ (Note: Timing is based on position data)

[] Ranking at each section and finish .:-..- No data available at this section

NA No data available

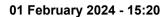
SCN Saddle cloth number
DNF Did not finish

**DNT** Did not track





#### Race 5: SOUTHS SPORTS CLUB Maiden Plate - 1350m





Track Rating: Soft 7, Weather: Fine, Rail Position: +11m Entire

 
 Section
 200m
 Last 600m

 Field Times
 0:11.72 (0:11.72)
 0:34.88

						,			
Rank	TAB	Horse/Jockey	Barrier	Top Speed [km/h]	Fastest Section		Margin		Distance Travelled [m]
1	5	JUNGLE PRINCE	7	65.9	0:11.07	0:11.72 [1]	1:21.11	0:34.54	
		James Orman		1200m	1200m	(0:11.72)			
2	8	BLISS MISS	4	64.7	0:11.26	0:11.89 [3]	3.56L	0:34.95	+1
		Samantha Collett		1200m	1200m	(0:11.89)			
3	2	ELROY	1	66.6	0:11.08	0:11.91 [5]	4.05L	0:34.69	-1
		Taylor Marshall		400m	400m	(0:11.91)			
4	1	DISCOVER	13	66.2	0:11.08	0:11.83 [6]	4.17L	0:34.64	+4
		Mark Du Plessis		400m	400m	(0:11.83)			
5	12	MOSZUR	10	67.1	0:11.08	0:12.00 [4]	4.33L	0:35.27	+2
		Ben Thompson		1200m	1200m	(0:12.00)			
6	15	SHEKINAH	14	66.4	0:11.06	0:11.85 [7]	4.35L	0:34.57	+4
		Martin Harley		400m	400m	(0:11.85)			
7	9	CAESAR CAKE	9	64.9	0:11.24	0:12.15 [8]	8.19L	0:35.57	+5
		Robbie Dolan		1200m	1200m	(0:12.15)			
8	11	PEONY SURPRISE	2	66.8	0:10.93	0:12.86 [2]	8.29L	0:36.29	+0
		Jim Byrne		1200m	1200m	(0:12.86)			
9	14	SUMMER READY	3	65.7	0:11.09	0:12.90 [9]	12.8L	0:36.88	+3
		Michael Cahill		1200m	Overall	(0:12.90)			
10	7	ON THE TIGHTROPE	8	66.6	0:11.06	0:15.76 [10]	32.89L	0:40.13	+6
		Kyle Wilson-Taylor		1200m	1200m	(0:15.76)			

Scratched: Chayse'n' The King (#10), Ride For Luck (#13), Autumn Song (#3), Kenshin Maru (#6), Crusader Razor (#4)

Report Created: Thu 1 February 2024 17:18 GMT+ (Note: Timing is based on position data)

[] Ranking at each section and finish

NA

No data available at this section No data available SCN Saddle cloth number
DNF Did not finish
DNT Did not track



Page 7/13



Race 6: XXXX GOLD Class 1 Plate - 1350m

01 February 2024 - 16:00



Track Rating: Soft 7, Weather: Fine, Rail Position: +11m Entire

Section Field		s				Overall 1:21.21 (0:11.20)	1200m 1:10.01 (0:11.06)	1000m 0:58.95 (0:11.41)	800m 0:47.54 (0:11.78)	600m 0:35.76 (0:11.88)	400m 0:23.88 (0:11.59)	Last 600m 0:35.76	
Rank	TAE	B Horse/Jockey	Barrier	Top Speed [km/h]	Fastest Section								Distance Travelled [m]
1	10	SNOW BOUM	9	66.4	0:11.06	1:21.21 [1]	1:09.99 [2]	0:58.93 [2]	0:47.54 [1]	0:35.76 [1]	0:23.88 [1]	0:35.76	
		Ben Thompson		1200m	1200m	(0:11.22)	(0:11.06)	(0:11.39)	(0:11.78)	(0:11.88)	(0:11.59)		
2	13	VICTORIA ROC	1	65.0	0:11.17	1:21.25 [2]	1:09.97 [3]	0:58.80 [4]	0:47.35 [4]	0:35.66 [2]	0:23.85 [3]	0:35.66	-1
		Marnu Potgieter		1200m	1200m	(0:11.28)	(0:11.17)	(0:11.45)	(0:11.69)	(0:11.81)	(0:11.68)		
3	9	PETERSHAM	8	64.8	0:11.36	1:21.29 [3]	1:09.80 [6]	0:58.24 [9]	0:46.55 [9]	0:34.97 [9]	0:23.35 [9]	0:34.97	+4
		James Orman		400m	400m	(0:11.49)	(0:11.56)	(0:11.69)	(0:11.58)	(0:11.62)	(0:11.36)		
4	12	ZAKIYYA	6	65.4	0:11.22	1:21.69 [4]	1:10.17 [7]	0:58.95 [7]	0:47.43 [7]	0:35.69 [7]	0:23.98 [7]	0:35.69	+8
		Mark Du Plessis		1200m	1200m	(0:11.52)	(0:11.22)	(0:11.52)	(0:11.74)	(0:11.71)	(0:11.59)		
5	14	SPIRIT OF GIVING	13	65.8	0:11.14	1:21.76 [5]	1:09.91 [9]	0:58.77 [8]	0:47.13 [8]	0:35.59 [8]	0:23.91 [8]	0:35.59	+3
		Dale Smith		1200m	1200m	(0:11.85)	(0:11.14)	(0:11.64)	(0:11.54)	(0:11.68)	(0:11.54)		
6	5	THE WELLIAN	3	65.6	0:11.16	1:21.85 [6]	1:10.30 [8]	0:59.14 [6]	0:47.60 [6]	0:35.94 [6]	0:24.16 [6]	0:35.94	+0
		Karl Zechner		1200m	1200m	(0:11.55)	(0:11.16)	(0:11.54)	(0:11.66)	(0:11.78)	(0:11.72)		
7	4	SENESCHAL	10	67.0	0:11.03	1:21.90 [7]	1:10.48 [5]	0:59.45 [3]	0:48.02 [3]	0:36.24 [4]	0:24.48 [4]	0:36.24	+6
		Robbie Dolan		1200m	1200m	(0:11.42)	(0:11.03)	(0:11.43)	(0:11.78)	(0:11.76)	(0:11.76)		
8	1	BITOFTHEBLARNEY	17	64.8	0:11.38	1:22.13 [8]	1:10.24 [10]	0:58.86 [11]	0:47.08 [11]	0:35.63 [11]	0:23.90 [11]	0:35.63	+5
		Cejay Graham		800m	1200m	(0:11.89)	(0:11.38)	(0:11.78)	(0:11.45)	(0:11.73)	(0:11.53)		
9	3	GRIPPING	14	64.9	0:11.18	1:22.16 [9]	1:10.07 [11]	0:58.89 [10]	0:47.28 [10]	0:35.70 [10]	0:24.14 [10]	0:35.70	+1
		Andrew Mallyon		1200m	1200m	(0:12.09)	(0:11.18)	(0:11.61)	(0:11.58)	(0:11.56)	(0:11.65)		
10	6	THE BOI	5	65.8	0:11.15	1:23.16 [10]	1:11.86 [4]	1:00.71 [5]	0:49.21 [5]	0:37.40 [5]	0:25.66 [5]	0:37.40	+3
		Jag Guthmann-Chester		1200m	1200m	(0:11.30)	(0:11.15)	(0:11.50)	(0:11.81)	(0:11.74)	(0:12.05)		

Scratched: Blue Ray (#2), War Too All (#17), Ocean Zar (#8), One In All (#16), Train Rock (#15), Thesecondatportsea (#11)

DNT

Report Created: Thu 1 February 2024 17:18 GMT+ (Note: Timing is based on position data)

[] Ranking at each section and finish No data available at this section

No data available NA

SCN Saddle cloth number DNF Did not finish Did not track





Race 6: XXXX GOLD Class 1 Plate - 1350m

01 February 2024 - 16:00



Track Rating: Soft 7, Weather: Fine, Rail Position: +11m Entire

Section Field Time	es				Overall 1:21.21 (0:11.20)	1200m 1:10.01 (0:11.06)	1000m 0:58.95 (0:11.41)	800m 0:47.54 (0:11.78)	600m 0:35.76 (0:11.88)	400m 0:23.88 (0:11.59)	Last 600m 0:35.76	
Rank TA	B Horse/Jockey	Barrier	Top Speed [km/h]	Fastest Section								Distance Travelled [m]
11 7	THE PLAYER	12	67.4	0:11.06	1:23.25 [11]	1:12.05 [1]	1:00.99 [1]	0:49.48 [2]	0:37.66 [3]	0:25.89 [2]	0:37.66	+2
	Martin Harley		Overall	1200m	(0:11.20)	(0:11.06)	(0:11.51)	(0:11.82)	(0:11.77)	(0:12.01)		

Scratched: Blue Ray (#2), War Too All (#17), Ocean Zar (#8), One In All (#16), Train Rock (#15), Thesecondatportsea (#11)



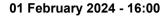


Page 9/13

Report Created: Thu 1 February 2024 17:18 GMT+ (Note: Timing is based on position data)



#### Race 6: XXXX GOLD Class 1 Plate - 1350m





Track Rating: Soft 7, Weather: Fine, Rail Position: +11m Entire

 
 Section
 200m
 Last 600m

 Field Times
 0:12.29 (0:12.29)
 0:35.76

						(0112120)			
Rank	TAB	Horse/Jockey	Barrier	Top Speed [km/h]	Fastest Section		Margin		Distance Travelled [m]
1	10	SNOW BOUM	9	66.4	0:11.06	0:12.29 [1]	1:21.21	0:35.76	
		Ben Thompson		1200m	1200m	(0:12.29)			
2	13	VICTORIA ROC	1	65.0	0:11.17	0:12.17 [2]	0.24L	0:35.66	-1
		Marnu Potgieter		1200m	1200m	(0:12.17)			
3	9	PETERSHAM	8	64.8	0:11.36	0:11.99 [4]	0.47L	0:34.97	+4
		James Orman		400m	400m	(0:11.99)			
4	12	ZAKIYYA	6	65.4	0:11.22	0:12.39 [5]	2.78L	0:35.69	+8
		Mark Du Plessis		1200m	1200m	(0:12.39)			
5	14	SPIRIT OF GIVING	13	65.8	0:11.14	0:12.37 [7]	3.21L	0:35.59	+3
		Dale Smith		1200m	1200m	(0:12.37)			
6	5	THE WELLIAN	3	65.6	0:11.16	0:12.44 [8]	3.73L	0:35.94	+0
		Karl Zechner		1200m	1200m	(0:12.44)			
7	4	SENESCHAL	10	67.0	0:11.03	0:12.72 [3]	4.04L	0:36.24	+6
		Robbie Dolan		1200m	1200m	(0:12.72)			
8	1	BITOFTHEBLARNEY	17	64.8	0:11.38	0:12.37 [11]	5.38L	0:35.63	+5
		Cejay Graham		800m	1200m	(0:12.37)			
9	3	GRIPPING	14	64.9	0:11.18	0:12.49 [10]	5.54L	0:35.70	+1
		Andrew Mallyon		1200m	1200m	(0:12.49)			
10	6	THE BOI	5	65.8	0:11.15	0:13.61 [9]	11.45L	0:37.40	+3
		Jag Guthmann-Chester		1200m	1200m	(0:13.61)			

Scratched: Blue Ray (#2), War Too All (#17), Ocean Zar (#8), One In All (#16), Train Rock (#15), Thesecondatportsea (#11)

Report Created: Thu 1 February 2024 17:18 GMT+ (Note: Timing is based on position data)

[] Ranking at each section and finish

NA No data available at this section

SCN Saddle cloth number
DNF Did not finish
DNT Did not track



Page 10/13



Martin Harley

## **Doomben QLD Professional**

Race 6: XXXX GOLD Class 1 Plate - 1350m

01 February 2024 - 16:00



Track Rating: Soft 7, Weather: Fine, Rail Position: +11m Entire

 
 Section
 200m
 Last 600m

 Field Times
 0:12.29 (0:12.29)
 0:35.76

Rank TAB Horse/Jockey	Barrier Top Speed [km/h]	Fastest Section	Margin		Distance Travelled [m]
11 7 THE PLAYER	12 67 4	0.11 06 0.13 88 [6]	12 011	0.37.66	+2

Scratched: Blue Ray (#2), War Too All (#17), Ocean Zar (#8), One In All (#16), Train Rock (#15), Thesecondatportsea (#11)

Overall

1200m

(0:13.88)

Report Created: Thu 1 February 2024 17:18 GMT+ (Note: Timing is based on position data)

[] Ranking at each section and finish:---- No data available at this sectionNA No data available

SCN Saddle cloth number
DNF Did not finish
DNT Did not track



Page 11/13



### Race 7: LADBROKES LIVE BETTING BENCHMARK 75 Handicap - 1350m



01 February 2024 - 16:40

Track Rating: Soft 7, Weather: Fine, Rail Position: +11m Entire

Section Field		5				Overall 1:20.81 (0:11.16)	1200m 1:09.65 (0:10.88)	1000m 0:58.77 (0:11.27)	800m 0:47.50 (0:11.91)	600m 0:35.59 (0:11.80)	400m 0:23.79 (0:11.50)	Last 600m 0:35.59	
Rank	TAB	Horse/Jockey	Barrier	Top Speed [km/h]	Fastest Section								Distance Travelled [m]
1	16	MOONAN ME	3	65.9	0:11.23	1:20.81 [1]	1:09.14 [9]	0:57.82 [8]	0:46.59 [6]	0:34.96 [6]	0:23.22 [6]	0:34.96	
		Casey Waddell		1000m	1000m	(0:11.67)	(0:11.32)	(0:11.23)	(0:11.63)	(0:11.74)	(0:11.27)		
2	7	BOLD PEDRO	2	65.6	0:11.15	1:20.91 [2]	1:09.69 [4]	0:58.54 [3]	0:47.13 [3]	0:35.28 [3]	0:23.70 [2]	0:35.28	-3
		Ryan Wiggins		1000m	1200m	(0:11.22)	(0:11.15)	(0:11.41)	(0:11.85)	(0:11.58)	(0:11.47)		
3	13	GRANITE PRINCE	6	66.6	0:10.87	1:20.97 [3]	1:09.80 [2]	0:58.93 [1]	0:47.66 [1]	0:35.75 [1]	0:23.95 [1]	0:35.75	-2
		James Orman		1200m	1200m	(0:11.17)	(0:10.87)	(0:11.27)	(0:11.91)	(0:11.80)	(0:11.50)		
4	14	GOLDEEL	15	65.1	0:11.28	1:21.18 [4]	1:09.68 [7]	0:58.05 [9]	0:46.77 [9]	0:35.14 [7]	0:23.48 [8]	0:35.14	+3
		Robbie Dolan		1000m	1000m	(0:11.50)	(0:11.63)	(0:11.28)	(0:11.63)	(0:11.66)	(0:11.45)		
5	10	WOLF MOON	10	66.4	0:11.02	1:21.73 [5]	1:10.37 [6]	0:59.35 [4]	0:47.80 [5]	0:36.05 [4]	0:24.42 [4]	0:36.05	+6
		Kirk Matheson		1200m	1200m	(0:11.36)	(0:11.02)	(0:11.55)	(0:11.75)	(0:11.63)	(0:11.74)		
6	1	AVENUE OF STARS	5	65.5	0:11.29	1:21.84 [6]	1:10.55 [5]	0:59.08 [6]	0:47.58 [7]	0:35.66 [9]	0:23.86 [9]	0:35.66	+2
		Yvette Lewis		1200m	Overall	(0:11.29)	(0:11.47)	(0:11.50)	(0:11.92)	(0:11.80)	(0:11.58)		
7	9	VELVET HAZE	12	65.9	0:11.31	1:22.01 [7]	1:10.40 [8]	0:59.09 [7]	0:47.67 [8]	0:35.96 [8]	0:24.34 [7]	0:35.96	-3
		Andrew Mallyon		1000m	1200m	(0:11.61)	(0:11.31)	(0:11.42)	(0:11.71)	(0:11.62)	(0:11.76)		
8	4	SELF INDULGENT	13	66.8	0:10.96	1:22.25 [8]	1:11.09 [1]	1:00.13 [2]	0:48.78 [2]	0:36.86 [2]	0:24.95 [3]	0:36.86	+4
		Cejay Graham		1200m	1200m	(0:11.16)	(0:10.96)	(0:11.35)	(0:11.92)	(0:11.91)	(0:11.90)		
9	3	SWANSTON	4	66.6	0:11.19	1:22.61 [9]	1:11.39 [3]	1:00.20 [5]	0:48.69 [4]	0:36.86 [5]	0:25.13 [5]	0:36.86	+1
		Taylor Marshall		1000m	1200m	(0:11.22)	(0:11.19)	(0:11.51)	(0:11.83)	(0:11.73)	(0:11.83)		

Scratched: Most Dazzling (#17), Nishikori (#8), Bandit (#15), Heleva Deel (#5), Perfect Encounter (#12), Kooled (#2), Mocial Chief (#6), African Daisy (#11)

Report Created: Thu 1 February 2024 17:18 GMT+ (Note: Timing is based on position data)

[] Ranking at each section and finish .:-..- No data available at this section

NA

No data available at this sec

SCN Saddle cloth number
DNF Did not finish
DNT Did not track





### Race 7: LADBROKES LIVE BETTING BENCHMARK 75 Handicap - 1350m



01 February 2024 - 16:40

Track Rating: Soft 7, Weather: Fine, Rail Position: +11m Entire

 
 Section
 200m
 Last 600m

 Field Times
 0:12.29 (0:12.29)
 0:35.59

						(0.12.23)			
Rank	TAB	Horse/Jockey	Barrier	Top Speed [km/h]	Fastest Section		Margin		Distance Travelled [m]
1	16	MOONAN ME	3	65.9	0:11.23	0:11.95 [3]	1:20.81	0:34.96	
		Casey Waddell		1000m	1000m	(0:11.95)			
2	7	BOLD PEDRO	2	65.6	0:11.15	0:12.23 [2]	0.56L	0:35.28	-3
		Ryan Wiggins		1000m	1200m	(0:12.23)			
3	13	GRANITE PRINCE	6	66.6	0:10.87	0:12.45 [1]	0.94L	0:35.75	-2
		James Orman		1200m	1200m	(0:12.45)			
4	14	GOLDEEL	15	65.1	0:11.28	0:12.03 [5]	2.15L	0:35.14	+3
		Robbie Dolan		1000m	1000m	(0:12.03)			
5	10	WOLF MOON	10	66.4	0:11.02	0:12.68 [4]	5.36L	0:36.05	+6
		Kirk Matheson		1200m	1200m	(0:12.68)			
6	1	AVENUE OF STARS	5	65.5	0:11.29	0:12.28 [9]	6.01L	0:35.66	+2
		Yvette Lewis		1200m	Overall	(0:12.28)			
7	9	VELVET HAZE	12	65.9	0:11.31	0:12.58 [8]	7.01L	0:35.96	-3
		Andrew Mallyon		1000m	1200m	(0:12.58)			
8	4	SELF INDULGENT	13	66.8	0:10.96	0:13.05 [6]	8.46L	0:36.86	+4
		Cejay Graham		1200m	1200m	(0:13.05)			
9	3	SWANSTON	4	66.6	0:11.19	0:13.30 [7]	10.55L	0:36.86	+1
		Taylor Marshall		1000m	1200m	(0:13.30)			

Scratched: Most Dazzling (#17), Nishikori (#8), Bandit (#15), Heleva Deel (#5), Perfect Encounter (#12), Kooled (#2), Mocial Chief (#6), African Daisy (#11)

Report Created: Thu 1 February 2024 17:18 GMT+ (Note: Timing is based on position data)

[] Ranking at each section and finish .:-..- No data available at this section

NA

No data available at this sectio No data available SCN Saddle cloth number
DNF Did not finish
DNT Did not track

