

## Race 1: GALLOPERS SPORTS CLUB QTIS Two-Year-Old Handicap - 1110m

10 February 2024 - 12:14



Track Rating: Soft 6, Weather: Fine, Rail Position: +0.5m Entire

Sectio Field 1		ş				Overall 1:06.93 (0:08.34)	1000m 0:58.59 (0:11.49)	800m 0:47.10 (0:12.49)	600m 0:34.61 (0:12.19)	400m 0:22.42 (0:10.89)	200m 0:11.53 (0:11.53)		Last 600m 0:34.61	
Rank	TAB	Horse/Jockey	Barrier	Top Speed [km/h]	Fastest Section							Margin		Distance Travelled [m]
1	5	MISS BUSSLINGER	5	67.6	0:08.54	1:06.93 [1]	0:58.39 [3]	0:46.88 [4]	0:34.31 [4]	0:22.42 [1]	0:11.53 [1]	1:06.93	0:34.31	
		Andrew Mallyon		400m	Overall	(0:08.54)	(0:11.51)	(0:12.57)	(0:11.89)	(0:10.89)	(0:11.53)			
2	4	FIELDS AMOUR	8	68.0	0:08.34	1:07.14 [2]	0:58.80 [1]	0:47.31 [1]	0:34.82 [1]	0:22.62 [2]	0:11.72 [2]	1.21L	0:34.82	-4
		Samantha Collett		400m	Overall	(0:08.34)	(0:11.49)	(0:12.49)	(0:12.20)	(0:10.90)	(0:11.72)			
3	6	EXCEEDAQA	4	66.5	0:08.51	1:07.26 [3]	0:58.75 [2]	0:47.34 [2]	0:34.80 [2]	0:22.72 [3]	0:11.67 [3]	1.92L	0:34.80	-2
		Michael Rodd		400m	Overall	(0:08.51)	(0:11.41)	(0:12.54)	(0:12.08)	(0:11.05)	(0:11.67)			
4	3	SUJEED	1	66.3	0:08.67	1:07.40 [4]	0:58.73 [4]	0:47.40 [3]	0:34.78 [3]	0:22.78 [4]	0:11.73 [4]	2.72L	0:34.78	-5
		James Orman		400m	Overall	(0:08.67)	(0:11.33)	(0:12.62)	(0:12.00)	(0:11.05)	(0:11.73)			
5	1	AIKAU	6	67.2	0:08.80	1:07.41 [5]	0:58.61 [5]	0:47.15 [5]	0:34.52 [6]	0:22.63 [5]	0:11.70 [5]	2.78L	0:34.52	+1
		Boris Thornton		400m	Overall	(0:08.80)	(0:11.46)	(0:12.63)	(0:11.89)	(0:10.93)	(0:11.70)			
6	7	MISHANI BURN	7	65.7	0:09.14	1:07.89 [6]	0:58.75 [7]	0:47.46 [7]	0:34.70 [7]	0:22.59 [7]	0:11.53 [7]	5.64L	0:34.70	+1
		Jim Byrne		400m	Overall	(0:09.14)	(0:11.29)	(0:12.76)	(0:12.11)	(0:11.06)	(0:11.53)			
7	2	MARSEILLE	3	65.3	0:08.87	1:07.93 [7]	0:59.06 [6]	0:47.60 [6]	0:35.07 [5]	0:23.10 [6]	0:11.84 [6]	5.83L	0:35.07	-4
		Madeleine Wishart		1000m	Overall	(0:08.87)	(0:11.46)	(0:12.53)	(0:11.97)	(0:11.26)	(0:11.84)			

Scratched: She's Pushy (#8)

Report Created: Sat 10 February 2024 18:19 GMT+ (Note: Timing is based on position data)

[] Ranking at each section and finish .:-..- No data available at this section





### Race 2: RACECOURSE VILLAGE QTIS Three-Year-Old Handicap -Weights raised 0.5kg - 1200m

10 February 2024 - 12:49



Track Rating: Soft 6, Weather: Fine, Rail Position: +0.5m Entire

Section Field		5				Overall 1:10.77 (0:13.47)	1000m 0:57.30 (0:11.15)	800m 0:46.15 (0:11.67)	600m 0:34.48 (0:11.79)	400m 0:22.69 (0:11.12)	200m 0:11.57 (0:11.57)		Last 600m 0:34.48	
Rank	TAB	B Horse/Jockey	Barrier	Top Speed [km/h]	Fastest Section							Margin		Distance Travelled [m]
1	2	FUKUBANA	3	67.3	0:11.00	1:10.77 [1]	0:56.71 [5]	0:45.56 [6]	0:34.05 [5]	0:22.49 [4]	0:11.49 [2]	1:10.77	0:34.05	
		James Orman		400m	400m	(0:14.06)	(0:11.15)	(0:11.51)	(0:11.56)	(0:11.00)	(0:11.49)			
2	4	VINDICTA	5	67.4	0:11.11	1:10.98 [2]	0:57.51 [1]	0:46.25 [2]	0:34.62 [2]	0:22.89 [2]	0:11.78 [1]	1.28L	0:34.62	-2
		Angela Jones		Overall	400m	(0:13.47)	(0:11.26)	(0:11.63)	(0:11.73)	(0:11.11)	(0:11.78)			
3	5	SHADOWEN	7	67.0	0:11.07	1:11.47 [3]	0:57.34 [6]	0:46.27 [5]	0:34.67 [6]	0:23.16 [5]	0:12.02 [3]	4.13L	0:34.67	-4
		Jim Byrne		1000m	1000m	(0:14.13)	(0:11.07)	(0:11.60)	(0:11.51)	(0:11.14)	(0:12.02)			
4	1	MISHANI GANGSTER	1	66.0	0:11.23	1:11.64 [4]	0:57.89 [3]	0:46.66 [3]	0:35.06 [3]	0:23.41 [3]	0:12.03 [5]	5.16L	0:35.06	-3
		Tahlia Fenlon		1000m	1000m	(0:13.75)	(0:11.23)	(0:11.60)	(0:11.65)	(0:11.38)	(0:12.03)			
5	3	MORE THAN A STAR	4	67.2	0:11.21	1:11.75 [5]	0:57.95 [4]	0:46.72 [4]	0:35.04 [4]	0:23.43 [6]	0:12.22 [4]	5.81L	0:35.04	+0
		Justin Huxtable		1000m	400m	(0:13.80)	(0:11.23)	(0:11.68)	(0:11.61)	(0:11.21)	(0:12.22)			
6	7	WATCHGUARD	2	67.1	0:11.09	1:12.76 [6]	0:59.23 [2]	0:48.14 [1]	0:36.47 [1]	0:24.68 [1]	0:13.05 [6]	11.74L	0:36.47	-2
		Cejay Graham		1000m	1000m	(0:13.53)	(0:11.09)	(0:11.67)	(0:11.79)	(0:11.63)	(0:13.05)			

Scratched: Platinum Lies (#8), Laydownlily (#6)

Report Created: Sat 10 February 2024 18:19 GMT+ (Note: Timing is based on position data)

[] Ranking at each section and finish No data available at this section

NA

No data available





#### Race 3: DRINKWISE BENCHMARK 85 Handicap - 2000m

10 February 2024 - 13:24



Track Rating: Soft 6, Weather: Fine, Rail Position: +0.5m Entire

Sectio Field 1		5				Overall 2:02.78 (0:14.45)	1800m 1:48.33 (0:11.35)	1600m 1:36.98 (0:11.75)	1400m 1:25.23 (0:12.42)	1200m 1:12.81 (0:12.53)	1000m 1:00.28 (0:12.36)	800m 0:47.92 (0:12.14)	Last 600m 0:35.78	
Rank	TAB	Horse/Jockey	Barrier	Top Speed [km/h]	Fastest Section									Distance Travelled [m]
1	4	CABOCHE	9	65.1	0:11.44	2:02.78 [1]	1:48.27 [3]	1:36.62 [3]	1:24.70 [3]	1:12.44 [3]	0:59.93 [3]	0:47.52 [3]	0:35.49	
		James Orman		Overall	400m	(0:14.51)	(0:11.65)	(0:11.92)	(0:12.26)	(0:12.51)	(0:12.41)	(0:12.03)		
2	10	ARTFUL GIRL	8	64.2	0:11.62	2:03.46 [2]	1:48.78 [4]	1:37.16 [4]	1:25.10 [4]	1:12.69 [4]	1:00.23 [5]	0:47.91 [4]	0:35.90	+4
		Marnu Potgieter		1800m	1800m	(0:14.68)	(0:11.62)	(0:12.06)	(0:12.41)	(0:12.46)	(0:12.32)	(0:12.01)		
3	3	ROGUE BEAR	10	65.0	0:11.35	2:03.64 [3]	1:49.18 [2]	1:37.83 [2]	1:25.97 [2]	1:13.56 [2]	1:01.06 [2]	0:48.68 [2]	0:36.57	+2
		Andrew Mallyon		1800m	1800m	(0:14.46)	(0:11.35)	(0:11.86)	(0:12.41)	(0:12.50)	(0:12.38)	(0:12.11)		
4	7	CHERNAK	5	65.2	0:11.70	2:03.79 [4]	1:48.67 [9]	1:36.84 [9]	1:24.75 [8]	1:12.44 [8]	1:00.01 [8]	0:47.61 [8]	0:35.66	-1
		Mark Du Plessis		1800m	400m	(0:15.12)	(0:11.83)	(0:12.09)	(0:12.31)	(0:12.43)	(0:12.40)	(0:11.95)		
5	9	SOUTHERN STOCK	7	63.5	0:11.73	2:03.80 [5]	1:48.99 [8]	1:37.12 [7]	1:25.07 [6]	1:12.73 [6]	1:00.30 [7]	0:47.92 [7]	0:35.87	+2
		Jake Bayliss		Overall	400m	(0:14.81)	(0:11.87)	(0:12.05)	(0:12.34)	(0:12.43)	(0:12.38)	(0:12.05)		
6	2	KORUTO	3	66.7	0:11.66	2:04.01 [6]	1:49.26 [5]	1:37.60 [5]	1:25.55 [5]	1:13.21 [5]	1:00.83 [4]	0:48.45 [5]	0:36.49	-2
		Jake Molloy		1800m	1800m	(0:14.75)	(0:11.66)	(0:12.05)	(0:12.34)	(0:12.38)	(0:12.38)	(0:11.96)		
7	6	TONY BE	2	65.0	0:11.72	2:04.15 [7]	1:49.35 [7]	1:37.32 [8]	1:25.02 [9]	1:12.72 [9]	1:00.32 [9]	0:47.94 [9]	0:36.04	-4
		Cejay Graham		Overall	600m	(0:14.80)	(0:12.03)	(0:12.30)	(0:12.30)	(0:12.40)	(0:12.38)	(0:11.90)		
8	8	GALIFIANAKIS	1	65.1	0:11.35	2:04.28 [8]	1:49.83 [1]	1:38.48 [1]	1:26.73 [1]	1:14.31 [1]	1:01.78 [1]	0:49.42 [1]	0:37.28	-5
		Jim Byrne		1800m	1800m	(0:14.45)	(0:11.35)	(0:11.75)	(0:12.42)	(0:12.53)	(0:12.36)	(0:12.14)		
9	1	HEAD OF STATE	4	66.0	0:11.77	2:04.38 [9]	1:49.60 [6]	1:37.83 [6]	1:25.54 [7]	1:13.31 [7]	1:00.89 [6]	0:48.58 [6]	0:36.62	-11
		Martin Harley		1800m	1800m	(0:14.78)	(0:11.77)	(0:12.29)	(0:12.23)	(0:12.42)	(0:12.31)	(0:11.96)		

Scratched: Rebel Rama (#5)

NA

Report Created: Sat 10 February 2024 18:19 GMT+ (Note: Timing is based on position data)

[] Ranking at each section and finish .:-..- No data available at this section

No data available





#### Race 3: DRINKWISE BENCHMARK 85 Handicap - 2000m

10 February 2024 - 13:24



Track Rating: Soft 6, Weather: Fine, Rail Position: +0.5m Entire

Section Field		5				600m 0:35.78 (0:12.07)	400m 0:23.71 (0:11.62)	200m 0:12.09 (0:12.09)		Last 600m 0:35.78	
Rank	TAE	3 Horse/Jockey	Barrier	Top Speed [km/h]	Fastest Section				Margin		Distance Travelled [m]
1	4	CABOCHE	9	65.1	0:11.44	0:35.49 [3]	0:23.53 [3]	0:12.09 [1]	2:02.78	0:35.49	
		James Orman		Overall	400m	(0:11.96)	(0:11.44)	(0:12.09)			
2	10	ARTFUL GIRL	8	64.2	0:11.62	0:35.90 [5]	0:23.98 [5]	0:12.22 [4]	3.97L	0:35.90	+4
		Marnu Potgieter		1800m	1800m	(0:11.92)	(0:11.76)	(0:12.22)			
3	3	ROGUE BEAR	10	65.0	0:11.35	0:36.57 [2]	0:24.57 [1]	0:12.63 [2]	5.06L	0:36.57	+2
		Andrew Mallyon		1800m	1800m	(0:12.00)	(0:11.94)	(0:12.63)			
4	7	CHERNAK	5	65.2	0:11.70	0:35.66 [9]	0:23.78 [9]	0:12.08 [9]	5.92L	0:35.66	-1
		Mark Du Plessis		1800m	400m	(0:11.88)	(0:11.70)	(0:12.08)			
5	9	SOUTHERN STOCK	7	63.5	0:11.73	0:35.87 [7]	0:23.97 [8]	0:12.24 [6]	5.97L	0:35.87	+2
		Jake Bayliss		Overall	400m	(0:11.90)	(0:11.73)	(0:12.24)			
6	2	KORUTO	3	66.7	0:11.66	0:36.49 [4]	0:24.54 [4]	0:12.65 [5]	7.24L	0:36.49	-2
		Jake Molloy		1800m	1800m	(0:11.95)	(0:11.89)	(0:12.65)			
7	6	TONY BE	2	65.0	0:11.72	0:36.04 [8]	0:24.32 [7]	0:12.51 [8]	8.06L	0:36.04	-4
		Cejay Graham		Overall	600m	(0:11.72)	(0:11.81)	(0:12.51)			
8	8	GALIFIANAKIS	1	65.1	0:11.35	0:37.28 [1]	0:25.21 [1]	0:13.04 [3]	8.78L	0:37.28	-5
		Jim Byrne		1800m	1800m	(0:12.07)	(0:12.17)	(0:13.04)			
9	1	HEAD OF STATE	4	66.0	0:11.77	0:36.62 [6]	0:24.69 [6]	0:12.81 [7]	9.39L	0:36.62	-11
		Martin Harley		1800m	1800m	(0:11.93)	(0:11.88)	(0:12.81)			

Scratched: Rebel Rama (#5)

NA

Report Created: Sat 10 February 2024 18:19 GMT+ (Note: Timing is based on position data)

[] Ranking at each section and finish .:-..- No data available at this section

No data available





## Race 4: STRADBROKE SEASON ON SALE NOW BENCHMARK 68 Handicap - 1600m

10 February 2024 - 13:59



Track Rating: Soft 5, Weather: Fine, Rail Position: +0.5m Entire

Section Field		3				Overall 1:37.46 (0:14.39)	1400m 1:23.07 (0:11.27)	1200m 1:11.80 (0:11.88)	1000m 0:59.92 (0:12.18)	800m 0:47.74 (0:12.30)	600m 0:35.44 (0:12.05)	400m 0:23.39 (0:11.32)	Last 600m 0:35.44	
Rank	TAB	B Horse/Jockey	Barrier	Top Speed [km/h]	Fastest Section									Distance Travelled [m]
1	9	O'MISS BEHAVING	8	67.7	0:10.94	1:37.46 [1]	1:22.40 [10]	1:10.74 [9]	0:58.88 [9]	0:46.68 [9]	0:34.42 [10]	0:22.73 [9]	0:34.42	
		James Orman		400m	400m	(0:15.06)	(0:11.66)	(0:11.86)	(0:12.20)	(0:12.26)	(0:11.69)	(0:10.94)		
2	3	GRANITE PRINCE	7	65.2	0:11.31	1:37.48 [2]	1:23.09 [1]	1:11.66 [2]	0:59.81 [2]	0:47.54 [2]	0:35.27 [2]	0:23.40 [2]	0:35.27	+1
		Damien Thornton		400m	400m	(0:14.39)	(0:11.43)	(0:11.85)	(0:12.27)	(0:12.27)	(0:11.87)	(0:11.31)		
3	13	KINETIC	6	64.6	0:11.37	1:37.53 [3]	1:23.11 [2]	1:11.67 [3]	0:59.73 [3]	0:47.47 [3]	0:35.14 [3]	0:23.21 [3]	0:35.14	-1
		Angela Jones		400m	400m	(0:14.42)	(0:11.44)	(0:11.94)	(0:12.26)	(0:12.33)	(0:11.93)	(0:11.37)		
4	15	SMOOTH TORQUE	3	64.3	0:11.37	1:37.64 [4]	1:23.11 [4]	1:11.47 [5]	0:59.65 [5]	0:47.49 [4]	0:35.21 [4]	0:23.31 [4]	0:35.21	+5
		Ryan Maloney		400m	400m	(0:14.53)	(0:11.64)	(0:11.82)	(0:12.16)	(0:12.28)	(0:11.90)	(0:11.37)		
5	10	SIGOURNEY	16	66.0	0:11.19	1:37.70 [5]	1:22.66 [9]	1:10.72 [11]	0:58.91 [11]	0:46.73 [11]	0:34.47 [11]	0:22.69 [12]	0:34.47	+8
		Cejay Graham		400m	400m	(0:15.04)	(0:11.94)	(0:11.81)	(0:12.18)	(0:12.26)	(0:11.78)	(0:11.19)		
6	6	CHARLIE'S CASE	4	64.5	0:11.45	1:37.71 [6]	1:23.03 [6]	1:11.41 [6]	0:59.59 [7]	0:47.33 [7]	0:35.06 [7]	0:23.16 [7]	0:35.06	+2
		Mark Du Plessis		400m	400m	(0:14.68)	(0:11.62)	(0:11.82)	(0:12.26)	(0:12.27)	(0:11.90)	(0:11.45)		
6	7	ORIGINAL GLAZE	5	64.6	0:11.06	1:37.71 [6]	1:23.11 [5]	1:12.05 [1]	1:00.17 [1]	0:47.99 [1]	0:35.69 [1]	0:23.64 [1]	0:35.69	-9
		Yvette Lewis		1400m	1400m	(0:14.60)	(0:11.06)	(0:11.88)	(0:12.18)	(0:12.30)	(0:12.05)	(0:11.50)		
8	4	BECKFORD	13	65.2	0:11.18	1:37.78 [8]	1:22.55 [12]	1:10.66 [12]	0:58.85 [12]	0:46.63 [12]	0:34.45 [12]	0:22.82 [11]	0:34.45	+0
		Jake Bayliss		400m	400m	(0:15.23)	(0:11.89)	(0:11.81)	(0:12.22)	(0:12.18)	(0:11.63)	(0:11.18)		
9	1	COMMODUS	12	63.7	0:11.52	1:37.96 [9]	1:23.17 [7]	1:11.65 [7]	0:59.98 [4]	0:47.80 [5]	0:35.52 [5]	0:23.59 [5]	0:35.52	+4
		Jake Molloy		400m	1400m	(0:14.79)	(0:11.52)	(0:11.67)	(0:12.18)	(0:12.28)	(0:11.93)	(0:11.58)		
10	8	ADONISEA	2	65.2	0:11.26	1:37.97 [10]	1:22.96 [8]	1:11.42 [8]	0:59.55 [8]	0:47.30 [8]	0:35.07 [8]	0:23.24 [8]	0:35.07	-3
		Robbie Dolan		400m	400m	(0:15.01)	(0:11.54)	(0:11.87)	(0:12.25)	(0:12.23)	(0:11.83)	(0:11.26)		

Scratched: Badgers Nuts (#16), Texas (#2), Surreal I Am (#14), Flop Turn River (#12)

Report Created: Sat 10 February 2024 18:19 GMT+ (Note: Timing is based on position data)

[] Ranking at each section and finish .:-..- No data available at this section

NA No data available

SCN Saddle cloth number
DNF Did not finish

**DNT** Did not track



Page 5/23



## Race 4: STRADBROKE SEASON ON SALE NOW BENCHMARK 68 Handicap - 1600m

10 February 2024 - 13:59



Track Rating: Soft 5, Weather: Fine, Rail Position: +0.5m Entire

	Section Field Times  Rank TAB Horse/Jockey Barrier Top Speed Fastest					Overall 1:37.46 (0:14.39)	1400m 1:23.07 (0:11.27)	1200m 1:11.80 (0:11.88)	1000m 0:59.92 (0:12.18)	800m 0:47.74 (0:12.30)	600m 0:35.44 (0:12.05)	400m 0:23.39 (0:11.32)	Last 600m 0:35.44	
Rank	TAE	B Horse/Jockey	Barrier	Top Speed [km/h]	Fastest Section									Distance Travelled [m]
11	5	MISHANI MISSILE	10	64.1	0:11.48	1:38.20 [11]	1:23.04 [11]	1:11.44 [10]	0:59.59 [10]	0:47.37 [10]	0:35.20 [9]	0:23.39 [10]	0:35.20	+1
		Boris Thornton		200m	400m	(0:15.16)	(0:11.60)	(0:11.85)	(0:12.22)	(0:12.17)	(0:11.81)	(0:11.48)		
12	11	TAREX	1	62.7	0:11.65	1:38.58 [12]	1:24.12 [3]	1:12.47 [4]	1:00.55 [6]	0:48.27 [6]	0:36.00 [6]	0:24.08 [6]	0:36.00	-1
		Adin Thompson		400m	1400m	(0:14.46)	(0:11.65)	(0:11.92)	(0:12.28)	(0:12.27)	(0:11.92)	(0:11.66)		

Scratched: Badgers Nuts (#16), Texas (#2), Surreal I Am (#14), Flop Turn River (#12)





NA

Ranking at each section and finish No data available at this section No data available





### Race 4: STRADBROKE SEASON ON SALE NOW BENCHMARK 68

Handicap - 1600m

10 February 2024 - 13:59



Track Rating: Soft 5, Weather: Fine, Rail Position: +0.5m Entire

 
 Section
 200m
 Last 600m

 Field Times
 0:12.07 (0:12.07)
 0:35.44

Rank	TAB	Horse/Jockey	Barrier	Top Speed [km/h]	Fastest Section		Margin		Distance Travelled [m]
1	9	O'MISS BEHAVING	8	67.7	0:10.94	0:11.79 [3]	1:37.46	0:34.42	
		James Orman		400m	400m	(0:11.79)			
2	3	GRANITE PRINCE	7	65.2	0:11.31	0:12.09 [1]	0.12L	0:35.27	+1
		Damien Thornton		400m	400m	(0:12.09)			
3	13	KINETIC	6	64.6	0:11.37	0:11.84 [4]	0.43L	0:35.14	-1
		Angela Jones		400m	400m	(0:11.84)			
4	15	SMOOTH TORQUE	3	64.3	0:11.37	0:11.94 [5]	1.07L	0:35.21	+5
		Ryan Maloney		400m	400m	(0:11.94)			
5	10	SIGOURNEY	16	66.0	0:11.19	0:11.50 [11]	1.44L	0:34.47	+8
		Cejay Graham		400m	400m	(0:11.50)			
6	6	CHARLIE'S CASE	4	64.5	0:11.45	0:11.71 [8]	1.51L	0:35.06	+2
		Mark Du Plessis		400m	400m	(0:11.71)			
6	7	ORIGINAL GLAZE	5	64.6	0:11.06	0:12.14 [2]	1.51L	0:35.69	-9
		Yvette Lewis		1400m	1400m	(0:12.14)			
8	4	BECKFORD	13	65.2	0:11.18	0:11.64 [9]	1.92L	0:34.45	+0
		Jake Bayliss		400m	400m	(0:11.64)			
9	1	COMMODUS	12	63.7	0:11.52	0:12.01 [6]	2.96L	0:35.52	+4
		Jake Molloy		400m	1400m	(0:12.01)			
10	8	ADONISEA	2	65.2	0:11.26	0:11.98 [7]	3.02L	0:35.07	-3
		Robbie Dolan		400m	400m	(0:11.98)			

Scratched: Badgers Nuts (#16), Texas (#2), Surreal I Am (#14), Flop Turn River (#12)

Report Created: Sat 10 February 2024 18:19 GMT+ (Note: Timing is based on position data)

[] Ranking at each section and finish .:-..- No data available at this section

NA No data available

SCN Saddle cloth number
DNF Did not finish
DNT Did not track



Page 7/23



## Race 4: STRADBROKE SEASON ON SALE NOW BENCHMARK 68 Handicap - 1600m

10 February 2024 - 13:59



Track Rating: Soft 5, Weather: Fine, Rail Position: +0.5m Entire

 
 Section
 200m
 Last 600m

 Field Times
 0:12.07 (0:12.07)
 0:35.44

Rank	TAB	Horse/Jockey	Barrier	Top Speed [km/h]	Fastest Section		Margin			Distance Travelled [m]
11	5	MISHANI MISSILE	10	64.1	0:11.48	0:11.91 [12]	4.36L		0:35.20	+1
		Boris Thornton		200m	400m	(0:11.91)				
12	11	TAREX	1	62.7	0:11.65	0:12.42 [10]	6.64L		0:36.00	-1
		Adin Thompson		400m	1400m	(0:12.42)				

Scratched: Badgers Nuts (#16), Texas (#2), Surreal I Am (#14), Flop Turn River (#12)

Report Created: Sat 10 February 2024 18:19 GMT+ (Note: Timing is based on position data)

[] Ranking at each section and finish:---- No data available at this sectionNo data available





Race 5: CASCADE Class 1 Handicap - 1350m

10 February 2024 - 14:34



Track Rating: Soft 5, Weather: Fine, Rail Position: +0.5m Entire

Section Field		<b>:</b>				Overall 1:20.93 (0:11.00)	1200m 1:09.93 (0:10.82)	1000m 0:59.11 (0:11.33)	800m 0:47.78 (0:12.21)	600m 0:35.57 (0:12.13)	400m 0:23.44 (0:11.32)	Last 600m 0:00.00	
Rank	TAB	Horse/Jockey	Barrier	Top Speed [km/h]	Fastest Section								Distance Travelled [m]
1	8	THESECONDATPORTSEA	3	68.6	0:10.86	1:20.93 [1]	1:09.52 [8]	0:58.66 [7]	0:47.17 [6]	0:35.01 [5]	0:22.88 [6]	0:35.01	
		Damien Thornton		1200m	1200m	(0:11.41)	(0:10.86)	(0:11.49)	(0:12.16)	(0:12.13)	(0:11.22)		
2	2	QUOTHQUAN	14	66.2	0:11.17	1:20.98 [2]	1:09.47 [10]	0:58.30 [12]	0:46.89 [10]	0:34.71 [10]	0:22.75 [9]	0:34.71	+5
		Jake Molloy		400m	1200m	(0:11.51)	(0:11.17)	(0:11.41)	(0:12.18)	(0:11.96)	(0:11.33)		
3	1	RUSSIAN MYSTIC	9	67.1	0:10.97	1:21.06 [3]	1:09.91 [5]	0:58.94 [6]	0:47.47 [5]	0:35.12 [6]	0:23.14 [5]	0:35.12	+10
		Kyle Wilson-Taylor		1200m	1200m	(0:11.15)	(0:10.97)	(0:11.47)	(0:12.35)	(0:11.98)	(0:11.34)		
4	11	SOARING PHOENIX	2	67.9	0:10.76	1:21.09 [4]	1:10.02 [2]	0:59.26 [3]	0:47.94 [1]	0:35.73 [1]	0:23.60 [1]	0:35.73	+3
		Jim Byrne		1200m	1200m	(0:11.07)	(0:10.76)	(0:11.32)	(0:12.21)	(0:12.13)	(0:11.32)		
5	3	NOTACLUEHOWORWHO	7	67.9	0:10.94	1:21.18 [5]	1:09.63 [12]	0:58.69 [10]	0:47.23 [9]	0:34.99 [9]	0:22.94 [10]	0:34.99	+3
		Cejay Graham		1200m	1200m	(0:11.55)	(0:10.94)	(0:11.46)	(0:12.24)	(0:12.05)	(0:11.37)		
6	9	FIRE LOVE	5	67.1	0:10.88	1:21.39 [6]	1:10.28 [3]	0:59.40 [4]	0:48.04 [3]	0:35.82 [2]	0:23.78 [2]	0:35.82	+6
		Robbie Dolan		1200m	1200m	(0:11.11)	(0:10.88)	(0:11.36)	(0:12.22)	(0:12.04)	(0:11.60)		
7	6	DULY ELECTED	1	Data was no		-:	-:	-:	-:	-:	-:	-),	
		Angela Jones		tracked for	this horse								
8	14	CLASSIQUE GAL	10	67.2	0:10.94	1:21.49 [8]	1:10.05 [9]	0:59.11 [8]	0:47.67 [7]	0:35.47 [7]	0:23.44 [6]	0:35.47	+6
		Samantha Collett		1200m	1200m	(0:11.44)	(0:10.94)	(0:11.44)	(0:12.20)	(0:12.03)	(0:11.39)		
9	13	STEAL THE FIELD	4	67.8	0:10.82	1:21.72 [9]	1:10.45 [6]	0:59.63 [5]	0:48.20 [4]	0:36.00 [4]	0:23.94 [4]	0:36.00	+3
		Melea Castle		1200m	1200m	(0:11.27)	(0:10.82)	(0:11.43)	(0:12.20)	(0:12.06)	(0:11.46)		
10	5	HE'S FOR THE GIRLS	15	66.5	0:10.88	1:21.73 [10]	1:09.93 [14]	0:59.05 [13]	0:47.63 [11]	0:35.43 [11]	0:23.37 [12]	0:35.43	+2
		Martin Harley		1200m	1200m	(0:11.80)	(0:10.88)	(0:11.42)	(0:12.20)	(0:12.06)	(0:11.41)		

Scratched: Reel Wild (#12), War Too All (#16), Up The Country (#17)

Report Created: Sat 10 February 2024 18:19 GMT+ (Note: Timing is based on position data)

[] Ranking at each section and finish .:-..- No data available at this section

NA No data available

SCN Saddle cloth number

DNF Did not finishDNT Did not track



Page 9/23



Race 5: CASCADE Class 1 Handicap - 1350m

10 February 2024 - 14:34



Track Rating: Soft 5, Weather: Fine, Rail Position: +0.5m Entire

Section Field						Overall 1:20.93 (0:11.00)	1200m 1:09.93 (0:10.82)	1000m 0:59.11 (0:11.33)	800m 0:47.78 (0:12.21)	600m 0:35.57 (0:12.13)	400m 0:23.44 (0:11.32)	Last 600m 0:00.00	
Rank	TAB	Horse/Jockey	Barrier	Top Speed [km/h]	Fastest Section								Distance Travelled [m]
11	7	COASTAL RAIDER	6	67.6	0:10.82	1:21.75 [11]	1:10.75 [1]	0:59.93 [2]	0:48.43 [2]	0:36.18 [2]	0:24.11 [3]	0:36.18	+8
		Andrew Mallyon		1200m	1200m	(0:11.00)	(0:10.82)	(0:11.50)	(0:12.25)	(0:12.07)	(0:11.58)		
12	4	ONE REASON	16	67.0	0:11.06	1:21.75 [12]	1:10.41 [7]	0:59.35 [9]	0:47.84 [8]	0:35.67 [8]	0:23.64 [8]	0:35.67	+8
		Les Tilley		1200m	1200m	(0:11.34)	(0:11.06)	(0:11.51)	(0:12.17)	(0:12.03)	(0:11.45)		
13	10	ILFRACOMBE KID	13	67.2	0:10.96	1:22.14 [13]	1:10.61 [11]	0:59.65 [11]	0:48.04 [12]	0:35.82 [12]	0:23.81 [11]	0:35.82	+5
		Kirk Matheson		1200m	1200m	(0:11.53)	(0:10.96)	(0:11.61)	(0:12.22)	(0:12.01)	(0:11.65)		
14	15	SUKICHE	12	65.6	0:11.20	1:22.36 [14]	1:10.73 [13]	0:59.53 [14]	0:48.03 [13]	0:35.82 [13]	0:23.96 [13]	0:35.82	+2
		Luke Tarrant		1200m	1200m	(0:11.63)	(0:11.20)	(0:11.50)	(0:12.21)	(0:11.86)	(0:11.60)		

Scratched: Reel Wild (#12), War Too All (#16), Up The Country (#17)



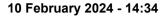


Ranking at each section and finish No data available at this section No data available





#### Race 5: CASCADE Class 1 Handicap - 1350m





Track Rating: Soft 5, Weather: Fine, Rail Position: +0.5m Entire

Section Field		5				200m 0:12.12 (0:12.12)			Last 600m 0:00.00	
Rank	TAB	B Horse/Jockey	Barrier	Top Speed [km/h]	Fastest Section	Margin	Margin			Distance Travelled [m]
1	8	THESECONDATPORTSEA	3	68.6	0:10.86	0:11.66 [6]	1:20.93		0:35.01	
		Damien Thornton		1200m	1200m	(0:11.66)				
2	2	QUOTHQUAN	14	66.2	0:11.17	0:11.42 [9]	0.34L		0:34.71	+5
		Jake Molloy		400m	1200m	(0:11.42)				
3	1	RUSSIAN MYSTIC	9	67.1	0:10.97	0:11.80 [5]	0.78L		0:35.12	+10
		Kyle Wilson-Taylor		1200m	1200m	(0:11.80)				
4	11	SOARING PHOENIX	2	67.9	0:10.76	0:12.28 [1]	0.94L		0:35.73	+3
		Jim Byrne		1200m	1200m	(0:12.28)				
5	3	NOTACLUEHOWORWHO	7	67.9	0:10.94	0:11.57 [10]	1.5L		0:34.99	+3
		Cejay Graham		1200m	1200m	(0:11.57)				
6	9	FIRE LOVE	5	67.1	0:10.88	0:12.18 [2]	2.72L		0:35.82	+6
		Robbie Dolan		1200m	1200m	(0:12.18)				
7	6	DULY ELECTED	1	Data was no	t able to be	-:,	3.06L		-;,	
		Angela Jones		tracked for	this horse					
8	14	CLASSIQUE GAL	10	67.2	0:10.94	0:12.05 [7]	3.34L		0:35.47	+6
		Samantha Collett		1200m	1200m	(0:12.05)				

4.69L

4.73L

Scratched: Reel Wild (#12), War Too All (#16), Up The Country (#17)

Report Created: Sat 10 February 2024 18:19 GMT+ (Note: Timing is based on position data)

15

67.8

1200m

66.5

1200m

0:10.82

1200m

0:10.88

1200m

[] Ranking at each section and finish

13 STEAL THE FIELD

Melea Castle

Martin Harley

10

NA

5 HE'S FOR THE GIRLS

No data available at this section

No data available

SCN Saddle cloth number
DNF Did not finish
DNT Did not track

0:12.48 [4]

(0:12.48)

0:11.96 [11]

(0:11.96)



0:36.00

0:35.43

Page 11/23

+3

+2



Race 5: CASCADE Class 1 Handicap - 1350m

10 February 2024 - 14:34



Track Rating: Soft 5, Weather: Fine, Rail Position: +0.5m Entire

Section		200m	Last 600m
Field Times		0:12.12 (0:12.12)	0:00.00
Rank TAB Horse/Jockey	Barrier Top Speed Fastest [km/h] Section	Margin	Dista Travelle
11 7 COASTAL RAIDER	6 67.6 0:10.82	0:12.53 [3] 4.84L	0:36.18 +8

Rank	IAB	Horse/Jockey	Barrier	[km/h]	Fastest Section		Margin		Distance Travelled [m]
11	7	COASTAL RAIDER	6	67.6	0:10.82	0:12.53 [3]	4.84L	0:36.4	18 +8
		Andrew Mallyon		1200m	1200m	(0:12.53)			
12	4	ONE REASON	16	67.0	0:11.06	0:12.19 [8]	4.85L	0:35.6	67 +8
		Les Tilley		1200m	1200m	(0:12.19)			
13	10	ILFRACOMBE KID	13	67.2	0:10.96	0:12.16 [12]	7.14L	0:35.8	32 +5
		Kirk Matheson		1200m	1200m	(0:12.16)			
14	15	SUKICHE	12	65.6	0:11.20	0:12.36 [13]	8.41L	0:35.8	32 +2
		Luke Tarrant		1200m	1200m	(0:12.36)			

Scratched: Reel Wild (#12), War Too All (#16), Up The Country (#17)

Page 12/23

No data available

NA



#### Race 6: GIRLS DAY OUT ON SALE NOW Class 3 Handicap - 1200m



10 February 2024 - 15:09

Track Rating: Soft 5, Weather: Fine, Rail Position: +0.5m Entire

Section Field		5				Overall 1:10.71 (0:13.27)	1000m 0:57.44 (0:10.78)	800m 0:46.66 (0:11.71)	600m 0:34.95 (0:11.80)	400m 0:23.15 (0:11.25)	200m 0:11.90 (0:11.90)		Last 600m 0:34.95	
Rank	TAE	Horse/Jockey	Barrier	Top Speed [km/h]	Fastest Section							Margin		Distance Travelled [m]
1	10	STRAPPARSI	6	68.7	0:10.95	1:10.71 [1]	0:57.29 [2]	0:46.34 [2]	0:34.69 [2]	0:22.90 [2]	0:11.68 [2]	1:10.71	0:34.69	
		Kyle Wilson-Taylor		1000m	1000m	(0:13.42)	(0:10.95)	(0:11.65)	(0:11.79)	(0:11.22)	(0:11.68)			
2	12	DIRTY DANCING	4	67.2	0:10.99	1:10.71 [2]	0:56.79 [7]	0:45.73 [6]	0:34.17 [6]	0:22.43 [6]	0:11.44 [5]	0.04L	0:34.17	+3
		Jake Bayliss		1000m	400m	(0:13.92)	(0:11.06)	(0:11.56)	(0:11.74)	(0:10.99)	(0:11.44)			
3	3	PARTY SPIRIT	7	69.6	0:10.78	1:10.79 [3]	0:57.52 [1]	0:46.74 [1]	0:35.03 [1]	0:23.23 [1]	0:11.98 [1]	0.5L	0:35.03	+0
		Damien Thornton		Overall	1000m	(0:13.27)	(0:10.78)	(0:11.71)	(0:11.80)	(0:11.25)	(0:11.98)			
4	2	JOHN RAMBO	9	68.7	0:10.92	1:10.80 [4]	0:56.60 [10]	0:45.56 [10]	0:34.08 [8]	0:22.24 [10]	0:11.32 [9]	0.57L	0:34.08	+10
		Ryan Maloney		400m	400m	(0:14.20)	(0:11.04)	(0:11.48)	(0:11.84)	(0:10.92)	(0:11.32)			
5	11	AMATHUBA	8	67.8	0:10.94	1:10.92 [5]	0:56.84 [8]	0:45.77 [8]	0:34.17 [9]	0:22.44 [8]	0:11.50 [7]	1.25L	0:34.17	+6
		Angela Jones		400m	400m	(0:14.08)	(0:11.07)	(0:11.60)	(0:11.73)	(0:10.94)	(0:11.50)			
6	6	CARRIBEAN KING	3	67.4	0:11.06	1:10.96 [6]	0:57.07 [6]	0:45.92 [7]	0:34.29 [7]	0:22.58 [7]	0:11.52 [8]	1.47L	0:34.29	-2
		Martin Harley		1000m	400m	(0:13.89)	(0:11.15)	(0:11.63)	(0:11.71)	(0:11.06)	(0:11.52)			
7	15	JUKEBOX GLOW	14	67.6	0:10.93	1:11.00 [7]	0:56.51 [13]	0:45.42 [13]	0:33.94 [13]	0:22.23 [13]	0:11.30 [13]	1.73L	0:33.94	+6
		Robbie Dolan		400m	400m	(0:14.49)	(0:11.09)	(0:11.48)	(0:11.71)	(0:10.93)	(0:11.30)			
8	1	TREPORTI	5	67.1	0:10.95	1:11.02 [8]	0:56.94 [9]	0:45.80 [9]	0:34.22 [10]	0:22.48 [9]	0:11.53 [10]	1.84L	0:34.22	+2
		Jake Molloy		1000m	400m	(0:14.08)	(0:11.14)	(0:11.58)	(0:11.74)	(0:10.95)	(0:11.53)			
9	5	NAVAL TRADER	12	68.3	0:10.77	1:11.09 [9]	0:56.72 [11]	0:45.69 [11]	0:34.11 [11]	0:22.33 [12]	0:11.56 [11]	2.25L	0:34.11	+5
		Justin Huxtable		400m	400m	(0:14.37)	(0:11.03)	(0:11.58)	(0:11.78)	(0:10.77)	(0:11.56)			
10	8	DAMO DAYZ	1	66.6	0:11.03	1:11.24 [10]	0:57.55 [4]	0:46.46 [5]	0:34.83 [5]	0:23.02 [5]	0:11.99 [4]	3.16L	0:34.83	+0
		James Orman		400m	400m	(0:13.69)	(0:11.09)	(0:11.63)	(0:11.81)	(0:11.03)	(0:11.99)			

Scratched: Rose Of Shiraz (#9), Billy's Bro (#4)

Report Created: Sat 10 February 2024 18:19 GMT+ (Note: Timing is based on position data)

[] Ranking at each section and finish .:-..- No data available at this section

No data available

NA

SCN Saddle cloth number
DNF Did not finish

**DNT** Did not track



Page 13/23



#### Race 6: GIRLS DAY OUT ON SALE NOW Class 3 Handicap - 1200m



10 February 2024 - 15:09

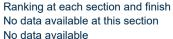
Track Rating: Soft 5, Weather: Fine, Rail Position: +0.5m Entire

Section Field		s				Overall 1:10.71 (0:13.27)	1000m 0:57.44 (0:10.78)	800m 0:46.66 (0:11.71)	600m 0:34.95 (0:11.80)	400m 0:23.15 (0:11.25)	200m 0:11.90 (0:11.90)		Last 600m 0:34.95	
Rank	TAB	Horse/Jockey	Barrier	Top Speed [km/h]	Fastest Section							Margin		Distance Travelled [m]
11	13	MOSKEETA	2	67.5	0:10.99	1:11.27 [11]	0:57.54 [5]	0:46.55 [4]	0:35.05 [3]	0:23.30 [3]	0:12.18 [3]	3.32L	0:35.05	+2
		Adin Thompson		1000m	1000m	(0:13.73)	(0:10.99)	(0:11.50)	(0:11.75)	(0:11.12)	(0:12.18)			
12	14	AIRSTRIKE	11	67.2	0:10.95	1:11.42 [12]	0:57.01 [12]	0:45.94 [12]	0:34.39 [12]	0:22.67 [11]	0:11.72 [12]	4.17L	0:34.39	+2
		Madeleine Wishart		1000m	400m	(0:14.41)	(0:11.07)	(0:11.55)	(0:11.72)	(0:10.95)	(0:11.72)			
13	7	CLOVER'S PRINCE	15	67.8	0:11.03	1:11.61 [13]	0:58.14 [3]	0:47.11 [3]	0:35.32 [4]	0:23.49 [4]	0:12.21 [6]	5.32L	0:35.32	+4
		Cejay Graham		1000m	1000m	(0:13.47)	(0:11.03)	(0:11.79)	(0:11.83)	(0:11.28)	(0:12.21)			

Scratched: Rose Of Shiraz (#9), Billy's Bro (#4)

Report Created: Sat 10 February 2024 18:19 GMT+ (Note: Timing is based on position data)









#### Race 7: SKY RACING BENCHMARK 85 Handicap - 1200m

10 February 2024 - 15:47



Track Rating: Soft 5, Weather: Fine, Rail Position: +0.5m Entire

Section Field		5				Overall 1:10.36 (0:13.03)	1000m 0:57.33 (0:10.35)	800m 0:46.98 (0:11.47)	600m 0:35.51 (0:11.70)	400m 0:23.81 (0:11.43)	200m 0:12.38 (0:12.38)		Last 600m 0:35.51	
Rank	TAB	3 Horse/Jockey	Barrier	Top Speed [km/h]	Fastest Section							Margin		Distance Travelled [m]
1	5	NORTHERN EXPRESS	1	69.5	0:10.75	1:10.36 [1]	0:57.18 [3]	0:46.43 [4]	0:35.13 [3]	0:23.30 [5]	0:11.94 [4]	1:10.36	0:35.13	
		Taylor Marshall		1000m	1000m	(0:13.18)	(0:10.75)	(0:11.30)	(0:11.83)	(0:11.36)	(0:11.94)			
2	10	MAHBABY	9	69.2	0:10.77	1:10.46 [2]	0:56.82 [8]	0:46.05 [8]	0:34.88 [7]	0:23.26 [7]	0:11.89 [5]	0.54L	0:34.88	-5
		Kyle Wilson-Taylor		Overall	1000m	(0:13.64)	(0:10.77)	(0:11.17)	(0:11.62)	(0:11.37)	(0:11.89)			
3	3	ENTERPRISE POMME	12	71.7	0:10.35	1:10.50 [3]	0:57.47 [1]	0:47.12 [1]	0:35.65 [1]	0:23.95 [1]	0:12.52 [1]	0.8L	0:35.65	-6
		Boris Thornton		1000m	1000m	(0:13.03)	(0:10.35)	(0:11.47)	(0:11.70)	(0:11.43)	(0:12.52)			
4	11	CRAZY TRAIN	8	67.8	0:10.84	1:10.52 [4]	0:56.88 [8]	0:46.04 [9]	0:34.69 [9]	0:23.22 [8]	0:11.79 [7]	0.89L	0:34.69	-5
		Andrew Mallyon		1000m	1000m	(0:13.64)	(0:10.84)	(0:11.35)	(0:11.47)	(0:11.43)	(0:11.79)			
5	12	JAYANTHI	3	70.1	0:10.59	1:10.77 [5]	0:57.35 [6]	0:46.76 [6]	0:35.52 [5]	0:23.75 [4]	0:12.40 [3]	2.41L	0:35.52	-1
		Nikita Beriman		1000m	1000m	(0:13.42)	(0:10.59)	(0:11.24)	(0:11.77)	(0:11.35)	(0:12.40)			
6	2	LA AMIGO	5	69.9	0:10.60	1:10.93 [6]	0:57.79 [2]	0:47.19 [2]	0:35.98 [2]	0:24.27 [2]	0:12.76 [2]	3.3L	0:35.98	+1
		Mark Du Plessis		1000m	1000m	(0:13.14)	(0:10.60)	(0:11.21)	(0:11.71)	(0:11.51)	(0:12.76)			
7	1	CONSTANT FLIGHT	4	69.2	0:10.71	1:11.09 [7]	0:57.54 [7]	0:46.83 [7]	0:35.45 [8]	0:23.73 [9]	0:12.03 [9]	4.24L	0:35.45	-2
		Jake Molloy		1000m	1000m	(0:13.55)	(0:10.71)	(0:11.38)	(0:11.72)	(0:11.70)	(0:12.03)			
8	4	LASTING KISS	2	68.6	0:10.72	1:11.38 [8]	0:58.11 [5]	0:47.39 [5]	0:35.96 [6]	0:24.22 [6]	0:12.45 [8]	5.99L	0:35.96	+0
		Jake Bayliss		Overall	1000m	(0:13.27)	(0:10.72)	(0:11.43)	(0:11.74)	(0:11.77)	(0:12.45)			
9	7	RISING	6	68.0	0:10.74	1:11.96 [9]	0:58.77 [4]	0:48.03 [3]	0:36.71 [4]	0:25.05 [3]	0:13.26 [6]	9.36L	0:36.71	-5
		Justin Huxtable		Overall	1000m	(0:13.19)	(0:10.74)	(0:11.32)	(0:11.66)	(0:11.79)	(0:13.26)			

Scratched: Brad (#8), Rejoiced (#6), Perseids (#9), Awol (#13)

Report Created: Sat 10 February 2024 18:19 GMT+ (Note: Timing is based on position data)

[] Ranking at each section and finish .:-..- No data available at this section

NA

No data available at this section. No data available





Race 8: XXXX BENCHMARK 78 Handicap - 1600m

10 February 2024 - 16:28



Track Rating: Soft 6, Weather: Fine, Rail Position: +0.5m Entire

Section Field		i.				Overall 1:36.83 (0:13.42)	1400m 1:23.41 (0:10.74)	1200m 1:12.67 (0:11.55)	1000m 1:01.12 (0:12.55)	800m 0:48.57 (0:12.50)	600m 0:36.07 (0:12.18)	400m 0:23.89 (0:11.59)	Last 600m 0:36.07	
Rank	TAB	Horse/Jockey	Barrier	Top Speed [km/h]	Fastest Section									Distance Travelled [m]
1	5	ANYTHINK GOES	7	66.8	0:10.89	1:36.83 [1]	1:23.10 [3]	1:12.21 [3]	1:00.70 [3]	0:48.16 [3]	0:35.73 [3]	0:23.89 [1]	0:35.73	
		James Orman		Overall	1400m	(0:13.73)	(0:10.89)	(0:11.51)	(0:12.54)	(0:12.43)	(0:11.84)	(0:11.59)		
2	2	WAIRERE FALLS	12	65.7	0:11.14	1:36.86 [2]	1:22.16 [10]	1:10.64 [10]	0:59.50 [10]	0:47.19 [10]	0:34.70 [10]	0:23.12 [10]	0:34.70	+6
		Tahlia Fenlon		400m	1200m	(0:14.70)	(0:11.52)	(0:11.14)	(0:12.31)	(0:12.49)	(0:11.58)	(0:11.34)		
3	12	REDWOOD SHADOW	4	65.9	0:11.15	1:36.95 [3]	1:22.54 [9]	1:11.12 [9]	0:59.97 [9]	0:47.50 [9]	0:35.00 [9]	0:23.29 [9]	0:35.00	+9
		Ryan Maloney		1200m	1200m	(0:14.41)	(0:11.42)	(0:11.15)	(0:12.47)	(0:12.50)	(0:11.71)	(0:11.50)		
4	14	LAST CHANCE SALOON	2	64.7	0:11.33	1:37.20 [4]	1:23.20 [6]	1:11.75 [7]	1:00.42 [7]	0:48.08 [6]	0:35.59 [6]	0:23.69 [8]	0:35.59	+4
		Michael Rodd		Overall	1200m	(0:14.00)	(0:11.45)	(0:11.33)	(0:12.34)	(0:12.49)	(0:11.90)	(0:11.48)		
5	7	MOB BUSTER	5	65.3	0:11.18	1:37.28 [5]	1:23.12 [7]	1:11.94 [6]	1:00.63 [6]	0:48.10 [7]	0:35.64 [7]	0:23.89 [4]	0:35.64	+7
		Boris Thornton		1400m	1400m	(0:14.16)	(0:11.18)	(0:11.31)	(0:12.53)	(0:12.46)	(0:11.75)	(0:11.64)		
6	8	PENTITO	3	66.0	0:11.02	1:37.32 [6]	1:23.38 [5]	1:12.36 [4]	1:00.95 [4]	0:48.37 [4]	0:35.95 [4]	0:23.97 [3]	0:35.95	+9
		Taylor Marshall		1400m	1400m	(0:13.94)	(0:11.02)	(0:11.41)	(0:12.58)	(0:12.42)	(0:11.98)	(0:11.64)		
7	3	AVENUE OF STARS	11	67.0	0:11.08	1:37.81 [7]	1:23.93 [4]	1:12.85 [5]	1:01.39 [5]	0:48.84 [5]	0:36.38 [5]	0:24.35 [7]	0:36.38	+8
		Yvette Lewis		1400m	1400m	(0:13.88)	(0:11.08)	(0:11.46)	(0:12.55)	(0:12.46)	(0:12.03)	(0:11.81)		
8	6	COCOBREW EXPRESS	9	68.9	0:10.72	1:37.82 [8]	1:24.37 [2]	1:13.65 [2]	1:01.91 [2]	0:49.41 [2]	0:36.93 [2]	0:24.81 [2]	0:36.93	+9
		Samantha Collett		Overall	1400m	(0:13.45)	(0:10.72)	(0:11.74)	(0:12.50)	(0:12.48)	(0:12.12)	(0:11.88)		
9	1	STUCK WITH YOU	1	64.7	0:11.30	1:38.17 [9]	1:23.99 [8]	1:12.56 [8]	1:01.26 [8]	0:48.85 [8]	0:36.42 [8]	0:24.71 [6]	0:36.42	+1
		Jake Molloy		1400m	1200m	(0:14.18)	(0:11.43)	(0:11.30)	(0:12.41)	(0:12.43)	(0:11.71)	(0:11.97)		
10	16	NO GOING BACK	10	69.7	0:10.74	1:44.29 [10]	1:30.87 [1]	1:20.13 [1]	1:08.58 [1]	0:56.03 [1]	0:43.53 [1]	0:30.84 [5]	0:43.53	+4
		Melea Castle		1400m	1400m	(0:13.42)	(0:10.74)	(0:11.55)	(0:12.55)	(0:12.50)	(0:12.69)	(0:13.86)		

Scratched: Southern Stock (#4), So Dapper (#10), Granite Prince (#13), Olympic Class (#11), Beckford (#15), Butch'n'bugs (#9)

DNT

Report Created: Sat 10 February 2024 18:19 GMT+ (Note: Timing is based on position data)

[] Ranking at each section and finish No data available at this section

No data available NA

SCN Saddle cloth number DNF Did not finish Did not track

Page 16/23



Race 8: XXXX BENCHMARK 78 Handicap - 1600m

10 February 2024 - 16:28



Track Rating: Soft 6, Weather: Fine, Rail Position: +0.5m Entire

 
 Section
 200m
 Last 600m

 Field Times
 0:12.30 (0:12.30)
 0:36.07

Rank	TAB	B Horse/Jockey	Barrier	Top Speed [km/h]	Fastest Section		Margin		Distance Travelled [m]
1	5	ANYTHINK GOES	7	66.8	0:10.89	0:12.30 [1]	1:36.83	0:35.73	
		James Orman		Overall	1400m	(0:12.30)			
2	2	WAIRERE FALLS	12	65.7	0:11.14	0:11.78 [6]	0.17L	0:34.70	+6
		Tahlia Fenlon		400m	1200m	(0:11.78)			
3	12	REDWOOD SHADOW	4	65.9	0:11.15	0:11.79 [7]	0.7L	0:35.00	+9
		Ryan Maloney		1200m	1200m	(0:11.79)			
4	14	LAST CHANCE SALOON	2	64.7	0:11.33	0:12.21 [3]	2.21L	0:35.59	+4
		Michael Rodd		Overall	1200m	(0:12.21)			
5	7	MOB BUSTER	5	65.3	0:11.18	0:12.25 [5]	2.65L	0:35.64	+7
		Boris Thornton		1400m	1400m	(0:12.25)			
6	8	PENTITO	3	66.0	0:11.02	0:12.33 [4]	2.9L	0:35.95	+9
		Taylor Marshall		1400m	1400m	(0:12.33)			
7	3	AVENUE OF STARS	11	67.0	0:11.08	0:12.54 [8]	5.8L	0:36.38	+8
		Yvette Lewis		1400m	1400m	(0:12.54)			
8	6	COCOBREW EXPRESS	9	68.9	0:10.72	0:12.93 [2]	5.82L	0:36.93	+9
		Samantha Collett		Overall	1400m	(0:12.93)			
9	1	STUCK WITH YOU	1	64.7	0:11.30	0:12.74 [9]	7.88L	0:36.42	+1
		Jake Molloy		1400m	1200m	(0:12.74)			
10	16	NO GOING BACK	10	69.7	0:10.74	0:16.98 [10]	43.87L	0:43.53	+4
		Melea Castle		1400m	1400m	(0:16.98)			

Scratched: Southern Stock (#4), So Dapper (#10), Granite Prince (#13), Olympic Class (#11), Beckford (#15), Butch'n'bugs (#9)

Report Created: Sat 10 February 2024 18:19 GMT+ (Note: Timing is based on position data)

[] Ranking at each section and finish .:-..- No data available at this section

NA No data available

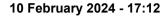
SCN Saddle cloth number
DNF Did not finish
DNT Did not track



Page 17/23



#### Race 9: BECOME A MEMBER OPEN Handicap - 1350m





Track Rating: Soft 6, Weather: Fine, Rail Position: +0.5m Entire

Section Field						Overall 1:19.75 (0:11.00)	1200m 1:08.75 (0:10.77)	1000m 0:57.98 (0:11.45)	800m 0:46.53 (0:11.85)	600m 0:34.68 (0:11.39)	400m 0:23.29 (0:11.49)	Last 600m 0:34.68	
Rank	TAB	Horse/Jockey	Barrier	Top Speed [km/h]	Fastest Section								Distance Travelled [m]
1	11	NEVER NO MORE	8	67.8	0:10.85	1:19.75 [1]	1:08.26 [10]	0:57.02 [11]	0:45.44 [12]	0:33.71 [12]	0:22.29 [12]	0:33.71	
		Jake Bayliss		400m	400m	(0:11.49)	(0:11.24)	(0:11.58)	(0:11.73)	(0:11.42)	(0:10.85)		
2	7	THE ELANORA	10	66.2	0:11.03	1:19.77 [2]	1:08.28 [11]	0:57.25 [10]	0:45.80 [9]	0:34.08 [9]	0:22.60 [9]	0:34.08	+2
		Taylor Marshall		400m	1200m	(0:11.49)	(0:11.03)	(0:11.45)	(0:11.72)	(0:11.48)	(0:11.09)		
3	4	LEGAL ESPRIT	11	67.3	0:10.97	1:20.21 [3]	1:08.83 [9]	0:57.86 [8]	0:46.39 [8]	0:34.64 [8]	0:23.17 [8]	0:34.64	+1
		Michael Cahill		1200m	1200m	(0:11.38)	(0:10.97)	(0:11.47)	(0:11.75)	(0:11.47)	(0:11.18)		
4	1	OSCAR ZULU	5	67.0	0:10.88	1:20.31 [4]	1:09.13 [4]	0:58.25 [4]	0:46.83 [4]	0:34.98 [3]	0:23.52 [3]	0:34.98	-1
		Damien Thornton		1200m	1200m	(0:11.18)	(0:10.88)	(0:11.42)	(0:11.85)	(0:11.46)	(0:11.31)		
5	3	BOOM TORQUE	12	68.6	0:10.73	1:20.31 [5]	1:09.13 [3]	0:58.40 [2]	0:46.89 [3]	0:34.93 [4]	0:23.57 [2]	0:34.93	-2
		James Orman		1200m	1200m	(0:11.18)	(0:10.73)	(0:11.51)	(0:11.96)	(0:11.36)	(0:11.21)		
6	12	WAPITI	2	67.0	0:10.96	1:20.49 [6]	1:09.21 [7]	0:58.25 [7]	0:46.77 [7]	0:34.97 [7]	0:23.49 [7]	0:34.97	-5
		Nikita Beriman		1200m	1200m	(0:11.28)	(0:10.96)	(0:11.48)	(0:11.80)	(0:11.48)	(0:11.28)		
7	10	MONTENEGRO MAN	7	68.5	0:10.77	1:20.60 [7]	1:09.60 [1]	0:58.83 [1]	0:47.38 [1]	0:35.53 [1]	0:24.14 [1]	0:35.53	-7
		Cejay Graham		1200m	1200m	(0:11.00)	(0:10.77)	(0:11.45)	(0:11.85)	(0:11.39)	(0:11.50)		
8	14	DON'T STOP	14	68.1	0:10.74	1:20.68 [8]	1:09.44 [5]	0:58.70 [3]	0:47.32 [2]	0:35.41 [2]	0:23.70 [6]	0:35.41	+3
		Mark Du Plessis		1200m	1200m	(0:11.24)	(0:10.74)	(0:11.38)	(0:11.91)	(0:11.71)	(0:11.42)		
9	5	ROMAN AUREUS	4	65.9	0:11.10	1:20.72 [9]	1:09.37 [8]	0:58.21 [9]	0:46.65 [10]	0:34.83 [10]	0:23.38 [10]	0:34.83	-2
		Samantha Collett		400m	400m	(0:11.35)	(0:11.16)	(0:11.56)	(0:11.82)	(0:11.45)	(0:11.10)		
10	8	ANIMATE	6	66.5	0:10.96	1:20.72 [10]	1:09.47 [6]	0:58.51 [6]	0:47.05 [6]	0:35.26 [6]	0:23.76 [4]	0:35.26	-2
		Jim Byrne		1200m	1200m	(0:11.25)	(0:10.96)	(0:11.46)	(0:11.79)	(0:11.50)	(0:11.33)		

Scratched: Kinloch (#2), Constant Flight (#6)

Report Created: Sat 10 February 2024 18:19 GMT+ (Note: Timing is based on position data)

[] Ranking at each section and finish .:-..- No data available at this section

No data available

NA

SCN Saddle cloth number
DNF Did not finish

DNF Did not finish

DNT Did not track



Page 18/23



#### Race 9: BECOME A MEMBER OPEN Handicap - 1350m



10 February 2024 - 17:12

Track Rating: Soft 6, Weather: Fine, Rail Position: +0.5m Entire

Section Field		÷				Overall 1:19.75 (0:11.00)	1200m 1:08.75 (0:10.77)	1000m 0:57.98 (0:11.45)	800m 0:46.53 (0:11.85)	600m 0:34.68 (0:11.39)	400m 0:23.29 (0:11.49)	Last 600m 0:34.68	
Rank	TAB	Horse/Jockey	Barrier	Top Speed [km/h]	Fastest Section								Distance Travelled [m]
11	9	HATCHET	1	67.8	0:10.92	1:20.81 [11]	1:09.65 [2]	0:58.73 [5]	0:47.27 [5]	0:35.36 [5]	0:23.84 [5]	0:35.36	-6
		Kyle Wilson-Taylor		1200m	1200m	(0:11.16)	(0:10.92)	(0:11.46)	(0:11.91)	(0:11.52)	(0:11.28)		
12	13	HOT SPRING GOLD	3	66.0	0:11.01	1:20.84 [12]	1:09.12 [13]	0:58.11 [12]	0:46.64 [11]	0:34.84 [11]	0:23.40 [11]	0:34.84	-7
		Robbie Dolan		1200m	1200m	(0:11.72)	(0:11.01)	(0:11.47)	(0:11.80)	(0:11.44)	(0:11.16)		
13	15	BAANONE	9	65.8	0:11.07	1:21.01 [13]	1:09.33 [12]	0:58.19 [13]	0:46.60 [13]	0:34.86 [13]	0:23.40 [13]	0:34.86	-4
		Angela Jones		400m	400m	(0:11.68)	(0:11.14)	(0:11.59)	(0:11.74)	(0:11.46)	(0:11.07)		

Scratched: Kinloch (#2), Constant Flight (#6)

Report Created: Sat 10 February 2024 18:19 GMT+ (Note: Timing is based on position data)



Ranking at each section and finish No data available at this section No data available





#### Race 9: BECOME A MEMBER OPEN Handicap - 1350m

10 February 2024 - 17:12



Track Rating: Soft 6, Weather: Fine, Rail Position: +0.5m Entire

 
 Section
 200m
 Last 600m

 Field Times
 0:11.80 (0:11.80)
 0:34.68

Rank	TAB	B Horse/Jockey	Barrier	Top Speed [km/h]	Fastest Section		Margin		Distance Travelled [m]
1	11	NEVER NO MORE	8	67.8	0:10.85	0:11.44 [9]	1:19.75	0:33.71	
		Jake Bayliss		400m	400m	(0:11.44)			
2	7	THE ELANORA	10	66.2	0:11.03	0:11.51 [6]	0.17L	0:34.08	+2
		Taylor Marshall		400m	1200m	(0:11.51)			
3	4	LEGAL ESPRIT	11	67.3	0:10.97	0:11.99 [4]	2.75L	0:34.64	+1
		Michael Cahill		1200m	1200m	(0:11.99)			
4	1	OSCAR ZULU	5	67.0	0:10.88	0:12.21 [3]	3.33L	0:34.98	-1
		Damien Thornton		1200m	1200m	(0:12.21)			
5	3	BOOM TORQUE	12	68.6	0:10.73	0:12.36 [1]	3.33L	0:34.93	-2
		James Orman		1200m	1200m	(0:12.36)			
6	12	WAPITI	2	67.0	0:10.96	0:12.21 [7]	4.38L	0:34.97	-5
		Nikita Beriman		1200m	1200m	(0:12.21)			
7	10	MONTENEGRO MAN	7	68.5	0:10.77	0:12.64 [2]	5L	0:35.53	-7
		Cejay Graham		1200m	1200m	(0:12.64)			
8	14	DON'T STOP	14	68.1	0:10.74	0:12.28 [10]	5.49L	0:35.41	+3
		Mark Du Plessis		1200m	1200m	(0:12.28)			
9	5	ROMAN AUREUS	4	65.9	0:11.10	0:12.28 [11]	5.72L	0:34.83	-2
		Samantha Collett		400m	400m	(0:12.28)			
10	8	ANIMATE	6	66.5	0:10.96	0:12.43 [8]	5.74L	0:35.26	-2
		Jim Byrne		1200m	1200m	(0:12.43)			

Scratched: Kinloch (#2), Constant Flight (#6)

Report Created: Sat 10 February 2024 18:19 GMT+ (Note: Timing is based on position data)

[] Ranking at each section and finish
---- No data available at this section

NA

No data available at this section No data available





#### Race 9: BECOME A MEMBER OPEN Handicap - 1350m

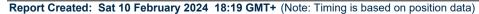
10 February 2024 - 17:12



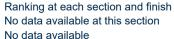
Track Rating: Soft 6, Weather: Fine, Rail Position: +0.5m Entire

Section Field		5				200m 0:11.80 (0:11.80)			Last 600m 0:34.68	
Rank	TAB	B Horse/Jockey	Barrier	Top Speed [km/h]	Fastest Section		Margin			Distance Travelled [m]
11	9	HATCHET	1	67.8	0:10.92	0:12.56 [5]	6.24L		0:35.36	-6
		Kyle Wilson-Taylor		1200m	1200m	(0:12.56)				
12	13	HOT SPRING GOLD	3	66.0	0:11.01	0:12.24 [12]	6.42L		0:34.84	-7
		Robbie Dolan		1200m	1200m	(0:12.24)				
13	15	BAANONE	9	65.8	0:11.07	0:12.33 [13]	7.46L		0:34.86	-4
		Angela Jones		400m	400m	(0:12.33)				

Scratched: Kinloch (#2), Constant Flight (#6)









Page 21/23



# Race 10: LADBROKES RACING CLUB BENCHMARK 78 Handicap (4YO only QTIS bonuses applicable) - 1350m 10 February 2024 - 17:51

BRISBANE RACING CLUB

Track Rating: Soft 6, Weather: Fine, Rail Position: +0.5m Entire

Section Field	Γimes					Overall 1:20.64 (0:10.87)	1200m 1:09.77 (0:11.05)	1000m 0:58.72 (0:11.15)	800m 0:47.57 (0:11.77)	600m 0:35.80 (0:12.13)	400m 0:23.67 (0:11.46)	Last 600m 0:35.80	
Rank	TAB	Horse/Jockey	Barrier	Top Speed [km/h]	Fastest Section								Distance Travelled [m]
1	4	VIMINELE	8	65.8	0:11.23	1:20.64 [1]	1:09.41 [5]	0:57.95 [6]	0:46.39 [6]	0:34.78 [7]	0:23.21 [7]	0:34.78	
		Jake Bayliss		400m	Overall	(0:11.23)	(0:11.46)	(0:11.56)	(0:11.61)	(0:11.57)	(0:11.26)		
2	7	CORFE CASTLE	4	64.6	0:11.01	1:20.78 [2]	1:09.77 [3]	0:58.41 [3]	0:46.95 [3]	0:35.27 [3]	0:23.78 [2]	0:35.27	-1
		James Orman		400m	Overall	(0:11.01)	(0:11.36)	(0:11.46)	(0:11.68)	(0:11.49)	(0:11.43)		
3	12	HELLAVADANCER	6	64.5	0:11.13	1:20.87 [3]	1:09.74 [4]	0:58.42 [4]	0:46.89 [4]	0:35.30 [4]	0:23.70 [4]	0:35.30	+1
		Andrew Mallyon		1200m	Overall	(0:11.13)	(0:11.32)	(0:11.53)	(0:11.59)	(0:11.60)	(0:11.49)		
4	1	HOLLYWOOD NORTH	13	65.0	0:11.32	1:20.99 [4]	1:09.42 [9]	0:58.02 [8]	0:46.45 [8]	0:34.86 [8]	0:23.39 [8]	0:34.86	+0
		Jake Molloy		1200m	400m	(0:11.57)	(0:11.40)	(0:11.57)	(0:11.59)	(0:11.47)	(0:11.32)		
5	15	MAGIC IN ME	7	66.3	0:10.87	1:21.07 [5]	1:10.20 [1]	0:59.15 [1]	0:48.00 [1]	0:36.23 [1]	0:24.10 [1]	0:36.23	+1
		Jim Byrne		1200m	Overall	(0:10.87)	(0:11.05)	(0:11.15)	(0:11.77)	(0:12.13)	(0:11.69)		
6	9	HARLEQUIN FIELD	11	64.3	0:11.28	1:21.36 [6]	1:10.08 [6]	0:58.67 [7]	0:47.08 [7]	0:35.54 [6]	0:24.06 [5]	0:35.54	+2
		Ryan Maloney		1200m	Overall	(0:11.28)	(0:11.41)	(0:11.59)	(0:11.54)	(0:11.48)	(0:11.56)		
7	11	AWOL	9	66.2	0:11.00	1:21.41 [7]	1:10.41 [2]	0:59.21 [2]	0:47.66 [2]	0:35.97 [2]	0:24.38 [3]	0:35.97	+6
		Cejay Graham		1200m	Overall	(0:11.00)	(0:11.20)	(0:11.55)	(0:11.69)	(0:11.59)	(0:11.68)		
8	14	PETUNIA	1	65.0	0:11.28	1:21.57 [8]	1:10.24 [7]	0:58.96 [5]	0:47.40 [5]	0:35.84 [5]	0:24.22 [6]	0:35.84	-1
		Kyle Wilson-Taylor		1200m	1200m	(0:11.33)	(0:11.28)	(0:11.56)	(0:11.56)	(0:11.62)	(0:11.53)		
9	10	TEXAS	2	65.1	0:11.34	1:21.74 [9]	1:10.02 [10]	0:58.68 [9]	0:47.14 [9]	0:35.56 [10]	0:24.09 [9]	0:35.56	-5
		Marnu Potgieter		1200m	1200m	(0:11.72)	(0:11.34)	(0:11.54)	(0:11.58)	(0:11.47)	(0:11.51)		
10	2	BRAD	12	64.7	0:11.44	1:21.96 [10]	1:10.43 [8]	0:58.90 [10]	0:47.29 [10]	0:35.81 [9]	0:24.16 [10]	0:35.81	+1
		Yvette Lewis		600m	400m	(0:11.53)	(0:11.53)	(0:11.61)	(0:11.48)	(0:11.65)	(0:11.44)		

Scratched: The Tyler (#5), Holstein (#3), Patton (#8), Aton Of Delight (#6), Last Chance Saloon (#13)

Report Created: Sat 10 February 2024 18:19 GMT+ (Note: Timing is based on position data)

[] Ranking at each section and finish .:-..- No data available at this section

NA No data available

SCN Saddle cloth number
DNF Did not finish
DNT Did not track

data processed by TRIPLESDATA

Page 22/23



# Race 10: LADBROKES RACING CLUB BENCHMARK 78 Handicap (4YO only QTIS bonuses applicable) - 1350m 10 February 2024 - 17:51



Track Rating: Soft 6, Weather: Fine, Rail Position: +0.5m Entire

 
 Section
 200m
 Last 600m

 Field Times
 0:12.21 (0:12.21)
 0:35.80

Rank	TAB	B Horse/Jockey	Barrier	Top Speed [km/h]	Fastest Section		Margin		Distance Travelled [m]
1	4	VIMINELE	8	65.8	0:11.23	0:11.95 [4]	1:20.64	0:34.78	
		Jake Bayliss		400m	Overall	(0:11.95)			
2	7	CORFE CASTLE	4	64.6	0:11.01	0:12.35 [1]	0.86L	0:35.27	-1
		James Orman		400m	Overall	(0:12.35)			
3	12	HELLAVADANCER	6	64.5	0:11.13	0:12.21 [2]	1.39L	0:35.30	+1
		Andrew Mallyon		1200m	Overall	(0:12.21)			
4	1	HOLLYWOOD NORTH	13	65.0	0:11.32	0:12.07 [8]	2.08L	0:34.86	+0
		Jake Molloy		1200m	400m	(0:12.07)			
5	15	MAGIC IN ME	7	66.3	0:10.87	0:12.41 [3]	2.56L	0:36.23	+1
		Jim Byrne		1200m	Overall	(0:12.41)			
6	9	HARLEQUIN FIELD	11	64.3	0:11.28	0:12.50 [6]	4.28L	0:35.54	+2
		Ryan Maloney		1200m	Overall	(0:12.50)			
7	11	AWOL	9	66.2	0:11.00	0:12.70 [5]	4.54L	0:35.97	+6
		Cejay Graham		1200m	Overall	(0:12.70)			
8	14	PETUNIA	1	65.0	0:11.28	0:12.69 [7]	5.5L	0:35.84	-1
		Kyle Wilson-Taylor		1200m	1200m	(0:12.69)			
9	10	TEXAS	2	65.1	0:11.34	0:12.58 [9]	6.47L	0:35.56	-5
		Marnu Potgieter		1200m	1200m	(0:12.58)			
10	2	BRAD	12	64.7	0:11.44	0:12.72 [10]	7.76L	0:35.81	+1
		Yvette Lewis		600m	400m	(0:12.72)			

Scratched: The Tyler (#5), Holstein (#3), Patton (#8), Aton Of Delight (#6), Last Chance Saloon (#13)

Report Created: Sat 10 February 2024 18:19 GMT+ (Note: Timing is based on position data)

[] Ranking at each section and finish .:-..- No data available at this section

NA No data available

SCN Saddle cloth number
DNF Did not finish
DNT Did not track



Page 23/23