

Race 1: STRADBROKE SEASON ON SALE NOW QTIS Two-Year-Old

Maiden Handicap - 1200m

14 February 2024 - 13:38



Track Rating: Good 4, Weather: Fine, Rail Position: +5 Entire

Section Field						Overall 1:10.40 (0:13.43)	1000m 0:56.97 (0:10.83)	800m 0:46.14 (0:11.23)	600m 0:34.91 (0:11.51)	400m 0:23.40 (0:11.31)	200m 0:12.09 (0:12.09)		Last 600m 0:34.91	
Rank	TAB	Horse/Jockey	Barrier	Top Speed [km/h]	Fastest Section							Margin		Distance Travelled [m]
1	6	APPELLANT	1	68.3	0:10.80	1:10.40 [1]	0:56.87 [3]	0:46.07 [3]	0:34.91 [1]	0:23.40 [1]	0:12.09 [1]	1:10.40	0:34.91	
		Damien Thornton		1000m	1000m	(0:13.53)	(0:10.80)	(0:11.16)	(0:11.51)	(0:11.31)	(0:12.09)			
2	8	CHAMPAGNE ROUGE	3	67.8	0:10.86	1:10.77 [2]	0:57.09 [5]	0:46.23 [4]	0:35.04 [4]	0:23.55 [3]	0:12.13 [2]	2.15L	0:35.04	+2
		Samantha Collett		1000m	1000m	(0:13.68)	(0:10.86)	(0:11.19)	(0:11.49)	(0:11.42)	(0:12.13)			
3	9	MISHY	4	68.6	0:10.83	1:11.06 [3]	0:57.30 [6]	0:46.47 [5]	0:35.19 [5]	0:23.80 [4]	0:12.34 [3]	3.87L	0:35.19	+5
		Jake Bayliss		1000m	1000m	(0:13.76)	(0:10.83)	(0:11.28)	(0:11.39)	(0:11.46)	(0:12.34)			
4	2	EXPLOSIVE TYCOON	7	69.4	0:10.83	1:11.18 [4]	0:57.75 [1]	0:46.92 [1]	0:35.65 [2]	0:24.00 [2]	0:12.43 [4]	4.58L	0:35.65	+6
		James Orman		1000m	1000m	(0:13.43)	(0:10.83)	(0:11.27)	(0:11.65)	(0:11.57)	(0:12.43)			
5	4	VANGUARD LEGEND	8	67.8	0:10.90	1:11.24 [5]	0:57.41 [7]	0:46.51 [6]	0:35.29 [6]	0:23.79 [6]	0:12.23 [5]	4.95L	0:35.29	+4
		Jag Guthmann-Chester		1000m	1000m	(0:13.83)	(0:10.90)	(0:11.22)	(0:11.50)	(0:11.56)	(0:12.23)			
6	3	PUMICESTONE ROAD	6	67.9	0:10.81	1:11.47 [6]	0:58.01 [2]	0:47.20 [2]	0:35.82 [3]	0:24.19 [5]	0:12.43 [6]	6.28L	0:35.82	+6
		Mark Du Plessis		1000m	1000m	(0:13.46)	(0:10.81)	(0:11.38)	(0:11.63)	(0:11.76)	(0:12.43)			
7	5	HARLEY CHARLIE	2	67.7	0:10.92	1:11.68 [7]	0:57.82 [8]	0:46.90 [8]	0:35.69 [7]	0:24.15 [7]	0:12.37 [7]	7.53L	0:35.69	+0
		Karl Zechner		1000m	1000m	(0:13.86)	(0:10.92)	(0:11.21)	(0:11.54)	(0:11.78)	(0:12.37)			
8	7	LADY BOSSA NOVA	9	67.4	0:11.10	1:11.92 [8]	0:58.27 [4]	0:47.17 [7]	0:35.68 [8]	0:24.03 [8]	0:12.36 [8]	8.93L	0:35.68	+5
		Cejay Graham		Overall	1000m	(0:13.65)	(0:11.10)	(0:11.49)	(0:11.65)	(0:11.67)	(0:12.36)			

Scratched: Can't Recall One (#1)

NA

Report Created: Wed 14 February 2024 19:03 GMT (Note: Timing is based on position data)

[] Ranking at each section and finish .:-..- No data available at this section

No data available at this

No data available





Race 2: BECOME A BRC MEMBER QTIS Three-Year-Old Maiden Plate - 1110m

14 February 2024 - 14:14



Track Rating: Good 4, Weather: Fine, Rail Position: +5m Entire

Section Field		5				Overall 1:04.25 (0:08.60)	1000m 0:55.65 (0:11.11)	800m 0:44.54 (0:11.15)	600m 0:33.39 (0:11.28)	400m 0:22.11 (0:10.83)	200m 0:11.28 (0:11.28)		Last 600m 0:33.39	
Rank	TAE	B Horse/Jockey	Barrier	Top Speed [km/h]	Fastest Section							Margin		Distance Travelled [m]
1	2	LA PETITE MAISON	2	67.5	0:08.60	1:04.25 [1]	0:55.65 [1]	0:44.54 [1]	0:33.39 [1]	0:22.09 [2]	0:11.19 [2]	1:04.25	0:33.39	
		James Orman		400m	Overall	(0:08.60)	(0:11.11)	(0:11.15)	(0:11.30)	(0:10.90)	(0:11.19)			
2	6	BUCKS FIZZ	6	68.6	0:08.90	1:04.32 [2]	0:55.42 [4]	0:44.39 [4]	0:33.27 [4]	0:22.14 [3]	0:11.35 [1]	0.38L	0:33.27	+7
		Boris Thornton		400m	Overall	(0:08.90)	(0:11.03)	(0:11.12)	(0:11.13)	(0:10.79)	(0:11.35)			
3	4	WIN AND TONIC	3	66.6	0:08.80	1:04.85 [3]	0:56.05 [2]	0:45.06 [2]	0:33.92 [2]	0:22.71 [1]	0:11.64 [3]	3.53L	0:33.92	+3
		Kyle Wilson-Taylor		1000m	Overall	(0:08.80)	(0:10.99)	(0:11.14)	(0:11.21)	(0:11.07)	(0:11.64)			
4	5	AITUTAKI	9	67.6	0:09.30	1:04.88 [4]	0:55.58 [10]	0:44.47 [9]	0:33.32 [9]	0:22.20 [8]	0:11.30 [7]	3.7L	0:33.32	+6
		Michael Cahill		400m	Overall	(0:09.30)	(0:11.11)	(0:11.15)	(0:11.12)	(0:10.90)	(0:11.30)			
5	3	OPTIMUS MAXIMUS	1	66.3	0:08.84	1:04.89 [5]	0:56.05 [3]	0:45.07 [3]	0:33.88 [3]	0:22.63 [4]	0:11.54 [4]	3.79L	0:33.88	+5
		Casey Waddell		1000m	Overall	(0:08.84)	(0:10.98)	(0:11.19)	(0:11.25)	(0:11.09)	(0:11.54)			
6	12	TRAPEDO	5	66.6	0:09.24	1:05.15 [6]	0:55.91 [9]	0:44.71 [10]	0:33.57 [10]	0:22.44 [9]	0:11.46 [9]	5.28L	0:33.57	+2
		Cejay Graham		400m	Overall	(0:09.24)	(0:11.20)	(0:11.14)	(0:11.13)	(0:10.98)	(0:11.46)			
7	7	CYBERWARS	7	66.7	0:09.09	1:05.19 [7]	0:56.10 [6]	0:45.04 [7]	0:33.93 [5]	0:22.72 [6]	0:11.72 [6]	5.55L	0:33.93	+7
		Taylor Marshall		800m	Overall	(0:09.09)	(0:11.06)	(0:11.11)	(0:11.21)	(0:11.00)	(0:11.72)			
8	10	PHYLISS	4	67.9	0:09.10	1:05.24 [8]	0:56.14 [7]	0:45.16 [5]	0:33.86 [7]	0:22.67 [7]	0:11.57 [8]	5.81L	0:33.86	+5
		Samantha Collett		1000m	Overall	(0:09.10)	(0:10.98)	(0:11.30)	(0:11.19)	(0:11.10)	(0:11.57)			
9	11	SHEZAJUKE	8	66.6	0:09.08	1:05.47 [9]	0:56.39 [5]	0:45.35 [6]	0:34.17 [6]	0:23.03 [5]	0:12.01 [5]	7.2L	0:34.17	+8
		Angela Jones		400m	Overall	(0:09.08)	(0:11.04)	(0:11.18)	(0:11.14)	(0:11.02)	(0:12.01)			
10	8	DENIM DESERT	10	66.6	0:09.22	1:07.11 [10]	0:57.89 [8]	0:46.80 [8]	0:35.56 [8]	0:24.21 [10]	0:12.62 [10]	16.8L	0:35.56	+12
		Mark Du Plessis		1000m	Overall	(0:09.22)	(0:11.09)	(0:11.24)	(0:11.35)	(0:11.59)	(0:12.62)			

Scratched: Gypsy Power (#1), Missile One (#9)

Report Created: Wed 14 February 2024 19:03 GMT (Note: Timing is based on position data)

[] Ranking at each section and finish .:-..- No data available at this section

NA No data available

SCN Saddle cloth number
DNF Did not finish

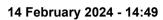
DNT Did not track



Page 2/17



Race 3: SKY RACING QTIS Three-Year-Old Maiden Plate - 1110m





Track Rating: Good 4, Weather: Fine, Rail Position: +5m Entire

Section Field						Overall 1:04.57 (0:08.46)	1000m 0:56.11 (0:10.79)	800m 0:45.32 (0:11.26)	600m 0:34.06 (0:11.58)	400m 0:22.48 (0:11.07)	200m 0:11.41 (0:11.41)		Last 600m 0:34.06	
Rank	TAB	Horse/Jockey	Barrier	Top Speed [km/h]	Fastest Section							Margin		Distance Travelled [m]
1	9	GRAND METEOR	6	67.6	0:08.46	1:04.57 [1]	0:56.11 [1]	0:45.32 [1]	0:34.06 [1]	0:22.48 [1]	0:11.41 [1]	1:04.57	0:34.06	
		Ryan Maloney		1000m	Overall	(0:08.46)	(0:10.79)	(0:11.26)	(0:11.58)	(0:11.07)	(0:11.41)			
2	3	MEAN APPROACH	10	67.9	0:08.93	1:04.86 [2]	0:55.93 [8]	0:44.76 [8]	0:33.66 [8]	0:22.35 [6]	0:11.53 [4]	1.71L	0:33.66	+2
		Andrew Mallyon		400m	Overall	(0:08.93)	(0:11.17)	(0:11.10)	(0:11.31)	(0:10.82)	(0:11.53)			
3	4	WESTOAK	1	66.2	0:08.56	1:04.95 [3]	0:56.39 [2]	0:45.27 [4]	0:33.92 [5]	0:22.51 [4]	0:11.52 [5]	2.23L	0:33.92	-3
		Damien Thornton		1000m	Overall	(0:08.56)	(0:11.12)	(0:11.35)	(0:11.41)	(0:10.99)	(0:11.52)			
4	11	READY AND LUCKY	8	67.3	0:08.61	1:04.95 [4]	0:56.34 [4]	0:45.50 [2]	0:34.20 [2]	0:22.71 [2]	0:11.68 [2]	2.23L	0:34.20	-3
		Angela Jones		1000m	Overall	(0:08.61)	(0:10.84)	(0:11.30)	(0:11.49)	(0:11.03)	(0:11.68)			
5	7	CAXTON LASS	11	67.3	0:08.56	1:05.02 [5]	0:56.46 [2]	0:45.40 [3]	0:34.09 [3]	0:22.65 [3]	0:11.73 [3]	2.66L	0:34.09	+5
		Martin Harley		1000m	Overall	(0:08.56)	(0:11.06)	(0:11.31)	(0:11.44)	(0:10.92)	(0:11.73)			
6	5	ZIN ZAN READY	7	68.0	0:08.95	1:05.12 [6]	0:56.17 [9]	0:44.95 [9]	0:33.75 [9]	0:22.20 [9]	0:11.23 [9]	3.26L	0:33.75	+0
		Kirk Matheson		800m	Overall	(0:08.95)	(0:11.22)	(0:11.20)	(0:11.55)	(0:10.97)	(0:11.23)			
7	2	KAIROS LOUIE	5	68.7	0:08.80	1:05.22 [7]	0:56.42 [6]	0:45.31 [7]	0:34.05 [7]	0:22.49 [8]	0:11.47 [7]	3.81L	0:34.05	+5
		Samantha Collett		1000m	Overall	(0:08.80)	(0:11.11)	(0:11.26)	(0:11.56)	(0:11.02)	(0:11.47)			
8	8	COURAGEOUS GAL	3	67.4	0:08.63	1:05.52 [8]	0:56.89 [5]	0:45.84 [5]	0:34.49 [4]	0:23.04 [5]	0:11.92 [6]	5.61L	0:34.49	+0
		Cejay Graham		1000m	Overall	(0:08.63)	(0:11.05)	(0:11.35)	(0:11.45)	(0:11.12)	(0:11.92)			
9	10	NATIVE BEAUTY	4	66.8	0:08.87	1:05.79 [9]	0:56.92 [7]	0:45.90 [6]	0:34.64 [6]	0:23.19 [7]	0:12.02 [8]	7.16L	0:34.64	-2
		Karl Zechner		1000m	Overall	(0:08.87)	(0:11.02)	(0:11.26)	(0:11.45)	(0:11.17)	(0:12.02)			
10	6	BETTERSAIDTHANDONE	2	65.5	0:09.21	1:05.94 [10]	0:56.73 [10]	0:45.27 [10]	0:33.91 [10]	0:22.60 [10]	0:11.45 [10]	8.05L	0:33.91	-4
		Kyle Wilson-Taylor		400m	Overall	(0:09.21)	(0:11.46)	(0:11.36)	(0:11.31)	(0:11.15)	(0:11.45)			

Scratched: Torque About Magic (#12), Energized (#1), Typhoon Tip (#13)

Report Created: Wed 14 February 2024 19:03 GMT (Note: Timing is based on position data)

[] Ranking at each section and finish .:-..- No data available at this section

NA No data available

SCN Saddle cloth number
DNF Did not finish

DNF Did not finishDNT Did not track





Race 4: CASCADE Maiden Plate - 1630m

14 February 2024 - 15:24



Track Rating: Good 4, Weather: Fine, Rail Position: +5m Entire

Section Field		5				Overall 1:38.46 (0:15.67)	1400m 1:22.79 (0:11.24)	1200m 1:11.55 (0:11.68)	1000m 0:59.87 (0:12.20)	800m 0:47.67 (0:12.40)	600m 0:35.27 (0:11.92)	400m 0:23.35 (0:11.75)	Last 600m 0:35.27	
Rank	TAE	B Horse/Jockey	Barrier	Top Speed [km/h]	Fastest Section									Distance Travelled [m]
1	1	AMERICAN PHIREBALL	10	65.0	0:11.19	1:38.46 [1]	1:22.08 [10]	1:10.78 [9]	0:59.08 [8]	0:46.86 [8]	0:34.53 [8]	0:22.51 [8]	0:34.53	
		Kyle Wilson-Taylor		200m	400m	(0:16.38)	(0:11.30)	(0:11.70)	(0:12.22)	(0:12.33)	(0:12.02)	(0:11.19)		
2	12	AUTORA	4	65.4	0:11.21	1:38.49 [2]	1:22.47 [6]	1:11.04 [6]	0:59.26 [6]	0:47.10 [6]	0:34.72 [7]	0:22.81 [5]	0:34.72	+4
		Mark Du Plessis		Overall	400m	(0:16.02)	(0:11.43)	(0:11.78)	(0:12.16)	(0:12.38)	(0:11.91)	(0:11.21)		
3	8	CAESAR CAKE	2	65.3	0:11.22	1:38.86 [3]	1:22.69 [7]	1:11.47 [5]	0:59.69 [5]	0:47.53 [5]	0:35.24 [4]	0:23.18 [6]	0:35.24	+2
		Robbie Dolan		400m	1400m	(0:16.17)	(0:11.22)	(0:11.78)	(0:12.16)	(0:12.29)	(0:12.06)	(0:11.32)		
4	5	HAYAKU	6	67.4	0:11.34	1:39.00 [4]	1:23.13 [5]	1:11.76 [4]	0:59.89 [4]	0:47.74 [4]	0:35.32 [5]	0:23.48 [4]	0:35.32	+2
		Brodie Loy		Overall	400m	(0:15.87)	(0:11.37)	(0:11.87)	(0:12.15)	(0:12.42)	(0:11.84)	(0:11.34)		
5	6	VAIN LUKE	12	65.6	0:11.21	1:39.15 [5]	1:22.18 [12]	1:10.92 [12]	0:59.39 [12]	0:47.34 [11]	0:34.98 [11]	0:22.97 [10]	0:34.98	+0
		Yvette Lewis		400m	400m	(0:16.97)	(0:11.26)	(0:11.53)	(0:12.05)	(0:12.36)	(0:12.01)	(0:11.21)		
6	9	FIDDLER ONTHE ROOF	1	65.4	0:11.39	1:39.41 [6]	1:23.74 [1]	1:12.35 [3]	1:00.58 [3]	0:48.39 [3]	0:35.99 [3]	0:24.08 [2]	0:35.99	+1
		Andrew Mallyon		Overall	1400m	(0:15.67)	(0:11.39)	(0:11.77)	(0:12.19)	(0:12.40)	(0:11.91)	(0:11.81)		
7	7	BLISS MISS	8	66.6	0:11.32	1:39.67 [7]	1:23.33 [9]	1:12.01 [8]	1:00.18 [9]	0:48.02 [9]	0:35.65 [10]	0:23.47 [11]	0:35.65	+9
		Samantha Collett		Overall	1400m	(0:16.34)	(0:11.32)	(0:11.83)	(0:12.16)	(0:12.37)	(0:12.18)	(0:11.39)		
8	2	DAWN PARTY	9	66.5	0:11.34	1:39.69 [8]	1:24.00 [2]	1:12.66 [2]	1:00.90 [2]	0:48.72 [2]	0:36.31 [2]	0:24.36 [3]	0:36.31	+9
		Ryan Maloney		1400m	1400m	(0:15.69)	(0:11.34)	(0:11.76)	(0:12.18)	(0:12.41)	(0:11.95)	(0:11.74)		
9	3	DISCOVER	5	65.1	0:11.66	1:40.08 [9]	1:24.24 [4]	1:12.56 [7]	1:00.83 [7]	0:48.68 [7]	0:36.35 [6]	0:24.36 [7]	0:36.35	+11
		Martin Harley		Overall	400m	(0:15.84)	(0:11.68)	(0:11.73)	(0:12.15)	(0:12.33)	(0:11.99)	(0:11.66)		
10	11	WORTHY'S GIRL	3	67.7	0:11.16	1:40.21 [10]	1:24.46 [3]	1:13.30 [1]	1:01.62 [1]	0:49.42 [1]	0:37.02 [1]	0:25.10 [1]	0:37.02	-2
		Damien Thornton		1400m	1400m	(0:15.75)	(0:11.16)	(0:11.68)	(0:12.20)	(0:12.40)	(0:11.92)	(0:11.81)		

Report Created: Wed 14 February 2024 19:03 GMT (Note: Timing is based on position data)

[] Ranking at each section and finish

NA

No data available at this section No data available





Race 4: CASCADE Maiden Plate - 1630m

14 February 2024 - 15:24

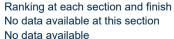


Track Rating: Good 4, Weather: Fine, Rail Position: +5m Entire

Section Field		s				Overall 1:38.46 (0:15.67)	1400m 1:22.79 (0:11.24)	1200m 1:11.55 (0:11.68)	1000m 0:59.87 (0:12.20)	800m 0:47.67 (0:12.40)	600m 0:35.27 (0:11.92)	400m 0:23.35 (0:11.75)	Last 600m 0:35.27	
Rank	TAE	B Horse/Jockey	Barrier	Top Speed [km/h]	Fastest Section									Distance Travelled [m]
11	10	MICK'S PASSION	11	65.1	0:11.32	1:40.35 [11]	1:23.73 [11]	1:12.41 [11]	1:00.59 [11]	0:48.49 [12]	0:36.12 [12]	0:24.14 [12]	0:36.12	+10
		Sean Cormack		Overall	1400m	(0:16.62)	(0:11.32)	(0:11.82)	(0:12.10)	(0:12.37)	(0:11.98)	(0:11.62)		
12	4	GRAND ACADEMY	7	64.8	0:11.51	1:40.81 [12]	1:24.55 [8]	1:13.04 [10]	1:01.20 [10]	0:49.11 [10]	0:36.83 [9]	0:24.68 [9]	0:36.83	+9
		Kirk Matheson		1400m	1400m	(0:16.26)	(0:11.51)	(0:11.84)	(0:12.09)	(0:12.28)	(0:12.15)	(0:11.79)		

Report Created: Wed 14 February 2024 19:03 GMT (Note: Timing is based on position data)

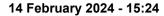








Race 4: CASCADE Maiden Plate - 1630m





Track Rating: Good 4, Weather: Fine, Rail Position: +5m Entire

 Section
 200m
 Last 600m

 Field Times
 0:11.60 (0:11.60)
 0:35.27

Rank	TAB	Horse/Jockey	Barrier	Top Speed [km/h]	Fastest Section		Margin			Distance Travelled [m]
1	1	AMERICAN PHIREBALL	10	65.0	0:11.19	0:11.32 [6]	1:38.46	0:3	34.53	
		Kyle Wilson-Taylor		200m	400m	(0:11.32)				
2	12	AUTORA	4	65.4	0:11.21	0:11.60 [2]	0.2L	0:3	34.72	+4
		Mark Du Plessis		Overall	400m	(0:11.60)				
3	8	CAESAR CAKE	2	65.3	0:11.22	0:11.86 [4]	2.35L	0:3	35.24	+2
		Robbie Dolan		400m	1400m	(0:11.86)				
4	5	HAYAKU	6	67.4	0:11.34	0:12.14 [1]	3.15L	0:3	35.32	+2
		Brodie Loy		Overall	400m	(0:12.14)				
5	6	VAIN LUKE	12	65.6	0:11.21	0:11.76 [9]	4.09L	0:3	34.98	+0
		Yvette Lewis		400m	400m	(0:11.76)				
6	9	FIDDLER ONTHE ROOF	1	65.4	0:11.39	0:12.27 [7]	5.59L	0:3	35.99	+1
		Andrew Mallyon		Overall	1400m	(0:12.27)				
7	7	BLISS MISS	8	66.6	0:11.32	0:12.08 [10]	7.13L	0:3	35.65	+9
		Samantha Collett		Overall	1400m	(0:12.08)				
8	2	DAWN PARTY	9	66.5	0:11.34	0:12.62 [5]	7.23L	0:3	36.31	+9
		Ryan Maloney		1400m	1400m	(0:12.62)				
9	3	DISCOVER	5	65.1	0:11.66	0:12.70 [8]	9.51L	0:3	36.35	+11
		Martin Harley		Overall	400m	(0:12.70)				
10	11	WORTHY'S GIRL	3	67.7	0:11.16	0:13.29 [3]	10.27L	0:3	37.02	-2
		Damien Thornton		1400m	1400m	(0:13.29)				

Report Created: Wed 14 February 2024 19:03 GMT (Note: Timing is based on position data)

[] Ranking at each section and finish

NA

No data available at this section No data available





Race 4: CASCADE Maiden Plate - 1630m

14 February 2024 - 15:24

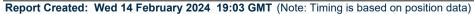


Track Rating: Good 4, Weather: Fine, Rail Position: +5m Entire

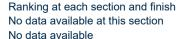
 Section
 200m
 Last 600m

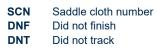
 Field Times
 0:11.60
 0:35.27

						(0:11.60)			
Rank	TAB	B Horse/Jockey	Barrier	Top Speed [km/h]	Fastest Section		Margin		Distance Travelled [m]
11	10	MICK'S PASSION	11	65.1	0:11.32	0:12.52 [11]	11.11L	0:36.12	+10
		Sean Cormack		Overall	1400m	(0:12.52)			
12	4	GRAND ACADEMY	7	64.8	0:11.51	0:12.89 [12]	13.84L	0:36.83	+9
		Kirk Matheson		1400m	1400m	(0:12.89)			













Race 5: GIRLS DAY OUT 2 MARCH BENCHMARK 65 Handicap - 1630m



14 February 2024 - 15:58

Track Rating: Good 4, Weather: Fine, Rail Position: +5m Entire

Section Field		5				Overall 1:38.68 (0:16.08)	1400m 1:22.60 (0:11.86)	1200m 1:10.74 (0:12.19)	1000m 0:58.55 (0:12.49)	800m 0:46.06 (0:12.50)	600m 0:33.56 (0:10.91)	400m 0:22.65 (0:10.88)	Last 600m 0:33.56	
Rank	TAE	B Horse/Jockey	Barrier	Top Speed [km/h]	Fastest Section									Distance Travelled [m]
1	3	DIACO	6	67.7	0:10.88	1:38.68 [1]	1:22.13 [5]	1:10.17 [6]	0:58.02 [6]	0:45.55 [6]	0:33.56 [1]	0:22.65 [1]	0:33.56	
		Kyle Wilson-Taylor		600m	400m	(0:16.55)	(0:11.96)	(0:12.15)	(0:12.47)	(0:11.99)	(0:10.91)	(0:10.88)		
2	10	NIPPA'S NIGHTCAP	3	68.8	0:10.71	1:39.06 [2]	1:22.38 [6]	1:10.58 [5]	0:58.55 [5]	0:45.99 [5]	0:33.45 [6]	0:22.17 [6]	0:33.45	-5
		Cejay Graham		400m	400m	(0:16.68)	(0:11.80)	(0:12.03)	(0:12.56)	(0:12.54)	(0:11.28)	(0:10.71)		
3	9	SPEED MAP	8	68.2	0:10.71	1:39.13 [3]	1:22.20 [7]	1:10.29 [8]	0:58.29 [7]	0:45.72 [7]	0:33.51 [7]	0:22.22 [7]	0:33.51	+1
		Anthony Allen		400m	400m	(0:16.93)	(0:11.91)	(0:12.00)	(0:12.57)	(0:12.21)	(0:11.29)	(0:10.71)		
4	4	COSMIC GOSSIP	2	67.8	0:10.93	1:39.18 [4]	1:22.88 [4]	1:10.99 [3]	0:58.81 [4]	0:46.37 [3]	0:33.82 [4]	0:22.71 [3]	0:33.82	+1
		Jake Molloy		600m	400m	(0:16.30)	(0:11.89)	(0:12.18)	(0:12.44)	(0:12.55)	(0:11.11)	(0:10.93)		
5	2	HADOUKEN	5	65.6	0:11.11	1:39.19 [5]	1:23.11 [1]	1:11.17 [2]	0:59.05 [2]	0:46.57 [1]	0:33.94 [3]	0:22.79 [2]	0:33.94	-4
		Jasper Franklin		600m	400m	(0:16.08)	(0:11.94)	(0:12.12)	(0:12.48)	(0:12.63)	(0:11.15)	(0:11.11)		
6	5	ALDEENAARY	7	69.5	0:10.60	1:39.20 [6]	1:22.24 [8]	1:10.37 [7]	0:58.29 [8]	0:45.60 [8]	0:33.15 [8]	0:21.92 [8]	0:33.15	-4
		James Orman		400m	400m	(0:16.96)	(0:11.87)	(0:12.08)	(0:12.69)	(0:12.45)	(0:11.23)	(0:10.60)		
7	1	GRECIAN LASS	1	68.1	0:10.81	1:39.24 [7]	1:22.97 [3]	1:11.04 [4]	0:58.91 [3]	0:46.41 [4]	0:33.74 [5]	0:22.52 [5]	0:33.74	-3
		Yvette Lewis		400m	400m	(0:16.27)	(0:11.93)	(0:12.13)	(0:12.50)	(0:12.67)	(0:11.22)	(0:10.81)		
8	8	NO MORE RED	4	65.3	0:11.20	1:39.69 [8]	1:23.50 [2]	1:11.75 [1]	0:59.56 [1]	0:47.04 [2]	0:34.45 [2]	0:23.16 [4]	0:34.45	+0
		Boris Thornton		400m	400m	(0:16.19)	(0:11.75)	(0:12.19)	(0:12.52)	(0:12.59)	(0:11.29)	(0:11.20)		

Scratched: Wowit's Willywonka (#7), Breaking Ground (#6)

Report Created: Wed 14 February 2024 19:03 GMT (Note: Timing is based on position data)

[] Ranking at each section and finish .:-..- No data available at this section

NA

No data available at this secti No data available





Race 5: GIRLS DAY OUT 2 MARCH BENCHMARK 65 Handicap - 1630m



14 February 2024 - 15:58

Track Rating: Good 4, Weather: Fine, Rail Position: +5m Entire

Section	200m	Last 600m
Field Times	0:11.77 (0:11.77)	0:33.56
	(e)	

Rank	TAB	Horse/Jockey	Barrier	Top Speed [km/h]	Fastest Section		Margin		Distance Travelled [m]
1	3	DIACO	6	67.7	0:10.88	0:11.77 [1]	1:38.68	0:33.56	
		Kyle Wilson-Taylor		600m	400m	(0:11.77)			
2	10	NIPPA'S NIGHTCAP	3	68.8	0:10.71	0:11.46 [5]	2.27L	0:33.45	-5
		Cejay Graham		400m	400m	(0:11.46)			
3	9	SPEED MAP	8	68.2	0:10.71	0:11.51 [6]	2.65L	0:33.51	+1
		Anthony Allen		400m	400m	(0:11.51)			
4	4	COSMIC GOSSIP	2	67.8	0:10.93	0:11.78 [2]	2.95L	0:33.82	+1
		Jake Molloy		600m	400m	(0:11.78)			
5	2	HADOUKEN	5	65.6	0:11.11	0:11.68 [3]	3.02L	0:33.94	-4
		Jasper Franklin		600m	400m	(0:11.68)			
6	5	ALDEENAARY	7	69.5	0:10.60	0:11.32 [8]	3.08L	0:33.15	-4
		James Orman		400m	400m	(0:11.32)			
7	1	GRECIAN LASS	1	68.1	0:10.81	0:11.71 [4]	3.32L	0:33.74	-3
		Yvette Lewis		400m	400m	(0:11.71)			
8	8	NO MORE RED	4	65.3	0:11.20	0:11.96 [7]	5.94L	0:34.45	+0
		Boris Thornton		400m	400m	(0:11.96)			

Scratched: Wowit's Willywonka (#7), Breaking Ground (#6)

Report Created: Wed 14 February 2024 19:03 GMT (Note: Timing is based on position data)

[] Ranking at each section and finish .:-..- No data available at this section

No data available

NA





Race 6: 390 QTIS YEARLINGS @ MM MARCH Class 5 Handicap - 1350m



14 February 2024 - 16:34

Track Rating: Good 4, Weather: Fine, Rail Position: +5m Entire

Section Field		S				Overall 1:18.99 (0:10.96)	1200m 1:08.03 (0:11.07)	1000m 0:56.96 (0:11.28)	800m 0:45.68 (0:11.44)	600m 0:34.24 (0:11.12)	400m 0:23.12 (0:11.32)	Last 600m 0:34.24	
Rank	TAB	Horse/Jockey	Barrier	Top Speed [km/h]	Fastest Section								Distance Travelled [m]
1	3	PATTON	8	67.7	0:10.93	1:18.99 [1]	1:07.56 [8]	0:56.43 [8]	0:45.05 [8]	0:33.67 [8]	0:22.47 [8]	0:33.67	
		Ryan Maloney		400m	400m	(0:11.43)	(0:11.13)	(0:11.38)	(0:11.38)	(0:11.20)	(0:10.93)		
2	9	WHISTLING SPIRIT	6	66.9	0:10.95	1:19.07 [2]	1:07.85 [6]	0:56.67 [6]	0:45.30 [6]	0:33.92 [6]	0:22.66 [6]	0:33.92	+3
		Samantha Collett		400m	400m	(0:11.22)	(0:11.18)	(0:11.37)	(0:11.38)	(0:11.26)	(0:10.95)		
3	7	GOLDEEL	5	66.7	0:11.04	1:19.11 [3]	1:08.07 [2]	0:57.03 [2]	0:45.65 [2]	0:34.19 [2]	0:23.01 [2]	0:34.19	+1
		Angela Jones		1200m	Overall	(0:11.04)	(0:11.04)	(0:11.38)	(0:11.46)	(0:11.18)	(0:11.23)		
4	4	MAXCALEMMA	7	66.5	0:11.00	1:19.14 [4]	1:07.74 [7]	0:56.58 [7]	0:45.23 [7]	0:33.83 [7]	0:22.67 [7]	0:33.83	-4
		Kyle Wilson-Taylor		400m	400m	(0:11.40)	(0:11.16)	(0:11.35)	(0:11.40)	(0:11.16)	(0:11.00)		
5	8	KING OF THE DESERT	3	65.5	0:10.96	1:19.27 [5]	1:08.31 [1]	0:57.24 [1]	0:45.96 [1]	0:34.52 [1]	0:23.40 [1]	0:34.52	-8
		Wanderson D'Avila		1200m	Overall	(0:10.96)	(0:11.07)	(0:11.28)	(0:11.44)	(0:11.12)	(0:11.32)		
6	5	THIS'LLBETHEONE	1	65.2	0:11.07	1:19.43 [6]	1:08.36 [3]	0:57.18 [4]	0:45.86 [3]	0:34.44 [3]	0:23.22 [4]	0:34.44	-5
		Jake Bayliss		1200m	Overall	(0:11.07)	(0:11.18)	(0:11.32)	(0:11.42)	(0:11.22)	(0:11.24)		
7	1	PRIME ASSET	4	65.8	0:11.10	1:19.68 [7]	1:08.48 [5]	0:57.38 [5]	0:46.01 [5]	0:34.57 [5]	0:23.33 [5]	0:34.57	+2
		James Orman		1000m	1200m	(0:11.20)	(0:11.10)	(0:11.37)	(0:11.44)	(0:11.24)	(0:11.25)		
8	2	OLYMPIC CLASS	9	66.5	0:10.95	1:19.85 [8]	1:08.69 [4]	0:57.74 [3]	0:46.26 [4]	0:34.85 [4]	0:23.73 [3]	0:34.85	-3
		Anthony Allen		1200m	1200m	(0:11.16)	(0:10.95)	(0:11.48)	(0:11.41)	(0:11.12)	(0:11.36)		

Scratched: Zoukina (#6)

NA

Report Created: Wed 14 February 2024 19:03 GMT (Note: Timing is based on position data)

[] Ranking at each section and finish .:-..- No data available at this section

No data available

1

SCN Saddle cloth number
DNF Did not finish

DNF Did not finishDNT Did not track





Race 6: 390 QTIS YEARLINGS @ MM MARCH Class 5 Handicap - 1350m



14 February 2024 - 16:34

Track Rating: Good 4, Weather: Fine, Rail Position: +5m Entire

Section	200m	Last 600m
Field Times	0:11.80	0:34.24
	(0:11.80)	

Rank	TAB	Horse/Jockey	Barrier	Top Speed [km/h]	Fastest Section		Margin			Distance Travelled [m]
1	3	PATTON	8	67.7	0:10.93	0:11.54 [5]	1:18.99	0:33	3.67	
		Ryan Maloney		400m	400m	(0:11.54)				
2	9	WHISTLING SPIRIT	6	66.9	0:10.95	0:11.71 [3]	0.48L	0:33	3.92	+3
		Samantha Collett		400m	400m	(0:11.71)				
3	7	GOLDEEL	5	66.7	0:11.04	0:11.78 [2]	0.68L	0:34	4.19	+1
		Angela Jones		1200m	Overall	(0:11.78)				
4	4	MAXCALEMMA	7	66.5	0:11.00	0:11.67 [6]	0.89L	0:33	3.83	-4
		Kyle Wilson-Taylor		400m	400m	(0:11.67)				
5	8	KING OF THE DESERT	3	65.5	0:10.96	0:12.08 [1]	1.63L	0:34	4.52	-8
		Wanderson D'Avila		1200m	Overall	(0:12.08)				
6	5	THIS'LLBETHEONE	1	65.2	0:11.07	0:11.98 [4]	2.57L	0:34	4.44	-5
		Jake Bayliss		1200m	Overall	(0:11.98)				
7	1	PRIME ASSET	4	65.8	0:11.10	0:12.08 [8]	4.05L	0:34	4.57	+2
		James Orman		1000m	1200m	(0:12.08)				
8	2	OLYMPIC CLASS	9	66.5	0:10.95	0:12.37 [7]	5.07L	0:3	4.85	-3
		Anthony Allen		1200m	1200m	(0:12.37)				

Scratched: Zoukina (#6)

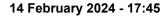
Report Created: Wed 14 February 2024 19:03 GMT (Note: Timing is based on position data)

[] Ranking at each section and finish:---- No data available at this sectionNo data available





Race 7: XXXX GOLD BENCHMARK 65 Handicap - 2030m





Track Rating: Good 4, Weather: Fine, Rail Position: +5m Entire

Section Field						Overall 2:06.18 (0:16.24)	1800m 1:49.94 (0:12.06)	1600m 1:37.88 (0:12.51)	1400m 1:25.37 (0:12.79)	1200m 1:12.58 (0:12.54)	1000m 1:00.04 (0:12.46)	800m 0:47.58 (0:12.40)	Last 600m 0:35.18	
Rank	TAB	Horse/Jockey	Barrier	Top Speed [km/h]	Fastest Section									Distance Travelled [m]
1	4	MOTELL	4	66.3	0:11.04	2:06.18 [1]	1:49.10 [7]	1:36.97 [7]	1:24.32 [7]	1:11.33 [7]	0:58.83 [7]	0:46.45 [7]	0:34.31	
		Yvette Lewis		400m	400m	(0:17.08)	(0:12.13)	(0:12.65)	(0:12.99)	(0:12.50)	(0:12.38)	(0:12.14)		
2	8	GOOGAZ	3	66.4	0:11.33	2:06.30 [2]	1:49.86 [2]	1:37.71 [3]	1:24.97 [3]	1:12.10 [3]	0:59.55 [3]	0:47.09 [3]	0:34.82	+3
		Ryan Maloney		400m	400m	(0:16.44)	(0:12.15)	(0:12.74)	(0:12.87)	(0:12.55)	(0:12.46)	(0:12.27)		
3	7	FOUR O'CLOCK KNOCK	10	66.2	0:11.19	2:06.32 [3]	1:49.30 [6]	1:37.14 [6]	1:24.50 [6]	1:11.55 [6]	0:59.03 [6]	0:46.68 [6]	0:34.55	+10
		Andrew Mallyon		400m	400m	(0:17.02)	(0:12.16)	(0:12.64)	(0:12.95)	(0:12.52)	(0:12.35)	(0:12.13)		
4	9	SHEZADANDI	1	65.4	0:11.28	2:06.43 [4]	1:49.71 [4]	1:37.39 [5]	1:24.73 [5]	1:11.86 [4]	0:59.37 [4]	0:47.00 [4]	0:34.84	+2
		Sean Cormack		400m	400m	(0:16.72)	(0:12.32)	(0:12.66)	(0:12.87)	(0:12.49)	(0:12.37)	(0:12.16)		
5	2	ROYAL RIFT	7	64.6	0:11.35	2:06.46 [5]	1:49.99 [3]	1:37.91 [2]	1:25.19 [2]	1:12.45 [2]	1:00.04 [2]	0:47.64 [2]	0:35.21	+8
		James Orman		400m	400m	(0:16.47)	(0:12.08)	(0:12.72)	(0:12.74)	(0:12.41)	(0:12.40)	(0:12.43)		
6	3	HAROLD THE GREAT	8	67.1	0:11.15	2:06.47 [6]	1:49.17 [8]	1:36.97 [8]	1:24.26 [8]	1:11.32 [8]	0:58.85 [8]	0:46.50 [8]	0:34.39	+9
		Martin Harley		400m	400m	(0:17.30)	(0:12.20)	(0:12.71)	(0:12.94)	(0:12.47)	(0:12.35)	(0:12.11)		
7	1	TWICE ON SUNDAY	2	65.5	0:11.29	2:06.65 [7]	1:49.86 [5]	1:37.64 [4]	1:25.02 [4]	1:12.05 [5]	0:59.51 [5]	0:47.20 [5]	0:35.00	+12
		Jake Molloy		400m	400m	(0:16.79)	(0:12.22)	(0:12.62)	(0:12.97)	(0:12.54)	(0:12.31)	(0:12.20)		
8	11	LEERY	13	65.3	0:11.41	2:07.03 [8]	1:49.47 [11]	1:37.11 [11]	1:24.61 [11]	1:11.73 [10]	0:59.28 [11]	0:46.89 [11]	0:35.09	+13
		Jim Byrne		400m	400m	(0:17.56)	(0:12.36)	(0:12.50)	(0:12.88)	(0:12.45)	(0:12.39)	(0:11.80)		
9	12	KINGSTAR BULLET	12	65.4	0:11.26	2:07.04 [9]	1:49.72 [9]	1:37.45 [9]	1:24.82 [9]	1:11.82 [9]	0:59.38 [9]	0:47.05 [9]	0:34.86	+10
		Georgina Cartwright		400m	400m	(0:17.32)	(0:12.27)	(0:12.63)	(0:13.00)	(0:12.44)	(0:12.33)	(0:12.19)		
10	13	BOULT	11	64.1	0:11.47	2:07.06 [10]	1:50.82 [1]	1:38.76 [1]	1:26.25 [1]	1:13.46 [1]	1:00.92 [1]	0:48.46 [1]	0:36.06	-1
		Micheal Hellyer		400m	400m	(0:16.24)	(0:12.06)	(0:12.51)	(0:12.79)	(0:12.54)	(0:12.46)	(0:12.40)		

Scratched: Amalgamation (#10), Bella Tivaci (#6)

Report Created: Wed 14 February 2024 19:03 GMT (Note: Timing is based on position data)

[] Ranking at each section and finish .:-..- No data available at this section

NA No data available

SCN Saddle cloth number
DNF Did not finish

DNT Did not finish

DNT Did not track



Page 12/17



Race 7: XXXX GOLD BENCHMARK 65 Handicap - 2030m



14 February 2024 - 17:45

Track Rating: Good 4, Weather: Fine, Rail Position: +5m Entire

Section Field Times					Overall 2:06.18 (0:16.24)	1800m 1600m 1:49.94 1:37.88 (0:12.06) (0:12.51)	1:37.88	1400m 1:25.37 (0:12.79)	1200m 1:12.58 (0:12.54)		Last 600m 0:35.18			
Ranl	k TA	AB Horse/Jockey	Barrier	Top Speed [km/h]	Fastest Section									Distance Travelled [m]
11		5 BADER	6	64.8	0:11.36	2:07.07 [11]	1:49.73 [10]	1:37.33 [10]	1:24.68 [10]	1:11.76 [11]	0:59.33 [10]	0:46.96 [10]	0:34.91	+12
		Rikki Jamieson		400m	400m	(0:17.34)	(0:12.40)	(0:12.65)	(0:12.92)	(0:12.43)	(0:12.37)	(0:12.05)		

Scratched: Amalgamation (#10), Bella Tivaci (#6)





Report Created: Wed 14 February 2024 19:03 GMT (Note: Timing is based on position data)

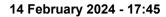




Page 13/17



Race 7: XXXX GOLD BENCHMARK 65 Handicap - 2030m





Track Rating: Good 4, Weather: Fine, Rail Position: +5m Entire

Section	600m	400m	200m	Last 600m
Field Times	0:35.18	0:23.11	0:11.64	0:35.18
	(0:12.07)	(0:11.47)	(0:11.64)	

						(0112101)	(0111111)	(0111101)			
Rank	TAB	3 Horse/Jockey	Barrier	Top Speed [km/h]	Fastest Section				Margin		Distance Travelled [m]
1	4	MOTELL	4	66.3	0:11.04	0:34.31 [7]	0:22.63 [7]	0:11.59 [3]	2:06.18	0:34.31	
		Yvette Lewis		400m	400m	(0:11.68)	(0:11.04)	(0:11.59)			
2	8	GOOGAZ	3	66.4	0:11.33	0:34.82 [3]	0:23.07 [2]	0:11.74 [2]	0.73L	0:34.82	+3
		Ryan Maloney		400m	400m	(0:11.75)	(0:11.33)	(0:11.74)			
3	7	FOUR O'CLOCK KNOCK	10	66.2	0:11.19	0:34.55 [6]	0:22.80 [6]	0:11.61 [5]	0.84L	0:34.55	+10
		Andrew Mallyon		400m	400m	(0:11.75)	(0:11.19)	(0:11.61)			
4	9	SHEZADANDI	1	65.4	0:11.28	0:34.84 [4]	0:22.98 [4]	0:11.70 [6]	1.47L	0:34.84	+2
		Sean Cormack		400m	400m	(0:11.86)	(0:11.28)	(0:11.70)			
5	2	ROYAL RIFT	7	64.6	0:11.35	0:35.21 [2]	0:23.13 [3]	0:11.78 [4]	1.67L	0:35.21	+8
		James Orman		400m	400m	(0:12.08)	(0:11.35)	(0:11.78)			
6	3	HAROLD THE GREAT	8	67.1	0:11.15	0:34.39 [9]	0:22.76 [9]	0:11.61 [8]	1.72L	0:34.39	+9
		Martin Harley		400m	400m	(0:11.63)	(0:11.15)	(0:11.61)			
7	1	TWICE ON SUNDAY	2	65.5	0:11.29	0:35.00 [5]	0:23.15 [5]	0:11.86 [7]	2.76L	0:35.00	+12
		Jake Molloy		400m	400m	(0:11.85)	(0:11.29)	(0:11.86)			
8	11	LEERY	13	65.3	0:11.41	0:35.09 [8]	0:23.33 [8]	0:11.92 [9]	5.02L	0:35.09	+13
		Jim Byrne		400m	400m	(0:11.76)	(0:11.41)	(0:11.92)			
9	12	KINGSTAR BULLET	12	65.4	0:11.26	0:34.86 [11]	0:23.02 [11]	0:11.76 [10]	5.1L	0:34.86	+10
		Georgina Cartwright		400m	400m	(0:11.84)	(0:11.26)	(0:11.76)			
10	13	BOULT	11	64.1	0:11.47	0:36.06 [1]	0:23.99 [1]	0:12.52 [1]	5.21L	0:36.06	-1
		Micheal Hellyer		400m	400m	(0:12.07)	(0:11.47)	(0:12.52)			

Scratched: Amalgamation (#10), Bella Tivaci (#6)

Report Created: Wed 14 February 2024 19:03 GMT (Note: Timing is based on position data)

[] Ranking at each section and finish .:-.- No data available at this section

NA

No data available at this s

No data available

SCN Saddle cloth number
DNF Did not finish
DNT Did not track



Page 14/17



Race 7: XXXX GOLD BENCHMARK 65 Handicap - 2030m

14 February 2024 - 17:45



Track Rating: Good 4, Weather: Fine, Rail Position: +5m Entire

Section			600m	400m	200m		Last 600m
Field Times			0:35.18 (0:12.07)	0:23.11 (0:11.47)	0:11.64 (0:11.64)		0:35.18
Rank TAB Horse/Jockev	Barrier Top Speed F	astest	(0.12.07)	(0.11.47)	(0.11.04)	Margin	Distanc

		,		[km/h]	Section						Travelled [m]
11	5	BADER	6	64.8	0:11.36	0:34.91 [10]	0:23.08 [10]	0:11.72 [11]	5.24L	0:34.91	+12
		Rikki Jamieson		400m	400m	(0:11.83)	(0:11.36)	(0:11.72)			

Scratched: Amalgamation (#10), Bella Tivaci (#6)

Report Created: Wed 14 February 2024 19:03 GMT (Note: Timing is based on position data)

Ranking at each section and finishNo data available at this sectionNo data available





Race 8: LADBROKES MATES MODE BENCHMARK 68 Handicap - 1200m



14 February 2024 - 18:11

Track Rating: Good 4, Weather: Fine, Rail Position: +5m Entire

Section Field		3				Overall 1:09.39 (0:13.22)	1000m 0:56.17 (0:10.75)	800m 0:45.42 (0:11.24)	600m 0:34.18 (0:11.27)	400m 0:22.91 (0:11.09)	200m 0:11.82 (0:11.82)		Last 600m 0:34.18	
Rank	TAB	B Horse/Jockey	Barrier	Top Speed [km/h]	Fastest Section							Margin		Distance Travelled [m]
1	11	EN POINTE	11	69.2	0:10.75	1:09.39 [1]	0:56.17 [1]	0:45.42 [1]	0:34.18 [1]	0:22.91 [1]	0:11.82 [1]	1:09.39	0:34.18	
		Robbie Dolan		1000m	1000m	(0:13.22)	(0:10.75)	(0:11.24)	(0:11.27)	(0:11.09)	(0:11.82)			
2	10	FUMIKO	4	67.5	0:10.91	1:09.43 [2]	0:55.49 [7]	0:44.56 [7]	0:33.35 [7]	0:22.34 [7]	0:11.43 [4]	0.23L	0:33.35	+6
		Cejay Graham		800m	400m	(0:13.94)	(0:10.93)	(0:11.21)	(0:11.01)	(0:10.91)	(0:11.43)			
3	8	SINGLE TOUCH	1	67.9	0:10.78	1:09.62 [3]	0:55.94 [4]	0:45.16 [4]	0:34.02 [3]	0:22.79 [4]	0:11.77 [2]	1.33L	0:34.02	-7
		Matthew McGuren		1000m	1000m	(0:13.68)	(0:10.78)	(0:11.14)	(0:11.23)	(0:11.02)	(0:11.77)			
4	6	HIDDEN EYES	2	66.0	0:11.02	1:09.84 [4]	0:56.11 [6]	0:45.09 [6]	0:33.99 [5]	0:22.87 [5]	0:11.75 [6]	2.64L	0:33.99	+0
		Melea Castle		1000m	1000m	(0:13.73)	(0:11.02)	(0:11.10)	(0:11.12)	(0:11.12)	(0:11.75)			
5	7	REGAL EDITION	10	67.7	0:10.78	1:10.03 [5]	0:55.80 [10]	0:44.69 [10]	0:33.55 [11]	0:22.33 [11]	0:11.55 [9]	3.71L	0:33.55	+1
		Angela Jones		400m	400m	(0:14.23)	(0:11.11)	(0:11.14)	(0:11.22)	(0:10.78)	(0:11.55)			
6	1	BOWRIDER	9	66.8	0:10.96	1:10.05 [6]	0:56.36 [5]	0:45.40 [5]	0:34.06 [6]	0:23.02 [6]	0:11.87 [7]	3.86L	0:34.06	+4
		Yvette Lewis		1000m	1000m	(0:13.69)	(0:10.96)	(0:11.34)	(0:11.04)	(0:11.15)	(0:11.87)			
7	4	BILLY'S BRO	3	66.3	0:11.06	1:10.12 [7]	0:56.15 [8]	0:45.06 [8]	0:33.90 [8]	0:22.80 [8]	0:11.74 [8]	4.26L	0:33.90	+1
		James Orman		Overall	400m	(0:13.97)	(0:11.09)	(0:11.16)	(0:11.10)	(0:11.06)	(0:11.74)			
8	9	CHILLIWACK	6	68.1	0:10.88	1:10.17 [8]	0:56.64 [3]	0:45.76 [3]	0:34.48 [4]	0:23.44 [2]	0:12.16 [5]	4.54L	0:34.48	+5
		Casey Waddell		1000m	1000m	(0:13.53)	(0:10.88)	(0:11.28)	(0:11.04)	(0:11.28)	(0:12.16)			
9	13	ROSE OF SHIRAZ	5	69.1	0:10.88	1:10.17 [9]	0:56.88 [2]	0:46.00 [2]	0:34.69 [2]	0:23.44 [3]	0:12.21 [3]	4.56L	0:34.69	+5
		Samantha Collett		1000m	1000m	(0:13.29)	(0:10.88)	(0:11.31)	(0:11.25)	(0:11.23)	(0:12.21)			
10	15	SHAPIN POWER	13	68.0	0:10.87	1:10.20 [10]	0:55.78 [11]	0:44.60 [11]	0:33.73 [10]	0:22.52 [10]	0:11.52 [10]	4.75L	0:33.73	+8
		Tahlia Fenlon		800m	800m	(0:14.42)	(0:11.18)	(0:10.87)	(0:11.21)	(0:11.00)	(0:11.52)			

Scratched: Iring (#2), Cracker Essgee (#5), Piece Of Turf (#12), Our Free Spirit (#3)

Report Created: Wed 14 February 2024 19:03 GMT (Note: Timing is based on position data)

[] Ranking at each section and finish .:-..- No data available at this section

NA No data available

SCN Saddle cloth number
DNF Did not finish

DNT Did not track





Race 8: LADBROKES MATES MODE BENCHMARK 68 Handicap - 1200m



14 February 2024 - 18:11

Track Rating: Good 4, Weather: Fine, Rail Position: +5m Entire

Section Field Times					1000m 0:56.17 (0:10.75)	800m 0:45.42 (0:11.24)	600m 0:34.18 (0:11.27)	400m 0:22.91 (0:11.09)	200m 0:11.82 (0:11.82)		Last 600m 0:34.18	
Rank TAB Horse/Jockey	Barrier	Top Speed [km/h]	Fastest Section							Margin		Distance Travelled [m]
11 14 DESERT MIST	8	67.3	0:11.05	1:10.62 [11]	0:56.44 [9]	0:45.39 [9]	0:34.33 [9]	0:23.11 [9]	0:11.91 [11]	7.18L	0:34.33	+5
Martin Harley		800m	1000m	(0:14.18)	(0:11.05)	(0:11.06)	(0:11.22)	(0:11.20)	(0:11.91)			

Scratched: Iring (#2), Cracker Essgee (#5), Piece Of Turf (#12), Our Free Spirit (#3)



Page 17/17

NA